If you plan to submit a bid directly to the Department of Transportation

PREQUALIFICATION

Any contractor who desires to become pre-qualified to bid on work advertised by IDOT must submit the properly completed pre-qualification forms to the Bureau of Construction no later that 4:30 p.m. prevailing time twenty-one days prior to the letting of interest. This pre-qualification requirement applies to first time contractors, contractors renewing expired ratings, contractors maintaining continuous pre-qualification or contractors requesting revised ratings. To be eligible to bid, existing pre-qualification ratings must be effective through the date of letting.

REQUESTS FOR AUTHORIZATION TO BID

Contractors wanting to bid on items included in a particular letting must submit the properly completed "Request for Authorization to Bid/or Not For Bid Status" (BDE 124INT) and the ORIGINAL "Affidavit of Availability" (BC 57) to the proper office no later than 4:30 p.m. prevailing time, three (3) days prior to the letting date.

WHO CAN BID?

Bids will be accepted from only those companies that request and receive written **Authorization to Bid** from IDOT's Central Bureau of Construction.

WHAT CONSTITUTES WRITTEN AUTHORIZATION TO BID?: When a prospective prime bidder submits a "Request for Authorization to Bid/or Not For Bid Status" (BDE 124INT) he/she must indicate at that time which items are being requested For Bidding purposes. Only those items requested For Bidding will be analyzed. After the request has been analyzed, the bidder will be issued an Authorization to Bid or Not for Bid Report, approved by the Central Bureau of Construction that indicates which items have been approved For Bidding. If Authorization to Bid cannot be approved, the Authorization to Bid or Not for Bid Report will indicate the reason for denial.

ABOUT AUTHORIZATION TO BID: Firms that have not received an authorization form within a reasonable time of complete and correct original document submittal should contact the department as to status. This is critical in the week before the letting. These documents must be received three days before the letting date. Firms unsure as to authorization status should call the Prequalification Section of the Bureau of Construction at the number listed at the end of these instructions.

ADDENDA AND REVISIONS: It is the contractor's responsibility to determine which, if any, addenda or revisions pertain to any project they may be bidding. Failure to incorporate all relevant addenda or revisions may cause the bid to be declared unacceptable.

Each addendum will be placed with the contract number. Addenda and revisions will also be placed on the Addendum/Revision Checklist and each subscription service subscriber will be notified by e-mail of each addendum and revision issued.

The Internet is the Department's primary way of doing business. The subscription server e-mails are an added courtesy the Department provides. It is suggested that bidders check IDOT's website at http://www.dot.il.gov/desenv/delett.html before submitting final bid information.

IDOT IS NOT RESPONSIBLE FOR ANY E-MAIL FAILURES.

Addenda Questions may be directed to the Contracts Office at (217)782-7806 or D&Econtracts@dot.il.gov

Technical Questions about downloading these files may be directed to Tim Garman (217)524-1642 or Timothy.Garman@illinois.gov.

WHAT MUST BE INCLUDED WHEN BIDS ARE SUBMITTED?: Bidders need not return the entire proposal when bids are submitted. That portion of the proposal that must be returned includes the following:

- 1. All documents from the Proposal Cover Sheet through the Proposal Bid Bond
- 2. Other special documentation and/or information that may be required by the contract special provisions

All proposal documents, including Proposal Guaranty Checks or Proposal Bid Bonds, should be stapled together to prevent loss when bids are processed by IDOT personnel.

ABOUT SUBMITTING BIDS: It is recommended that bidders deliver bids in person to insure they arrive at the proper location prior to the time specified for the receipt of bids. Any bid received at the place of letting after the time specified will not be accepted.

WHO SHOULD BE CALLED IF ASSISTANCE IS NEEDED?

Questions Regarding	Call
Prequalification and/or Authorization to Bid	217/782-3413
Preparation and submittal of bids	217/782-7806
Mailing of plans and proposals	217/782-7806

ADDENDUMS AND REVISIONS TO THE PROPOSAL FORMS

Planholders should verify that they have received and incorporated any addendum and/or revision prior to submitting their bid. Failure by the bidder to include and addendum or revision could result in a bid being rejected as irregular.

261

KETOKIA WITH BID	
Proposal Submitted By	
Name	
Address	
City	

Letting January 15, 2010

NOTICE TO PROSPECTIVE BIDDERS

This proposal can be used for bidding purposes by only those companies that request and receive written AUTHORIZATION TO BID from IDOT's Central Bureau of Construction. (SEE INSTRUCTIONS ON THE INSIDE OF COVER)

Notice To Bidders, Specifications, Proposal, Contract and Contract Bond



Springfield, Illinois 62764

Contract No. 63333
MCHENRY County
Section 06-P4001-00-BR
Route CARY COMMUNITY TRAIL
Project ARA-00D1(710)
District 1 Construction Funds

PLEASE MARK THE APPROPRIATE BOX BELOW:	
☐ A <u>Bid Bond</u> is included.	
☐ A <u>Cashier's Check</u> or a <u>Certified Check</u> is included	

Prepared by

Checked by

(Printed by authority of the State of Illinois)

BIDDERS NEED NOT RETURN THE ENTIRE PROPOSAL (See instructions inside front cover)

INSTRUCTIONS

ABOUT IDOT PROPOSALS: All proposals issued by IDOT are potential bidding proposals. Each proposal contains all Certifications and Affidavits, a Proposal Signature Sheet and a Proposal Bid Bond required for Prime Contractors to submit a bid after written **Authorization to Bid** has been issued by IDOT's Central Bureau of Construction.

WHO CAN BID?: Bids will be accepted from only those companies that request and receive written **Authorization to Bid** from IDOT's Central Bureau of Construction. To request authorization, a potential bidder <u>must complete and submit Part B of the Request for Authorization to Bid/or Not For Bid Status form (BDE 124 INT) and submit an original Affidavit of Availability (BC 57).</u>

WHAT CONSTITUTES WRITTEN AUTHORIZATION TO BID?: When a prospective prime bidder submits a "Request for Authorization to Bid/or Not For Bid" form, he/she must indicate at that time which items are being requested For Bidding purposes. Only those items requested For Bidding will be analyzed. After the request has been analyzed, the bidder will be issued an Authorization to Bid or Not for Bid Report, approved by the Central Bureau of Construction that indicates which items have been approved For Bidding. If Authorization to Bid cannot be approved, the Authorization to Bid or Not for Bid Report will indicate the reason for denial. If a contractor has requested to bid but has not received a Authorization to Bid or Not for Bid Report, they should contact the Central Bureau of Construction in advance of the letting date.

WHAT MUST BE INCLUDED WHEN BIDS ARE SUBMITTED?: Bidders need not return the entire proposal when bids are submitted. That portion of the proposal that must be returned includes the following:

- 1. All documents from the Proposal Cover Sheet through the Proposal Bid Bond
- 2. Other special documentation and/or information that may be required by the contract special provisions

All proposal documents, including Proposal Guaranty Checks or Proposal Bid Bonds, should be stapled together to prevent loss when bids are processed by IDOT personnel.

ABOUT SUBMITTING BIDS: It is recommended that bidders deliver bids in person to insure they arrive at the proper location prior to the time specified for the receipt of bids. Any bid received at the place of letting after the time specified will not be accepted.

Call

WHO SHOULD BE CALLED IF ASSISTANCE IS NEEDED?

Questions Regarding

Prequalification and/or Authorization to Bid Preparation and submittal of bids Mailing of CD-ROMS	217/782-3413 217/782-7806 217/782-7806
· ·	



PROPOSAL

TO THE DEPARTMENT OF TRANSPORTATION

District 1 Construction Funds

1.	Proposal of
Ta	xpayer Identification Number (Mandatory) for the improvement identified and advertised for bids in the Invitation for Bids as:
	Contract No. 63333
	MCHENRY County
	Section 06-P4001-00-BR
	Project ARA-00D1(710)
	Route CARY COMMUNITY TRAIL

Construct a 10 foot wide pedestrian path on an aggregate base with HMA binder and surface courses, located in the village of Cary within the boundaries of Rawson Bridge Road, Three Oaks Road, Silver Lake Road and Crystal Lake Road.

2. The undersigned bidder will furnish all labor, material and equipment to complete the above described project in a good and workmanlike manner as provided in the contract documents provided by the Department of Transportation. This proposal will become part of the contract and the terms and conditions contained in the contract documents shall govern performance and payments.

- 3. ASSURANCE OF EXAMINATION AND INSPECTION/WAIVER. The undersigned further declares that he/she has carefully examined the proposal, plans, specifications, form of contract and contract bond, and special provisions, and that he/she has inspected in detail the site of the proposed work, and that he/she has familiarized themselves with all of the local conditions affecting the contract and the detailed requirements of construction, and understands that in making this proposal he/she waives all right to plead any misunderstanding regarding the same.
- 4. **EXECUTION OF CONTRACT AND CONTRACT BOND.** The undersigned further agrees to execute a contract for this work and present the same to the department within fifteen (15) days after the contract has been mailed to him/her. The undersigned further agrees that he/she and his/her surety will execute and present within fifteen (15) days after the contract has been mailed to him/her contract bond satisfactory to and in the form prescribed by the Department of Transportation, in the penal sum of the full amount of the contract, guaranteeing the faithful performance of the work in accordance with the terms of the contract.
- 5. **PROPOSAL GUARANTY.** Accompanying this proposal is either a bid bond on the department form, executed by a corporate surety company satisfactory to the department, or a proposal guaranty check consisting of a bank cashier's check or a properly certified check for not less than 5 per cent of the amount bid or for the amount specified in the following schedule:

<u>A</u>	mount o	of Bid	Proposal <u>Guaranty</u>	<u>Am</u>	ount c	Proposal <u>Guaranty</u>
Up to		\$5,000	\$150	\$2,000,000	to	\$3,000,000 \$100,000
\$5,000	to	\$10,000	\$300	\$3,000,000	to	\$5,000,000 \$150,000
\$10,000	to	\$50,000	\$1,000	\$5,000,000	to	\$7,500,000 \$250,000
\$50,000	to	\$100,000	\$3,000	\$7,500,000	to	\$10,000,000 \$400,000
\$100,000	to	\$150,000	\$5,000	\$10,000,000	to	\$15,000,000 \$500,000
\$150,000	to	\$250,000	\$7,500	\$15,000,000	to	\$20,000,000 \$600,000
\$250,000	to	\$500,000	\$12,500	\$20,000,000	to	\$25,000,000\$700,000
\$500,000	to	\$1,000,000	\$25,000	\$25,000,000	to	\$30,000,000 \$800,000
\$1,000,000	to	\$1,500,000	\$50,000	\$30,000,000	to	\$35,000,000 \$900,000
\$1,500,000	to	\$2,000,000	\$75,000	over		\$35,000,000 \$1,000,000

Bank cashier's checks or properly certified checks accompanying proposals shall be made payable to the Treasurer, State of Illinois, when the state is awarding authority; the county treasurer, when a county is the awarding authority; or the city, village, or town treasurer, when a city, village, or town is the awarding authority.

If a combination bid is submitted, the proposal guaranties which accompany the individual proposals making up the combination will be considered as also covering the combination bid.

The amount of the proposal guaranty check is	\$(). If this proposal is accepted
and the undersigned shall fail to execute a contract bond as required herein, i	it is hereby agreed that the amount of the	e proposal guaranty shall become
he property of the State of Illinois, and shall be considered as payment of dar	mages due to delay and other causes suf	fered by the State because of the
ailure to execute said contract and contract bond; otherwise, the bid bond s	hall become void or the proposal guaran	ity check shall be returned to the
undersigned.		

Mark the proposal cover sheet as to the type of proposal guaranty submitted.

-3-

6. COMBINATION BIDS. The undersigned further agrees that if awarded the contract for the sections contained in the following combination, he/she will perform the work in accordance with the requirements of each individual proposal comprising the combination bid specified in the schedule below, and that the combination bid shall be prorated against each section in proportion to the bid submitted for the same. If an error is found to exist in the gross sum bid for one or more of the individual sections included in a combination, the combination bid shall be corrected as provided in the specifications.

When a combination bid is submitted, the schedule below must be completed in each proposal comprising the combination.

If alternate bids are submitted for one or more of the sections comprising the combination, a combination bid must be submitted for each alternate.

Schedule of Combination Bids

Combination		Combinatio	n Bid
No.	Sections Included in Combination	Dollars	Cents

- 7. SCHEDULE OF PRICES. The undersigned bidder submits herewith, in accordance with the rules and instructions, a schedule of prices for the items of work for which bids are sought. The unit prices bid are in U.S. dollars and cents, and all extensions and summations have been made. The bidder understands that the quantities appearing in the bid schedule are approximate and are provided for the purpose of obtaining a gross sum for the comparison of bids. If there is an error in the extension of the unit prices, the unit prices shall govern. Payment to the contractor awarded the contract will be made only for actual quantities of work performed and accepted or materials furnished according to the contract. The scheduled quantities of work to be done and materials to be furnished may be increased, decreased or omitted as provided elsewhere in the contract.
- 8. **CERTIFICATE OF AUTHORITY.** The undersigned bidder, if a business organized under the laws of another State, assures the Department that it will furnish a copy of its certificate of authority to do business in the State of Illinois with the return of the executed contract and bond. Failure to furnish the certificate within the time provided for execution of an awarded contract may be cause for cancellation of the award and forfeiture of the proposal guaranty to the State.

STATE JOB #- C-91-046-07 PPS NBR - 0-09910-0000

ILLINOIS DEPARTMENT OF TRANSPORTATION SCHEDULE OF PRICES CONTRACT NUMBER - 63333

DN ECMS002 DTGECM03 ECMR003 PAGE RUN DATE - 12/01/09 RUN TIME - 183247

16	><	00	~	ELSIOR BLA	5100401 EX
	1 1 1 1 1	870	CR.	CH METHOD 2	5100115 MU
	1 1 1 1 1 1 1	00	CR.	DING CL 4A	5000312 SE
	- >	40	CR	ING CL	5000115 SE
		0.260	AC	DING CL 1	5000100 SE
	 	50.000	SQ Y	TECH FAB F	001000 GE
	1 1 1 1 1 1	0.000	2	TH EXCAVATION	0200100 EA
	->-	33.000	EAC	E TRUNK PROTE	0101100 TR
		4.000		E REMOV OVER 15	0100210 TR
- 11 1 1 1 1 1 1 1		0	UNI	REMOV 6-15	0100110 TR
- 11 -		1.000	S	STRUCTION LAYOUT	0013798 CO
	I I	000	L SUM	ARING & GRUBBING	2010510 CL
	- > -	00	l Ø l	B CONSTR ENT	0322671 ST
		000	EAC	OCATE EX SIGN T1	007150 RE
	Ī	3.000	AC	E UNDERDRN CLN OUT	004895 PI
CENTS DOLLARS CTS	UNIT PR DOLLARS	QUANTITY	UNIT OF MEASURE	PAY ITEM DESCRIPTION	ITEM NUMBER
TRAIL					
OO CARY COMMUNITY	PROJECT N 00D1/710/00	ARA-	ON NUMBER	CODE	MCHENRY NAME
3	- - - - -		1		

CARY 06-P4001-00-BR MCHENRY

ILLINOIS DEPARTMENT OF TRANSPORTATION SCHEDULE OF PRICES CONTRACT NUMBER - 63333

ECMS002 DTGECM03 ECMR003 PAGE RUN DATE - 12/01/09 RUN TIME - 183247

	- 11	50.000 X	FOOT	SEW CL B 1	B00
		127.000 X	TON	AGGREGATE SHLDS B	0120
	- 11	7.000 X	SQ YD	CL D PATCH T2 12	178
1		134.000 X	SQ FT	SIDEWALK REM	0060
	— 11 —	45.000 X	: E	CURB GUTTER	0050
	- 11 -	164.000 X	SQ YD	PAVEMENT REM	001
		174.000 X	SQ FT	DETECTABLE WARNINGS	00
	 	1,612.000 X	SQ FT	PC CONC SIDEWALK 5	00200
		1·, 144.000 X	TON	HMA SC "C" N50	03310
i i i i i i i		1,287.000 X	TON	HMA BC IL-19.0 N50	030
	- 11 -	5,106.000 X	GALLON	BIT MATLS PR CT	0010
 	1	13,100.000 X	SQ YD	GG BASE CSE B 8	0200
 	 	8.000 X	EACH	NLET FILTERS	0051
		5,967.000 X	FOOT	ER EROS BAR	28000400
	<u> </u>	2.800 X	ACR	EMP EROS CONTR SEE	0025
TOTAL PRICE DOLLARS CTS	UNIT PRICE DOLLARS CENTS	QUANTITY	MEASURE	PAY ITEM DESCRIPTION	I TEM NUMBER

CARY 06-P4001-00-BR MCHENRY

ILLINOIS DEPARTMENT OF TRANSPORTATION SCHEDULE OF PRICES CONTRACT NUMBER - 63333

ECMS002 DTGECM03 ECMR003 PAGE RUN DATE - 12/01/09 RUN TIME - 183247

ω

	TOTAL \$				
			SQ FT	MARKING REMOV	30010
		73.000	00T	HPL PVT MK LINE 24	800065
		730.000	FOOT	THPL PVT MK LINE 12	800060
		475.000	FOOT	THPL PVT MK LINE 6	800040
		3,427.000	FOOT	THPL PVT MK LINE 4	80
ı	 	255.000	F00T	METAL POST TY A	290010
		129.000	SQ FT	SIGN PANEL T1	200010
		1.000	L SUM	TRAF CONT & PROT	010170
		1.000	LSUM	MOBILIZATION	7100100
		45.000	FOOT	COMB CC&G TB6.18 SPL	60480
 	[1.00	EACH	CB ADJ NEW T1F OL	0250400
		1.000	EACH	CB TA 4 DIA T3F&G	020030
	 	265.000	FOOT	PIPE UNDERDRAINS 4	010760
		10.000 X	FOOT	FIRE HYDRANT EXTEN	40081
		1.000	EAC	IRE HYDNTS TO BE MVD	64001
TOTAL PRICE DOLLARS CTS	UNIT PRICE DOLLARS CENTS	QUANTITY	UNIT OF MEASURE	PAY ITEM DESCRIPTION	ITEM NUMBER

NOTE: *** PLEASE TURN PAGE FOR IMPORTANT NOTES ***

CARY 06-P4001-00-BR MCHENRY

ILLINOIS DEPARTMENT OF TRANSPORTATION SCHEDULE OF PRICES CONTRACT NUMBER - 63333

ECMS002 DTGECM03 ECMR003 PAGE RUN DATE - 12/01/09 RUN TIME - 183247

NOTE:

- 1. EACH PAY ITEM SHOULD HAVE A UNIT PRICE AND A TOTAL PRICE.
- 2. THE UNIT PRICE SHALL GOVERN IF NO TOTAL PRICE IS SHOWN OR IF THERE IS A DISCREPANCY BETWEEN THE PRODUCT OF THE UNIT PRICE MULTIPLIED BY THE QUANTITY.
- IF A UNIT PRICE IS OMITTED, THE TOTAL PRICE WILL BE DIVIDED BY THE QUANTITY IN ORDER TO ESTABLISH A UNIT PRICE.
- A BID MAY BE DECLARED UNACCEPTABLE IF NEITHER A UNIT PRICE NOR A TOTAL PRICE IS SHOWN.

STATE REQUIRED ETHICAL STANDARDS GOVERNING CONTRACT PROCUREMENT: ASSURANCES, CERTIFICATIONS AND DISCLOSURES

I. GENERAL

- **A.** Article 50 of the Illinois Procurement Code establishes the duty of all State chief procurement officers, State purchasing officers, and their designees to maximize the value of the expenditure of public moneys in procuring goods, services, and contracts for the State of Illinois and to act in a manner that maintains the integrity and public trust of State government. In discharging this duty, they are charged by law to use all available information, reasonable efforts, and reasonable actions to protect, safeguard, and maintain the procurement process of the State of Illinois.
- **B.** In order to comply with the provisions of Article 50 and to carry out the duty established therein, all bidders are to adhere to ethical standards established for the procurement process, and to make such assurances, disclosures and certifications required by law. By execution of the Proposal Signature Sheet, the bidder indicates that each of the mandated assurances has been read and understood, that each certification is made and understood, and that each disclosure requirement has been understood and completed.
- **C.** In addition to all other remedies provided by law, failure to comply with any assurance, failure to make any disclosure or the making of a false certification shall be grounds for termination of the contract and the suspension or debarment of the bidder.

II. ASSURANCES

A. The assurances hereinafter made by the bidder are each a material representation of fact upon which reliance is placed should the Department enter into the contract with the bidder. The Department may terminate the contract if it is later determined that the bidder rendered a false or erroneous assurance, and the surety providing the performance bond shall be responsible for the completion of the contract.

B. Felons

1. The Illinois Procurement Code provides:

Section 50-10. Felons. Unless otherwise provided, no person or business convicted of a felony shall do business with the State of Illinois or any state agency from the date of conviction until 5 years after the date of completion of the sentence for that felony, unless no person held responsible by a prosecutorial office for the facts upon which the conviction was based continues to have any involvement with the business.

2. The bidder assures the Department that the award and execution of the contract would not cause a violation of Section 50-10.

C. Conflicts of Interest

1. The Illinois Procurement Code provides in pertinent part:

Section 50-13. Conflicts of Interest.

- (a) Prohibition. It is unlawful for any person holding an elective office in this State, holding a seat in the General Assembly, or appointed to or employed in any of the offices or agencies of state government and who receives compensation for such employment in excess of 60% of the salary of the Governor of the State of Illinois, or who is an officer or employee of the Capital Development Board or the Illinois Toll Highway Authority, or who is the spouse or minor child of any such person to have or acquire any contract, or any direct pecuniary interest in any contract therein, whether for stationery, printing, paper, or any services, materials, or supplies, that will be wholly or partially satisfied by the payment of funds appropriated by the General Assembly of the State of Illinois or in any contract of the Capital Development Board or the Illinois Toll Highway authority.
- (b) Interests. It is unlawful for any firm, partnership, association or corporation, in which any person listed in subsection (a) is entitled to receive (i) more than 7 1/2% of the total distributable income or (ii) an amount in excess of the salary of the Governor, to have or acquire any such contract or direct pecuniary interest therein.
- (c) Combined interests. It is unlawful for any firm, partnership, association, or corporation, in which any person listed in subsection (a) together with his or her spouse or minor children is entitled to receive (i) more than 15%, in the aggregate, of the total distributable income or (ii) an amount in excess of 2 times the salary of the Governor, to have or acquire any such contract or direct pecuniary interest therein.
- (d) Securities. Nothing in this Section invalidates the provisions of any bond or other security previously offered or to be offered for sale or sold by or for the State of Illinois.
- (e) Prior interests. This Section does not affect the validity of any contract made between the State and an officer or employee of the State or member of the General Assembly, his or her spouse, minor child or any combination of those persons if that contract was in existence before his or her election or employment as an officer, member, or employee. The contract is voidable, however, if it cannot be completed within 365 days after the officer, member, or employee takes office or is employed.

The current salary of the Governor is \$177,412.00. Sixty percent of the salary is \$106,447.20.

2. The bidder assures the Department that the award and execution of the contract would not cause a violation of Section 50-13, or that an effective exemption has been issued by the Board of Ethics to any individual subject to the Section 50-13 prohibitions pursuant to the provisions of Section 50-20 of the Code and Executive Order Number 3 (1998). Information concerning the exemption process is available from the Department upon request.

D. Negotiations

1. The Illinois Procurement Code provides in pertinent part:

Section 50-15. Negotiations.

- (a) It is unlawful for any person employed in or on a continual contractual relationship with any of the offices or agencies of State government to participate in contract negotiations on behalf of that office or agency with any firm, partnership, association, or corporation with whom that person has a contract for future employment or is negotiating concerning possible future employment.
- 2. The bidder assures the Department that the award and execution of the contract would not cause a violation of Section 50-15, and that the bidder has no knowledge of any facts relevant to the kinds of acts prohibited therein.

E. Inducements

1. The Illinois Procurement Code provides:

Section 50-25. Inducement. Any person who offers or pays any money or other valuable thing to any person to induce him or her not to bid for a State contract or as recompense for not having bid on a State contract is guilty of a Class 4 felony. Any person who accepts any money or other valuable thing for not bidding for a State contract or who withholds a bid in consideration of the promise for the payment of money or other valuable thing is guilty of a Class 4 felony.

2. The bidder assures the Department that the award and execution of the contract would not cause a violation of Section 50-25, and that the bidder has no knowledge of any facts relevant to the kinds of acts prohibited therein.

F. Revolving Door Prohibition

1. The Illinois Procurement Code provides:

Section 50-30. Revolving door prohibition. Chief procurement officers, associate procurement officers, State purchasing officers, their designees whose principal duties are directly related to State procurement, and executive officers confirmed by the Senate are expressly prohibited for a period of 2 years after terminating an affected position from engaging in any procurement activity relating to the State agency most recently employing them in an affected position for a period of at least 6 months. The prohibition includes, but is not limited to: lobbying the procurement process; specifying; bidding; proposing bid, proposal, or contract documents; on their own behalf or on behalf of any firm, partnership, association, or corporation. This Section applies only to persons who terminate an affected position on or after January 15, 1999.

2. The bidder assures the Department that the award and execution of the contract would not cause a violation of Section 50-30, and that the bidder has no knowledge of any facts relevant to the kinds of acts prohibited therein.

G. Reporting Anticompetitive Practices

1. The Illinois Procurement Code provides:

Section 50-40. Reporting anticompetitive practices. When, for any reason, any vendor, bidder, contractor, chief procurement officer, State purchasing officer, designee, elected official, or State employee suspects collusion or other anticompetitive practice among any bidders, offerors, contractors, proposers, or employees of the State, a notice of the relevant facts shall be transmitted to the Attorney General and the chief procurement officer.

2. The bidder assures the Department that it has not failed to report any relevant facts concerning the practices addressed in Section 50-40 which may involve the contract for which the bid is submitted.

H. Confidentiality

1. The Illinois Procurement Code provides:

Section 50-45. Confidentiality. Any chief procurement officer, State purchasing officer, designee, or executive officer who willfully uses or allows the use of specifications, competitive bid documents, proprietary competitive information, proposals, contracts, or selection information to compromise the fairness or integrity of the procurement, bidding, or contract process shall be subject to immediate dismissal, regardless of the Personnel code, any contract, or any collective bargaining agreement, and may in addition be subject to criminal prosecution.

2. The bidder assures the Department that it has no knowledge of any fact relevant to the practices addressed in Section 50-45 which may involve the contract for which the bid is submitted.

I. Insider Information

1. The Illinois Procurement Act provides:

Section 50-50. Insider information. It is unlawful for any current or former elected or appointed State official or State employee to knowingly use confidential information available only by virtue of that office or employment for actual or anticipated gain for themselves or another person.

2. The bidder assures the Department that it has no knowledge of any facts relevant to the practices addressed in Section 50-50 which may involve the contract for which the bid is submitted.

III. CERTIFICATIONS

A. The certifications hereinafter made by the bidder are each a material representation of fact upon which reliance is placed should the Department enter into the contract with the bidder. The Department may terminate the contract if it is later determined that the bidder rendered a false or erroneous certification, and the surety providing the performance bond shall be responsible for completion of the contract.

B. Bribery

1. The Illinois Procurement Code provides:

Section 50-5. Bribery.

- (a) Prohibition. No person or business shall be awarded a contract or subcontract under this Code who:
 - (1) has been convicted under the laws of Illinois or any other state of bribery or attempting to bribe an officer or employee of the State of Illinois or any other state in that officer's or employee's official capacity; or
 - (2) has made an admission of guilt of that conduct that is a matter of record but has not been prosecuted for that conduct.
- (b) Businesses. No business shall be barred from contracting with any unit of State or local government as a result of a conviction under this Section of any employee or agent of the business if the employee or agent is no longer employed by the business and:
 - (1) the business has been finally adjudicated not guilty; or
 - (2) the business demonstrates to the governmental entity with which it seeks to contract, and that entity finds that the commission of the offense was not authorized, requested, commanded, or performed by a director, officer, or high managerial agent on behalf of the business as provided in paragraph (2) of subsection (a) of Section 5-4 of the Criminal Code of 1961.
- (c) Conduct on behalf of business. For purposes of this Section, when an official, agent, or employee of a business committed the bribery or attempted bribery on behalf of the business and in accordance with the direction or authorization of a responsible official of the business, the business shall be chargeable with the conduct.
- (d) Certification. Every bid submitted to and contract executed by the State shall contain a certification by the contractor that the contractor is not barred from being awarded a contract or subcontract under this Section. A contractor who makes a false statement, material to the certification, commits a Class 3 felony.
- 2. The bidder certifies that it is not barred from being awarded a contract under Section 50.5.

C. Educational Loan

- 1. Section 3 of the Educational Loan Default Act provides:
- § 3. No State agency shall contract with an individual for goods or services if that individual is in default, as defined in Section 2 of this Act, on an educational loan. Any contract used by any State agency shall include a statement certifying that the individual is not in default on an educational loan as provided in this Section.
- 2. The bidder, if an individual as opposed to a corporation, partnership or other form of business organization, certifies that the bidder is not in default on an educational loan as provided in Section 3 of the Act.

D. Bid-Rigging/Bid Rotating

1. Section 33E-11 of the Criminal Code of 1961 provides:

§ 33E-11. (a) Every bid submitted to and public contract executed pursuant to such bid by the State or a unit of local government shall contain a certification by the prime contractor that the prime contractor is not barred from contracting with any unit of State or local government as a result of a violation of either Section 33E-3 or 33E-4 of this Article. The State and units of local government shall provide the appropriate forms for such certification.

(b) A contractor who makes a false statement, material to the certification, commits a Class 3 felony.

A violation of Section 33E-3 would be represented by a conviction of the crime of bid-rigging which, in addition to Class 3 felony sentencing, provides that any person convicted of this offense or any similar offense of any state or the United States which contains the same elements as this offense shall be barred for 5 years from the date of conviction from contracting with any unit of State or local government. No corporation shall be barred from contracting with any unit of State or local government as a result of a conviction under this Section of any employee or agent of such corporation if the employee so convicted is no longer employed by the corporation and: (1) it has been finally adjudicated not guilty or (2) if it demonstrates to the governmental entity with which it seeks to contract and that entity finds that the commission of the offense was neither authorized, requested, commanded, nor performed by a director, officer or a high managerial agent in behalf of the corporation.

A violation of Section 33E-4 would be represented by a conviction of the crime of bid-rotating which, in addition to Class 2 felony sentencing, provides that any person convicted of this offense or any similar offense of any state or the United States which contains the same elements as this offense shall be permanently barred from contracting with any unit of State or local government. No corporation shall be barred from contracting with any unit of State or local government as a result of a conviction under this Section of any employee or agent of such corporation if the employee so convicted is no longer employed by the corporation and: (1) it has been finally adjudicated not guilty or (2) if it demonstrates to the governmental entity with which it seeks to contract and that entity finds that the commission of the offense was neither authorized, requested, commanded, nor performed by a director, officer or a high managerial agent in behalf of the corporation.

2. The bidder certifies that it is not barred from contracting with the Department by reason of a violation of either Section 33E-3 or Section 33E-4.

E. International Anti-Boycott

- 1. Section 5 of the International Anti-Boycott Certification Act provides:
- § 5. State contracts. Every contract entered into by the State of Illinois for the manufacture, furnishing, or purchasing of supplies, material, or equipment or for the furnishing of work, labor, or services, in an amount exceeding the threshold for small purchases according to the purchasing laws of this State or \$10,000.00, whichever is less, shall contain certification, as a material condition of the contract, by which the contractor agrees that neither the contractor nor any substantially-owned affiliated company is participating or shall participate in an international boycott in violation of the provisions of the U.S. Export Administration Act of 1979 or the regulations of the U.S. Department of Commerce promulgated under that Act.
- 2. The bidder makes the certification set forth in Section 5 of the Act.

F. Drug Free Workplace

- 1. The Illinois "Drug Free Workplace Act" applies to this contract and it is necessary to comply with the provisions of the "Act" if the contractor is a corporation, partnership, or other entity (including a sole proprietorship) which has 25 or more employees.
- 2. The bidder certifies that if awarded a contract in excess of \$5,000 it will provide a drug free workplace by:
- (a) Publishing a statement notifying employees that the unlawful manufacture, distribution, dispensation, possession or use of a controlled substance, including cannabis, is prohibited in the contractor's workplace; specifying the actions that will be taken against employees for violations of such prohibition; and notifying the employee that, as a condition of employment on such contract, the employee shall abide by the terms of the statement, and notify the employer of any criminal drug statute conviction for a violation occurring in the workplace no later than five (5) days after such conviction.
- (b) Establishing a drug free awareness program to inform employees about the dangers of drug abuse in the workplace; the contractor's policy of maintaining a drug free workplace; any available drug counseling, rehabilitation, and employee assistance programs; and the penalties that may be imposed upon employees for drug violations.
- (c) Providing a copy of the statement required by subparagraph (1) to each employee engaged in the performance of the contract and to post the statement in a prominent place in the workplace.
- (d) Notifying the Department within ten (10) days after receiving notice from an employee or otherwise receiving actual notice of the conviction of an employee for a violation of any criminal drug statute occurring in the workplace.
- (e) Imposing or requiring, within 30 days after receiving notice from an employee of a conviction or actual notice of such a conviction, an appropriate personnel action, up to and including termination, or the satisfactory participation in a drug abuse assistance or rehabilitation program approved by a federal, state or local health, law enforcement or other appropriate agency.
- (f) Assisting employees in selecting a course of action in the event drug counseling, treatment, and rehabilitation is required and indicating that a trained referral team is in place.
- (g) Making a good faith effort to continue to maintain a drug free workplace through implementation of the actions and efforts stated in this certification.

G. Debt Delinquency

1. The Illinois Procurement Code provides:

Section 50-11 and 50-12. Debt Delinquency.

The contractor or bidder certifies that it, or any affiliate, is not barred from being awarded a contract under 30 ILCS 500. Section 50-11 prohibits a person from entering into a contract with a State agency if it knows or should know that it, or any affiliate, is delinquent in the payment of any debt to the State as defined by the Debt Collection Board. Section 50-12 prohibits a person from entering into a contract with a State agency if it, or any affiliate, has failed to collect and remit Illinois Use Tax on all sales of tangible personal property into the State of Illinois in accordance with the provisions of the Illinois Use Tax Act. The contractor further acknowledges that the contracting State agency may declare the contract void if this certification is false or if the contractor, or any affiliate, is determined to be delinquent in the payment of any debt to the State during the term of the contract.

H. Sarbanes-Oxley Act of 2002

1. The Illinois Procurement Code, Section 50-60(c), provides:

The contractor certifies in accordance with 30 ILCS 500/50-10.5 that no officer, director, partner or other managerial agent of the contracting business has been convicted of a felony under the Sarbanes-Oxley Act of 2002 or a Class 3 or Class 2 felony under the Illinois Securities Law of 1953 for a period of five years prior to the date of the bid or contract. The contractor acknowledges that the contracting agency shall declare the contract void if this certification is false.

I. Addenda

The contractor or bidder certifies that all relevant addenda have been incorporated in to this contract. Failure to do so may cause the bid to be declared unacceptable.

J. Section 42 of the Environmental Protection Act

The contractor certifies in accordance with 30 ILCS 500/50-12 that the bidder or contractor is not barred from being awarded a contract under this Section which prohibits the bidding on or entering into contracts with the State of Illinois or a State agency by a person or business found by a court or the Pollution Control Board to have committed a willful or knowing violation of Section 42 of the Environmental Protection Act for a period of five years from the date of the order. The contractor acknowledges that the contracting agency may declare the contract void if this certification is false.

K. Apprenticeship and Training Certification (Does not apply to federal aid projects)

In accordance with the provisions of Section 30-22 (6) of the Illinois Procurement Code, the bidder certifies that it is a participant, either as an individual or as part of a group program, in the approved apprenticeship and training programs applicable to each type of work or craft that the bidder will perform with its own forces. The bidder further certifies for work that will be performed by subcontract that each of its subcontractors submitted for approval either (a) is, at the time of such bid, participating in an approved, applicable apprenticeship and training program; or (b) will, prior to commencement of performance of work pursuant to this contract, begin participation in an approved apprenticeship and training program applicable to the work of the subcontract. The Department, at any time before or after award, may require the production of a copy of each applicable Certificate of Registration issued by the United States Department of Labor evidencing such participation by the contractor and any or all of its subcontractors. Applicable apprenticeship and training programs are those that have been approved and registered with the United States Department of Labor. The bidder shall list in the space below, the official name of the program sponsor holding the Certificate of Registration for all of the types of work or crafts in which the bidder is a participant and that will be performed with the bidder's forces. Types of work or craft work that will be subcontracted shall be included and listed as subcontract work. The list shall also indicate any type of work or craft job category that does not have an applicable apprenticeship or training program. The bidder is responsible for making a complete report and shall make certain that each type of work or craft job category that will be utilized on the project as reported on the Construction Employee Workforce Projection (Form BC-1256) and returned with the bid is accounted for and listed.

NA - FEDERAL

The requirements of this certification and disclosure are a material part of the contract, and the contractor shall require this certification provision to be included in all approved subcontracts. In order to fulfill this requirement, it shall not be necessary that an applicable program sponsor be currently taking or that it will take applications for apprenticeship, training or employment during the performance of the work of this contract.

L. Executive Order Number 1 (2007) Regarding Lobbying on Government Procurements

The bidder hereby warrants and certifies that they have complied and will comply with the requirements set forth in this Order. The requirements of this warrant and certification are a material part of the contract, and the contractor shall require this warrant and certification provision to be included in all approved subcontracts.

M. Disclosure of Business Operations in Iran

Section 50-36 of the Illinois Procurement Code, 30ILCS 500/50-36 provides that each bid, offer, or proposal submitted for a State contract shall include a disclosure of whether or not the Company acting as the bidder, offer or, or proposing entity, or any of its corporate parents or subsidiaries, within the 24 months before submission of the bid, offer, or proposal had business operations that involved contracts with or provision of supplies or services to the Government of Iran, companies in which the Government of Iran has any direct or indirect equity share, consortiums or projects commissioned by the Government of Iran, or companies involved in consortiums or projects commissioned by the Government of Iran and either of the following conditions apply:

- (1) More than 10% of the Company's revenues produced in or assets located in Iran involve oil-related activities or mineral-extraction activities; less than 75% of the Company's revenues produced in or assets located in Iran involve contracts with or provision of oil-related or mineral-extraction products or services to the Government of Iran or a project or consortium created exclusively by that government; and the Company has failed to take substantial action.
- (2) The Company has, on or after August 5, 1996, made an investment of \$20 million or more, or any combination of investments of at least \$10 million each that in the aggregate equals or exceeds \$20 million in any 12-month period, which directly or significantly contributes to the enhancement of Iran's ability to develop petroleum resources of Iran.

The terms "Business operations", "Company", "Mineral-extraction activities", "Oil-related activities", "Petroleum resources", and "Substantial action" are all defined in the Code.

Failure to make the disclosure required by the Code shall cause the bid, offer or proposal to be considered not responsive. The disclosure will be considered when evaluating the bid, offer, or proposal or awarding the contract. The name of each Company disclosed as doing business or having done business in Iran will be provided to the State Comptroller.

Check the appropriate statement:
// Company has no business operations in Iran to disclose.
// Company has business operations in Iran as disclosed the attached document.

N. Political Contributions and Registration with the State Board of Elections

Sections 20-160 and 50-37 of the Illinois Procurement Code regulate political contributions from business entities and any affiliated entities or affiliated persons bidding on or contracting with the state. Generally under Section 50-37, any business entity, and any affiliated entity or affiliated person of the business entity, whose current year contracts with all state agencies exceed an awarded value of \$50,000, are prohibited from making any contributions to any political committees established to promote the candidacy of the officeholder responsible for the awarding of the contracts or any other declared candidate for that office for the duration of the term of office of the incumbent officeholder or a period 2 years after the termination of the contract, whichever is longer. Any business entity and affiliated entities or affiliated persons whose state contracts in the current year do not exceed an awarded value of \$50,000, but whose aggregate pending bids and proposals on state contracts exceed \$50,000, either alone or in combination with contracts not exceeding \$50,000, are prohibited from making any political contributions to any political committee established to promote the candidacy of the officeholder responsible for awarding the pending contract during the period beginning on the date the invitation for bids or request for proposals is issued and ending on the day after the date of award or selection if the entity was not awarded or selected. Section 20-160 requires certification of registration of affected business entities in accordance with procedures found in Section 9-35 of The Election Code.

By submission of a bid, the contractor business entity acknowledges and agrees that it has read and understands Sections 20-160 and 50-37 of the Illinois Procurement Code, and that it makes the following certification:

The undersigned business entity certifies that it has registered as a business with the State Board of Elections and acknowledges a continuing duty to update the registration in accordance with the above referenced statutes. A copy of the certificate of registration shall be submitted with the bid. The bidder is cautioned that the Department will not award a contract without submission of the certificate of registration.

These requirements and compliance with the above referenced statutory sections are a material part of the contract, and any breach thereof shall be cause to void the contract under Section 50-60 of the Illinois Procurement Code. This provision does not apply to Federal-aid contracts.

TO BE RETURNED WITH BID

IV. DISCLOSURES

A. The disclosures hereinafter made by the bidder are each a material representation of fact upon which reliance is placed should the Department enter into the contract with the bidder. The Department may terminate the contract if it is later determined that the bidder rendered a false or erroneous disclosure, and the surety providing the performance bond shall be responsible for completion of the contract.

B. Financial Interests and Conflicts of Interest

1. Section 50-35 of the Illinois Procurement Code provides that all bids of more than \$10,000 shall be accompanied by disclosure of the financial interests of the bidder. This disclosed information for the successful bidder, will be maintained as public information subject to release by request pursuant to the Freedom of Information Act.

The financial interests to be disclosed shall include ownership or distributive income share that is in excess of 5%, or an amount greater than 60% of the annual salary of the Governor, of the bidding entity or its parent entity, whichever is less, unless the contractor or bidder is a publicly traded entity subject to Federal 10K reporting, in which case it may submit its 10K disclosure in place of the prescribed disclosure. If a bidder is a privately held entity that is exempt from Federal 10K reporting, but has more than 400 shareholders, it may submit the information that Federal 10K companies are required to report, and list the names of any person or entity holding any ownership share that is in excess of 5%. The disclosure shall include the names, addresses, and dollar or proportionate share of ownership of each person making the disclosure, their instrument of ownership or beneficial relationship, and notice of any potential conflict of interest resulting from the current ownership or beneficial interest of each person making the disclosure having any of the relationships identified in Section 50-35 and on the disclosure form.

In addition, all disclosures shall indicate any other current or pending contracts, proposals, leases, or other ongoing procurement relationships the bidding entity has with any other unit of state government and shall clearly identify the unit and the contract, proposal, lease, or other relationship.

2. <u>Disclosure Forms</u>. Disclosure Form A is attached for use concerning the individuals meeting the above ownership or distributive share requirements. Subject individuals should be covered each by one form. In addition, a second form (Disclosure Form B) provides for the disclosure of current or pending procurement relationships with other (non-IDOT) state agencies. **The forms must be included with each bid or incorporated by reference.**

C. Disclosure Form Instructions

Form A: For bidders that have previously submitted the information requested in Form A

The Department has retained the Form A disclosures submitted by all bidders responding to these requirements for the April 24, 1998 or any subsequent letting conducted by the Department. The bidder has the option of submitting the information again or the bidder may check the following certification statement indicating that the information previously submitted by the bidder is, as of the date of submission, current and accurate. Before checking this certification, the bidder should carefully review its prior submissions to ensure the Certification is correct. If the Bidder checks the Certification, the Bidder should proceed to Form B instructions.

CERTIFICATION STATEMENT

accurate, and all form	the Form A disclosure information previously submitted is are hereby incorporated by reference in this bid. Any nece to previously submitted forms are attached to this bid.	
	(Bidding Company)	
	Signature of Authorized Representative	Date

Form A: For bidders who have NOT previously submitted the information requested in Form A

D.

If the bidder is a publicly traded entity subject to Federal 10K reporting, the 10K Report may be submitted to meet the requirements of Form A. If a bidder is a privately held entity that is exempt from Federal 10K reporting, but has more than 400 shareholders, it may submit the information that Federal 10K companies are required to report, and list the names of any person or entity holding any ownership share that is in excess of 5%. If a bidder is not subject to Federal 10K reporting, the bidder must determine if any individuals are required by law to complete a financial disclosure form. To do this, the bidder should answer each of the following questions. A "YES" answer indicates Form A must be completed. If the answer to each of the following questions is "NO", then the NOT APPLICABLE STATEMENT on the second page of Form A must be signed and dated by a person that is authorized to execute contracts for the bidding company. Note: These questions are for assistance only and are not required to be completed.

1.	Does anyone in your organization have a direct or beneficial ownership share of greater than 5% of the bidding entity or parent entity? YES NO
2.	Does anyone in your organization have a direct or beneficial ownership share of less than 5%, but which has a value greater than \$102,600.00? YES NO
3.	Does anyone in your organization receive more than \$106,447.20 of the bidding entity's or parent entity's distributive income? (Note: Distributive income is, for these purposes, any type of distribution of profits. An annual salary is not distributive income.) YES NO
4.	Does anyone in your organization receive greater than 5% of the bidding entity's or parent entity's total distributive income, but which is less than \$106,447.20? YES NO
	(Note: Only one set of forms needs to be completed <u>per person per bid</u> even if a specific individual would require a yes answer to more than one question.)
the bidd authoriz	"answer to any of these questions requires the completion of Form A. The bidder must determine each individual in the bidding entity or ding entity's parent company that would cause the questions to be answered "Yes". Each form must be signed and dated by a person that is zed to execute contracts for your organization. Photocopied or stamped signatures are not acceptable . The person signing can be, but of thave to be, the person for which the form is being completed. The bidder is responsible for the accuracy of any information provided.
	nswer to each of the above questions is "NO", then the <u>NOT APPLICABLE STATEMENT</u> on page 2 of Form A must be signed and dated by on that is authorized to execute contracts for your company.
bidding	B: Identifying Other Contracts & Procurement Related Information Disclosure Form B must be completed for each bid submitted by the entity. Note: Checking the NOT APPLICABLE STATEMENT on Form A does not allow the bidder to ignore Form B. Form B must be sted, checked, and dated or the bidder may be considered nonresponsive and the bid will not be accepted.
ongoing	dder shall identify, by checking Yes or No on Form B, whether it has any pending contracts (including leases), bids, proposals, or other g procurement relationship with any other (non-IDOT) State of Illinois agency. If "No" is checked, the bidder only needs to complete the box on the bottom of Form B. If "Yes" is checked, the bidder must do one of the following:
agency attached and are	I: If the bidder did not submit an Affidavit of Availability to obtain authorization to bid, the bidder must list all non-IDOT State of Illinois pending contracts, leases, bids, proposals, and other ongoing procurement relationships. These items may be listed on Form B or on an ed sheet(s). Do not include IDOT contracts. Contracts with cities, counties, villages, etc. are not considered State of Illinois agency contracts onto be included. Contracts with other State of Illinois agencies such as the Department of Natural Resources or the Capital pment Board must be included. Bidders who submit Affidavits of Availability are suggested to use Option II.
"See Afragency	II: If the bidder is required and has submitted an Affidavit of Availability in order to obtain authorization to bid, the bidder may write or type ffidavit of Availability" which indicates that the Affidavit of Availability is incorporated by reference and includes all non-IDOT State of Illinois pending contracts, leases, bids, proposals, and other ongoing procurement relationships. For any contracts that are not covered by the it of Availability, the bidder must identify them on Form B or on an attached sheet(s). These might be such things as leases.
Bidders	s Submitting More Than One Bid
	s submitting multiple bids may submit one set of forms consisting of all required Form A disclosures and one Form B for use with all bids. indicate in the space provided below the bid item that contains the original disclosure forms and the bid items which incorporate the forms rence.
	The bid submitted for letting item contains the Form A disclosures or Certification Statement and the Form B disclosures. The following letting items incorporate the said forms by reference:

ILLINOIS DEPARTMENT OF TRANSPORTATION

Form A Financial Information & Potential Conflicts of Interest Disclosure

Contractor Name		
Legal Address		
City, State, Zip		
Telephone Number	Email Address	Fax Number (if available)
Disclosure of the information contained in the LCS 500). Vendors desiring to enter into a potential conflict of interest information as solublicly available contract file. This Form a contracts. A publicly traded company mather requirements set forth in Form A. See	a contract with the State of Illinois specified in this Disclosure Form. A must be completed for bids in a submit a 10K disclosure (or eas Disclosure Form Instructions.	must disclose the financial information and This information shall become part of the excess of \$10,000, and for all open-ended quivalent if applicable) in satisfaction of
1. Disclosure of Financial Information.		interest in the BIDDER (or its parent) in terms has a value of more than \$106,447.20 (60%
of the Governor's salary as of 3/1/09). (Mak A for each individual meeting these requ	te copies of this form as necessa irements)	ry and attach a separate Disclosure Form
FOR INDIVIDUAL (type or print information NAME:	tion)	
ADDRESS		
Type of ownership/distributable incor	me share:	
stock sole proprietorship % or \$ value of ownership/distributable i		other: (explain on separate sheet):
 Disclosure of Potential Conflicts of In potential conflict of interest relationships ap describe. 		
(a) State employment, currently or in t	he previous 3 years, including cont	ractual employment of services. YesNo
If your answer is yes, please answ	er each of the following questions.	100 <u> </u>
 Are you currently an office Highway Authority? 	r or employee of either the Capitol	Development Board or the Illinois Toll YesNo
currently appointed to or e exceeds \$106,447.20, (60	ed to or employed by any agency mployed by any agency of the State 0% of the Governor's salary as of 3 employed and your annual salary.	e of Illinois, and your annual salary /1/09) provide the name the State

3.	If you are currently appointed to or employed by any agest salary exceeds \$106,447.20, (60% of the Governor's salary exceeds \$106,447.20, in the salary of t	lary as of 3/1/09) are you entitled to receive of your firm, partnership, association or
4.	If you are currently appointed to or employed by any age salary exceeds \$106,447.20, (60% of the Governor's sal or minor children entitled to receive (i) more than 15% in of your firm, partnership, association or corporation, or (i salary of the Governor?	lary as of 3/1/09) are you and your spouse aggregate of the total distributable income
` '	employment of spouse, father, mother, son, or daughter, inc	cluding contractual employment for services
If your	answer is yes, please answer each of the following question	YesNo ons.
1.	Is your spouse or any minor children currently an officer o Board or the Illinois Toll Highway Authority?	r employee of the Capitol Development YesNo
	Is your spouse or any minor children currently appointed to of Illinois? If your spouse or minor children is/are currently agency of the State of Illinois, and his/her annual salary Governor's salary as of 3/1/09) provide the name of the spof the State agency for which he/she is employed and his/h	ly appointed to or employed by any exceeds \$106,447.20, (60% of the ouse and/or minor children, the name
	If your spouse or any minor children is/are currently appoins State of Illinois, and his/her annual salary exceeds \$106, as of 3/1/09) are you entitled to receive (i) more than 71/2 firm, partnership, association or corporation, or (ii) an a Governor?	447.20.00, (60% of the salary of the Governor % of the total distributable income of your
	If your spouse or any minor children are currently appoint State of Illinois, and his/her annual salary exceeds \$106,443/1/09) are you and your spouse or any minor children engaggregate of the total distributable income from your firm, point (ii) an amount in excess of 2 times the salary of the Government.	47.20, (60% of the Governor's salary as of titled to receive (i) more than 15% in the partnership, association or corporation, or nor?
		Yes No
unit of I	e status; the holding of elective office of the State of Illinois, local government authorized by the Constitution of the Stacurrently or in the previous 3 years.	
	nship to anyone holding elective office currently or in the predaughter.	revious 2 years; spouse, father, mother, YesNo
America of the S	tive office; the holding of any appointive government office a, or any unit of local government authorized by the Constitute of Illinois, which office entitles the holder to compensationary of that office currently or in the previous 3 years.	tution of the State of Illinois or the statues
	nship to anyone holding appointive office currently or in the daughter.	previous 2 years; spouse, father, mother, YesNo
(g) Employ	yment, currently or in the previous 3 years, as or by any reg	gistered lobbyist of the State government. YesNo

(h) Relationship to anyone who is or was a registered lobbyist in the previous 2 years; spous son, or daughter. YesNo	
(i) Compensated employment, currently or in the previous 3 years, by any registered electic committee registered with the Secretary of State or any county clerk of the State of Illinois action committee registered with either the Secretary of State or the Federal Board of Electronic No. 2007.	s, or any political ctions.
(j) Relationship to anyone; spouse, father, mother, son, or daughter; who was a compensate last 2 years by any registered election or re-election committee registered with the Secreta county clerk of the State of Illinois, or any political action committee registered with either State or the Federal Board of Elections.	ary of State or any the Secretary of
YesNo	<u> </u>
APPLICABLE STATEMENT	
This Disclosure Form A is submitted on behalf of the INDIVIDUAL named on previous	page.
Completed by:	
Signature of Individual or Authorized Representative	Date
NOT APPLICABLE STATEMENT	
I have determined that no individuals associated with this organization meet the criter require the completion of this Form A.	ia that would
This Disclosure Form A is submitted on behalf of the CONTRACTOR listed on the prev	vious page.
Signature of Authorized Representative	Date

ILLINOIS DEPARTMENT OF TRANSPORTATION

Form B Other Contracts & Procurement Related Information Disclosure

Contractor Name			
Legal Address			
City, State, Zip			
Telephone Number	Email Address	Fax Number (if availa	ble)
Disclosure of the information contained in t	his Form is required by the	e Section 50-35 of the Illinois	Procurement
Act (30 ILCS 500). This information shall b			orm B must
pe completed for bids in excess of \$10,000	, and for all open-ended c	ontracts.	
DISCLOSURE OF OTHER	CONTRACTS AND PRO	CUREMENT RELATED INFO	<u>ORMATION</u>
1. Identifying Other Contracts & Procur has any pending contracts (including leas any other State of Illinois agency: Yes If "No" is checked, the bidder only need:	es), bids, proposals, or oth No	ner ongoing procurement relat	ionship with
2. If "Yes" is checked. Identify each sucinformation such as bid or project number INSTRUCTIONS:			
THE FO	LLOWING STATEMENT	MUST BE CHECKED	
_			
	Signature of Authorized Repr	ocentative	Doto
	olghalure of Authorized Repr	esenduve	Date

SPECIAL NOTICE TO CONTRACTORS

The following requirements of the Illinois Department of Human Rights' Rules and Regulations are applicable to bidders on all construction contracts advertised by the Illinois Department of Transportation:

CONSTRUCTION EMPLOYEE UTILIZATION PROJECTION

- (a) All bidders on construction contracts shall complete and submit, along with and as part of their bids, a Bidder's Employee Utilization Form (Form BC-1256) setting forth a projection and breakdown of the total workforce intended to be hired and/or allocated to such contract work by the bidder including a projection of minority and female employee utilization in all job classifications on the contract project.
- (b) The Department of Transportation shall review the Employee Utilization Form, and workforce projections contained therein, of the contract awardee to determine if such projections reflect an underutilization of minority persons and/or women in any job classification in accordance with the Equal Employment Opportunity Clause and Section 7.2 of the Illinois Department of Human Rights' Rules and Regulations for Public Contracts adopted as amended on September 17, 1980. If it is determined that the contract awardee's projections reflect an underutilization of minority persons and/or women in any job classification, it shall be advised in writing of the manner in which it is underutilizing and such awardee shall be considered to be in breach of the contract unless, prior to commencement of work on the contract project, it submits revised satisfactory projections or an acceptable written affirmative action plan to correct such underutilization including a specific timetable geared to the completion stages of the contract.
- (c) The Department of Transportation shall provide to the Department of Human Rights a copy of the contract awardee's Employee Utilization Form, a copy of any required written affirmative action plan, and any written correspondence related thereto. The Department of Human Rights may review and revise any action taken by the Department of Transportation with respect to these requirements.



TRAINEES

Contract No. 63333
MCHENRY County
Section 06-P4001-00-BR
Project ARA-00D1(710)
Route CARY COMMUNITY TRAIL
District 1 Construction Funds

PART I. IDENTIFIC	CATION																
Dept. Human Right	s#						_ Du	ration	of Proj	ect: _							
Name of Bidder: _																	
PART II. WORKFO A. The undersigned which this contract wo projection including a	d bidder h ork is to b	as analyz e perform	ed mir ed, an	d for th d fema	ne locat	ions fro	m which	ch the b	oidder re	ecruits	employ	ees, and he	reby subn	nits the foll	owir con	ng workfo	n erce
		TOTA	AL Wo	rkforce	Projec	tion for	Contra	act						CURRENT TO BE			S
				MIN	ORITY	EMPLC	YEES			TR	AINEES	,		TO CO			
JOB CATEGORIES	_	TAL OYEES	BL	ACK	HISP	ANIC	_	HER IOR.	APPI TIC	REN- ES	-	HE JOB AINEES		OTAL LOYEES		MINC EMPLO	
OFFICIALS (MANAGERS)	M	F	M	F	M	F	M	F	M	F	M	F	M	F		M	F
SUPERVISORS																	
FOREMEN																	
CLERICAL																	
EQUIPMENT OPERATORS																	
MECHANICS																	
TRUCK DRIVERS																	
IRONWORKERS																	
CARPENTERS																	
CEMENT MASONS																	
ELECTRICIANS																	
PIPEFITTERS, PLUMBERS																	
PAINTERS																	
LABORERS, SEMI-SKILLED																	
LABORERS, UNSKILLED																	
TOTAL																	
		BLE C	-!									FOR	DEPART	MENT USE	01	ILY	
EMPLOYEES IN	TC	raining Pro TAL .OYEES		n for C		PANIC		THER NOR.									
TRAINING	M	F	M	F	M	F	M	F	1								
APPRENTICES																	
ON THE JOB			-	-				+	-								

Note: See instructions on page 2

BC 1256 (Rev. 12/11/08)

Other minorities are defined as Asians (A) or Native Americans (N).
Please specify race of each employee shown in Other Minorities column.

Contract No. 63333
MCHENRY County
Section 06-P4001-00-BR
Project ARA-00D1(710)
Route CARY COMMUNITY TRAIL
District 1 Construction Funds

PART II. WORKFORCE PROJECTION - continued

B.	B. Included in "Total Employees" under Table A is the total number of new event the undersigned bidder is awarded this contract.	hires that would be employed in the
	The undersigned bidder projects that: (number)	new hires would be
	recruited from the area in which the contract project is located; and/or (no	umber)
	new hires would be recruited from	n the area in which the bidder's principal
	office or base of operation is located.	
C.	C. Included in "Total Employees" under Table A is a projection of numbers of undersigned bidder as well as a projection of numbers of persons to be	
	The undersigned bidder estimates that (number)	persons will
	be directly employed by the prime contractor and that (number)	persons will be
	employed by subcontractors.	
PART I	RT III. AFFIRMATIVE ACTION PLAN	
A.	A. The undersigned bidder understands and agrees that in the event the for utilization projection included under PART II is determined to be an under in any job category, and in the event that the undersigned bidder is award commencement of work, develop and submit a written Affirmative Action (geared to the completion stages of the contract) whereby deficiencies in utilization are corrected. Such Affirmative Action Plan will be subject to a the Department of Human Rights.	rutilization of minority persons or women ded this contract, he/she will, prior to Plan including a specific timetable minority and/or female employee
B.	B. The undersigned bidder understands and agrees that the minority and fe submitted herein, and the goals and timetable included under an Affirmat to be part of the contract specifications.	
Compa	ompany Telephon	e Number
Addres	dress	
	NOTICE REGARDING SIGNATURE	
The Di		is form. The following signature block peeds
	ne Bidder's signature on the Proposal Signature Sheet will constitute the signing of the be completed only if revisions are required.	is form. The following signature block needs
Signati	gnature: Title:	Date:
Instruction	tructions: All tables must include subcontractor personnel in addition to prime contractor per	sonnel.
Table A	ole A - Include both the number of employees that would be hired to perform the continuous (Table B) that will be allocated to contract work, and include all apprentices and should include all employees including all minorities, apprentices and on-the-job to	on-the-job trainees. The "Total Employees" column
Table B	ole B - Include all employees currently employed that will be allocated to the contract wo currently employed.	rk including any apprentices and on-the-job trainees
Table C	ole C - Indicate the racial breakdown of the total apprentices and on-the-job trainees show	wn in Table A.

ADDITIONAL FEDERAL REQUIREMENTS

In addition to the Required Contract Provisions for Federal-Aid Construction Contracts (FHWA 1273), all bidders make the following certifications.

- A. By the execution of this proposal, the signing bidder certifies that the bidding entity has not, either directly or indirectly, entered into any agreement, participated in any collusion, or otherwise taken any action, in restraint of free competitive bidding in connection with the submitted bid. This statement made by the undersigned bidder is true and correct under penalty of perjury under the laws of the United States.
- B. <u>CERTIFICATION, EQUAL EMPLOYMENT OPPORTUNITY:</u>

1.	Have you participated in any previous contracts or subcontracts subject to the equal opportunity clause. YES NO
2.	If answer to #1 is yes, have you filed with the Joint Reporting Committee, the Director of OFCC, any Federal agency, or the former President's Committee on Equal Employment Opportunity, all reports due under the applicable filing requirements of those organizations? YES NO

Contract No. 63333
MCHENRY County
Section 06-P4001-00-BR
Project ARA-00D1(710)
Route CARY COMMUNITY TRAIL
District 1 Construction Funds

PROPOSAL SIGNATURE SHEET

The undersigned bidder hereby makes and submits this bid on the subject Proposal, thereby assuring the Department that all requirements of the Invitation for Bids and rules of the Department have been met, that there is no misunderstanding of the requirements of paragraph 3 of this Proposal, and that the contract will be executed in accordance with the rules of the Department if an award is made on this bid.

	Firm Name	
(IF AN INDIVIDUAL)	Signature of Owner	
	Business Address	
	Firm Name	
(IF A CO-PARTNERSHIP)	Business Address	
,		
		Name and Address of All Members of the Firm:
_		
	Corporate Name	
	Ву	
(IF A CORPORATION)		Signature of Authorized Representative
		Typed or printed name and title of Authorized Representative
	Attest	Signature
(IF A JOINT VENTURE, USE THIS SECTION FOR THE MANAGING PARTY AND THE	Rusinoss Addross	•
SECOND PARTY SHOULD SIGN BELOW)	Dusilless Address	
	Corporate Name	
(IF A JOINT VENTURE)	2,	Signature of Authorized Representative
		Typed or printed name and title of Authorized Representative
	Attest	
		Signature
	Business Address	
If more than two parties are in the joint venture		



Return with Bid

Division of Highways Proposal Bid Bond (Effective November 1, 1992)

		Item No.
		Letting Date
KNOW ALL MEN BY THESE PRESENTS, That We		
as PRINCIPAL, and		
		as SURETY, are
held jointly, severally and firmly bound unto the STATE OF specified in Article 102.09 of the "Standard Specifications for F is the lesser sum, well and truly to be paid unto said STATE administrators, successors and assigns.	Road and Bridge Construct	tion" in effect on the date of invitation for bids, whichever
THE CONDITION OF THE FOREGOING OBLIGATION IS STATE OF ILLINOIS, acting through the Department of Tra Number and Letting Date indicated above.	-	· ·
NOW, THEREFORE, if the Department shall accept the and as specified in the bidding and contract documents, submafter award by the Department, the PRINCIPAL shall enter in including evidence of the required insurance coverages and performance of such contract and for the prompt payment of failure of the PRINCIPAL to make the required DBE submission to the Department the difference not to exceed the penalty he which the Department may contract with another party to per void, otherwise, it shall remain in full force and effect.	to a DBE Utilization Plan to a contract in accordance providing such bond as a labor and material furnish or to enter into such contract between the amount	hat is accepted and approved by the Department; and if, the with the terms of the bidding and contract documents appecified with good and sufficient surety for the faithful the in the prosecution thereof; or if, in the event of the tract and to give the specified bond, the PRINCIPAL pays appecified in the bid proposal and such larger amount for
IN THE EVENT the Department determines the PRINCII paragraph, then Surety shall pay the penal sum to the Department within such period of time, the Department may bring expenses, including attorney's fees, incurred in any litigation in In TESTIMONY WHEREOF, the said PRINCIPAL and the	nent within fifteen (15) days y an action to collect the ar which it prevails either in w ne said SURETY have caus	s of written demand therefor. If Surety does not make full mount owed. Surety is liable to the Department for all its whole or in part. sed this instrument to be signed by
their respective officers this day of		A.D.,
PRINCIPAL	SURETY	
(Company Name)		(Company Name)
By (Signature & Title)	Ву:	
(Signature & Title)		(Signature of Attorney-in-Fact)
•	tification for Principal and S	Surety
STATE OF ILLINOIS, County of		
l,	, a Notary Pul	olic in and for said County, do hereby certify that
	and	
(Insert names of individual	ls signing on behalf of PRI	NCIPAL & SURETY)
who are each personally known to me to be the same persons and SURETY, appeared before me this day in person and ack and voluntary act for the uses and purposes therein set forth.	whose names are subscrinowledged respectively, th	ibed to the foregoing instrument on behalf of PRINCIPAL at they signed and delivered said instrument as their free
Given under my hand and notarial seal this	day of	A.D
My commission expires		
In lieu of completion the phase continue of the Days (1911)	Samue Alex Duberters of the Co	Notary Public
In lieu of completing the above section of the Proposal Bid F marking the check box next to the Signature and Title line bel and the Principal and Surety are firmly bound unto the State of	low, the Principal is ensur	ing the identified electronic bid bond has been executed
Electronic Bid Bond ID# Company / Bidde	r Name	Signature and Title

PROPOSAL ENVELOPE



PROPOSALS

for construction work advertised for bids by the Illinois Department of Transportation

Item No.	Item No.	Item No.

Submitted By:

Name:	
Address:	
Phone No.	

Bidders should use an IDOT proposal envelope or affix this form to the front of a 10" x 13" envelope for the submittal of bids. If proposals are mailed, they should be enclosed in a second or outer envelope addressed to:

Engineer of Design and Environment - Room 326 Illinois Department of Transportation 2300 South Dirksen Parkway Springfield, Illinois 62764

NOTICE

Individual bids, including Bid Bond and/or supplemental information if required, should be securely stapled.

CONTRACTOR OFFICE COPY OF CONTRACT SPECIFICATIONS

NOTICE

None of the following material needs to be returned with the bid package unless the special provisions require documentation and/or other information to be submitted.

Contract No. 63333
MCHENRY County
Section 06-P4001-00-BR
Project ARA-00D1(710)
Route CARY COMMUNITY TRAIL
District 1 Construction Funds



Illinois Department of Transportation

NOTICE TO BIDDERS

- 1. TIME AND PLACE OF OPENING BIDS. Sealed proposals for the improvement described herein will be received by the Department of Transportation at the Harry R. Hanley Building, 2300 South Dirksen Parkway, in Springfield, Illinois until 10:00 o'clock a.m., January 15, 2010. All bids will be gathered, sorted, publicly opened and read in the auditorium at the Department of Transportation's Harry R. Hanley Building shortly after the 10:00 a.m. cut off time.
- **2. DESCRIPTION OF WORK**. The proposed improvement is identified and advertised for bids in the Invitation for Bids as:

Contract No. 63333
MCHENRY County
Section 06-P4001-00-BR
Project ARA-00D1(710)
Route CARY COMMUNITY TRAIL
District 1 Construction Funds

Construct a 10 foot wide pedestrian path on an aggregate base with HMA binder and surface courses, located in the village of Cary within the boundaries of Rawson Bridge Road, Three Oaks Road, Silver Lake Road and Crystal Lake Road.

- 3. INSTRUCTIONS TO BIDDERS. (a) This Notice, the invitation for bids, proposal and letter of award shall, together with all other documents in accordance with Article 101.09 of the Standard Specifications for Road and Bridge Construction, become part of the contract. Bidders are cautioned to read and examine carefully all documents, to make all required inspections, and to inquire or seek explanation of the same prior to submission of a bid.
 - (b) State law, and, if the work is to be paid wholly or in part with Federal-aid funds, Federal law requires the bidder to make various certifications as a part of the proposal and contract. By execution and submission of the proposal, the bidder makes the certification contained therein. A false or fraudulent certification shall, in addition to all other remedies provided by law, be a breach of contract and may result in termination of the contract.
- 4. AWARD CRITERIA AND REJECTION OF BIDS. This contract will be awarded to the lowest responsive and responsible bidder considering conformity with the terms and conditions established by the Department in the rules, Invitation for Bids and contract documents. The issuance of plans and proposal forms for bidding based upon a prequalification rating shall not be the sole determinant of responsibility. The Department reserves the right to determine responsibility at the time of award, to reject any or all proposals, to readvertise the proposed improvement, and to waive technicalities.

By Order of the Illinois Department of Transportation

Gary Hannig, Acting Secretary

INDEX FOR SUPPLEMENTAL SPECIFICATIONS AND RECURRING SPECIAL PROVISIONS

Adopted January 1, 2010

This index contains a listing of SUPPLEMENTAL SPECIFICATIONS and frequently used RECURRING SPECIAL PROVISIONS.

ERRATA

Standard Specifications for Road and Bridge Construction (Adopted 1-1-07) (Revised 1-1-10)

SUPPLEMENTAL SPECIFICATIONS

Std.	Spec. Sec.	<u>Page No.</u>
201	Clearing, Tree Removal and Protection	
205	Embankment	2
251	Mulch	3
253	Planting Woody Plants	4
280	Temporary Erosion Control	6
406	Hot-Mix Asphalt Binder and Surface Course	7
443	Reflective Crack Control Treatment	
502	Excavation for Structures	15
503	Concrete Structures	16
504	Precast Concrete Structures	17
505	Steel Structures	18
540	Box Culverts	19
581	Waterproofing Membrane System	20
630	Steel Plate Beam Guardrail	21
633	Removing and Reerecting Guardrail and Terminals	22
637	Concrete Barrier	23
669	Removal and Disposal of Regulated Substances	24
672	Sealing Abandoned Water Wells	25
701	Work Zone Traffic Control and Protection	26
720	Sign Panels and Appurtenances	27
721	Sign Panel Overlay	28
722	Demountable Sign Legend Characters and Arrows	29
726	Mile Post Marker Assembly	30
733	Overhead Sign Structures	
783	Pavement Marking and Marker Removal	32
801	Electrical Requirements	33
805	Electrical Service Installation – Traffic Signals	34
836	Pole Foundation	35
838	Breakaway Devices	36
862	Uninterruptable Power Supply	37
873	Electric Cable	39
878	Traffic Signal Concrete Foundation	41
1003		42
1004		43
1005		44
1006	Metals	45
1008		47
1010		48
1020	Portland Cement Concrete	49
1022	Concrete Curing Materials	58
1024	Nonshrink Grout	59
1030		
1032		
1042	Precast Concrete Products	68
1062	Reflective Crack Control System	70
1069	Pole and Tower	72
1074		75

1076	Wire and Cable	
1080	Fabric Materials	81
1081	Materials for Planting	
1083	Elastomeric Bearings	84
1090	Sign Base	85
1091	Sign Face	
1092	Sign Legend and Supplemental Panels	95
1093	Sign Supports	96
1094	Overhead Sign Structures	98
1095	Pavement Markings	104
1101	General Equipment	106
1102	Hot-Mix Asphalt Equipment	107
1103	Portland Cement Concrete Equipment	109
1106	Work Zone Traffic Control Devices	

.

RECURRING SPECIAL PROVISIONS

The following RECURRING SPECIAL PROVISIONS indicated by an "X" are applicable to this contract and are included by reference:

<u>CHE</u>	CK	<u>SHEET#</u>	PAGE
1	х	Additional State Requirements For Federal-Aid Construction Contracts	
•	•	(Eff. 2-1-69) (Rev. 1-1-10)	111
2	Х		
3	X		
4		Specific Equal Employment Opportunity Responsibilities	
•		Non Federal-Aid Contracts (Eff. 3-20-69) (Rev. 1-1-94)	125
5		Required Provisions - State Contracts (Eff. 4-1-65) (Rev. 1-1-10)	
6		Reserved	135
7		Reserved	
8		Haul Road Stream Crossings, Other Temporary Stream Crossings, and	. 130
U		In-Stream Work Pads (Eff. 1-2-92) (Rev. 1-1-98)	127
0		Construction Layout Stakes Except for Bridges (Eff. 1-1-99) (Rev. 1-1-07)	. 137
9	v		
10	X	Construction Layout Stakes (Eff. 5-1-93) (Rev. 1-1-07)	
11		Use of Geotextile Fabric for Railroad Crossing (Eff. 1-1-95) (Rev. 1-1-07)	
12		Subsealing of Concrete Pavements (Eff. 11-1-84) (Rev. 1-1-07)	. 146
13		Hot-Mix Asphalt Surface Correction (Eff. 11-1-87) (Rev. 1-1-09)	. 150
14		Pavement and Shoulder Resurfacing (Eff. 2-1-00) (Rev. 1-1-09)	
15		PCC Partial Depth Hot-Mix Asphalt Patching (Eff. 1-1-98) (Rev. 1-1-07)	. 153
16		Patching with Hot-Mix Asphalt Overlay Removal (Eff. 10-1-95) (Rev. 1-1-07)	
17		Polymer Concrete (Eff. 8-1-95) (Rev. 1-1-08)	. 156
18		PVC Pipeliner (Eff. 4-1-04) (Rev. 1-1-07)	. 158
19	Х	Pipe Underdrains (Eff. 9-9-87) (Rev. 1-1-07)	. 159
20		Guardrail and Barrier Wall Delineation (Eff. 12-15-93) (Rev. 1-1-97)	. 160
21		Bicycle Racks (Eff. 4-1-94) (Rev. 1-1-07)	. 164
22		Temporary Modular Glare Screen System (Eff. 1-1-00) (Rev. 1-1-07)	166
23		Temporary Portable Bridge Traffic Signals (Eff. 8-1-03) (Rev. 1-1-07)	168
24		Work Zone Public Information Signs (Eff. 9-1-02) (Rev. 1-1-07)	170
25		Night Time Inspection of Roadway Lighting (Eff. 5-1-96)	171
26		English Substitution of Metric Bolts (Eff. 7-1-96)	172
27		English Substitution of Metric Reinforcement Bars (Eff. 4-1-96) (Rev. 1-1-03)	172
28		Calcium Chloride Accelerator for Portland Cement Concrete (Eff. 1-1-01)	173
29		Reserved	175
30		Quality Control of Concrete Mixtures at the Plant	175
30			470
31	v	(Eff. 8-1-00) (Rev. 1-1-09)	176
31	X	Quality Control/Quality Assurance of Concrete Mixtures	40.4
00		(Eff. 4-1-92) (Rev. 1-1-09)	184
32		Asbestos Bearing Pad Removal (Eff. 11-1-03)	196
33		Asbestos Hot-Mix Asphalt Surface Removal (Eff. 6-1-89) (Rev. 1-1-09)	197
LRS	1	Reserved	199
LRS		Furnished Excavation (Eff. 1-1-99) (Rev. 1-1-07)	200
LRS	3	Work Zone Traffic Control (Eff. 1-1-99) (Rev. 1-1-10)	
LRS		Flaggers in Work Zones (Eff. 1-1-99) (Rev 1-1-07)	202
LRS		Contract Claims (Eff. 1-1-02) (Rev. 1-1-07)	202
LRS		Bidding Requirements and Conditions for Contract Proposals (Eff. 1-1-02)	203
LRS		Bidding Requirements and Conditions for Material Proposals (Eff. 1-1-02)	240
LRS		Eailure to Complete the Work on Time /E# 1 1 00\	210
_RS		Failure to Complete the Work on Time (Eff. 1-1-99)	. 216
		☐ Bituminous Surface Treatments (Eff. 1-1-99)	. 217
_RS		Reserved	. 218
_RS		Employment Practices (Eff. 1-1-99)	. 219
_RS		Wages of Employees on Public Works (Eff. 1-1-99) (Rev. 1-1-10)	. 221
_RS		Selection of Labor (Eff. 1-1-99)	222
_RS		Paving Brick and Concrete Paver Pavements and Sidewalks (Eff. 1-1-04) (Rev. 1-1-09)	. 223
RS	15	Partial Payments (Eff. 1-1-07)	226

Cary Bike Trail

Section Number: 06-P4001-00-BR

Project number: TE-00D1(710) Job Number: C-91-046-07

Cary Park District, Village of Cary

McHenry County

Index of Special Provisions

PROJECT LOCATION1	
DESCRIPTION OF IMPROVEMENTS1	Ì
EXCELSIOR BLANKET, SPECIAL	2
FIRE HYDRANT EXTENSION 3	
COMBINATION CURB AND GUTTER TYPE B-6.18	4
STABILIZED CONSTRUCTION ENTRANCE5	
PIPE UNDERDRAIN CLEANOUT, COMPLETE	
STORMWATER POLLUTION PREVENTION PLAN (SWPPP)	7.
GEOTECHNICAL REPORT PREPARED BY PSI, INC. DATED FEBRUARY 22, 2008/	9
DISTRICT ONE SPECIFICATIONS	.3
COM ED EASEMENT & LEASE	57



INDEX LOCAL ROADS AND STREETS SPECIAL PROVISIONS

LR#	Pg#	_	Special Provision Title	Effective	Revised
LR SD 12		Ш	Slab Movement Detection Device	Nov. 11, 1984	Jan. 1, 2007
LR SD 13			Required Cold Milled Surface Texture	Nov. 1, 1987	Jan. 1, 2007
LR 102		Ц	Protests on Local Lettings	Jan. 1, 2006	
LR 105	104	\boxtimes	Cooperation with Utilities	Jan. 1, 1999	Jan. 1, 2007
LR 107-2			Railroad Protective Liability Insurance for Local Lettings	Mar. 1, 2005	Jan. 1, 2006
LR 107-3		Ш	Disadvantaged Business Enterprise Participation	Jan. 1, 2007	Nov. 1, 2008
LR 107-4	107	\boxtimes	Insurance	Feb. 1, 2007	Aug. 1, 2007
LR 107-5			Substance Abuse Prevention Program	Jan. 1, 2008	Jan. 8, 2008
LR 108			Combination Bids	Jan. 1, 1994	Mar. 1, 2005
LR 212			Shaping Roadway	Aug. 1, 1969	Jan. 1, 2002
LR 355-1			Asphalt Stabilized Base Course, Road Mix or Traveling Plant Mix	Oct. 1, 1973	Jan. 1, 2007
LR 355-2			Asphalt Stabilized Base Course, Plant Mix	Feb. 20, 1963	Jan. 1, 2007
LR 400-1			Bituminous Treated Earth Surface	Jan. 1, 2007	Jan. 1, 2008
LR 400-2			Bituminous Surface Mixture (Class B)	Jan. 1, 2008	
LR 402			Salt Stabilized Surface Course	Feb. 20, 1963	Jan. 1, 2007
LR 403-2			Bituminous Hot Mix Sand Seal Coat	Aug. 1, 1969	Jan. 1, 2007
LR 406			Filling HMA Core Holes with Non-shrink Grout	Jan. 1, 2008	
LR 420			PCC Pavement (Special)	May 12, 1964	Jan. 2, 2007
LR 442			Bituminous Patching Mixtures for Maintenance Use	Jan. 1, 2004	Jun. 1, 2007
LR 451			Crack Filling Bituminous Pavement with Fiber-Asphalt	Oct. 1, 1991	Jan. 1, 2007
LR 503-1			Furnishing Class SI Concrete	Oct. 1, 1973	Jan. 1, 2002
LR 503-2			Furnishing Class SI Concrete (Short Load)	Jan. 1, 1989	Jan. 1, 2002
LR 542			Pipe Culverts, Type (Furnished)	Sep. 1, 1964	Jan. 1, 2007
LR 663			Calcium Chloride Applied	Jun. 1, 1958	Jan. 1, 2007
LR 702			Construction and Maintenance Signs	Jan. 1, 2004	Jun. 1, 2007
LR 1004			Coarse Aggregate for Bituminous Surface Treatment	Jan. 1, 2002	Jan. 1, 2007
LR 1013			Rock Salt (Sodium Chloride)	Aug. 1, 1969	Jan. 1, 2002
LR 1030			Growth Curve	Mar. 1, 2008	
LR 1032-1			Emulsified Asphalts	Jan. 1, 2007	Feb. 7, 2008
LR 1032-2			Multigrade Cold Mix Asphalt	Jan. 1, 2007	Feb. 1, 2007
LR 1102			Road Mix or Traveling Plan Mix Equipment	Jan. 1, 2007	·

BDE SPECIAL PROVISIONS For the January 15 and March 5, 2010 Lettings

The following special provisions indicated by an "x" are applicable to this contract. An * indicates a new or revised special provision for the letting.

80240 Above Grade Intel Protection July 1, 2009 80243 108 Accessible Pedestrian Signals (APS) April 1, 2003 Jan. 1, 2007 80243 109 X American Recovery and Reinvestment Act Signing April 1, 2009 April 1, 2009 80186 115 X Akali-Silica Reaction for Cast-In-Place Concrete Jan. 1, 2009 Jan. 1, 2009 80273 18 X Approval of Proposed Borrow Areas, Use Areas, and/or Waste Areas Inside Jan. 1, 2009 80192 Automated Flagger Assistance Device Jan. 1, 2008 80173 119 X Bituminous Materials Cost Adjustments Nov. 2, 2008 April 1, 2009 80241 Bridge Demolition Debria July 1, 2009 Jan. 1, 2007 50481 Building Removal-Case I (Non-Friable Asbestos) Sept. 1, 1990 Jan. 1, 2007 50591 Building Removal-Case II (Friable Asbestos) Sept. 1, 1990 Jan. 1, 2007 80198 Completion Date (via calendar days) April 1, 2008 April 1, 2008 80198 Completion Date (via calendar days) Plus Working Days April 1, 2009 April 1, 2009 80226 Concrete Admikures	<u>File Name</u>	<u>Pg#</u>		Special Provision Title	<u>Effective</u>	Revised
80243 108 A merican Recovery and Reinvestment Act Signing April 1, 2009 April 15, 2009 80186 115 X American Recovery and Reinvestment Act Signing April 15, 2009 April 15, 2009 80213 30207 118 X Alkali-Silica Reaction for Cracst Air Presenter Persetressed Concrete Jan. 1, 2009 80213 Approval of Proposed Borrow Areas, Use Areas, and/or Waste Areas Inside Nov. 1, 2008 80192 Automated Flagger Assistance Device Jan. 1, 2008 80713 119 X Bituminous Materials Cost Adjustments Nov. 2, 2008 April 1, 2009 80241 Bridge Demolition Debris July 1, 2009 July 1, 2009 50281 Bridging Removal-Case II (Non-Friable Andestos) Sept. 1, 1990 Jan. 1, 2007 50481 Building Removal-Case IV (No Asbestos) Sept. 1, 1990 Jan. 1, 2007 50531 Building Removal-Case IV (No Asbestos) Sept. 1, 1990 Jan. 1, 2007 80198 Completion Date (via calendar days) April 1, 2008 April 1, 2009 80198 Completion Date (via calendar days) April 1, 2007 April 1, 2009 80215	80240			Above Grade Inlet Protection	July 1, 2009	
80236 199 Kamerican Recovery and Reinvestment Act Signing (80186) April 1, 2009 April 15, 2009 80213 80207 X American Recovery and Reinvestment Act Signing (902) April 1, 2009 April 15, 2009 80213 80207 118 X Alkali-Silica Reaction for Precast and Precast Prestressed Concrete (902) Jan. 1, 2009 80192 80173 119 X April 1000 for Control (1000) Alkali-Silica Reaction for Precast and Precast Prestressed Concrete (900) Ala 1, 2008 80192 90241 Automated Flagger Assistance Device (1000) Ala 1, 2008 April 1, 2009 80213 1000 Altomated Flagger Assistance Device (1000) Ala 1, 2008 April 1, 2009 80241 1000 Building Removal-Case II (Non-Friable Asbestos) Sept. 1, 1980 Jan. 1, 2007 8048 100 Building Removal-Case II (Non-Friable Asbestos) Sept. 1, 1980 Jan. 1, 2007 80198 11 Campletion Date (via calendar days) Sept. 1, 1980 Jan. 1, 2007 80198 12 Acceptance Case II (Friable Asbestos) Sept. 1, 1980 Jan. 1, 2007 80198 12 Acceptance Case II (Friable Asbestos) Sept. 1, 1980 Jan. 1, 2007 80198 12 Acceptance Case III (Fria					April 1, 2003	Jan. 1, 2007
80186 115						
80213 80207 118 Alkali-Silica Reaction for Precast and Precast Prestressed Concrete Jan. 1, 2008 Nov. 1, 2008 Illinois State Borders Automated Flagger Assistance Device Automated Flagger Assistance Device Nov. 2, 2006 April 1, 2009 Sept. 1, 1990 Jan. 1, 2007 Jan. 1, 2008 Sept. 1, 1990 Jan. 1, 2007 Jan. 1, 2008 Jan. 1, 2009 Jan			-			
80207 118		115	<u>X</u>			Jan. 1, 2009
Billinois State Borders						
80173 119 X Bituminous Materials Cost Adjustments Nov. 2, 2006 April 1, 2009 5028 Signature Building Removal-Case I (Non-Friable Asbestos) Sept. 1, 1990 Jan. 1, 2007 Jan. 1, 2008 Jan. 1, 2007 Jan. 1, 2008 Jan. 1, 2009 Jan. 1, 2008 Jan. 1, 2009 Jan. 1, 20	80207	118	X		Nov. 1, 2008	
Bridge Demolition Debris July 1, 2009 Sopt. 1, 1990 Jan. 1, 2007 South State South State	80192			Automated Flagger Assistance Device	Jan. 1, 2008	
Soz8 Building Removal-Case I (Non-Friable Asbestos) Sept. 1, 1990 Jan. 1, 2007	80173	119	X	Bituminous Materials Cost Adjustments		April 1, 2009
Building Removal-Case III (Non-Friable Asbestos)	80241			Bridge Demolition Debris	July 1, 2009	,
Building Removal-Case II (Non-Friable Asbestos) Sept. 1, 1990 Jan. 1, 2007	50261			Building Removal-Case I (Non-Friable and Friable Asbestos)	Sept. 1, 1990	Jan. 1, 2007
Building Removal-Case IV (No Asbestos) Sept. 1, 1990	50481			Building Removal-Case II (Non-Friable Asbestos)	Sept. 1, 1990	
80166 122 X Cement	50491			Building Removal-Case III (Friable Asbestos)	Sept. 1, 1990	Jan. 1, 2007
Solidary	50531			Building Removal-Case IV (No Asbestos)	Sept. 1, 1990	Jan. 1, 2007
Solition	80166	122	X		Jan. 1, 2007	April 1, 2009
80094 125 X	80198			Completion Date (via calendar days)	April 1, 2008	•
S0214 Concrete Gutter, Type A				Completion Date (via calendar days) Plus Working Days	April 1, 2008	
S0215 Concrete Joint Sealer		125	X	Concrete Admixtures		April 1, 2009
S0226 Concrete Mix Designs	80214			Concrete Gutter, Type A		
80237 129 X Construction Air Quality - Diesel Vehicle Emissions Control April 1, 2009 April 1, 2009 R0227 Determination of Thickness April 1, 2009 Determination of Thickness April 1, 2007 April 1, 2007 Determination of Thickness April 1, 2007 Determination of Thickness April 1, 2007 Digital Terrain Modeling for Earthwork Calculations April 1, 2007 April 1, 2007 Jan. 1, 2018 R0178 April 1, 2007 Jan. 1, 2018 R0178 April 1, 2007 Jan. 1, 2018 R0178 April 1, 2007 Jan. 1, 2018 April 1, 2007 Jan. 1, 2008 R0189 April 1, 2009 Jan. 1, 2008 R0249 April 1, 2009 Jan. 1, 2010 R0229 April 1, 2009 Jan. 1, 2009 Jan. 1, 2009 R0249 April 1, 2009 Jan. 1, 2009 Jan. 1, 2009 R0249 April 1, 2009 Jan. 1, 2009 Jan. 1, 2009 R0249 April 1, 2009 Jan. 1, 2009 Jan. 1, 2009 R0249 April 1, 2009 Jan. 1, 2009 Jan. 1, 2009 R0249 April 1, 2009 April 1, 2009 April 1, 2009 R0249 April 1, 2009 April 1, 2009 April 1, 2009 R0249 April 1, 2009 April 1, 2009 April 1, 2009 R0249 April 1, 2009 April 1, 2008 April 1, 2009 April 1, 200	80215			Concrete Joint Sealer	Jan. 1, 2009	
80239 131 X Construction Air Quality – Idling Restrictions April 1, 2009 April 1, 2009 Determination of Thickness April 1, 2007 April 1, 2007 80029 133 X Disadvantaged Business Enterprise Participation Sept. 1, 2000 Jan. 1, 2010 80178 141 X Dowel Bars April 1, 2007 Aug. 1, 2008 80178 8017 Engineer's Field Office Type A April 1, 2007 Aug. 1, 2008 80205 Engineer's Field Office Type B Aug. 1, 2008 80206 Engineer's Field Office Type B Aug. 1, 2008 Aug. 1, 2008 80244 Equipment Rental Rates Aug. 2, 2007 Jan. 2, 2008 80228 144 X Flagger at Side Roads and Entrances April 1, 2009 Jan. 1, 2010 80229 145 Fuel Cost Adjustment April 1, 2009 April 1, 2009 80249 High Tension Cable Median Barrier Jan. 1, 2007 April 1, 2009 80240 Hot-Mix Asphalt – Anti-Stripping Additive Nov. 1, 2008 80246 150 X Hot-Mix Asphalt – Density Testing of Longitudinal Joints Jan. 1, 2010 80250 Hot-Mix Asphalt – Transportation April 1, 2008 Jan. 1, 2010 80202 154 X Hot-Mix Asphalt – Transportation April 1, 2008 Jan. 1, 2010 80205 Material Transfer Device Jan. 1, 2008 Jan. 1, 2007 80205 Material Transfer Device Jan. 1, 2008 Jan. 1, 2009 80206 Metal Hardware Cast into Concrete April 1, 2008 April 1, 2009 April 1, 2009 80206 Moisture Cured Urethane Paint System Nov. 1, 2008 April 1, 2008 April 1, 2009 April 1, 200	80226			Concrete Mix Designs	April 1, 2009	
S0227 Determination of Thickness April 1, 2009 April 1, 2007			Χ		April 1, 2009	July 1, 2009
80177		131	X	Construction Air Quality – Idling Restrictions	April 1, 2009	
80029 133 X Disadvantaged Business Enterprise Participation Sept. 1, 2000 Jan. 1, 2010 80178 141 X Dowel Bars April 1, 2007 Jan. 1, 2008 April 1, 2007 Jan. 1, 2008 April 1, 2007 Jan. 1, 2008 Aug. 1, 2009 Jan. 1, 2010 April 1, 2009 A					April 1, 2009	
80178		***************************************		Digital Terrain Modeling for Earthwork Calculations	April 1, 2007	
Bolton		133	X	Disadvantaged Business Enterprise Participation	Sept. 1, 2000	Jan. 1, 2010
Roy		141	X		April 1, 2007	Jan. 1, 2008
80189 142 X					April 1, 2007	Aug. 1, 2008
South Boundary B					Aug. 1, 2008	
8028 144 X Flagger at Side Roads and Entrances		142	Х		Aug. 2, 2007	Jan. 2, 2008
Section					Nov. 1, 2009	Jan. 1, 2010
Social		144				
High Tension Cable Median Barrier Jan. 1, 2007 April 1, 2009		i	9118		Jan. 1, 2010	
B0194 80245 149 X Hot-Mix Asphalt - Density Testing of Longitudinal Joints Jan. 1, 2010 Jan. 1, 2008 Jan. 1, 2008 Jan. 1, 2008 Jan. 1, 2008 Jan. 1, 2007 Jan. 1, 2008 Jan. 1, 2007 Jan. 1, 2007 Jan. 1, 2008 Jan. 1, 2009 Jan. 1, 2010 Jan. 1, 2009 Jan. 1, 2		145	X		April 1, 2009	
80245 149 X Hot-Mix Asphalt – Anti-Stripping Additive Nov. 1, 2009 * 80246 150 X Hot-Mix Asphalt – Density Testing of Longitudinal Joints Jan. 1, 2010 * 80250 Hot-Mix Asphalt – Drop-Offs Jan. 1, 2010 * 80201 151 X Hot-Mix Asphalt – Plant Test Frequency April 1, 2008 * 80251 153 X Hot-Mix Asphalt – QC/QA Acceptance Criteria Jan. 1, 2010 * 80202 154 X Hot-Mix Asphalt – Transportation April 1, 2008 * 80109 Impact Attenuators Nov. 1, 2003 Nov. 1, 2008 * 80110 Impact Attenuators, Temporary Nov. 1, 2003 Jan. 1, 2010 * 80252 Improved Subgrade Jan. 1, 2010 * 80252 Improved Subgrade Jan. 1, 2009 * 80252 Mast Arm Assembly and Pole Jan. 1, 2008 * 80252 Mast Arm Assembly and Pole Jan. 1, 2008 * 80253 Material Transfer Device June 15, 1999 Jan. 1, 2009 * 80203 Metal Hardware Cast into Concrete April 1, 2008 April 1, 2009 * 80203 Moisture Cured Urethane Paint System Nov. 1, 2006 </td <td></td> <td></td> <td></td> <td></td> <td></td> <td>April 1, 2009</td>						April 1, 2009
** 80246 150 X Hot-Mix Asphalt – Density Testing of Longitudinal Joints Jan. 1, 2010 ** 80250 Hot-Mix Asphalt – Drop-Offs Jan. 1, 2010 ** 80201 151 X Hot-Mix Asphalt – Plant Test Frequency April 1, 2008 Jan. 1, 2010 ** 80251 153 X Hot-Mix Asphalt – Plant Test Frequency Jan. 1, 2010 ** 80202 154 X Hot-Mix Asphalt – Transportation April 1, 2008 ** 80109 Impact Attenuators Nov. 1, 2003 Nov. 1, 2008 ** 80110 Impact Attenuators, Temporary Nov. 1, 2003 Jan. 1, 2010 ** 80252 Improved Subgrade Jan. 1, 2010 ** 80258 Mast Arm Assembly and Pole Jan. 1, 2009 ** 80196 Mast Arm Assembly and Pole Jan. 1, 2008 Jan. 1, 2009 ** 80203 Material Transfer Device June 15, 1999 Jan. 1, 2009 ** 80203 Metal Hardware Cast into Concrete April 1, 2008 April 1, 2009 ** 80165 Moisture Cured Urethane Paint System Nov. 1, 2006 Jan. 1, 2010						
** 80250 Hot-Mix Asphalt – Drop-Offs Jan. 1, 2010 ** 80201 151 X Hot-Mix Asphalt – Plant Test Frequency April 1, 2008 Jan. 1, 2010 ** 80251 153 X Hot-Mix Asphalt – QC/QA Acceptance Criteria Jan. 1, 2010 80202 154 X Hot-Mix Asphalt – Transportation April 1, 2008 80109 Impact Attenuators Nov. 1, 2003 Nov. 1, 2008 80110 Impact Attenuators, Temporary Nov. 1, 2003 Jan. 1, 2010 80252 Improved Subgrade Jan. 1, 2010 80230 155 X Liquidated Damages April 1, 2009 80196 Mast Arm Assembly and Pole Jan. 1, 2008 Jan. 1, 2009 80045 Material Transfer Device June 15, 1999 Jan. 1, 2009 80203 Metal Hardware Cast into Concrete April 1, 2008 April 1, 2008 * 80165 Moisture Cured Urethane Paint System Nov. 1, 2006 Jan. 1, 2010		**************************************			Nov. 1, 2009	
* 80201 151 X Hot-Mix Asphalt — Plant Test Frequency April 1, 2008 Jan. 1, 2010 * 80251 153 X Hot-Mix Asphalt — QC/QA Acceptance Criteria Jan. 1, 2010 80202 154 X Hot-Mix Asphalt — Transportation April 1, 2008 80109 Impact Attenuators Nov. 1, 2003 Nov. 1, 2008 80110 Impact Attenuators, Temporary Nov. 1, 2003 Jan. 1, 2007 * 80252 Improved Subgrade Jan. 1, 2010 80230 155 X Liquidated Damages April 1, 2009 80196 Mast Arm Assembly and Pole Jan. 1, 2008 Jan. 1, 2009 80045 Material Transfer Device June 15, 1999 Jan. 1, 2009 80203 Metal Hardware Cast into Concrete April 1, 2008 April 1, 2009 * 80165 Moisture Gured Urethane Paint System Nov. 1, 2006 Jan. 1, 2010		150	X		Jan. 1, 2010	
* 80251 153 X Hot-Mix Asphalt – QC/QA Acceptance Criteria Jan. 1, 2010 80202 154 X Hot-Mix Asphalt – Transportation April 1, 2008 80109 Impact Attenuators Nov. 1, 2003 Nov. 1, 2008 80110 Impact Attenuators, Temporary Nov. 1, 2003 Jan. 1, 2007 * 80252 Improved Subgrade Jan. 1, 2010 80230 155 X Liquidated Damages April 1, 2009 80196 Mast Arm Assembly and Pole Jan. 1, 2008 Jan. 1, 2009 80045 Material Transfer Device June 15, 1999 Jan. 1, 2009 80203 Metal Hardware Cast into Concrete April 1, 2008 April 1, 2009 * 80165 Moisture Gured Urethane Paint System Nov. 1, 2006 Jan. 1, 2010					Jan. 1, 2010	
80202 154 X Hot-Mix Asphalt – Transportation April 1, 2008 80109 Impact Attenuators Nov. 1, 2003 Nov. 1, 2008 80110 Impact Attenuators, Temporary Nov. 1, 2003 Jan. 1, 2007 * 80252 Improved Subgrade Jan. 1, 2010 80230 * X Liquidated Damages April 1, 2009 80196 Mast Arm Assembly and Pole Jan. 1, 2008 Jan. 1, 2009 80045 Material Transfer Device June 15, 1999 Jan. 1, 2009 80203 Metal Hardware Cast into Concrete April 1, 2008 April 1, 2009 * 80165 Moisture Gured Urethane Paint System Nov. 1, 2006 Jan. 1, 2010						Jan. 1, 2010
80109 Impact Attenuators Nov. 1, 2003 Nov. 1, 2008 80110 Impact Attenuators, Temporary Nov. 1, 2003 Jan. 1, 2007 80252 Improved Subgrade Jan. 1, 2010 80230 155 X Liquidated Damages April 1, 2009 80196 Mast Arm Assembly and Pole Jan. 1, 2008 Jan. 1, 2009 80045 Material Transfer Device June 15, 1999 Jan. 1, 2009 80203 Metal Hardware Cast into Concrete April 1, 2008 April 1, 2009 80165 Moisture Gured Urethane Paint System Nov. 1, 2006 Jan. 1, 2010			X			
80110 Impact Attenuators, Temporary Nov. 1, 2003 Jan. 1, 2007 80252 Improved Subgrade Jan. 1, 2010 80230 155 X 80196 Liquidated Damages April 1, 2009 80045 Mast Arm Assembly and Pole Jan. 1, 2008 Jan. 1, 2009 80203 Metal Hardware Cast into Concrete June 15, 1999 Jan. 1, 2009 80165 Moisture Gured Urethane Paint System Nov. 1, 2006 Jan. 1, 2010		154	<u> X</u>			
** 80252 Improved Subgrade Jan. 1, 2010 80230 155 X Liquidated Damages April 1, 2009 80196 Mast Arm Assembly and Pole Jan. 1, 2008 Jan. 1, 2009 80045 Material Transfer Device June 15, 1999 Jan. 1, 2009 80203 Metal Hardware Cast into Concrete April 1, 2008 April 1, 2009 80165 Moisture Gured Urethane Paint System Nov. 1, 2006 Jan. 1, 2010						Nov. 1, 2008
80230 155 X Liquidated Damages April 1, 2009 80196 Mast Arm Assembly and Pole Jan. 1, 2008 Jan. 1, 2009 80045 Material Transfer Device June 15, 1999 Jan. 1, 2009 80203 Metal Hardware Cast into Concrete April 1, 2008 April 1, 2009 80165 Moisture Cured Urethane Paint System Nov. 1, 2006 Jan. 1, 2010			Salar marks			Jan. 1, 2007
80196 Mast Arm Assembly and Pole Jan. 1, 2008 Jan. 1, 2009 80045 Material Transfer Device June 15, 1999 Jan. 1, 2009 80203 Metal Hardware Cast into Concrete April 1, 2008 April 1, 2009 80165 Moisture Cured Urethane Paint System Nov. 1, 2006 Jan. 1, 2010			***************************************			a de Maria
80045 Material Transfer Device June 15, 1999 Jan. 1, 2009 80203 Metal Hardware Cast into Concrete April 1, 2008 April 1, 2009 * 80165 Moisture Cured Urethane Paint System Nov. 1, 2006 Jan. 1, 2010		155	X			
80203 Metal Hardware Cast into Concrete April 1, 2008 April 1, 2009 * 80165 Moisture Cured Urethane Paint System Nov. 1, 2006 Jan. 1, 2010		<u> </u>				
* 80165 Moisture Cured Urethane Paint System Nov. 1, 2006 Jan. 1, 2010		ļ				
80238 156 X Monthly Employment Report April 1, 2009						Jan. 1, 2010
	80238	156	X	Monthly ⊨mployment Report	April 1, 2009	

File Name	<u>Pg #</u>		Special Provision Title	Effective	Revised
* 80253			Movable Traffic Barrier System	V4	
80082			Multilane Pavement Patching	Nov. 1, 2002	
80180	158	X	National Pollutant Discharge Elimination System / Erosion and Sediment	April 1, 2007	Nov. 1, 2009
			Control Deficiency Deduction		
80208			Nighttime Work Zone Lighting	Nov. 1, 2008	
80182			Notification of Reduced Width	April 1, 2007	
* 80069			Organic Zinc-Rich Paint System	Nov. 1, 2001	Jan. 1, 2010
80216			Partial Exit Ramp Closure for Freeway/Expressway	Jan. 1, 2009	
80231		,,	Pavement Marking Removal	April 1, 2009	
* 80254			Pavement Patching	Jan. 1, 2010	
80022	160	X	Payments to Subcontractors	June 1, 2000	Jan. 1, 2006
80209	162	Х	Personal Protective Equipment	Nov. 1, 2008	
80232			Pipe Culverts	April 1, 2009	
80119			Polyurea Pavement Marking	April 1, 2004	Jan. 1, 2009
80210			Portland Cement Concrete Inlay or Overlay	Nov. 1, 2008	
80170	163	X	Portland Cement Concrete Plants	Jan. 1, 2007	
80217			Post Clips for Extruded Aluminum Signs	Jan. 1, 2009	
80171			Precast Handling Holes	Jan. 1, 2007	
80218		<u></u>	Preventive Maintenance – Bituminous Surface Treatment	Jan. 1, 2009	April 1, 2009
80219			Preventive Maintenance – Cape Seal	Jan. 1, 2009	April 1, 2009
80220			Preventive Maintenance – Micro-Surfacing	Jan. 1, 2009	
80221			Preventive Maintenance – Slurry Seal	Jan. 1, 2009	
80211			Prismatic Curb Reflectors	Nov. 1, 2008	
80015			Public Convenience and Safety	Jan. 1, 2000	
34261			Railroad Protective Liability Insurance	Dec. 1, 1986	Jan. 1, 2006
80157			Railroad Protective Liability Insurance (5 and 10)	Jan. 1, 2006	
80247			Raised Reflective Pavement Markers	Nov. 1, 2009	
80223		Secretary	Ramp Closure for Freeway/Expressway	Jan. 1, 2009	
* 80172			Reclaimed Asphalt Pavement (RAP)	Jan. 1, 2007	Jan. 1, 2010
80183	166	_X	Reflective Sheeting on Channelizing Devices	April 1, 2007	Nov. 1, 2008
80206			Reinforcement Bars – Storage and Protection	Aug. 1, 2008	April 1, 2009
80224	40=		Restoring Bridge Approach Pavements Using High-Density Foam	Jan. 1, 2009	
* 80131			Seeding.	July 1, 2004	Jan. 1, 2010
80152	170	X	Self-Consolidating Concrete for Cast-In-Place Construction	Nov. 1, 2005	Jan. 1, 2009
80132	175	_ X	Self-Consolidating Concrete for Precast Products	July 1, 2004	Jan. 1, 2007
80127			Steel Cost Adjustment	April 2, 2004	April 1, 2009
* 80255	477	v	Stone Matrix Asphalt	Jan. 1, 2010	NAME OF THE OWNER, THE
80234	177	X	Storm Sewers	April 1, 2009	
80143	184	X	Subcontractor Mobilization Payments	April 2, 2005	l 4 0007
80075	405	. V*	Surface Testing of Pavements	April 1, 2002	Jan. 1, 2007
* 80087 * 80256	105	220000200000000000000000000000000000000		Nov. 1, 2002	Jan. 1, 2010
***************************************			Temporary Longitudinal Traffic Barrier System	Jan. 1, 2010	
80225 80176	187	х	Temporary Raised Pavement Marker	Jan. 1, 2009	
* 80257	107	_^_	Thermoplastic Pavement Markings Traffic Barrier Terminal, Type 6	Jan. 1, 2007	
20338			Training Special Provisions	Jan 1, 2010	
* 80258			Truck Mounted/Trailer Mounted Attenuators	Oct. 15, 1975	
80071	189	Х	Working Days	Jan. 1, 2010	
30071	109	^	working Days	Jan. 1, 2002	

The following special provisions are in the 2010 Supplemental Specifications and Recurring Special Provisions:

File Name 80193	Special Provision Title Concrete Barrier	New Location Section 637	Effective Jan. 1, 2008	Revised
80175	Epoxy Pavement Markings	Section 1095	Jan. 1, 2007	
80181	Hot-Mix Asphalt – Field Voids in the Mineral Aggregate	Section 1030	April 1, 2007	April 1, 2008
80136	Hot-Mix Asphalt Mixture IL-4.75	Sections 406, 1003, 1030, 1032 and 1102	Nov. 1, 2004	Jan. 1, 2008
80195	Hot-Mix Asphalt Mixture IL-9.5L	Sections 1004 and 1030	Jan. 1, 2008	
80129	Notched Wedge Longitudinal Joint	Section 406	July 1, 2004	Jan. 1, 2007
80235	Payrolls and Payroll Records	Check Sheets #1 and #5	Mar. 1, 2009	July 1, 2009
80134	Plastic Blockouts for Guardrail	Section 630	Nov. 1, 2004	Jan. 1, 2007
80151	Reinforcement Bars	Section 1006	Nov. 1, 2005	April 1, 2009
80184	Retroreflective Sheeting, Nonreflective Sheeting, and Translucent Overlay Film for Highway Signs	Sections 1090, 1091, 1092 and 1093	April 1, 2007	·
80212	Sign Panels and Sign Panel Overlays	Supplemental	Nov. 1, 2008	
80197	Silt Filter Fence	Sections 1080 and 1081	Jan. 1, 2008	
80153	Steel Plate Beam Guardrail	Section 1006	Nov. 1, 2005	Aug. 1, 2007
80191	Stone Gradation Testing	Section 1005	Nov. 1, 2007	•
80185	Type ZZ Retroreflective Sheeting, Nonreflective Sheeting, and Translucent Overlay Film for Highway Signs	Sections 1090, 1091, 1092 and 1093	April 1, 2007	
80149	Variable Spaced Tining	Section 420	Aug. 1, 2005	Jan. 1, 2007
80204	Woven Wire Fence	Section 1006	April 1, 2008	•

The following special provisions require additional information from the designer. The additional information needs to be included in a separate document attached to this check sheet. The Project Development and Implementation section will then include the information in the applicable special provision. The Special Provisions are:

- Bridge Demolition Debris
- Building Removal-Case I
- Building Removal-Case II
- Building Removal-Case III
- Building Removal-Case IV
- Completion Date
- Completion Date Plus Working Days
- DBE Participation

- Material Transfer Device
- Railroad Protective Liability Insurance
- Training Special Provisions
- Working Days

Section Number: 06-P4001-00-BR

Project Number: TE-00D1(710)

Job Number: C-91-046-07

Cary Park District, Village of Cary

McHenry County

STATE OF ILLINOIS SPECIAL PROVISIONS

The following special provisions supplement the "Standards for Specifications and Bridge Construction" adopted January 1, 2007 (and hereafter referred to as the "Standard Specifications"); the latest edition of the "Illinois Manual on Uniform Traffic Control Devices for Streets and Highways" and the "Manual of Test Procedure of Materials" in effect on the date of invitation for bids; the latest adopted versions of the "Supplemental Specifications and Recurring Special Provisions" document, "Recurring Special Provisions" document, "BDE Special Provisions" document, and "Recurring Local Roads and Streets Special Provisions" document, indicated on the enclosed checklists and contained herein; all of which apply to the construction of the following project; ITEP Cary Community Trail, Section No. 06-P4001-00-BR, Job No. P-91-046-07, Contract No. 63333, located in the Village of Cary, McHenry County, IL.

The enclosed special provisions apply to and govern the proposed project improvements and in the event of a conflict with part or parts of said specifications, said special provisions shall take precedent and govern.

PROJECT LOCATION

The proposed trail is to be located wholly within Cary, Illinois (McHenry County), within the boundaries of Rawson Bridge Road, Three Oaks Road, Silver Lake Road, and Crystal Lake Road. The gross length of the project is 1.8 miles (9557 linear feet) and net length of the project is 1.8 miles (9557 linear feet).

DESCRIPTION OF IMPROVEMENT

The proposed trail will be 10 feet wide and constructed of asphalt throughout its length. The trail will run north/south and east/west from Three Oaks Road through Cary Grove Park to District 26 Cary Junior High School, from Cary Grove Park to Rawson Bridge Road, running east/west in a Cary Park District easement south of Foxford Hills Golf Club and north of Mink Trail, and through the Decker Park area. All elements of the trail were designed in accordance with the IDOT *Bureau of Local Streets Manual*, Chapter 42: Bicycle Facilities, and the 1999 *AASHTO Guide for the Development of Bicycle Facilities*.

All of the above as well as the other project details are further described and referenced in the contract documents prepared by KIMLEY-HORN AND ASSOCIATES for the Cary Park District.



Section Number: 06-P4001-00-BR

Project Number: TE-00D1(710)

Job Number: C-91-046-07

Cary Park District, Village of Cary

McHenry County

EXCELSIOR BLANKET

<u>Description:</u> This work shall consist of installation of EXCELSIOR BLANKET as specified in the construction documents and details. Work shall be performed in accordance with applicable portions of Section 280 of the Standard Specifications and as directed by the owner.

Basis of Payment: Payment will be made at the contract unit price per acre for EXCELSIOR BLANKET, SPECTAL.



Section Number: 06-P4001-00-BR

Project Number: TE-00D1(710)

Job Number: C-91-046-07

Cary Park District, Village of Cary McHenry County

....

FIRE HYDRANT EXTENSION

<u>Description:</u> This work shall consist of installing the required water main pipe required for the <u>FIRE HYDRANT EXTENSION</u> needed to accommodate the fire hydrant to be moved as specified in the construction documents and details. Work shall be performed in accordance with Section 564 of the Standard Specifications and IDOT District 1 Standard Detail BD-36 <u>Fire Hydrant To Be Moved</u>. In addition, work for this item shall be coordinated with the Owner and the Village of Cary Department of Public Works prior to construction.

<u>Basis of Payment</u>: Payment will be made at the contract unit price per linear foot of water main pipe installed for the FIRE HYDRANT EXTENSION.



Section Number: 06-P4001-00-BR

Project Number: TE-00D1(710)

Job Number: C-91-046-07

Cary Park District, Village of Cary McHenry County

COMBINATION CURB AND GUTTER TYPE B-6.18

<u>Description</u>: This work shall consist of installation of COMBINATION CURB AND GUTTER TYPE B-6.18 as specified in the construction documents and details. Work shall be performed in accordance with Section 606 of the Standard Specifications.

<u>Basis of Payment</u>: Payment will be made at the contract unit price per linear foot for COMBINATION CURB AND GUTTER TYPE B-6.18 installation.

Section Number: 06-P4001-00-BR

Project Number: TE-00D1(710)

Job Number: C-91-046-07

Cary Park District, Village of Cary

McHenry County

STABILIZED CONSTRUCTION ENTRANCE

<u>Description</u>: This work shall consist of installation of STABILIZED CONSTRUCTION ENTRANCE as specified in the construction documents and details and applicable portions of Section 1004 and 1005 of the Standard Specifications.

<u>Basis of Payment</u>: Payment will be made at the contract unit price per square yard for STABILIZED CONSTRUCTION ENTRANCE installation.



Section Number: 06-P4001-00-BR

Project Number: TE-00D1(710)

Job Number: C-91-046-07

Cary Park District, Village of Cary McHenry County

PIPE UNDERDRAIN CLEANOUT, COMPLETE

<u>Description:</u> This work shall consist of installation of <u>PIPE UNDERDRAIN CLEANOUT</u>, <u>COMPLETE</u> as specified in the construction documents and details. Work shall be performed in accordance with the manufactures specifications and the McHenry County Stormwater Ordinance. The product shall be polyvinyl (PVC) or high density polyethylene (HDPE) material in accordance with Section 542 and 550 of the Standard Specifications.

<u>Basis of Payment</u>: Payment will be made at the contract unit price per each <u>PIPE</u> UNDERDRAIN CLEANOUT, COMPLETE installed.





Storm Water Pollution Prevention Plan

Route	Three Oaks Road/Rawson Bridge Road	$^{ m d}$ Marked $^{ m L}$	N/A	
Section	06-P4001-00-BR	Project No.	TE-00D1 (710)	
County	McHenry			
Environn	in has been prepared to comply with the provisions of mental Protection Agency for storm water discharges frounder penalty of law that this document and all attact	m Construction	Site Activities.	
accordar submitte	nnce with a system designed to assure that qualified d. Based on my inquiry of the person or persons who g the information, the information submitted is, to the bere that there are significant penalties for submitting false	personnel prop manage the sys st of my knowle	perly gathered and evaluated the in stem, or those persons directly respo edge and belief, true, accurate and co	formation nsible for mplete. I
	ing violations.	and and		
	8 Fair		11/4/09	
	Signature		Date	
Dilto	tor of Planning & Development			
1. Si	Title ite Description			
a.	The following is a description of the construction a as necessary):	ctivity which is	the subject of this plan (use addition	al pages,
	Construction of a 1,80 mile (9,557 LF) community bike trail a landscaping.	and associated side	walk, stormwater mänagement system, utilitie	s, and
b	portions of the construction site, such as grubbing,	excavation and	l grading (use additional pages, as ne	cessary):
	Install crosion and sediment control measures. 2. Rough grainstall stormwater management measures, 5. Install trail base, landscaping.	ade site and stockp 6. Surface trail. 7.	ile soil as necessary. 3, Install temporary vege Final grading. 8. Permanent vegetation. 9. In:	station, 4. stall final
		· · · · · ·		
C.	The total area of the construction site is estimated	to be8.9	acres.	

BDE 2342



- d. The estimated runoff coefficients of the various areas of the site after construction activities are completed are contained in the project drainage study which is hereby incorporated by reference in this plan. Information describing the soils at the site is contained either in the Soils Report for the project, which is hereby incorporated by reference, or in an attachment to this plan.
- e. The design/project report, hydraulic report, or plan documents, hereby incorporated by reference, contain site map(s) indicating drainage patterns and approximate slopes anticipated after major grading activities, areas of major soil disturbance, the location of major structural and nonstructural controls identified in the plan, the location of areas where stabilization practices are expected to occur, surface waters (including wetlands), and locations where storm water is discharged to a surface water.
- f. The names of receiving water(s) and areal extent of wetland acreage at the site are in the design/project report or plan documents which are incorporated by reference as a part of this plan.

2. Controls

This section of the plan addresses the various controls that will be implemented for each of the major construction activities described in 1.b. above. For each measure discussed, the contractor that will be responsible for its implementation is indicated. Each such contractor has signed the required certification on forms which are attached to, and a part of, this plan:

a. Erosion and Sediment Controls

- (i) Stabilization Practices. Provided below is a description of interim and permanent stabilization practices, including site-specific scheduling of the implementation of the practices. Site plans will ensure that existing vegetation is preserved where attainable and disturbed portions of the site will be stabilized. Stabilization practices may include: temporary seeding, permanent seeding, mulching, geotextiles, sod stabilization, vegetative buffer strips, protection of trees, preservation of mature vegetation, and other appropriate measures. Except as provided in 2.a.(i).(A) and 2.b., stabilization measures shall be initiated as soon as practicable in portions of the site where construction activities have temporarily or permanently ceased, but in no case more than 14 days after the construction activity in that portion of the site has temporarily or permanently ceased on all disturbed portions of the site where construction activity will not occur for a period of 21 or more calendar days.
 - (A) where the initiation of stabilization measures by the 14th day after construction activity temporarily or permanently ceases is precluded by snow cover, stabilization measures shall be initiated as soon as practicable thereafter.

Description of Stabilization Practices (use additional pages, as necessary):

Soil and Sod Stabilization - The purpose of soil stabilization is to prevent soil from leaving the site. In the natural condition, soil is stabilized by native vegetation. The primary technique to be used at this project for stabilizing site soil will be to provide a protective cover of turf grass, pavement, or building. Erosion control blankets will be used along most of the trail to help reduce the risk of erosion occurring in areas that will be seeded. For certain types of seeding, straw mulch will be utilized, while in other areas, an excelsior/wood.

Temporary Seeding - Within 14 days after construction activity ceases on any particular area, all disturbed ground where there will not be construction for longer than 21 days must be seeded with fast-germinating temporary seed and protected with mulch.

Permanent Seeding - All areas at final grade must be seeded within 14 days after completion of the major construction activity. Except for small level spots, seeded areas should generally be protected with mulch.

Tree Protection – There are existing trees along portions of the trail that will be saved and require protection. This will be accomplished using temporary tree protection fencing that must be placed prior to construction commencement and will be removed following major construction activity.

(ii) Structural Practices. Provided below is a description of structural practices that will be implemented, to the degree attainable, to divert flows from exposed soils, store flows or otherwise limit runoff and the discharge of pollutants from exposed areas of the site. Such practices may include silt fences, earth dikes, drainage swales, sediment traps, check dams, subsurface drains, pipe slope drains, level spreaders, storm drain inlet protection, rock outlet protection, reinforced soil retaining systems, gabions and temporary or permanent sediment basins. The installation of these devices may be subject to Section 404 of the Clean Water Act.

Description of Structural Practices (use additional pages, as necessary):

Silt Fence – Silt fence is a synthetic permeable mesh fabric typically incorporating wooden support stakes at intervals sufficient to support the fence and water and sediment retained by the fence. Silt fence is also available with a wire mesh backing. The fence is designed to retain sediment-laden water to allow settlement of suspended soils before filtering through the mesh fabric for discharge downstream. Silt fence shall be located to capture overland, low-velocity sheet flows as follows: Silt fence shall be installed around all disturbed areas on-site and off-site. Silt fence has capacity to handle 110 feet upslope per foot of silt fence. Install silt fence at a fairly level grade (along the contour) to provide sufficient upstream storage volume for the anticipated runoff.

Rip rap-Rip rap is a layer of large stones or broken rock placed on an embankment as erosion control and protection.

Construction Exit – All access points from the public street into the construction site shall include a construction exit composed of course stone to the dimensions shown on the Construction Drawings. The rough texture of the stone helps to remove clumps of soil adhering to construction vehicle tires through the action of vibration and jarring over the rough surface and the friction of the stone matrix against soils attached to vehicle tires

Storm Sewer Inlet Protection—Grated inlets are protected from the intrusion of silt and sediment through a variety of measures as shown on the Construction Drawings. The primary mechanism is to place controls in the path of flow sufficient to slow sediment-laden water to allow settlement of suspended soils before discharging into the storm sewer. Controls typically provide a secondary benefit by means of filtration. Grated inlets typically include a sturdy frame wrapped in silt fence or crushed stone-lined perimeter to slow the flow of water.

b. Storm Water Management

Provided below is a description of measures that will be installed during the construction process to control pollutants in storm water discharges that will occur after construction operations have been completed. The installation of these devices may be subject to Section 404 of the Clean Water Act.

- (I) Such practices may include: storm water detention structures (including wet ponds); storm water retention structures; flow attenuation by use of open vegetated swales and natural depressions; infiltration of runoff on site; and sequential systems (which combine several practices). The practices selected for implementation were determined on the basis of the technical guidance in Section 10-300 (Design Considerations) in Chapter 10 (Erosion and Sedimentation Control) of the Illinois Department of Transportation Drainage Manual. If practices other than those discussed in Section 10-300 are selected for implementation or if practices are applied to situations different from those covered in Section 10-300, the technical basis for such decisions will be explained below.
- Velocity dissipation devices will be placed at discharge locations and along the length of any outfall channel as necessary to provide a non-erosive velocity flow from the structure to a water course so that the natural physical and biological characteristics and functions are maintained and protected (e.g., maintenance of hydrologic conditions, such as the hydroperiod and hydrodynamics present prior to the initiation of construction activities).

Description of Storm Water Management Controls (use additional pages, as necessary):

The stormwater from the Cary Community Bike Trail site will drain into a storm conveyance system consisting of swales and slopes that will allow water to sheet flow to areas surrounding the trail and enter pipes that connect to the existing stormwater management system that services the Foxford Hills Golf Club subdivision. There is also approximately 265 linear feet of 4" perforated HDPE edge drain that will be utilized to help minimize any discharge in an area directly bordering residences along Mink Trail. See the drainage memo attached for more details

c. Other Controls

- (i) Waste Disposal. No solid materials, including building materials, shall be discharged into Waters of the State, except as authorized by a Section 404 permit.
- (ii) The provisions of this plan shall ensure and demonstrate compliance with applicable State and/or local waste disposal, sanitary sewer or septic system regulations.

d. Approved State or Local Plans

The management practices, controls and provisions contained in this plan will be in accordance with IDOT specifications, which are at least as protective as the requirements contained in the Illinois Environmental Protection Agency's Illinois Urban Manual, 1995. Procedures and requirements specified in applicable sediment and erosion site plans or storm water management plans approved by local officials shall be described or incorporated by reference in the space provided below. Requirements specified in sediment and erosion site plans or site permits or storm water management site plans or site permits approved by local officials that are applicable to protecting surface water resources are, upon submittal of an NOI to be authorized to discharge under permit ILR10 incorporated by reference and are enforceable under this permit even if they are not specifically included in the plan.

Description of procedures and requirements specified in applicable sediment and erosion site plans or storm water management plans approved by local officials:

- 1. PRIOR TO INSTALLATION OF STORM DRAINS OR ANY OTHER UTILITIES, THE CONTRACTOR SHALL EXCAVATE, VERIFY, AND CALCULATE ALL POINTS OF CONNECTION AND ALL UTILITY CROSSINGS AND INFORM THE OWNER AND THE ENGINEER OF ANY CONFLICTS OR REQUIRED DEVIATIONS FROM THE PLAN. NOTIFICATION SHALL BE MADE A MINIMUM OF 72 HOURS PRIOR TO CONSTRUCTION. THE ENGINEER AND ITS CLIENTS SHALL BE HELD HARMLESS IN THE EVENT THE CONTRACTOR FAILS TO MAKE SUCH NOTIFICATION.
- 2. ALL UNPAVED SLOPES AND AREAS DISTURBED BY CONSTRUCTION SHALL BE GRADED SMOOTH AND FOUR INCHES OF TOPSOIL APPLIED. IF ADEQUATE TOPSOIL IS NOT AVAILABLE ON SITE, THE CONTRACTOR SHALL PROVIDE TOPSOIL, APPROVED BY THE OWNER, AS NEEDED. THE AREA SHALL THEN BE SEEDED/SODDED, FERTILIZED, MULCHED, WATERED AND MAINTAINED UNTIL HARDY GRASS GROWTH IS ESTABLISHED IN ALL AREAS. ANY RELOCATED TREES SHALL BE MAINTAINED UNTIL SUCH POINT AS TREE IS RE-ESTABLISHED. ANY AREAS DISTURBED FOR ANY REASON PRIOR TO FINAL ACCEPTANCE OF THE PROJECT SHALL BE CORRECTED BY THE CONTRACTOR AT NO ADDITIONAL COST TO THE OWNER.
- 3. THE CONTRACTOR IS SPECIFICALLY CAUTIONED THAT THE LOCATION AND/OR ELEVATION OF EXISTING UTILITIES AS SHOWN ON THESE PLANS IS BASED ON RECORDS OF THE VARIOUS UTILITY COMPANIES, AND WHERE POSSIBLE, MEASUREMENTS TAKEN IN THE FIELD. THE INFORMATION IS NOT TO BE RELIED ON AS BEING EXACT OR COMPLETE. THE CONTRACTOR MUST CALL THE APPROPRIATE UTILITY COMPANY AT LEAST 72 HOURS BEFORE ANY EXCAVATION TO REQUEST EXACT FIELD LOCATION OF UTILITIES.
- 4. CONTRACTOR IS SPECIFICALLY CAUTIONED THAT THE EXISTING GRADES SHOWN ON THESE PLANS ARE BASED OFF A TOPOGRAPHIC SURVEY BY HAEGER ENGINEERING DATED 02/07/2008, A TOPOGRAPHIC SURVEY AND FUTURE GRADING IMPROVEMENT PLAN PERFORMED BY HITCHCOCK ENGINEERING DATED 10/04/2004 AND A FOXFORD HILLS SUBDIVISION AS BUILT SURVEY BY MANHARD DATED 03/28/07.
- 5. CONTRACTOR TO FIELD VERIFY ELEVATIONS OF PROPOSED DRAINAGE STRUCTURES AND ADJACENT PAVEMENT PRIOR TO STARTING CONSTRUCTION.
- 6. REFER TO GEOTECHNICAL REPORT FOR SPECIFIC SITE SOIL CONDITIONS AND CONSIDERATIONS.
- 7. CONTRACTOR SHALL COMPLY COMPLETELY WITH THE LATEST STANDARDS OF OSHA DIRECTIVES OR ANY OTHER AGENCY HAVING JURISDICTION FOR EXCAVATION AND TRENCHING PROCEDURES. THE CONTRACTOR SHALL USE SUPPORT SYSTEMS, SLOPING, BENCHING, AND OTHER MEANS OF PROTECTION. THIS IS TO INCLUDE, BUT NOT LIMITED TO ACCESS AND EGRESS FROM ALL EXCAVATION AND TRENCHING. CONTRACTOR IS RESPONSIBLE FOR COMPLYING WITH PERFORMANCE CRITERIA AS REQUIRED BY OSHA.
- 8. WHERE APPLICABLE, CONTRACTOR SHALL TAKE ALL APPROPRIATE MEASURES TO KEEP SEDIMENT FROM ENTERING ADJACENT RESIDENTIAL PROPERTIES.
- 9. CONTRACTOR SHALL TAKE ALL APPROPRIATE MEASURES TO AVOID DISTURBING AREA OUTSIDE OF EXISTING CARY PARK DISTRICT PROPERTY, EASEMENTS, AND APPROVED CONSTRUCTION EASEMENTS WITH ADJACENT STAKE HOLDERS.
- 10. CONTRACTOR SHALL RESTORE ANY DISTURBED AREAS OUTSIDE OF CONSTRUCTION LIMITS TO PRE-EXISTING CONDITIONS AT NO ADDITIONAL COST TO THE OWNER.
- 11. ALL GRADING AND DRAINAGE IMPROVEMENTS WILL BE PERFORMED IN ACCORDANCE WITH MCHENRY COUNTY STORMWATER ORDINANCE AND IDOT STANDARD SPECIFICATIONS FOR ROAD AND BRIDGE CONSTRUCTION.
- 12. ALL EROSION AND SEDIMENT CONTROL MEASURES WILL BE IN ACCORDANCE WITH THE APPROVED SWPPP. MCHENRY COUNTY, AND THE MCHENRY COUNTY SOIL CONSERVATION DISTRICT.
- 13. DRAIN TILE SYSTEMS DISTURBED DURING DEVELOPMENT MUST BE RECONNECTED BY THOSE RESPONSIBLE FOR THEIR DISTURBANCE UNLESS THE APPROVED ENGINEERING PLANS INDICATE HOW THE DRAIN TILE SYSTEM IS TO BE CONNECTED TO THE PROPOSED STORMWATER MANAGEMENT SYSTEM. ALL ABANDONED DRAIN TILES SHALL BE REMOVED IN THEIR ENTIRETY. Page 5

SECTION 2D (continued) APPROVED STATE AND LOCAL PLANS

- 14. PLEASE REFER TO STANDARDS AND DETAILS LOCATED ON SHEET 54-55 FOR CONSTRUCTION DETAILS.
- 15. SEE PLAN AND PROFILES ON PAGES 10-20 AND CROSS SECTIONS ON PAGES 21-43 FOR SPECIFIC SLOPES, DITCH INSTALLATION AND TRANSITIONS
- 16. PRIOR TO INSTALLING SOIL STABILIZATION MEASURES, CONTRACTOR SHALL COORDINATE WITH CARY PARK DISTRICT TO VERIFY STABILIZATION TYPE (STRAW MULCH OR EXCELSIOR BLANKET) TO BE USED.
- 17. NOTES ON BRIDGING STABILIZATION METHODOLOGY:
 - REMOVE/SCRAPE 1-2" EXISTING GROUND
 - PLACE GEOTEXTILE FABRIC AS DIRECTED BY CARY PARK DISTRICT
 - INSTALL STONE IN APPROVED LIFTS TO BRING SECTION UP TO PROPOSED SUBGRADE ELEVATION.
 - INSTALL PAVEMENT SECTION UP TO FINAL GRADE. SEE PLAN/PROFILE FOR ELEVATIONS

CONTRACTOR IS TO COORDINATE WITH CARY PARK DISTRICT PRIOR TO INSTALLATION OF THESE MATERIALS.

- 18. SOIL DISTURBANCE SHALL BE CONDUCTED IN SUCH A MANNER AS TO MINIMIZE EROSION. AREAS OF THE DEVELOPMENT SITE THAT ARE NOT TO BE GRADED SHALL BE PROTECTED FROM CONSTRUCTION TRAFFIC OR OTHER DISTURBANCE UNTIL FINAL SEEDING IS PERFORMED.
- 19. PROPERTIES AND CHANNELS ADJOINING THE DEVELOPMENT SITE SHALL BE PROTECTED FROM EROSION AND SEDIMENTATION.
- 20. SOIL EROSION AND SEDIMENT CONTROL FEATURES SHALL BE CONSTRUCTED PRIOR TO THE COMMENCEMENT OF HYDROLOGIC DISTURBANCE OF UPLAND AREAS.
- 21. DISTURBED AREAS SHALL BE STABILIZED WITH TEMPORARY OR PERMANENT MEASURES WITHIN SEVEN (7) CALENDAR DAYS FOLLOWING THE END OF ACTIVE HYDROLOGIC DISTURBANCE.
- 22. ALL STORM SEWERS THAT ARE OR WILL BE FUNCTIONING DURING CONSTRUCTION SHALL BE PROTECTED BY AN APPROPRIATE SEDIMENT CONTROL MEASURE.
- 23. IF DEWATERING SERVICES ARE USED, ADJOINING PROPERTIES AND DISCHARGE LOCATIONS SHALL BE PROTECTED FROM EROSION. DISCHARGES SHALL BE ROUTED

- THROUGH AN EFFECTIVE SEDIMENT CONTROL MEASURE (E.G., SEDIMENT TRAP, SEDIMENT BASIN, OR OTHER APPROPRIATE MEASURES).
- 24. ALL TEMPORARY SOIL EROSION AND SEDIMENT CONTROL MEASURES SHALL BE REMOVED WITHIN THIRTY (3) DAYS AFTER FINAL SITE STABILIZATION IS ACHIEVED OR AFTER THE TEMPORARY MEASURES ARE NO LONGER NEEDED. TRAPPED SEDIMENT AND OTHER DISTURBED SOIL AREAS SHALL BE PERMANENTLY STABILIZED.
- 25. A STABILIZED MAT OF AGGREGATE UNDERLAIN WITH FILTER CLOTH (OR OTHER APPROPRIATE MEASURES) SHALL BE LOCATED AT ANY POINT WHERE TRAFFIC WILL BE ENTERING OR LEAVING A CONSTRUCTION SITE OF A MAJOR DEVELOPMENT TO OR FROM A PUBLIC RIGHT-OF-WAY, STREET, ALLEY OR PARKING AREA. ANY SEDIMENT OR SOIL REACHING AN IMPROVED PUBLIC RIGHT-OF-WAY, STREET, ALLEY OR PARKING AREA SHALL BE REMOVED BY SCRAPING OR STREET CLEANING AS ACCUMULATIONS WARRANT AND TRANSPORTED TO A CONTROLLED SEDIMENT DISPOSAL AREA.
- 26. SOIL STOCKPILES SHALL NOT BE LOCATED IN A FLOOD-PRONE AREA OR A DESIGNATED BUFFER PROTECTING WATERS OF THE UNITED STATES OR ISOLATED WATERS OF MCHENRY COUNTY.
- 27. THE CONTRACTOR SHALL PROVIDE ADEQUATE RECEPTACLES FOR THE DEPOSITION OF ALL CONSTRUCTION MATERIAL DEBRIS GENERATED DURING THE DEVELOPMENT PROCESS. THE CONTRACTOR SHALL NOT CAUSE OR PERMIT THE DUMPING, DEPOSITING, DROPPING, THROWING, DISCARDING OR LEAVING OF CONSTRUCTION MATERIAL DEBRIS UPON OR INTO ANY DEVELOPMENT SITE, CHANNEL, WATERS OF THE U.S. OR ISOLATED WATERS OF MCHENRY COUNTY. THE CONTRACTOR SHALL MAINTAIN THE DEVELOPMENT SITE FREE OF CONSTRUCTION MATERIAL DEBRIS.
- 28. ALL TEMPORARY AND PERMANENT EROSION AND SEDIMENT CONTROL MEASURES SHALL BE MAINTAINED IN AN EFFECTIVE WORKING CONDITION.
- 29. PRIOR TO SILT FENCE AND TREE PROTECTION INSTALLATION, 72 HOURS NOTICE TO CARY PARK DISTRICT IS REQUIRED FOR APPROVAL AND INSPECTION OF MATERIALS.

3. Maintenance

The following is a description of procedures that will be used to maintain, in good and effective operating conditions, vegetation, erosion and sediment control measures and other protective measures identified in this plan (use additional pages, as necessary):

Between the time this SWPPP is implemented and final Notice of Termination has been submitted, all disturbed areas and pollutant controls must be inspected at least once every seven calendar days and within 24 hours following a rainfall of 0.5 inches or greater. The purpose of site inspections is to assess performance of pollutant controls. The inspections will be conducted by the General Contractor's Storm Water Coordinator. Based on these inspections, the General Contractor will decide whether it is necessary to modify this SWPPP, add or relocate controls, or revise or implement additional Best Management Practices in order to prevent pollutants from leaving the site via storm water runoff. The General Contractor has the duty to cause pollutant control measures to be repaired, modified, maintained, supplemented, or take additional steps as necessary in order to achieve effective pollutant control.

Examples of specific items to evaluate during site inspections are listed below. This list is not intended to be comprehensive. During each inspection, the inspector must evaluate overall pollutant control system performance as well as particular details of individual system components. Additional factors should be considered as appropriate to the circumstances.

A. Locations where vehicles enter and exit the site must be inspected for evidence of off-site sediment tracking. A stabilized construction exit shall be constructed where vehicles enter and exit. Exits shall be maintained or supplemented as necessary to prevent the release of sediment from vehicles leaving the site.

B. Sediment barriers must be inspected and they must be extended or cleaned at such time as their original capacity has been reduced by 50 percent. All

material excavated from behind sediment barriers shall be stockpiled on the up-slope side. Additional sediment barriers must be constructed as needed.

C. Inspections shall evaluate disturbed areas and areas used for storing materials that are exposed to rainfall for evidence of, or the potential for, pollutants entering the drainage system or discharging from the site. If necessary, the materials must be covered or original covers must be repaired or supplemented. Also,

protective berms must be constructed, if needed, in order to contain runoff from material storage areas.

D. Grassed areas shall be inspected to confirm that a healthy stand of grass is maintained. The site has achieved final stabilization once all areas are covered with building foundation or pavement, or have a stand of grass with at least 70 percent density. The density of 70 percent or greater must be maintained to be considered as stabilized. Areas must be watered, fertilized, and reseeded as needed to achieve this requirement.

E. All discharge points must be inspected to determine whether erosion control measures are effective in preventing significant impacts to receiving waters.

4. Inspections

Qualified personnel shall inspect disturbed areas of the construction site which have not been finally stabilized, structural control measures, and locations where vehicles enter or exit the site. Such inspections shall be conducted at least once every seven (7) calendar days and within 24 hours of the end of a storm that is 0.5 inches or greater or equivalent snowfall.

- a. Disturbed areas and areas used for storage of materials that are exposed to precipitation shall be inspected for evidence of, or the potential for, pollutants entering the drainage system. Erosion and sediment control measures identified in the plan shall be observed to ensure that they are operating correctly. Where discharge locations or points are accessible, they shall be inspected to ascertain whether erosion control measures are effective in preventing significant impacts to receiving waters. Locations where vehicles enter or exit the site shall be inspected for evidence of off site sediment tracking.
- b. Based on the results of the inspection, the description of potential pollutant sources identified in section 1 above and pollution prevention measures identified in section 2 above shall be revised as appropriate as soon as practicable after such inspection. Any changes to this plan resulting from the required inspections shall be implemented within 7 calendar days following the inspection.
- c. A report summarizing the scope of the inspection, name(s) and qualifications of personnel making the inspection, the date(s) of the inspection, major observations relating to the implementation of this storm water pollution prevention plan, and actions taken in accordance with section 4.b. shall be made and retained as part of the plan for at least three (3) years after the date of the inspection. The report shall be signed in accordance with Part VI. G of the general permit.
- d. If any violation of the provisions of this plan is identified during the conduct of the construction work covered by this plan, the Resident Engineer or Resident Technician shall complete and file an "Incidence of Noncompliance" (ION) report for the identified violation. The Resident Engineer or Resident Technician shall use forms provided by the Illinois Environmental Protection Agency and shall include specific information on the cause of noncompliance, actions which were taken to prevent any further causes of noncompliance, and a statement detailing any environmental impact which may have resulted from the noncompliance. All reports of noncompliance shall be signed by a responsible authority in accordance with Part VI. G of the general permit.

The report of noncompliance shall be mailed to the following address:

Illinois Environmental Protection Agency Division of Water Pollution Control Attn: Compliance Assurance Section 1021 North Grand East Post Office Box 19276 Springfield, Illinois 62794-9276

5. Non-Storm Water Discharges

Except for flows from fire fighting activities, sources of non-storm water that is combined with storm water discharges associated with the industrial activity addressed in this plan must be described below. Appropriate pollution prevention measures, as described below, will be implemented for the non-storm water component(s) of the discharge. (Use additional pages as necessary to describe non-storm water discharges and applicable pollution control measures).

Solid Waste Disposal - No solid materials, including building materials, are allowed to be discharged from the site via stormwater. All solid waste, including disposable materials incidental to the major construction activities, must be collected and placed in containers. The containers will be emptied as necessary by a contract trash disposal service and hauled away from the site.

Sanitary Facilities - All personnel involved with construction activities must comply with state and local sanitary or septic system regulations. Temporary sanitary facilities will be provided at the site throughout the construction phase. They must be utilized by all construction personnel and will be serviced by a commercial operator.

Substances that have the potential for polluting surface and/or groundwater must be controlled by whatever means necessary in order to ensure that they do not discharge from the site. As an example, special care must be exercised during equipment fueling and servicing operations. If a spill occurs, it must be contained and disposed so that it will not flow from the site or enter groundwater, even if this requires removal, treatment, and disposal of soil. In this regard, potentially polluting substances should be handled in a manner consistent with the impact they represent.

Use of detergents for large scale washing is prohibited (i.e., vehicles, buildings, pavement surfaces, etc.)

Chemicals, paints, solvents, fertilizers, and other toxic materials must be stored in weatherproof containers. Except during application, the contents must be kept in trucks or within storage facilities. Runoff containing such material must be collected, removed from the site, treated, and disposed at an approved solid waste or chemical disposal facility.



Contractor Certification Statement

This certification statement is a part of the Storm Water Pollution Prevention Plan for the project described below, in accordance with NPDES Permit No. ILR10, issued by the Illinois Environmental Protection Agency on May 14, 1998.

te Three Oaks Rd and R			mm 00D1/F10\	
tion 06-P4001-00-BR	****	Project No.	TE-00D1(710)	
unty McHenry				
			•	
tify under penalty of law that I und	derstand the terms of the	general National	Pollutant Discharge Elimination Syst	tem
DES) permit (ILR 10) that authoriz	zes the storm water disch	arges associated	with industrial activity from the cons	tructic
identified as part of this certification	on.			
Signature			Date	
				•
Title				
Title				
Title Name of Firm				
Name of Firm		·		
Name of Firm Street Address	State			
Name of Firm	State			
Name of Firm Street Address	State	·		

List of Attachments:

- Contractor's Certification Form (to be duplicated and signed by each contractor or subcontractor)
- NPDES Permit No. ILR10
- Notice of Intent (NOI)
- Notice of Termination
- Location Map
- NRCS Map
- Grading Plan
- Erosion Control Plan

Contractor's Certification Form (to be duplicated and signed by each contractor or subcontractor)

This SWPPP must clearly identify, for each measure identified within the SWPPP, the contractor(s) or subcontractor(s) that will implement each measure. All contractor(s) and subcontractor(s) identified in the SWPPP must sign the following certification:

"I certify under penalty of law that I understand the terms and conditions of the general National Pollutant Discharge Elimination System (NPDES) permit (ILR10) that authorizes the storm water discharges associated with industrial activity from the construction site identified as part of this certification.

Signature	Date
Contractor's Agent:	
Agent's Title:	
Contractor Company Name	
Address:	
City, State:	
Phone Number:	

GEOTECHNICAL ENGINEERING SERVICES REPORT

Cary Park District Trails

East of Cary Grove High School

Cary, Illinois

PSI File No. 875-85006 February 22, 2008





February 22, 2008

Thomas P. Paolicchi, P.E. Kimley-Horn and Associates, Inc. 205 W. Wacker Drive, Suite 2125

Chicago, Illinois 60606 Direct: (312) 924-7411 Main: (312) 726-9445 Fax: (312) 726-9449

Re:

Geotechnical Engineering Services Report

Cary Park District Trail

East of Cary-Grove High School

Carv. Illinois

PSI Project No. 875-85006

Dear Mr. Paolicchi,

Professional Service Industries, Inc. (PSI) is pleased to submit our Geotechnical Engineering Services Report for the proposed Cary Park District Trail. This report includes the results of field and laboratory testing, recommendations for pavement design, as well as recommendations for general site development.

PSI appreciates the opportunity to perform this geotechnical evaluation and we look forward to continued participation during the design and in future construction phases of this project. If you have questions pertaining to this report, or if PSI may be of further service, please contact our office at (847) 931-7110.

Respectfully submitted,

PROFESSIONAL SERVICE INDUSTRIES, INC.

Jeff Warchall, El

Staff Engineer

Kevin C. Miller, P.E.

Chief Engineer

IL License No. 062-049089

Expires 11/30/09

MAL/file/ Enclosures

Michelle A. Lipinski, El Branch Manager

TABLE OF CONTENTS

PROJECT INFORMATION	1
PROJECT AUTHORIZATION HISTORY PROJECT DESCRIPTION PURPOSE/SCOPE OF SERVICES	1
DRILLING, FIELD AND LABORATORY TESTING PROCEDURES	2
DRILLING AND SAMPLING PROCEDURES	2
FIELD TESTS AND MEASUREMENTS	3
SITE LOCATION AND DESCRIPTION	
GROUNDWATER CONDITIONS	
EVALUATION AND RECOMMENDATIONS	6
GEOTECHNICAL CONSIDERATIONSSITE PREPARATION & FILL REQUIREMENTS	6
ASPHALT PAVEMENT CONCRETE PAVEMENT PAVEMENT SUBGRADE PREPARATION	10
CONSTRUCTION CONSIDERATIONS	11
DRAINAGE AND GROUNDWATER CONSIDERATIONSFEDERAL EXCAVATION REGULATIONS	12
GEOTECHNICAL RISK	13
REPORT LIMITATIONS	
APPENDIX	14
BORING LOCATION DIAGRAM SITE VICINITY MAP GENERAL NOTES USCS SOIL CLASSIFICATION CHART	

BORING LOGS

LABORATORY TEST RESULTS
WHAT IS AN "N" VALUE

Project Authorization History

Professional Service Industries, Inc. (PSI) has completed a geotechnical exploration for the Proposed Cary Park District in Cary, Illinois. Mr. Thomas Paolicchi with Kimley-Horn authorized PSI's services by signing PSI Proposal No. 875-750076R faxed to PSI on January 16, 2008.

Project Description

PSI understands that Kimley-Horn and Associates, Inc. is in the planning stages for the proposed Cary Park District Trail in Cary, Illinois. PSI understands that the trail will be used mainly for bicycle traffic, but also for maintenance-type park district vehicles. PSI has estimated the total trail length at approximately 8,600 feet.

Mr. Tom Paolicchi of Kimley-Horn and Associates, Inc. provided PSI with project information through a request for proposal (RFP) email on May 16, 2007. PSI has reviewed a drawing entitled, "Cary Park District 2005 ITEP Funding," dated July 22, 2005, and prepared by Kimley-Horn and Associates, Inc.

The pavement section design has been based on 18-kip single axle load (ESAL) of 30,000 for light duty pavements.

The geotechnical recommendations presented in this report are based on the available project information, building locations, and the subsurface materials described in this report. If any of the noted information is incorrect, please inform PSI in writing so that we may amend the recommendations presented in this report (if appropriate, and if desired by the client). PSI will not be responsible for the implementation of its recommendations when it is not notified of changes in the project.

Purpose/Scope of Services

The purpose of this study was to explore the subsurface conditions at the site in order to prepare recommendations for pavement systems for the proposed construction. PSI's scope of services included drilling a total of seventeen (17) soil borings to depths ranging from about 6 to 8 feet below the existing ground surface. Eight (8) borings were drilled to a depth of about 6 feet along the proposed trail route where cuts are expected to be negligible and eight (8) soil borings were drilled to a depth of about 8 feet in areas were cuts may be up to 3 feet. One (1) boring was drilled to a depth of approximately 6 feet near the corner of Crystal Lake Road and South Rawson Bridge Road.

Representative soil samples obtained during the field exploration program were transported to the laboratory for classification and laboratory testing. This report briefly outlines the following:

Professional Service Industries, Inc. No. 878-85006

- Available project information
- Site topographic information and surface conditions
- Review of subsurface conditions
- Review of field and laboratory test procedures and test data
- Subgrade preparation recommendations
- Site grading and cut / fill recommendations
- Geotechnical recommendations pertaining to design and construction of pavements, including subgrade pavement sections for bituminous and Portland Cement Concrete (PCC) pavements
- Construction considerations, including temporary excavation and construction control of water

The scope of services did not include an environmental assessment to determine the presence or absence of wetlands, or hazardous or toxic materials in the soil, bedrock, surface water, groundwater or air, on, or below or around this site. Any statements in this report and/or on the boring logs regarding odors, colors, and/or unusual or suspicious items or conditions are strictly for informational purposes.

PSI's scope of services did not include any service to investigate or detect the presence of moisture, mold or other biological contaminates in or around any structure, or any service that was designed or intended to prevent or lower the risk of the occurrence of the amplification of the same. Mold is ubiquitous to the environment with mold amplification occurring when building materials are impacted by moisture. Site conditions are outside of PSI's control, and mold amplification will likely occur, or continue to occur, in the presence of moisture. As such, PSI cannot and shall not be held responsible for the occurrence or recurrence of mold amplification.

DRILLING, FIELD AND LABORATORY TESTING PROCEDURES

Drilling and Sampling Procedures

Kimley-Horn and Associates, Inc. selected the number of borings and boring depths. PSI located the borings in the field by measuring distances from known fixed site features. The borings were advanced utilizing 2 ¼ inch inside-diameter, hollow stem auger drilling methods and soil samples were routinely obtained during the drilling process. Select soil samples were tested in the laboratory to determine material properties for this report. Drilling, sampling, and laboratory tests were accomplished in general accordance with ASTM procedures.

Field Tests and Measurements

Penetration Tests and Split-Barrel Sampling of Soils

During the sampling procedure, Standard Penetration Tests (SPT's) were performed at regular intervals to obtain the standard penetration value (N) of the soil. The results of the standard penetration test indicate the relative density and comparative consistency of the soils, and thereby provide a basis for estimating the relative strength and compressibility of the soil profile components. The split-barrel sampler provides a soil sample for identification purposes and for laboratory tests appropriate for soil obtained from a sampler that may produce large shear strain while obtaining the sample.

Water Level Measurements

Water level observations were attempted during and upon completion of the drilling operation using a 100-foot tape measure. The depths of observed water levels in the boreholes are noted on the boring logs presented in the appendix of this report. In the borings where water is unable to be observed during the field activities, in relatively impervious soils, the accurate determination of the groundwater elevation may not be possible even after several days of observation. Seasonal variations, temperature and recent rainfall conditions may influence the levels of the groundwater table and volumes of water will depend on the permeability of the soils.

Ground Surface Elevations

At this time, no site-specific elevations were available to PSI. However, a review of the site on Google Earth™ indicates that the area of exploration is approximately 850 to 874 feet above mean sea level and the general area of the site slopes down towards the retention ponds near the center of the area of exploration. The elevations indicated on the attached boring logs are relative to the existing ground surface for each individual boring. Copies of the boring logs are located in the Appendix of this report.

Laboratory Testing Program

In addition to the field investigation, a supplemental laboratory-testing program was conducted to determine additional engineering characteristics of the foundation materials necessary in analyzing the behavior of the soils as it relates to the construction of the proposed additions.

Laboratory Determination of Water (Moisture) Content of Soil by Mass

The water content is a significant index property used in establishing a correlation between soil behavior and its index properties. The water content is used in expressing the phase relationship of air, water, and solids in a given volume of material. In fine grained cohesive soils, the behavior of a given soil type often depends on its water content. The water content of a soil along with its liquid and plastic limits as determined by Atterberg Limit testing is used to express its relative consistency or liquidity index.

Professional Service Industries, Inc. No. 878-85006

Groundwater Conditions

Groundwater was not observed to collect within the borings upon completion, indicating that groundwater at the site at the time of the exploration was either below the terminated depths of the borings, or that the soils encountered are relatively impermeable.

Although water was not encountered at this time, water can be present within the depths explored during other times of the year depending upon climatic and rainfall conditions. Additionally, discontinuous zones of perched water may exist within the upper soils. Long-term observations in cased holes or piezometers would be necessary for a more accurate evaluation of the groundwater conditions at the site.

EVALUATION AND RECOMMENDATIONS

Geotechnical Considerations

The following geotechnical-related recommendations have been developed on the basis of the subsurface conditions encountered and PSI's understanding of the proposed development. Should changes in the project criteria occur, a review must be made by PSI to determine if modifications to our recommendations will be required.

There are two (2) primary geotechnical related concerns at this site, which will affect the performance of the foundations for this structure. The following summarizes those concerns:

- 1. Slightly organic soils were encountered within the borings. While none of the soils encountered exhibited excessive organic contents, there is a possibility of encountering such soils between the borings.
 - Some of the upper soils encountered during the field exploration had an organic content of 3 to 4 percent. PSI typically recommends that soils with organic contents greater than 8% be over excavated and replaced by properly compacted structural fill. The primary risk of supporting pavements on organic soils is the potential for excessive or non-uniform settlement as the organic materials decay over time.
- 2. Pockets of loose sand were encountered in some of the borings. Where encountered, loose sands should be proof compacted as described in the Site Preparation section of this report.

Site Preparation & Fill Requirements

PSI recommends that organic topsoil, frozen soil, asphalt, existing curbs, or other unsuitable material in the construction area be stripped from the site. Stripping operations should extend a minimum of 5 feet beyond proposed pavement limits. PSI recommends that stripping operations be monitored and documented by a representative of the geotechnical engineer at the time of construction.

Professional Service Industries, Inc. No. 878-85006

Pavement Recommendations

PSI's scope of services did not include extensive sampling and CBR testing of existing subgrade or potential sources of imported fill for the specific purpose of detailed pavement analysis. Instead, PSI has based this report on the pavement-related design parameters being considered to be typical for the area soils types.

In areas of pavement where more significant service vehicle traffic is expected, a more detailed analysis of the subgrade and traffic conditions should be made. The results of such a study will provide information necessary to design an economical and serviceable pavement.

The recommended thicknesses presented below are considered typical and are minimum for the assumed parameters. PSI understands that given budgetary considerations, it is desirable to place thinner pavement sections than those presented. However, the client, the owner, and the project principals should be aware that thinner pavement sections might result in increased maintenance costs and lower than anticipated pavement life. The pavement subgrade should be prepared as discussed in the "Site Preparation" section of this report.

PSI has estimated the subgrade soils will be prepared to achieve a CBR of at least 3. Using this design basis, it is possible to use a locally typical "standard" pavement section consisting of the following:

Recommended Thicknesses (Inches)				
Pavement Materials **	Bike Trails	Service Drives / Service Venicle Parking*		
Asphaltic Surface Course	1	1		
Asphaltic Binder Course	. 2	2 .		
Crushed stone (3/4-inch minus)	4	6		
Ог				
Portland Cement Concrete	N/A	5		
Crushed Stone (3/4 inch minus)	N/A	6		

^{*} Pavement sections were evaluated using Pavement Assessment Software (PAS) which is based on the 1986 AASHTO Design equations; a reliability of 80%; and a 20-year 18-kip single axle load (ESAL) of 30,000. Flexible Pavements were evaluated based on an initial serviceability of 4.2 and a

terminal service of 2.0. Rigid Pavements were evaluated based on an initial serviceability of 4.5 and a terminal service of 2.0; an unreinforced concrete mix with a 28 day modulus of rupture of 550 psi (approx. 3,000 psi compressive strength)

** Pavement materials should conform to local and state guidelines, if applicable.

The thicker flexible pavement section or the rigid concrete pavement is recommended for parking areas for service vehicles, or trail intersections where service vehicle traffic patterns may overlap or where more turning may occur. This should provide better distribution of surface loads to the subgrade without causing deformation of the surface.

Pavement may be placed after the subgrade has been properly compacted, fine graded and proofrolled. The work should be done in accordance with State Department of Transportation guidelines.

Asphalt Pavement

The granular base course should be built at least 2 feet wider than the pavement on each side to support the tracks of the slipform paver. This extra width is structurally beneficial for wheel loads applied at the pavement edge. The asphalt base course should be compacted to a minimum of 93% of the Maximum Theoretical Density as determined by ASTM D2041.

Asphaltic surface mixture should have a minimum stability of 1,800 pounds and the surface course should be compacted to a minimum of 93% of the Maximum Theoretical Density as determined by ASTM D2041. To reduce the potential thermal cracking in this region, an asphalt binder grade of PG 64-28 is recommended. However, for base mixes to be placed 4 inches below the surface, PG 64-22 is sufficient.

Asphaltic concrete mix designs and Marshall characteristics should be reviewed to determine if they are consistent with the recommendations given in this report.

Concrete Pavement

Because the pavement at this site will be subjected to freeze-thaw cycles, PSI recommends that an air entrainment admixture be added to the concrete mix to achieve an air content in the range of 5% to 7% to provide freeze-thaw durability in the concrete. Concrete with a 28-day specified compressive strength of 4,000 psi is adequate in this area. A mixture with a maximum slump of 4 inches is acceptable. If a water reducing admixture is specified, the slump can be higher. It is recommended that admixtures are submitted before use in the concrete.

Pavement for the dumpster area should be constructed of Portland cement concrete with load transfer device installed where construction joints are required. A thickened edge is recommended

Kimley-Horn and Associates, Inc.

Professional Service Industries, Inc. No. 878-85006



Drainage and Groundwater Considerations

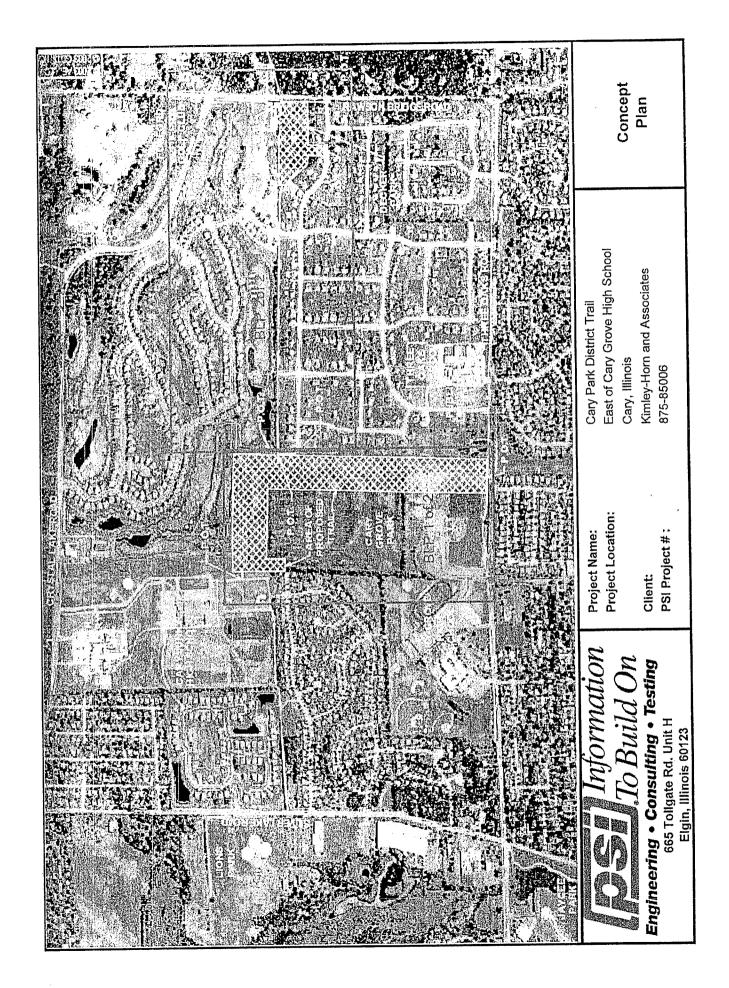
Water should not be allowed to collect on prepared subgrades of the construction area during or after construction. Excavated areas should be sloped toward one corner to facilitate removal of any collected rainwater, groundwater or surface runoff. Positive site drainage should be provided to reduce infiltration of surface water beneath the pavements. Grades should be sloped away from the buildings and surface drainage should be collected and discharged such that water is not permitted to infiltrate the backfill and pavement areas.


Groundwater was not observed to collect in the boreholes during the drilling operations. It is possible that seasonal variations may cause water level fluctuations or the presence of a water table in the upper soils at the time of construction. Where water is encountered at shallow depths, pumping from sumps or the use of perimeter trenches to collect and discharge the water away from the work area should be used. Should excessive and uncontrolled amounts of seepage occur, the geotechnical engineer should be consulted.

Federal Excavation Regulations

In Federal Register, Volume 54, No. 209 (October 1989), the United States Department of Labor, Occupational Safety and Health Administration (OSHA) amended its "Construction Standards for Excavations, 29 CFR, part 1926, Subpart P". This document was issued to better insure the safety of workmen entering trenches or excavations. This federal regulation mandates that all excavations, whether they be utility trenches, basement excavation or footing excavations, be constructed in accordance with the new OSHA guidelines. It is our understanding that these regulations are being strictly enforced and if they are not closely followed, the owner and the contractor could be liable for substantial penalties.

The contractor is solely responsible for designing and constructing stable, temporary excavations and should shore, slope, or bench the sides of the excavations as required to maintain stability of both the excavation sides and bottom. The contractor's "responsible person," as defined in 29 CFR Part 1926, should evaluate the soil exposed in the excavations as part of the contractor's safety procedures. In no case should slope height, slope inclination, or excavation depth, including utility trench excavation depth, exceed those specified in local, state, and federal safety regulations. PSI is providing this information solely as a service to our client. PSI is not assuming responsibility for construction site safety or the contractor's activities; such responsibility is not being implied and should not be inferred.







Location 2 of 2

Boring

*All locations are approximate

East of Cary Grove High School Cary Park District Trail Project Name: Project Location:

Information To Build On

Engineering . Consulting . Testing

665 Tollgate Rd. Unit H Elgin, Illinois 60123

875-85006 PSI Project #:

Kimley-Horn and Associates Cary, Illinois Client:

SOIL CLASSIFICATION CHART

NOTE: DUAL SYMBOLS ARE USED TO INDICATE BORDERLINE SOIL CLASSIFICATIONS SYMBOLS **TYPICAL** MAJOR DIVISIONS DESCRIPTIONS GRAPH | LETTER WELL-GRADED GRAVELS, GRAVEL -**CLEAN** SAND MIXTURES, LITTLE OR NO **GW** GRAVEL **GRAVELS** FINES AND Giodi **GRAVELLY** POORLY-GRADED GRAVELS, SOILS GP GRAVEL - SAND MIXTURES, LITTLE (LITTLE OR NO FINES) OR NO FINES COARSE **GRAVELS WITH** SILTY GRAVELS, GRAVEL - SAND -**GRAINED GM** SILT MIXTURES MORE THAN 50% **FINES** SOILS OF COARSE FRACTION RETAINED ON NO. 4 SIEVE CLAYEY GRAVELS, GRAVEL - SAND -(APPRECIABLE GC **CLAY MIXTURES** AMOUNT OF FINES) WELL-GRADED SANDS, GRAVELLY SW **CLEAN SANDS** SANDS, LITTLE OR NO FINES SAND MORE THAN 50% AND OF MATERIAL IS LARGER THAN SANDY POORLY-GRADED SANDS. NO. 200 SIEVE SOILS GRAVELLY SAND, LITTLE OR NO SP (LITTLE OR NO FINES) SIZE FINES SANDS WITH SILTY SANDS, SAND - SILT SM MIXTURES MORE THAN 50% FINES OF COARSE FRACTION PASSING ON NO. CLAYEY SANDS, SAND - CLAY (APPRECIABLE 4 SIEVE SC **MIXTURES** AMOUNT OF FINES) INORGANIC SILTS AND VERY FINE SANDS, ROCK FLOUR, SILTY OR CLAYEY FINE SANDS OR CLAYEY ML SILTS WITH SLIGHT PLASTICITY INORGANIC CLAYS OF LOW TO SILTS MEDIUM PLASTICITY, GRAVELLY LIQUID LIMIT CL FINE AND CLAYS, SANDY CLAYS, SILTY **LESS THAN 50 GRAINED CLAYS** CLAYS, LEAN CLAYS SOILS ORGANIC SILTS AND ORGANIC OL SILTY CLAYS OF LOW PLASTICITY MORE THAN 50% INORGANIC SILTS, MICACEOUS OR OF MATERIAL IS DIATOMACEOUS FINE SAND OR MH SMALLER THAN SILTY SOILS NO. 200 SIEVE SIZE SILTS INORGANIC CLAYS OF HIGH LIQUID LIMIT CH AND **PLASTICITY GREATER THAN 50** CLAYS ORGANIC CLAYS OF MEDIUM TO OH HIGH PLASTICITY, ORGANIC SILTS PEAT, HUMUS, SWAMP SOILS WITH 6 97 97 97 PT HIGHLY ORGANIC SOILS HIGH ORGANIC CONTENTS 77 77 77 Y



GENERAL NOTES

DRILLING & SAMPLING SYMBOLS:

D: 0	110 d 0, min 2 0 0 2 =		Di tra Orașala
SS:	Split Spoon - 1 3/8" I.D., 2" O.D., unless otherwise noted	PS:	Piston Sample
ST:	Thin-Walled Tube - 3" O.D., Unless otherwise noted	WS:	Wash Sample
PA:	Power Auger	FT:	Fish Tail Bit
HA:	Hand Auger	RB:	Rock Bit
DB:	Diamond Bit - 4", N. B	BS:	Bulk Sample
AU:	Auger Sample	PM:	Pressuremeter
HS:	Hollow Stem Auger	DC:	Dutch Cone
1,0.	Tollon Contrago	WB:	Wash Bore

Standard "N" Penetration: Blows per foot of a 140 pound hammer falling 30 inches on a 2 inch OD split spoon, except where noted.

WATER LEVEL MEASUREMENT SYMBOLS:

Water levels indicated on the boring logs are the levels measured in the borings at the times indicated. In pervious soils, the indicated levels may reflect the location of groundwater. In low permeability soils, the accurate determination of ground water levels is not possible with only short term observations.

DESCRIPTIVE SOIL CLASSIFICATION:

DESCRIPTIVE SOIL CLASSIFICATION:
Soil Classification is based on the Unified Soil Classification System and ASTM Designations D-2487 and D-2488. Coarse Grained Soils have more than 50% of their dry weight retained on a #200 sieve; they are described as: boulders, cobbles, gravel or sand. Fine Grained Soils have less than 50% of their dry weight retained on a #200 sieve; they are described as: clays, if they are plastic, and silts if they are slightly plastic or non-plastic. Major constituents may be added as modifiers and minor constituents may be added according to the relative proportions based on grain size. In addition to gradation, coarse grained soils are defined on the basis of their relative in-place density and fine grained soils on the basis of their consistency. Example: Lean clay with sand, trace gravel, stiff (CL); silty sand, trace gravel, medium dense (SM).

CONSISTENCY OF FINE-GRAINED SOILS: RELATIVE DENSITY OF COARSE-GRAINED SOILS

Unconfined	d Con	npressi	ve		N-Blows/ft.	Relative Density
Strength			N-Blows/ft.	Consistency	0-3	Very Loose
_	<	.25	Below 2	Very Soft	4-9	Loose
.25	-	.50	2-4	Soft	10-29	Medium Dense
.50	-	1.0	4-8	Medium Stiff	30-49	Dense
1.0	-	2.0	8-15	Stiff	50-80	Very Dense
2.0		4.0	15-30	Very Stiff	+08	Extremely Dense
4.0	-	8.0	30-50	Hard		
>	-	8.0	> 50	Very Hard		

RELATIVE PROPORTIONS OF SAND AND GRAVEL

Descriptive Term(s) (of Components Also	Percent of
Present in Sample)	Dry Weight
Trace	< 15
With	15 - 29
Modifier	> 30

RELATIVE PROPORTIONS OF FINES

Descriptive Term(s)	
(of Components Also	Percent of
Present in Sample)	Dry Weigh
Trace	< 5
With	5 - 12
Modifier	> 12

GRAIN SIZE TERMINOLOGY

Cobbles

Major Component		
Of Sample	Size	Range
Boulders Over 12 in.	(300m	m)

	(300mm to 75mm)
Gravel	3 in. To #4 sieve

12 in. To 3 in.

(75mm to 4.75mm)

Sand	#4 to #200 sieve
	(4.75mm to 0.75mm)



Professional Service Industries, Inc. 665 Tollgate Road, Unit H

CSI Elg	gin, Illinois 60123			L	OC	OF BO	DRING I	3-01	
Fax	lephone: 847-931-7110 x: 847-931-7125				<u> </u>		Sheet 1 of 1		
Cary, Illinois	District Trail ry Grove High School is	Drilling Method: Sampling Method Hammer Type: Drill Rig Type: Backfill Method	od: SS Aut CN	tomatic 1E-D50		n Auger	WATER LEVELS ✓ During Drilling ft ✓ At Completion ft ✓ After 24 Hours ft		
Location: East of Cary	ry Grove High School is	Hammer Type: Drill Rig Type: Backfill Method PTION PTION Clare sand stiff. Clare sand stiff. Clare sand stiff.	T: Hand Penetrometer Qp (tsf)	tomatic	Moisture, %	TES' N in bl Moistur STREN	At Complete After 24 Ho PENETRATION I DATA ows/ft @	tion ft	
Completion Partiti	6,0 ft Sample T	Types:			Rem	arks:			
Completion Depth: Date Boring Started: Drilling Company:	0140/00	Cutting	Shelby Hand A	Tube	. sutti	_41100*			

	hone: 847-931-7110 847-931-7125						Sheet 1 of 1	
PSI Job No.: 875-85006 Project: Cary Park Dist Location: East of Cary G Cary, Illinois		Drilling Method: Sampling Method Hammer Type: Drill Rig Type:	: SS Automatic CME-D50)		WATER LEVELS ☐ During Drilling f ☐ At Completion f		
Elevation, (feet) Depth, (feet) Graphic Log Sample Type Sample No. Recovery (inches)	MATERIAL DESCRIP	PTION CS Classification	Hand Penetrometer Qp (tsf) P	Moisture, %	ANDARD F TEST N in blo Moisture 2: 2: STRENG Qu	ws/ft	Additional Remarks	
1 20 2 24 3 22	Approximately 14 inches of blar TOPSOIL. Brown and black silty CLAY, tra gravel, and organics, medium s Brown clayey SAND, trace grav medium dense.	ace sand, stiff. CL vel, SC	2.5 3/4/8 N=8 1.5 4/4/8 N=9 0.5 2/3/3 N=6	5 9		¢ 4.0	4.0% organic	
Logged By: TB	, , ,	Cutting She	lby Tube d Auger	Remarks:			`	

	Telephone: 847-931-7110 Sheet 1 of 1 Fax: 847-931-7125														
PSI Jol	No:	875	5-85	<u>гах</u> 5006	. 04	1-001-1120	Drilling Method: 2.25" Hollow Stem Auger						WATER LEVELS		
Project		Ca	ry F	ark [District		Sampling Method: SS						☑ During Drilling ft		
Location						ve High School	Hammer Typ			itomatic			▼ At Co		
Clic-t-				llinoi: -Hori			Drill Rig Type: CME-D50 Backfill Method: Auger Cultings					After 24 Hours			
Client:		VIU	ne)	ווטרו-י	T		1 =======					STANDARD	PENETRA	TION	
ا ۾					(SD			USCS Classification	Qp (tsf)	inch		TES	T DATA lows/ft ©		
(fee		Log	ype	Š.	nch			SIFIC:	eter	ar 6-i	% 'a		173 p	L	Additional
uo.	ı, (î	Graphic Log	le J	90	<u>ت</u>	MATERIAL DESCRI	PTION	Class	rom	SPT Blows per 6-inch N-values	Moisture, %	× Moistui	e . ♣ L 25	L 50	Remarks
Elevation, (feet)	Depth, (feet)	irap	Sample Type	Sample No.	Recovery (inches)			င္သ	Hand Penetrometer	<u>6</u> 2			1.		
Ele		0	S	"	Rec			. 5	nd P	SPT		STREM ▲ Qu	IGTH, tsf ₩ Qp	,	
	- 0 -					Surface Elev.: ft		<u> </u>	На			0	2.0	4.0	
	_ `]	31. 71	MI	1	16	Approximately 12 inches of b black clayey TOPSOIL.	_		2.0	2/3/5	20	0 X	\star		
	_]		\mathbb{N}	'	, ,	Brown clayey SAND, trace gr	avel and			N=8				-	
	_]		MI	2	6	organics, loose.		sc	1.5	2/48/50	25	□ *	* •	>>@	Pushed Rock Fragment
	[]		M	-				1		N=98				ال	LL = 31
	- 5 -	\prod	MI	3	16	Brown SILT with sand and gr		ML		8/8/7	7	× •	+		PL = 13
			\mathbb{N}	J	10	Hard drilling after 4.5 feet, en	countered			N=15					
						cobbles. End of boring at 6 feet.	/								
						No ground water observed to collected.	be								
						Conected.								Ì	
														ļ	
			ļ												
														ļ	
		1													
													1		
										1		-			
[
															· · · · · · · · · · · · · · · · · · ·
Comp					6.0	l l	Types:				Ren	narks:			
Date I	Boring	g Star	ted	:	2/13	I Aug	er Cutting	Press.		/ Tube					
Drillin	ig Cor	npan	y:		Gro		-Spoon	H	land .	Auger					
Logge	ed By	•			TB	II Roc	k Core	h.a	١-,,,,						
The st	tratific	ation I	ine	s repr	resent	approximate boundaries. The	transition may	pe gra	idual.						

	Fav: 847-931-7125															
PSI Job	No.:	875	5-85	782 5006	. 04	1-001-1140		Drilling Method: 2.25" Hollow Stem Auger								LEVELS
Project	:	Ca	ry F	ark [District		Sampling Me Hammer Typ			tomatic					ng Drilli	
Locatio	n:			f Car Ilinoi:		ve High School	Drill Rig Typ		ÇΝ	/E-D50					Completi	
Client:				-Hor			Backfill Met			ger Cuttin	gs			Afte	r 24 Ho	urs ft
Elevation, (feet)	Depth, (feet)		Sample Type	Sample No.	Recovery (inches)	MATERIAL DESCRI Surface Elev.: ft	PTION	USCS Classification	Hand Penetrometer Qp (tsf)	SPT Blows per 6-inch N-values	Moisture, %	× м	TEST N in blooisture STREN	ġ.	PL LL 50	Additional Remarks
	- 0 -	11. A	М			Approximately 6 inches of bla	nck clayey			2/4/4	22	₩ @	×	T		
		\ggg	Ň	1	24	TOPSOIL. FILL: Black and brown clayey	/ CLAY, trace		0.5	2/4/4 N=8	22		. ^			
		\ggg	М	,	18	sand and gravel.			0.5	3/3/3	23	*	: •	⇃		
		<i>}}}}</i>	MI	2	10	Dark brown silty CLAY, trace	sand and		0.0	N=6		T		}		
	- 5 -		MI	3	20	gravel, medium stiff.		CL	1.5	3/4/4	29		*	 × -		
			1	-		End of boring at 6 feet,		-		N=8						
						No groundwater observed to	be collected									
												1				
						}										
													ť			
	İ															
<u> </u>																
			ļ													
															1	
			İ													
							•			<u> </u>						
Comp	lotic:	n Don	15-	<u> </u>	6.0	ft Sample	e Types:		1		Rer	narks:			_ !	
Date				l:			er Cutting	9	helb	/ Tube						
					0	M sall	t-Spoon			Auger						
Drillin Logg	ed By	•			TB	Roc	k Core									
The s	tratific	ation	line	s rep	resen	t approximate boundaries. The	transition may	be gra	dual.							

	Telephone: 847-931-7110 Sheet 1 of 1 Fax: 847-931-7125														
PSI Jo				5006			Drilling Meth Sampling Me			25" Hollow	Ster	n Auger	<u></u>		LEVELS
Project Location		Ea	st o	f Car		t Trail ve High School	Hammer Typ	e:	Αι	ıtomatic				ng Drillir ompletio	
Client:				Illinoi /-Hor			Drill Rig Type: CME-D50 Backfill Method: Auger Cuttin				gs	•		r 24 Hou	
Elevation, (feet)	Depth, (feet)		Sample Type	Sample No.	Rēcovery (inches)	Surface Elev.: ft	ATERIAL DESCRIPTION			SPT Blows per 6-inch N-values	Moisture, %	N in b	T DATA lows/ft @	PL LL 50	Additional Remarks
	- 0 - 		M	1	12	Approximately 6 inches of bla TOPSOIL.	- /			4/5/6	18	e ×			
!			$\langle \rangle$			Dark brown silty CLAY, trace gravel, stiff.	sand and	CL		N=11					
			$ \wedge $	2	18	Brown silty SAND with gravel	, medium			4/6/7 N=13	8	×			
	- 5 -		M	3	22	dense.		SM		6/11/10 N=21	6	-×-	-		
		442	7.3			End of boring at 6 feet. No groundwater observed to	he collected								
						140 groundwater observed to	50 00 110 00 0 u								
															-
													•		:
						:									
						\ <u>-</u>									
Comp	letion	Dent	h.	<u> </u>	6.0	ft Sample	Types:			<u> </u>	Rem	narks:			
	5, 5, 6, 6, 6, 6, 6, 6, 6, 6, 6, 6, 6, 6, 6,						er Cutting	_		Tube					
Drilling Company: Groundbreaking Exploration Rock Core								€ н	and A	Auger					
Logge The st	ed By: tratifica	ation li	ines	repr	TB resent	approximate boundaries. The		oe gra	dual.						

meil	A						I	
	H		И	A	4	4		1
		S	ø		Ξ		F	ı

Professional Service Industries, Inc. 665 Tollgate Road, Unit H

	75	Ī		Elg	in, III	inois 60123				L_	.Ot	J UF	. D	יוואכ			ĺ
			<i>9</i>			ne: 847-931-7110 -7-931-7125										Sheet 1 of	1
PSI Joi				5006	nturit i	k Trail	Drilling Meth Sampling Me			25" Hollow	Ster	n Auge	r	V V Dur		LEVELS	ft
Project Location		Ca Ea	.ry⊩ sto	ark I f Car	District v Grov	r rail ve High School	Hammer Typ	e:	ΑL	utomatic					omplet		ft
		Ca	ry,	Illinoi	s	v	Drill Rig Typ Backfill Met			ME-D50 Jger Cutting					r 24 Ho		ft
Client:		Kir	nley	/-Hor	n		Dackilli Met	100.		Jger Cutting	12	STAN	DARD	PENETR	7		
₽					(sa			ation	ap (t	nch			TEST	r DATA ows/ft ⊚			
(fee	eet)	Log	Type	Š.	ınch			slfica	eter	er 6-1	% 'ө.	× N		172	PL	Additional	
Eløvation, (feet)	Depth, (feet)	Graphic Log	Sample Type	Sample No.	Recovery (inches)	MATERIAL DESCRIP	PTION	USCS Classification	tron	SPT Blows per 6-inch N-values	Moisture, %	1		25	LL 50	Remarks	
leva	Dep	Gra	Sam	Sar	COV			SCS	Рел	N BIS	M		STREN	GTH, tsf			- 1
ш					Re	Surface Elev.; ft		ت	Hand Penetrometer Qp (tsf)	Sb.		. A Q	ı	米 (2.0			- 1
	- 0 -	71,8. 7	M			Approximately 8 inches of blace	ck and		-	517114	~	ĺ		<u> </u>			
			M	1	10	brown clayey TOPSOIL. Brown silty CLAY with gravel,	trace sand,	CL		5/7/11 N=18	21		1				
			M	2	20	very stiff. Brown silty SAND, with gravel	dense			9/8/7	8	×					
			\mathbb{N}	2	20	1" gravelly sand seam at appr		211		N=15							
	- 5 -		M	3	4	feet.	Oximately 4	SM		17/15/16	5			-		Pushed Rock Fragments	
			И			End of boring at 6 feet.				N=31							
						No groundwater observed to b	e collected										
								!									
					ļ												
												ŧ					
				į													
			ļ														
									ļ								
														4,000			
1																	
Comp				<u> </u>	6,0		Types:				Ren	arks:	1				
Date I				:	2/13	Auge	r Cutting			Tube							
Drillin	g Cor	npan	y:		Gro	undbreaking Exploration Rock	Spoon Core	₽ H	and A	Auger							

LII:			g			one: 847-931-7110 47-931-7125								Sheet 1 of 1
PSI Jo	h No :	87	5-85	<u>га</u> 5006	<u>x. 04</u>	17-931-7 (23	Drilling Meth	nod:	2.:	25" Hollov	Ster	m Auger	WATE	R LEVELS
Projec					Distric	t Trail	Sampling M						☑ During Dri	Iling ft
Locati						ve High School	Hammer Typ			utomatic ME-D50			▼ At Comple	etion ft
				Illinoi			Backfill Met			vie-Dou Jger Cuttin	as		After 24 H	ours ft
Client:		KII	nie	/-Hor	n		Dackilli Mot	,,,,,,,,,,,,,,,,,,,,,,,,,,,,,,,,,,,,,,		agor outer	3-	STANDARD	PENETRATION	1
Elevation, (feet)	o Depth, (feet)	Graphic Log	Sample Type	Sample No.	Recovery (inches)	MATERIAL DESCR Surface Elev.: ft		USCS Classification	Hand Penetrometer Qp (tsf)	SPT Blows per 6-inch N-values	Moisture, %	TES N in b × Moistur	T DATA lows/ft @	Additional Remarks
	0 -	<u> </u>	M	1	20	Approximately 10 inches of I	olack clayey	-	1.5	4/5/6	18	@ *		3.4% organic
	-		W	1	20	Brown sility CLAY, trace sar	d and gravel.			N=11	"	1		
	_		$\sqrt{2}$,		medium dense.		CL	1.0	3/2/17	22	* >		
	-		\mathbb{N}	2	8	Hard drilling at 4 feet.			'	N=19		1 1		
	٠		M	r	18	Brown silty SAND, trace gradense.	vel, medium	SM		8/8/9	9	×		_
	- 5 -		\mathbb{N}	3	10] ""		N=17	ľ			
	-		T			Hard drilling at 4 feet, encount cobbles.	ntered			İ				
						End of boring at 6 feet.	he collected							
						No groundwater observed to) de collected.		Ì					
								ļ						
						ļ								
			1					ŀ						
						ľ								
	į													
]				
	1													
							•							
l														
	-1-4				6.0	g Qamal	e Types:			1	Ren	narks:		
	oletior Borin			:		0.000	e Types. Jer Cutting		helh	y Tube		,		
1						Meni	jer Cutting it-Spoon			Auger				
Drilli	ng Co	mpan	y:		Gro	oundbreaking Exploration Spi	t Core	≅,		3				

642			J			ne: 847-931-7110 7-931-7125									5	Sheet 1 of 1
PSI Jo				5006			Drilling Met			25" Hollov	v Ster	n Auge	r			LEVELS
Project Locati					District	t Trail ve High School	Sampling M Hammer Ty			itomatic					ing Drìlii	1
		Ca	ry,	Illinoi	is	vo riigii oolloo	Drill Rig Ty	pe:		ИЕ-D50					Completi r 24 Ho	
Client:		Kir	nley	/-Hor	n T		Backfill Met	inoa:		iger Cuttin	gs	STAN	DARD	PENETR	1	urs it
Elevation, (feet)	Depth, (feet)	Graphic Log	Sample Type	Sample No.	Recovery (inches)	MATERIAL DESCRII Surface Elev.: ft	PTION	USCS Classification	Hand Penetrometer Qp (tsf)	SPT Blows por 6-inch N-valuos	Moisture, %	× N	TEST N in bla Tolsture STREN u	DATA ows/ft © 25 GTH, tsf	PL LL 50	Additional Remarks
	- 0 -	37.3	М			Approximately 10 inches of br	own and		<u> </u>	01111						
			\mathbb{N}	1	10	black clayey TOPSOIL. Brown silty CLAY, trace sand	and gravel,	CL	1.5	3/4/4 N=8	22	9	*×	ì		
			M	2	16	stiff to very stiff] "-		4/8/8	7	×	\			
	ļ		\mathbb{N}			Brown silty SAND, with grave dense.	l, medium	211		N=16						
	- 5 -		X	3	16	Trace oxidization staining at 5	i.5 feet.	SM		8/7/12 N=19	9	-×	P			,
	-		7.3			End of boring at 6 feet. No groundwater observed to l	na callacted	1								
						No groundwater observed to i	de conecieu.									
		ļ														
											1					
								-								
			ļ													
																'
1																
												}				
Comp Date I					6.0 t 2/13	100		-			Rem	arks:				
Drillin	ng Coi	mpany		•		Split-	r Cutting Spoon Core			Tube luger						

Fax: 847-931-7125 PSI Job No.: 875-85006 Project: Cary Park District Trail Location: East of Cary Grove High School Cary, Illinois Client: Kimley-Horn Drilling Method: Sampling Method: SS Automatic CME-D50 Auger Cuttings Automatic CME-D50 Auger Cuttings STANDARD PENETRATION TEST DATA N in blows/ft © X Moisture Location: SS Automatic CME-D50 Auger Cuttings STANDARD PENETRATION TEST DATA N in blows/ft © X Moisture Location: SS Automatic CME-D50 Auger Cuttings STANDARD PENETRATION TEST DATA N in blows/ft © X Moisture Location: SS Automatic CME-D50 Auger Cuttings STANDARD PENETRATION TEST DATA N in blows/ft © X Moisture Location: SS Automatic CME-D50 Auger Cuttings STANDARD PENETRATION TEST DATA N in blows/ft © X Moisture Location: SS Automatic CME-D50 Auger Cuttings STANDARD PENETRATION TEST DATA N in blows/ft © X Moisture Location: SS Automatic CME-D50 Auger Cuttings STANDARD PENETRATION TEST DATA N in blows/ft © X Moisture Location: SS Automatic CME-D50 Auger Cuttings STANDARD PENETRATION TEST DATA N in blows/ft © X Moisture Location: SS Automatic CME-D50 Auger Cuttings STANDARD PENETRATION TEST DATA N in blows/ft © X Moisture Location: SS Automatic CME-D50 Auger Cuttings STANDARD PENETRATION TEST DATA N in blows/ft © X Moisture Location: SS Automatic CME-D50 Auger Cuttings STANDARD PENETRATION TEST DATA N in blows/ft © X Moisture Location: SS Automatic CME-D50 Auger Cuttings X Moisture Location: SS Automatic CME-D50 Auger Cuttings X Moisture Location: SS Automatic CME-D50 Auger Cuttings X Moisture Location: SS Automatic CME-D50 Auger Cuttings X Moisture Location: SS Automatic CME-D50 Auger Cuttings X Moisture Location: SS Automatic CME-D50 Auger Cuttings X Moisture Automatic CME-D50 Auger Cuttings X Moisture Automatic CME-D50 Auger Cuttings X Moisture Automatic CME-D50 Automatic CME-D50 Automatic CME-D50 Automatic CME-D50 Automatic CME-D50 Automatic CME-D50 Automatic CME-D50 Automatic CME-D50 Automatic CME-D50 Automatic CME-D50 Automatic CME-D50 Automatic CME-D50 Automatic CME-D	tion ft ours ft
STANDARD PENETRATION	- Additional
Surface Elev.: ft Surface Elev.:	
Approximately 10 inches of brown clayey TOPSOIL. Brown silty CLAY, trace sand and gravel, medium stiff. Approximately 10 inches of brown clayey TOPSOIL. Brown silty CLAY, trace sand and gravel,	
End of boring at 6 feet. No groundwater observed to be collected.	
Completion Depth: 6.0 ft Sample Types: Remarks: Date Boring Started: 2/14/08 Drilling Company: Groundbreaking Exploration Rock Core Logged By: TB The stratification lines represent approximate boundaries. The transition may be gradual.	

Professional Service Industries, Inc. 665 Toligate Road, Unit H Elgin, Illinois 60123 Telephone: 847-931-7110

LOG OF BORING B-10

Sheet 1 of 1

				Fax	: 84	7-931-7125	·						1010	D I EVELO
PSI Job	No.:	875	-85	006			Drilling Meti			5" Hollow	Ster	n Auger		R LEVELS
Project		Car	yР	ark D	District	Trail	Sampling M						☑ During Dr	i i
Locatio	n:					e High School	Hammer Typ			tomatic			At Compl	etion ft
				llinois			Drill Rig Typ			1E-D50 ger Cuttin	ae		After 24 H	Hours ft
Client:		Kin	nley	-Ноп	<u> </u>		Backfill Met	nou:		ger Cuttin	ys T			· · · · · · · · · · · · · · · · · · ·
a					(se			USCS Classification	Hand Penetrometer Qp (tsf)	SPT Blows per 6-inch N-values		TES	PENETRATION T DATA lows/ft ©	
Elevation, (feet)	et)	Graphic Log	Sample Type	Ġ.	Recovery (inches)			Hic	ater	er 6-	Moisture, %	Į	[2] PI	Additional
ć	Depth, (feet)	<u>i</u>	- E	Sample No.	=	MATERIAL DESCRI	PTION	lass	шo.	s po alue	iter	× Moistur	T LL	Remarks
atio	pth	aph	ם	ĒΙ	Ver	IVIA I ENIAL DEGOTA	HOW	9	netr	% 2. X-2	No is		Î	<u> </u>
9	å	ຮັ	Sai	SS	000			OSO	8	F B	-	STREN	IGTH, tsf	
ш					œ	Surface Elev.: ft			land	Š		▲ Qu	¥ Qp	1.0
	- 0 -	71.7				Approximately 18 inches of b	rown and	 	-				Ī	
ļ		1, 34,	XΠ	1	10	black clayey TOPSOIL.				2/2/1	11	@ X		
			Ш		Ţ	Brown fine silty SAND, with g to medium dense.	ravel, loose	1		N=3				
			MI	2	14	to medium dense.				1/2/2	9	&×		
			MI	-		Trace limestone at 7.5 feet.				N=4				
į			M		[ړ			SP		4/5/5	14	- > ×-		
	- 5 -		MI	3	21					N=10	'7	T'		
	-	****	H								1_	1 . 1		
	-		XII	4	24					7/7/8 N=15	7	×		
	-		7.			End of boring at 8 feet.		1		.,				
						No groundwater observed to	be collected.							
								Ì	1					
		1												
			ĺ											
									ļ					
					1									
1								1						
l	1		1											
								İ						
							,							
								-						
1									1					
1														
	<u>.</u>		_L		1	1	- Tunaa-		1	1	Re	ll marks:		
Comp				ı.	8.0	2/00	Types:			~ .	1/6			
Date	Borin	g Sta	τec	1;	2/17	III 748	er Cutting			y Tube				
Drillir	ia Co	mpan	v:		Gro		t-Spoon	6 5 ₽	land.	Auger				
1.000	ad Di				TR	Ц кос	k Core							·
The s	tratific	ation	line	s rep	resen	approximate boundaries. The	transition may	be gra	adual.					

Professional Service Industries, Inc. 665 Tollgate Road, Unit H Elgin, Illinois 60123 Telephone: 847-931-7110

PSI Job No. 875-82008 Port District Po	س لا پ	,			Fax	c: 84	7-931-7125										sheet 1 of	
Completion Depth: Care Park District (Trail Care) Grove High School Cay, Illinois Care, Illinoi	PSI Job	No.:	875	5-85			<u> </u>					v Ster	n Auger					_
Completion Depth: Comp			Cai	yF	ark (District	t Trail								ΔDn	ring Drilli	ng	•
Completion Depth: Completion Depth: Date Boring Status Surface Slev:: ft Date Boring Status Additional Table Size Size Sample Types: Date Boring Status Surface Slev:: ft Date Boring Status Surface Slev:: ft Date Boring Status Surface Slev:: ft Date Boring Status Surface Slev:: ft Date Boring Status Surface Slev:: ft Date Boring Status Surface Slev:: ft Date Boring Status Surface Slev:: ft Date Boring Status Surface Slev:: ft Date Boring Status Surface Slev:: ft Date Boring Status Surface Slev:: ft Date Boring Status Surface Slev:: ft Date Boring Status Surface Slev:: ft Date Boring Status Surface Slev:: ft Date Boring Status Surface Slev:: ft Date Boring Status Surface Slev:: ft Date Boring Status Surface Slev:: ft Date Boring Status Surface Slev:: ft Date Boring Status Surface Slev:: ft Surface Slev:: ft Date Boring Status Surface Slev:: ft Surface	Locatio	n:					ve High School								▼ At	Completi	on	ft
Completion Depth: Date Boring Startact: 271308 Date Completion Depth: Completion Depth: Date Boring Startact: 271308 Date Completion Depth: Comp	Minne											gs			¥ Aft	er 24 Ho	urs	ft
Completion Depth: Date Boring Started: 2	Chent:			115)	-1101			1			-	ŤΠ	STAND	ARD	PENETI	RATION		
Completion Depth: Date Boring Started: 2	ا ۾					ŝ			ıtion	e e	псh			TEST	C DATA			
Completion Depth: Date Boring Started: 2	feet	et)	g	y pe	ġ	che			ifica	tor	r 6-i s	%				- 1	A JASHAY	1
Completion Depth: Date Boring Started: 2	'n,	, (fe	lic L	6	le h	/ (ir	MATERIAL DESCRI	DTION	lass	ome	s pe alue	ture	X Mo	istur	e -	LL		١
Completion Depth: Date Boring Started: 2	atic	pth	4de	E E	due	ven	MIATERIAL DESCRI	FILON	2 8	netr	N N	Mols			25			
Completion Depth: Date Boring Started: 2	38	۵	້ວ	Sa	ίχ	008			OSO	Рв	E -	-		TREN				Ī
Completion Depth: Date Boring Started: 2						α.	Surface Elev.: ff			Han	S							
Topsoful and organics, stiff to very stiff gravel, and organics, stiff to very stiff ferom and black silty SAND, with gravel, medium dense. Limestone searns throughout. SM N=16		- 0 -	15 1	M				ack clayey				Ī						
Completion Depth: Date Boring started: 2/13/08 Sample Types: Date Boring started: 2/13/08 Sample Types: Date Boring started: 2/13/08 Sample Types: Date Boring started: 2/13/08 Sample Types: Date Boring Started: 2/13/08 Sample Types: Sample Ty		-	7777	XII	1	8	L TOPSOIL.	7				23	9	>				1
Completion Depth: Date Boring Started: 2 18 Brown silty SAND, with gravel, medium dense. 3 20 Limestone seams throughout. End of boring at 8 feet. No groundwater observed to be collected. SM 8/8/10 8/				Θ			gravel, and organics, stiff to v	ery stiff	CL		,,,,		N					
dense. Limestone seams throughout. A 24 End of boring at 8 feet. No groundwater observed to be collected. SM 8/8/10 N=18 8 X T/7/8 N=15 8 X Completion Depth: Date Boring Started: Date Boring Started: Drillling Company: Groundbreaking Exploration Spirit-Spoon Groundbreaking Exploration Spirit-Spirit-Spoon Groundbreaking Exploration Spirit-Spirit-Spirit-Spirit-Spirit-Spirit-Spirit-Spirit-Spirit-Spir	ļ			XII	2	18			1			5	×	ø				
Completion Depth: Date Boring Started: Drilling Company: Completion Depth: Completion Depth: Date Boring Started: Drilling Company: Completion Depth: Completion Depth: Date Boring Started: Drilling Company: Completion Depth: Completion Depth: Date Boring Started: Drilling Company: Completion Depth: Date Boring Started: Drilling Company: Completion Depth: Date Boring Started: Drilling Company: Completion Depth: Date Boring Started: Drilling Company: Completion Depth: Date Boring Started: Drilling Company: Completion Depth: Date Boring Started: Drilling Company: Completion Depth: Date Boring Started: Drilling Company: Completion Depth: Date Boring Started: Drilling Company: Completion Depth: Date Boring Started: Drilling Company: Completion Depth: Date Boring Started: Drilling Company: Drilling Compan							dense.	.,			14-10							
Completion Depth: Date Borling Started: Drilling Company: A 24 End of borling at 8 feet. No groundwater observed to be collected. Sample Types: Auger Cutting Spiit-Spoon Groundbreaking Exploration Groundbreaking Exploration Groundbreaking Exploration Groundbreaking Exploration SM N=18 7/7/8 8 × 8 8 × 8 Remarks: Remarks: Remarks: Remarks: Auger Cutting Spiit-Spoon Shelby Tube Hand Auger H	ļ	- 5 -			3	20	Limestone seams throughout		01.4			4	 		 	+		
Completion Depth: Date Boring Started: Drilling Company: Send of boring at 8 feet. No groundwater observed to be collected. Sample Types: Auger Cutting Split-Spoon Split-Sp				М.					SM		N=18						•	
Completion Depth: Date Boring Started: 2/13/08 Bind of boring at 8 feet. No groundwater observed to be collected. No groundwater observed to be collected. No groundwater observed to be collected. No groundwater observed to be collected. No groundwater observed to be collected. No groundwater observed to be collected. No groundwater observed to be collected. No groundwater observed to be collected. No groundwater observed to be collected. No groundwater observed to be collected. No groundwater observed to be collected. No groundwater observed to be collected. No groundwater observed to be collected. No groundwater observed to be collected. No groundwater observed to be collected. No groundwater observed to be collected. No groundwater observed to be collected. No groundwater observed to be collected. No groundwater observed to be collected. No groundwater observed to be collected.				M	4	24						8	X	9		.		
Completion Depth: Date Boring Started: Drilling Company: No groundwater observed to be collected. Sample Types: Auger Cutting Spik-Spoon Park Core Hand Auger Groundbreaking Exploration Groundbreaking Exploration Spik-Spoon Park Core				Δ							N=15							
Completion Depth: Date Boring Started: Drilling Company: Groundbreaking Exploration							End of boring at 8 feet. No groundwater observed to	be collected.										
Date Boring Started: 2/13/08 Auger Cutting Shelby Tube Drilling Company: Groundbreaking Exploration Page Corp.																		
Date Boring Started: 2/13/08 Auger Cutting Shelby Tube Drilling Company: Groundbreaking Exploration Page Corp.																		
Date Boring Started: 2/13/08 Auger Cutting Shelby Tube Drilling Company: Groundbreaking Exploration Page Corp.																		
Date Boring Started: 2/13/08 Auger Cutting Shelby Tube Drilling Company: Groundbreaking Exploration Page Corp.						,	E E											
Date Boring Started: 2/13/08 Auger Cutting Shelby Tube Drilling Company: Groundbreaking Exploration Page Corp.									1									
Date Boring Started: 2/13/08 Auger Cutting Shelby Tube Drilling Company: Groundbreaking Exploration Page Corp.																		
Date Boring Started: 2/13/08 Auger Cutting Shelby Tube Drilling Company: Groundbreaking Exploration Page Corp.																		
Date Boring Started: 2/13/08 Auger Cutting Shelby Tube Drilling Company: Groundbreaking Exploration Page Corp.																		
Date Boring Started: 2/13/08 Auger Cutting Shelby Tube Drilling Company: Groundbreaking Exploration Page Corp.																		
Date Boring Started: 2/13/08 Auger Cutting Shelby Tube Drilling Company: Groundbreaking Exploration Page Corp.			ļ								ļ					ĺ		
Date Boring Started: 2/13/08 Auger Cutting Shelby Tube Drilling Company: Groundbreaking Exploration Page Corp.										1							:	
Date Boring Started: 2/13/08 Auger Cutting Shelby Tube Drilling Company: Groundbreaking Exploration Page Corp.				ľ								8	1 [
Date Boring Started: 2/13/08 Auger Cutting Shelby Tube Drilling Company: Groundbreaking Exploration Page Corp.																1		
Date Boring Started: 2/13/08 Auger Cutting Shelby Tube Drilling Company: Groundbreaking Exploration Page Corp.						Ì				1		-						
Date Boring Started: 2/13/08 Auger Cutting Shelby Tube Drilling Company: Groundbreaking Exploration Page Corp.																		
Date Boring Started: 2/13/08 Auger Cutting Shelby Tube Drilling Company: Groundbreaking Exploration Page Corp.																		
Date Boring Started: 2/13/08 Auger Cutting Shelby Tube Drilling Company: Groundbreaking Exploration Page Corp.						-												
Date Boring Started: 2/13/08 Auger Cutting Shelby Tube Drilling Company: Groundbreaking Exploration Page Corp.			1															
Date Boring Started: 2/13/08 Auger Cutting Shelby Tube Drilling Company: Groundbreaking Exploration Page Corp.																		
Date Boring Started: 2/13/08 Auger Cutting Shelby Tube Drilling Company: Groundbreaking Exploration Page Corp.	1																	,
Date Boring Started: 2/13/08 Auger Cutting Shelby Tube Drilling Company: Groundbreaking Exploration Page Corp.									}									
Date Boring Started: 2/13/08 Auger Cutting Shelby Tube Drilling Company: Groundbreaking Exploration Page Corp.																		
Date Boring Started: 2/13/08 Auger Cutting Shelby Tube Drilling Company: Groundbreaking Exploration Page Corp.																		
Date Boring Started: 2/13/08 Auger Cutting Shelby Tube Drilling Company: Groundbreaking Exploration Page Corp.																		
Date Boring Started: 2/13/08 Auger Cutting Shelby Tube Drilling Company: Groundbreaking Exploration Page Corp.																		
Date Boring Started: 2/13/08 Auger Cutting Shelby Tube Split-Spoon Drilling Company: Groundbreaking Exploration Page Corp.	Comr	letio	n Dept	h:		8.0	ft Sample	Types:				Ren	narks:				,	
Drilling Company: Groundbreaking Exploration Split-Spoon Back Corp					:		n.o.o		s	helb	/ Tube							
Drilling Company: Groundbreaking Exploration Book Corp.						_	M sali		_		1							
				y :			bundbreaking Exploration		ســـ									

PSI Joi Project Locatio	n:	Ca Ea Ca	ıry P ıst o ıry, l	Fax 6006 ark [c: 84 District y Grov s	ne: 847-931-7110 7-931-7125 Trail ve High School	Drilling Meth Sampling Me Hammer Typ Drill Rig Typ Backfill Meti	ethod: e: e:	SS Auto CM Aug	5" Hollow ornatic E-D50 per Cutting			Ā	During D At Comp After 24 I	etion -lours	ft ft ft
Elevation, (feet)	Dopth, (feet)	Graphic Log	Sample Type	Sample No.	Recovery (inches)	MATERIAL DESCRI	PTION	USCS Classification	Hand Penetrometer Qp (tsf)	SPT Blows per 6-Inch N-values	Moisture, %	N ir	EST DA' blows/ ture 25 ENGTH	TA ft⊚ Z PL LL tsf Qp	Addition. Remark	
	- 0			1 2 3 4	18 5 14 16 8.C	Surface Elev.: ft Approximately 18 inches of b TOPSOIL. Brown and black silty CLAY, and gravel, hard. Limestone seam at 3 1/2 feet Brown silty SAND, with grave Limestone seam at approxim feet. End of boring at 8 feet. No groundwater observed to	trace sand	CL	H	4/4/5 N=9 7/35/50 N=85 8/15/16 N=31 9/11/13 N=24	27 18 9 7	o	×		Pushed Roo Fragments	k
Date Drill	Boriong Conged B	ng Sta ompa	arte		2/1	oundbreaking Exploration	ger Cutting it-Spoon ck Core	_		Tube Auger						

Professional Service Industries, Inc. 665 Tollgate Road, Unit H Elgin, Illinois 60123 Telephone: 847-931-7110

			9	Fa	ерпс x: 84	one: 847-931-7110 17-931-7125										Sheet 1 o	f ·
SI Job	No.:			5006			Drilling Met			5" Hollow	/ Ster	n Auge	r			LEVELS	
roject		Ca	ry F	ark i	Distric	t Trail	Sampling M Hammer Ty			i tomatic					ing Drilli		1
ocatio.	n:			t Car Illinoi		ve High School	Drill Rig Ty			лЕ-D50					Completi		
lient:				-Hor			Backfill Met			ger Cuttin	gs			¥ Afte	r 24 Ho	urs	
Elevation, (feet)	O Depth, (feet)	Graphic Log	Sample Type	Sample No.	Recovery (inches)	MATERIAL DESCR Surface Elev.: ft		USCS Classification	Hand Penetrometer Qp (tsf)	SPT Blows per 6-inch N-values	Moisture, %	× M	TEST N in bl	PENETF DATA ows/ft © 25 GTH, tsf #20	PL LL 50	Additiona Remarks	
			MI	1	24	Approximately 8 inches of bl brown clayey TOPSOIL.	/			2/2/3 N=5	18	e	×				
			\mathbb{H}			Brown silty CLAY, trace sand soft.	d and gravel,	CL									
			X	2	12	1" silt seam at 1 1/2 feet.			1.5	2/4/6 N=10	28	9	*	×			
	- 5 -	,,,,,,	XII	3	24	Brown fine SAND, trace clay dense.	, medium			4/6/8 N=14	12	$ \rangle$) —				
			M	,	24			SP	2.5	4/4/3	27			×*			
	· -		\mathbb{N}	4	Z**	Brown silty CLAY, trace san	d and gravel.	CL		N=7							
						End of boring at 8 feet. No groundwater observed to	be collected.							1			
		,															
											-						
	ļ						•										
				ĺ							Ì	ļ					
	<u></u>	<u>_</u>		_		g 0	a Tunco:			1	Ren	narks:	l			1	
Comp Date I				:	8.0 2/1:		e Types: ger Cutting	= 0	helb	Tube	1761	.c.n.a.					
						Ment	jer Cutting it-Spoon			Auger							
Drillin	g Co		y:		Gro TB	unanteskina Exploisiio	k Core										

Professional Service Industries, Inc. 665 Tollgate Road, Unit H Elgin, Illinois 60123 Telephone: 847-931-7110

	·					one: 847-931-7110 17-931-7125								Sheet 1	of
SI Jol	No.	87	5-85	<u>га.</u> 5006	A. U4	11 301-1120	Drilling Me	thod:	2.2	25" Hollow	/ Ster	n Auger		TER LEVEL	
roject		Ca	ry F	ark!	Distric	t Trail	Sampling !						□ During	Drilling	
ocatio						ve High School	Hammer Ty			utomatic ME-D50			At Cor	mpletion	
المساد				Illinoi /-Hor			Drill Rig Ty Backfill Me			vi⊑-Dou Jger Cuttin	gs		▼ After 2		
lient:		Kir	niey	7-1101	n .					3		STANDARD	PENETRAT	пом	
Elevation, (feet)	O Depth, (feet)	Graphic Log	Sample Type	Sample No.	Recovery (inches)	MATERIAL DESCF Surface Elev.: ft Brown and black silty CLAY		USGS Classification	Hand Penetrometer Qp (tsf)	SPT Blows per 6-inch N-values	Molsture, %	N in b X Moistu STRE	ST DATA clows/ft © re	- sc Rema	
			X	1	20	gravel, and organics, stiff.		CL		4/4/4 N=8	18				
			X	2	14	Brown and black silty CLAY	, trace sand	_		3/4/5 N=9	13	*			
	- 5 -		\mathbb{N}	3	24	with gravel, very stiff to har	d.	Cr		4/5/9 N=14	22	-	*	LL = 25 PL = 11	
				4	12	Trace oxidation staining at 4 feet. Brown SAND and gravel, m		SP		19/17/9	7	×			
			M	7	'້	End of boring at 8 feet.		-		N=26			Ċ		,
						No groundwater observed t	o be collected.								
İ															
						,									
Comp				<u> </u>	8.0	2/00	le Types:				Ren	narks:			
Date I Drillin				·•	Gro	oundbreaking Exploration Sp	ger Cutting dit-Spoon	_		y Tube Auger					
Logge	d By	•			ТВ	t approximate boundaries. Th	ock Core	. h=	de-						

Professional Service Industries, Inc. 665 Tollgate Road, Unit H Elgin, Illinois 60123 Telephone: 847-931-7110

LOG OF BORING B-15

Sheet 1 of 1

	1.		9	I el	epno v 84	ne: 847-931-7110 :7-931-7125								Sheet 1 c	
SI Job	No.:	875	5-85	1 <u>2</u> 2	<u> </u>	77 001 1120	Drilling Meth			25" Hollow	Ster	n Auger		ER LEVELS	
roject	:	Ca			District		Sampling M Hammer Typ			3 utomatic			又 During [ft
ocatio.	n:			f Car Illinol		ve High School	Drill Rig Typ			ME-D50			At Comp		ft
lient:				/-Hor			Backfill Met			iger Cuttin	gs		▼ After 24	Hours	ft
		131					<u> </u>	USCS Classification	Hand Penetrometer Op (tsf)	Inch		TES	PENETRATIC FDATA ows/ft ©	ИС	
Elevation, (feet)	eet)	50	Sample Type	o S	Recovery (inches)			siffica	eter	SPT Blows per 6-inch N-values	%	× Moistur	[2] Di	Addition	al
ou,	Depth, (feet)	Graphic Log	T ale	Sample No.	ıy (ii	MATERIAL DESCR	IPTION	Class	rom	vs p	Moisture,	1 WOISTER	₽ LL. 25	50 Remark	
vati	epti	rap	ашь	am	ove			SCS	ene	Blov N.	Mo				
田田		٥	S	0,	Rec			<u>s</u>	P D	SPT		STREN	GTH, tsf ₩ Qp		
	- 0 -					Surface Elev.: ft		ļ	工		<u> </u>	0	2.0	4.0	
			M	1	12	Black and brown silty CLAY gravel, and organics, very silts.	, trace sand, liff.	CL		7/11/12	26		> ×		
			1	•		Seam of coarse gravel at ap		-		N=23		/			
Ĺ			M	2	4	\feet.	- 1	CL		17/10/7	6	× ø			`
Ì			M	_		Brown clayey SAND, with godense.	ravel, medium	02		N=17		\			
	- 5 -			3	18	Black, brown, and gray silty sand and gravel.		CL		5/7/13 N=20	16	* >			
				4	20	Brown silty CLAY, trace sar very stiff.	id and gravel,	CL		8/6/8 N=14	20	×			
		<i>VIII</i>				End of boring at 8 feet. No groundwater observed to	o be collected.								
				:											
											Par	marke:			
		n Dep 19 Sta			8.0 2/1	3/08 A u	ile Types: iger Cutting			y Tube	I.G	marks:			
Logg	ad R	ompar y:			TB	oundbreaking Exploration	lit-Spoon ock Core			Auger					

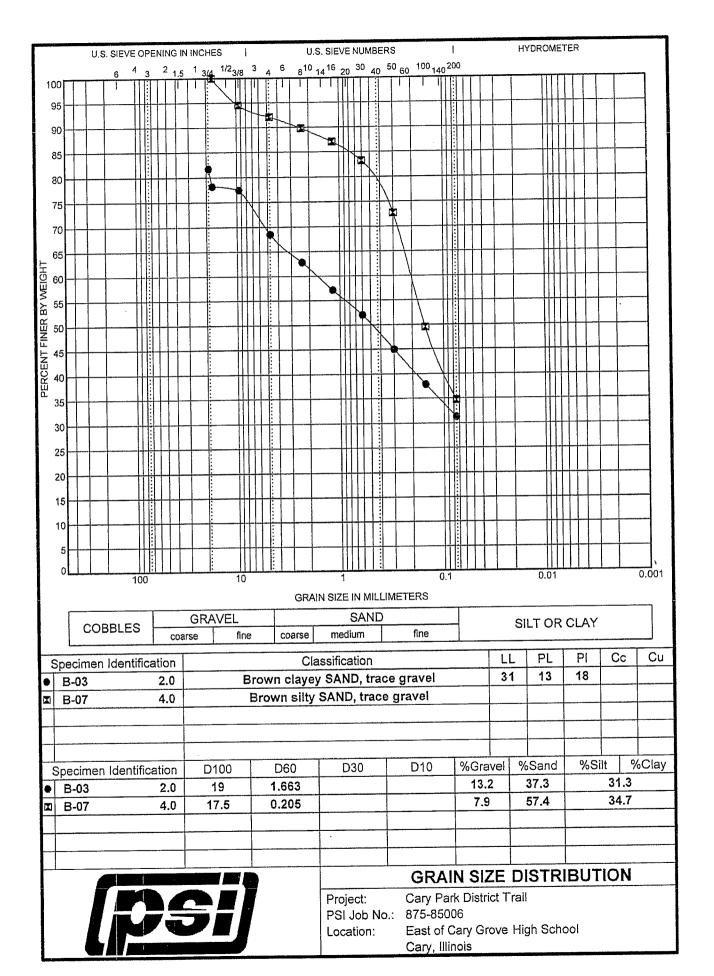
Telephone: 847-931-7110								Sheet 1 of 1
Fax: 847-931-7125 PSI Job No.: 875-85006 Project: Cary Park District Trail Location: East of Cary Grove High School Cary, Illinois Client: Kimley-Horn	Drilling Meth Sampling Me Hammer Typ Drill Rig Typ Backfill Meth	ethod: e: e:	SS Aut CM Au	5" Hollow tomatic 1E-D50 ger Cutting			☑ During Dril ☑ At Comple ☑ After 24 H	tion ft ours ft
Elevation, (feet) Depth, (feet) Graphic Log Sample Type Sample No. Recovery (Inches) AM AM AM AM AM AM AM AM AM AM AM AM AM	IPTION	USCS Classification	Hand Penetrometer Op (tsf)	SPT Blows per 6-inch N-values	Moisture, %	TES N in b X Moistur STREM	25 LL 5 	Additional Remarks
Surface Elev.: ft Approximately 6 inches of A FILL: Approximately 12 inch GRANULAR SUBBASE. Black and gray silty CLAY we trace sand and organics, ve Brown silty CLAY, trace sand stiff to very stiff. Brown clayey SAND, trace medium dense. End of boring at 8 feet. No groundwater observed to	es of with gravel, ry stiff. d and gravel, gravel,	CL CL SC	1.5	13/7/11 N=18 5/7/9 N=16 4/5/6 N=11 46/8/16 N=24	12 20 19 15	× © ×	2.0 4.1	LL = 24 PL = 14 Pushed rock fragment
Date Boring Started: 2/13/08 An Arrange Started: Started Star	uger Cutting olit-Spoon ock Core	9	Hand	y Tube Auger				

Professional Service Industries, Inc. 665 Tollgate Road, Unit H Elgin, Illinois 60123 Telephone: 847-931-7110 Fax: 847-931-7125

LOG OF BORING B-17

Sheet 1 of 1

	ı			Fax	c: 84	7-931-7125									Sileer i Oi	\dashv
PSI Job No.: 875-85006 Drilling Meth					hod:						_					
Project:	oject: Cary Park District Trail					Sampling Method: SS				∑ During Drilling ft			ft			
Location	on: East of Cary Grove High School					Hammer Type: Automatic					¥ At C	Completi	ion	ft		
	Cary, Illinois			Drill Rig Type: CME-D50					r 24 Ho		ft					
Client:				-Hor			Backfill Met	hod:		iger Cuttin	gs				uis	
Elevation, (feet)	Depth, (feet)	Graphic Log	Sample Type	Sample No.	Recovery (inches)	MATERIAL DESCR		USCS Classification	Hand Penetrometer Qp (tsf)	SPT Blows per 6-inch N-values	Moisture, %	N in b	T DATA lows/ft ©	PL LL 50	Additional Remarks	
	-		M	1	20	Brown silty CLAY with organ sand and gravel, stiff	nics, trace	CL		6/5/7 N=12	16	ø×				
F	_		$\langle $	2	24	Brown and black silty CLAY and gravel, stiff	, trace sand	CL		6/5/6 N=11	4	×	*		LL = 26 PL = 13	
Ī	5 -		\mathbb{N}	3	18	Brown and black silty CLAY and gravel trace organics, s	, with sand tiff	CL		6/7/9 N=16	12	 				
_			\mathbb{N}	4	24	Light brown silty CLAY, with trace oxidization staining, ve	sand, gravel,			9/12/11 N=23	14	× \	9			
						No groundwater observed to										
Comple	etio	n Dept	h:	<u></u>	8.0	, -	le Types:				Ren	narks:				
Date B	orin	g Star	ted	:		Sp	ger Cutting lit-Spoon			y Tube Auger						
Delling Company (MOUDDDDESKING EXDIDISIONAL					ck Core											



MANUEL CHASSIS WALLER

PSI - Omaha, NE INDITION AATERIAL DESCRIPTION ON STANDARD PENETRATION TEST DATA No history AND STANDARD PENETRATION TEST DATA No history AND STANDARD PENETRATION TEST DATA No history AND STANDARD PENETRATION TEST DATA No history AND STANDARD PENETRATION TEST DATA No history AND STANDARD PENETRATION TEST DATA No history AND STANDARD PENETRATION TEST DATA No history AND STANDARD PENETRATION TEST DATA No history AND STANDARD PENETRATION TO HISTORY No history AND STANDARD PENETRATION TO HISTORY No history AND STANDARD PENETRATION TO HISTORY No history AND STANDARD PENETRATION TO HISTORY No history AND STANDARD PENETRATION TO HISTORY No history AND STANDARD PENETRATION TO HISTORY No history AND STANDARD PENETRATION TO HISTORY No history AND STANDARD PENETRATION TO HISTORY No history AND STANDARD PENETRATION TO HISTORY No history AND STANDARD PENETRATION TO HISTORY No history AND STANDARD PENETRATION TO HISTORY No history AND STANDARD PENETRATION TO HISTORY TO HISTORY TO HISTORY TO HIS


The "W" Value

According to ASTM D-1586, an "N" value is the number of strikes it takes a 140 pound hammer free falling 30 inches to drive a 2 inch split spoon into the ground 12 inches. The "N" value is really 3 sets of readings consisting of the number of strikes to advance the split spoon 6 inches. The actual "N" value is the last 2 sets of strike numbers added together. "N" values have been correlated over the years with many physical properties of soil. These correlations include relationships to density and shear strength.

The "N" value is the result of a test called the Standard Penetration Test or SPT. This test began in the U.S. in the 1930's with a variety of means to drive a variety of samplers into the ground to obtain sample of soil below the surface. As time progressed, the process evolved into the test defined above.

Originally the striking energy was supplied by a free falling weight that was lifted to the drop height by a powered capstan or cathead. Recently, the process has been automated to have a mechanical/hydraulic means to supply the free falling striking energy. This automation of supplying the driving energy has resulted in greater efficiencies and higher average energies. To use the correlations between "N" values and physical properties of soil that have been developed over the years a "standard" efficiency of 60% has been designated as the average of historical manual hammer procedures. Therefore, hammers of greater energy efficiency can be correlated to the same historical database.

PSI continues to use the "N" as one of the many tools in the geotechnical investigation "bag" to provide geotechnical design information to our clients. When used in conjunction with other field testing and laboratory testing, the "N" value continues to serve our industry with a valued insight into the in-place density and strength of subsurface soils.



One Company, One Call
Providing Information to Build on

www.psiusa.com



TRAFFIC CONTROL PLAN

Effective: September 30, 1985 Revised: January 1, 2007

Traffic Control shall be according to the applicable sections of the Standard Specifications, the Supplemental Specifications, the "Illinois Manual on Uniform Traffic Control Devices for Streets and Highways", any special details and Highway Standards contained in the plans, and the Special Provisions contained herein.

Special attention is called to Article 107.09 of the Standard Specifications and the following Highway Standards, Details, Quality Standard for Work Zone Traffic Control Devices, Recurring Special Provisions and Special Provisions contained herein, relating to traffic control.

The Contractor shall contact the District One Bureau of Traffic at least 72 hours in advance of beginning work.

STANDARDS:

701006-03 OFF-RD OPERATIONS, 2L, 2W, 15' (4.5M) TO 24" (600 MM) FROM PAVEMENT EDGE.

DETAILS: N/A

SPECIAL PROVISIONS: N/A

USE OF RAP (DIST 1)

Effective: January 1, 2007 Revised: July 1, 2009

In Article 1030.02(g) of the Standard Specifications, delete the last sentence of the first paragraph in (Note 2).

Revise Section 1031 of the Standard Specifications to read:

"SECTION 1031. RECLAIMED ASPHALT PAVEMENT

1031.01 Description. Reclaimed asphalt pavement (RAP) results from the cold milling or crushing of an existing hot-mix asphalt (HMA) pavement. The Contractor shall supply written documentation that the RAP originated from routes or airfields under federal, state, or local agency jurisdiction. The contractor can also request that a processed pile be tested by the Department to determine the aggregate quality as described in Article 1031.04, herein.

1031.02 Stockpiles. The Contractor shall construct individual, sealed RAP stockpiles meeting one of the following definitions. No additional RAP shall be added to the pile after the pile has been sealed. Stockpiles shall be sufficiently separated to prevent intermingling at the base. Stockpiles shall be identified by signs indicating the type and size as listed below (i.e. "Homogenous Surface").

Prior to milling or removal of an HMA pavement, the Contractor may request the District to provide verification of the existing mix composition to clarify appropriate stockpile.

- (a) Homogeneous. Homogeneous RAP stockpiles shall consist of RAP from Class I, Superpave (High ESAL), HMA (High ESAL), or equivalent mixtures and represent: 1) the same aggregate quality, but shall be at least C quality; 2) the same type of crushed aggregate (either crushed natural aggregate, ACBF slag, or steel slag); 3) similar gradation; and 4) similar asphalt binder content. If approved by the Engineer, combined single pass surface/binder millings may be considered "homogenous" with a quality rating dictated by the lowest coarse aggregate quality present in the mixture.
- (b) Conglomerate 5/8. Conglomerate 5/8 RAP stockpiles shall consist of RAP from Class I, Superpave (High ESAL), HMA (High ESAL), or equivalent mixtures. The coarse aggregate in this RAP shall be crushed aggregate and may represent more than one aggregate type and/or quality but shall be at least C quality. This RAP may have an inconsistent gradation and/or asphalt binder content prior to processing. All conglomerate 5/8 RAP shall be processed prior to testing by crushing to where all RAP shall pass the 5/8 in. (16 mm) or smaller screen.
- (c) Conglomerate 3/8. Conglomerate 3/8 RAP stockpiles shall consist of RAP from Class I, Superpave (High ESAL), HMA (High ESAL), or equivalent mixtures. The coarse aggregate in this RAP shall be crushed aggregate and may represent more than one aggregate type and/or quality but shall be at least B quality. This RAP may have an inconsistent gradation and/or asphalt binder content prior to processing. All

conglomerate 3/8 RAP shall be processed prior to testing by crushing to where all RAP shall pass the 3/8 in (9.5 mm) or smaller screen.

- (d) Conglomerate Variable Size. Conglomerate variable size RAP shall consist of RAP from Class I, Superpave (High ESAL), HMA (High ESAL), or equivalent mixtures. The coarse aggregate in this RAP shall be crushed aggregate and may represent more than one aggregate type and/or quality but shall be at least B quality. This RAP may have an inconsistent gradation and/or asphalt binder content prior to processing. All conglomerate variable size RAP shall be processed prior to testing by crushing and screening to where all RAP is separated into various sizes. All the conglomerate variable size RAP shall pass the 3/4 in. (19 mm) screen and shall be a minimum of two sizes.
- (e) Conglomerate "D" Quality (DQ). Conglomerate DQ RAP stockpiles shall consist of RAP from Class I, Superpave (High or Low ESAL), HMA (High or Low Esal), or equivalent mixtures. The coarse aggregate in this RAP may be crushed or round but shall be at least D quality. This RAP may have an in consistent gradation and/or asphalt binder content.
- (f) Non-Quality. RAP stockpiles that do not meet the requirements of the stockpile categories listed above shall be classified as "Non-Quality".

RAP containing contaminants, such as earth, brick, sand, concrete, sheet asphalt, bituminous surface treatment (i.e. chip seal), pavement fabric, joint sealants, etc., will be unacceptable unless the contaminants are removed to the satisfaction of the Engineer. Sheet asphalt shall be stockpiled separately.

1031.03 Testing. When used in HMA, the RAP shall be sampled and tested either during or after stockpiling.

For testing during stockpiling, washed extraction samples shall be run at the minimum frequency of one sample per 500 tons (450 metric tons) for the first 2000 tons (1800 metric tons) and one sample per 2000 tons (1800 metric tons) thereafter. A minimum of five tests shall be required for stockpiles less than 4000 tons (3600 metric tons).

For testing after stockpiling, the Contractor shall submit a plan for approval to the District proposing a satisfactory method of sampling and testing the RAP pile either in-situ or by restockpiling. The sampling plan shall meet the minimum frequency required above and detail the procedure used to obtain representative samples throughout the pile for testing.

Before extraction, each field sample shall be split to obtain two samples of test sample size. One of the two test samples from the final split shall be labeled and stored for Department use. The Contractor shall extract the other test sample according to Department procedure. The Engineer reserves the right to test any sample (split or Department-taken) to verify Contractor test results.

(a) Testing Conglomerate 3/8 and Conglomerate Variable Size. In addition to the requirements above, conglomerate 3/8 and variable size RAP shall be tested for

maximum theoretical specific gravity (G_{mm}) at a frequency of one sample per 500 tons (450 metric tons) for the first 2000 tons (1800 metric tons) and one sample per 2000 tons (1800 metric tons) thereafter. A minimum of five tests shall be required for stockpiles less than 4000 tons (3600 metric tons).

(b) Evaluation of Test Results. All of the extraction results shall be compiled and averaged for asphalt binder content and gradation and, when applicable G_{mm}. Individual extraction test results, when compared to the averages, will be accepted if within the tolerances listed below.

Parameter	Homogeneous/ Conglomerate	Conglomerate "D" Quality
1 in. (25 mm)		± 5 %
3/4 in. (19mm)		
1/2 in. (12.5mm)	±8%	± 15 %
No. 4 (4.75 mm)	±6%	± 13 %
No. 8 (2.36 mm)	±5 %	
No. 16 (1.18 mm)		± 15 %
No. 30 (600 μm)	± 5. %	
No. 200 (75 μm)	± 2.0 %	± 4.0 %
Asphalt Binder	± 0.4 % ^{1/}	± 0.5 %
Gmm	±0.02 % 2/	
Gmm	±0.03 % ^{3/}	

- 1/ The tolerance for conglomerate 3/8 shall be \pm 0.3 %.
- 2/ Applies only to conglomerate 3/8. When variation of the G_{mm} exceeds the \pm 0.02 % tolerance, a new conglomerate 3/8 stockpile shall be created which will also require an additional mix design.
- 3/ Applies only to conglomerate variable size. When variation of the G_{mm} exceeds the $\pm\,0.03$ tolerance, a new conglomerate variable size stockpile shall be created which will also require an additional mix design.

If more than 20 percent of the individual sieves are out of the gradation tolerances, or if more than 20 percent of the asphalt binder content test results fall outside the appropriate tolerances, the RAP shall not be used in HMA unless the RAP representing the failing tests is removed from the stockpile. All test data and acceptance ranges shall be sent to the District for evaluation.

With the approval of the Engineer, the ignition oven may be substituted for extractions according to the Illinois Test Procedure, "Calibration of the Ignition Oven for the Purpose of Characterizing Reclaimed Asphalt Pavement (RAP)".

1031.04 Quality Designation of Aggregate in RAP. The quality of the RAP shall be set by the lowest quality of coarse aggregate in the RAP stockpile and are designated as follows.

- (a) RAP from Class I, Superpave (High ESAL), or HMA (High ESAL) surface mixtures are designated as containing Class B quality coarse aggregate.
- (b) RAP from Superpave (Low ESAL)/HMA (Low ESAL) IL-19.0L binder and IL-9.5L surface mixtures are designated as Class D quality coarse aggregate.
- (c) RAP from Class I, Superpave (High ESAL), or HMA (High ESAL) binder mixtures, bituminous base course mixtures, and bituminous base course widening mixtures are designated as containing Class C quality coarse aggregate.
- (d) RAP from bituminous stabilized subbase and BAM shoulders are designated as containing Class D quality coarse aggregate.

Aggregate Quality Testing of RAP:

The processed pile shall have a maximum tonnage of 5,000 tons (4500 metric tons). The pile shall be crushed and screened with 100 percent of the material passing the 3/4 in. (19mm) sieve. The pile shall be tested for AC content and gradation and shall conform to all requirements of Article 1031.03 Testing, herein. Once the uniformity of the gradation and AC content has been established, the Contractor shall obtain a representative sample with district oversight of the sampling. This sample shall be no less than 50 lbs (25 kg) and this sample shall be delivered to a Consultant Lab, prequalified by the Department for extraction testing according to Illinois Modified AASHTO T 164. After the AC has been extracted, the Consultant Lab shall submit the test results along with the recovered aggregate to the District Office. The cost for this testing shall be paid directly by the Contractor. The District will forward the sample to the BMPR Aggregate Lab for MicroDeval Testing, according to Illinois Modified AASHTO T 327. A maximum loss of 15.0 percent will be applied for all HMA applications.

1031.05 Use of RAP in HMA. The use of RAP in HMA shall be as follows.

- (a) Coarse Aggregate Size. The coarse aggregate in all RAP shall be equal to or less than the nominal maximum size requirement for the HMA mixture to be produced.
- (b) Use in HMA Surface Mixtures (High and Low ESAL). RAP stockpiles for use in HMA surface mixtures (High and Low ESAL) shall be either homogeneous or conglomerate 3/8 or variable size in which the coarse aggregate is Class B quality or better.
- (c) Use in HMA Binder Mixtures (High and Low ESAL), HMA Base Course, and HMA Base Course Widening. RAP stockpiles for use in HMA binder mixtures (High and Low ESAL), HMA base course, and HMA base course widening shall be homogeneous, conglomerate 5/8, or conglomerate 3/8, conglomerate variable size, in which the coarse aggregate is Class C quality or better.
- (d) Use in Shoulders and Subbase. RAP stockpiles for use in HMA shoulders and stabilized subbase (HMA) shall be homogeneous, conglomerate 5/8, conglomerate 3/8, conglomerate variable size, or conglomerate DQ.

(e) The use of RAP shall be a contractor's option when constructing HMA in all contracts. When the Contractor chooses the RAP option, the percentage of RAP shall not exceed the amounts indicated in the table for a given N Design.

Maximum Mixture RAP Percentage

Н	MA Mixtures 1/3/	Maximum % Rap		
Ndesign	Binder/Leveling Binder	Surface	Polymer Modified	
30	30/40 ^{2/}	30	10	
50	25/40 ^{2/4/}	15/25 ^{2/}	10 4/	
70	25/30 ^{2/}	10/20 ^{2/}	10	
90	10/15 ^{2/}	10/15 ^{2/}	10	
105	10/15 ^{2/}	10/15 ^{2/}	10	

- 1/ For HMA Shoulder and Stabilized Sub-Base (HMA) N-30, the amount of RAP shall not exceed 50% of the mixture.
- 2/ Value of Max % RAP If 3/8 Rap or conglomerate variable size RAP is utilized.
- When RAP exceeds 20% the AC shall be PG58 -22. However, when RAP exceeds 20% and is used in full depth HMA pavement the AC shall be PG58 -28.
- 4/ Polymerized Leveling Binder, IL-4.75 is 15 %

1031.06 HMA Mix Designs. At the Contractor's option, HMA mixtures may be constructed utilizing RAP material meeting the above detailed requirements.

RAP designs shall be submitted for volumetric verification. If additional RAP stockpiles are tested and found that no more than 20 percent of the results, as defined under "Testing" herein, are outside of the control tolerances set for the original RAP stockpile and HMA mix design, and meets all of the requirements herein, the additional RAP stockpiles may be used in the original mix design at the percent previously verified.

1031.07 HMA Production. The coarse aggregate in all RAP used shall be equal to or less than the nominal maximum size requirement for the HMA mixture being produced.

To remove or reduce agglomerated material, a scalping screen, crushing unit, or comparable sizing device approved by the Engineer shall be used in the RAP feed system to remove or reduce oversized material. If material passing the sizing device adversely affects the mix production or quality of the mix, the sizing device shall be set at a size specified by the Engineer.

If the RAP control tolerances or QC/QA test results require corrective action, the Contractor shall cease production of the mixture containing RAP and either switch to the virgin aggregate design or submit a new RAP design. When producing mixtures containing conglomerate 3/8 or conglomerate variable size RAP, a positive dust control system shall be utilized.

HMA plants utilizing RAP shall be capable of automatically recording and printing the following information.

(a) Drier Drum Plants

- (1) Date, month, year, and time to the nearest minute for each print.
- (2) HMA Mix number assigned by the Department
- (3) Accumulated weight of dry aggregate (combined or individual) in tons (metric tons) Accumulated weight of dry aggregate (combined or individual) in tons (metric tons) to the nearest 0.1 ton (0.1 metric ton)
- (4) Accumulated dry weight of RAP in tons (metric tons) to the nearest 0.1 ton (0.1 metric ton)
- (5) Accumulated mineral filler in revolutions, tons (metric tons), etc. to the nearest 0.1 unit.
- (6) Accumulated asphalt binder in gallons (liters), tons (metric tons), etc. to the nearest 0.1 unit.
- (7) Residual asphalt binder in the RAP material (per size) as a percent of the total mix to the nearest 0.1 unit.
- (8) Aggregate and RAP moisture compensators in percent as set on the control panel (Required when accumulated or individual aggregate and RAP are printed in wet condition).

(b) Batch Plants

- (1) Date, month, year, and time to the nearest minute for each print.
- (2) HMA mix number assigned by the Department.
- (3) Individual virgin aggregate hot bin batch weights to the nearest pound (kilogram)
- (4) Mineral filler weight to the nearest pound (kilogram).
- (5) Individual RAP Aggregate weight to the nearest pound (kilogram).
- (6) Virgin asphalt binder weight to the nearest pound (kilogram)
- (7) Residual asphalt binder of each RAP size material as a percent of the total mix to the nearest 0.1 percent.

The printouts shall be maintained in a file at the plant for a minimum of one year or as directed by the Engineer and shall be made available upon request. The printing system will be

inspected by the Engineer prior to production and verified at the beginning of each construction season thereafter.

1031.08 RAP in Aggregate Surface Course and Aggregate Shoulders. The use of RAP in aggregate surface course and aggregate shoulders shall be as follows.

- (a) Stockpiles and Testing. RAP stockpiles may be any of those listed in Article 1031.02, except "Other". The testing requirements of Article 1031.03 shall not apply.
- (b) Gradation. One hundred percent of the RAP material shall pass the 1 1/2 in. (37.5 mm) sieve. The RAP material shall be reasonably well graded from coarse to fine. RAP material that is gap-graded or single sized will not be accepted."

FINE AGGREGATE FOR HOT- MIX ASPHALT (HMA) (D-1)

Effective: May 1, 2007 Revised: May 1, 2009

Add the following to the gradation tables of Article 1003.01(c) of the Standard Specifications:

FINE AGGREGATE GRADATIONS						
C IN	Sieve Size and Percent Passing					
Grad No.	3/8	No. 4	No. 8	No. 16	No. 200	
FA 22	100	6/	6/	8±8	2±2	

FINE AGGREGATE GRADATIONS (metric)						
	Sieve Size and Percent Passing					
Grad No.	9.5 mm	4.75 mm	2.36 mm	1.16 mm	0.075 mm	
FA 22	100	6/	6/	8±8	2±2	

6/ For the fine aggregate gradations FA 22, the aggregate producer shall set the midpoint percent passing and a range of \pm 10% shall be applied. The midpoint shall not be changed without Department approval.

Revise Article 1003.03 (c) of the Standard Specifications to read:

"Gradation. The fine aggregate gradation for all HMA shall be FA1, FA 2, FA 20, FA 21 or FA 22. When Reclaimed Asphalt Pavement (RAP) is incorporated in the HMA design, the use of FA 21 Gradation will not be permitted.

COARSE AGGREGATE FOR HOT-MIX ASPHALT (HMA) (D-1)

Effective : March 16, 2009

Revise Article 1004.03 of the Standard Specifications to read:

1004.03 Coarse Aggregate for Hot-Mix Asphalt (HMA). The aggregate shall be according to Article 1004.01 and the following.

(a) Description. The coarse aggregate for HMA shall be according to the following table.

Use	Mixture	Aggregates Allowed
Class A	Seal or Cover	Gravel Crushed Gravel Crushed Stone Crushed Sandstone Crushed Slag (ACBF) Crushed Steel Slag Crushed Concrete
HMA All Other	Stabilized Subbase or Shoulders	Gravel Crushed Gravel Crushed Stone Crushed Sandstone Crushed Slag Crushed Concrete The coarse aggregate for stabilized subbase, if approved by the Engineer, may be produced by blending aggregates according to Article 1004.04(a).
	IL-25.0, IL-19.0, or IL-19.0L	Crushed Gravel Crushed Stone Crushed Sandstone Crushed Slag (ACBF)
HMA High ESAL Low ESAL	C Surface IL-12.5,IL-9.5, or IL-9.5L	Gravel (only when used in IL-9.5L) Crushed Gravel Crushed Stone Crushed Sandstone Crushed Slag (ACBF) Crushed Steel Slag (except when used as leveling binder)

Use	Mixture	Aggregates Allowed
HMA High ESAL	D Surface IL-12.5 or IL-9.5	Crushed Gravel Crushed Stone (other than Limestone) Crushed Sandstone Crushed Slag (ACBF) Crushed Steel Slag (except when used as leveling binder) Limestone may be used in Mixture D if blended by volume in the following coarse aggregate percentages: Up to 25% Limestone with at least 75% Dolomite. Up to 50% Limestone with at least 50% any aggregate listed for Mixture D except Dolomite. Up to 75% Limestone with at least 25% Crushed Slag (ACBF) or Crushed Sandstone.
HMA High ESAL	E Surface IL-12.5 or IL-9.5	Crushed Gravel Crushed Stone (other than Limestone and Dolomite) Crushed Sandstone No Limestone. Dolomite may be used in Mixture E if blended by volume in the following coarse aggregate percentages: Up to 75% Dolomite with at least 25% Crushed Sandstone, Crushed Slag (ACBF), or Crushed Steel Slag. When Crushed Slag (ACBF) or Crushed Steel Slag are used in the blend, the blend shall contain a minimum of 25% to a maximum of 75% of either Slag by volume. Up to 50% Dolomite with at least 50% of any aggregate listed for Mixture E. If required to meet design criteria, Crushed Gravel or Crushed Stone (other than Limestone or Dolomite) may be blended by volume in the following coarse aggregate percentages: Up to 75% Crushed Gravel or Crushed Stone (other than Limestone or Dolomite) with at least 25% Crushed Sandstone, Crushed Slag (ACBF), or Crushed Steel Slag. When Crushed Slag (ACBF) or Crushed Steel Slag are used in the blend, the blend shall contain a minimum of 25% to a maximum of 50% of either Slag by volume.

Use	Mixture	Aggregates Allowed
HMA High ESAL	F Surface	Crushed Sandstone
1.119.1.25.12	IL-9.5	No Limestone.
		Crushed Gravel, Crushed Concrete, or Crushed Dolomite may be used in Mixture F if blended by volume in the following coarse aggregate percentages: Up to 50% Crushed Gravel, Crushed Concrete or Crushed Dolomite with at least 50% Crushed Sandstone, Crushed Slag (ACBF), Crushed Steel Slag, or any Other Crushed Stone (to include Granite, Diabase, Rhyolite or Quartzite). When Crushed Slag (ACBF) or Crushed Steel Slag are used in the blend, the blend shall contain a minimum of 50% to a maximum of 75% of either Slag by volume.

- (b) Quality. For surface courses and binder courses when used as surface course, the coarse aggregate shall be Class B quality or better. For Class A (seal or cover coat), other binder courses, and surface course IL-9.5L (Low ESAL), the coarse aggregate shall be Class C quality or better. For All Other courses, the coarse aggregate shall be Class D quality or better.
- (c) Gradation. The coarse aggregate gradations shall be as listed in the following table.

Use	Size/Application	Gradation No.
Class A-1, 2, & 3	3/8 in. (10 mm) Seal	CA 16
Class A-1	1/2 in. (13 mm) Seal	CA 15
Class A-2 & 3	Cover	CA 14
HMA High ESAL	IL-25.0 IL-19.0 IL-12.5 IL-9.5	CA 7 ^{1/} or CA 8 ^{1/} CA 11 ^{1/} CA 16 and/or CA 13 CA 16
HMA Low ESAL	IL-19.0L IL-9.5L	CA 11 ^{1/} CA 16
HMA All Other	Stabilized Subbase or Shoulders	CA 6 ² /, CA 10, or CA 12

^{1/} CA 16 or CA 13 may be blended with the gradations listed.

^{2/} CA 6 will not be permitted in the top lift of shoulders.

TEMPERATURE CONTROL FOR CONCRETE PLACEMENT (DISTRICT ONE)

Effective: May 1, 2007

Delete the second and third sentences of the second paragraph of Article 1020.14(a) of the Standard Specifications.

STATUS OF UTILITIES TO BE ADJUSTED

Effective: January 30, 1987

Revised: July 1, 1994

Utility companies involved in this project have provided the following estimated dates:

Name of Utility

Type

Location

Estimated Dates for

Start and Completion

of Relocation or Adjustments

Village of Cary Water

Department

Fire Hydrant Crystal Lake Road and South Rawson

Bridge Road

05/01/10 to 06/01/10

The above represents the best information available to the Department and is included for the convenience of the bidder. The applicable portions of Articles 105.07 and 107.31 of the Standard Specifications shall apply.

Cary Bike Trail
Section Number: 06-P4001-00BR
Project Number: ARRA-00D1(710)
Job Number: P-91-046-07
Cary Park District, Village of Cary
McHenry County

WORK IN THE COM ED UTLITY AREA

<u>Description:</u> This provision applies to work and construction activity in the following portions of the trail alignment within the Com Ed Utility Easement as specified in the construction documents and details:

Area 1: Sta 50+00 to 52+40 (Alignment 6-Berm Corridor)

Area 2: Sta 200+00 to 202+24 (Alignment 8-Mink Trail Connection)

Work in this area is subject to the terms and conditions set forth in the Recreational Lease Agreement between Com Ed and the Cary Park District and located on the subsequent pages of this provision. Further, all earthwork in this area must be performed by a Com Ed preferred contractor. The general contractor must coordinate work in this area with Com Ed, the Com Ed contractor, IDOT, and the Cary Park District. Earthwork in this area shall be performed in accordance with applicable portions of Section 202 of the Standard Specifications.

Com Ed approved vendors are:

SET Environmental – 450 Sumac Road, Wheeling<IL 60090 Don Bihun (847) 825-8920

OR LFR, Inc. – 630 Tollgate Road, Suite D, Elgin, IL 60123 Wei-lin Feng

JOLIET-CRYSTAL LAKE R/W SECTION 6 & 7, TOWNSHIP 43 NORTH, RANGE 9 EAST, 3RD P.M. **PARCELS 2W-1, 3, 3W-1** MCHENRY COUNTY, ILLINOIS ALGONOUIN TOWNSHIP

File: SR#00573164

C.E.CO. REGION: NORTHERN

TAX ID: 20-06-100-008, 20-06-300-001, 20-07-100-004

RECREATIONAL LEASE

THIS RECREATIONAL LEASE (the "Lease") is made as of November 1, 2009, by and between, COMMONWEALTH EDISON COMPANY, an Illinois corporation (hereinafter referred to as "Landlord"), and CARY PARK DISTRICT, an Illinois unit of local government (hereinafter referred to as "Tenant").

Landlord, for and in consideration of the payment of Fees (as hereinafter defined) by Tenant, and of the covenants, conditions and agreements of Tenant hereinafter set forth, does hereby lease and demise to the Tenant (without warranty of title), and Tenant does hereby lease from Landlord, a portion of Landlord's property which is attached hereto as Exhibit "A" and made a part hereof (the "Leased Premises"), for the purposes specified in Section 2 below.

1. TERM.

The term of this Lease (the "Term") shall begin on November 1, 2009 (the "Commencement Date"), and shall terminate on October 31, 2029, unless sooner terminated as provided herein.

2. PURPOSE.

The Leased Premises shall be used by Tenant solely for the purposes of operating. repairing, and maintaining a 10-foot wide asphalt with a 2.5 foot gravel shoulders multiuse public recreational access trail crossing for the purpose of ingress and egress to and from Tenant's adjoining property as depicted in Exhibit A, in compliance with all Legal Requirements (as defined in the next sentence) and the terms and provisions of this Lease, and

for no other purposes (the "Permitted Use"). For purposes hereof, the term "Legal Requirements" shall mean all present and future laws, rules, orders, ordinances, regulations, statutes, requirements, codes, executive orders, court orders, rules of common law, and any judicial interpretations thereof, extraordinary as well as ordinary, of all governmental authorities, and all rules, regulations and government orders with respect thereto, and of any applicable fire rating bureau, or other body exercising similar functions, affecting the Leased Premises or the maintenance, use or occupation thereof, or any street, sidewalk or other property comprising a part thereof, regardless of whether imposed by their terms upon Landlord or Tenant, or the use and occupancy thereof by Tenant.

3. FEES.

- A. Fees. The parties acknowledge and agree that Tenant has paid to Landlord, as a review fee ("Review Fee"), a one-time payment in the amount of Fifteen Hundred and No/100 Dollars (\$1.500.00).
- B. <u>Fees</u>. For purposes of this Lease, the term "Fees" shall mean the Review Fee, together with all other amounts due and payable by Tenant to Landlord under this Lease.
- C. <u>Payment of Fees</u>. All Fees due and payable by Tenant under this Lease shall be paid to the following address:

Commonwealth Edison Company Real Estate Department & Facilities Three Lincoln Center-4th Floor Oakbrook Terrace, Illinois 60181 Attn: Manager of Leasing

or to such other place as Landlord may from time to time designate in writing. To the fullest extent permitted by law, all payments due from Tenant hereunder which are not paid when due shall bear interest at a rate equal to nine percent (9%) per annum from the date due until paid (the "Default Rate"). In addition to, and not in lieu of, the foregoing (and any other rights and remedies to which Landlord is entitled under this Lease), in the event that any payment due from Tenant hereunder is not paid within five (5) business days of the date that the same is due, then a late fee in the amount of five percent (5%) of the unpaid amount shall be due and payable by Tenant to Landlord. All Fees shall be paid by Tenant without notice or demand, and without any set-off, counterclaim, abatement or deduction whatsoever, in lawful money of the United States by bank check or wire transfer of immediately available funds. Tenant's obligations to pay Fees are independent of each and every covenant contained in this Lease.

E. <u>Net Lease</u>. Except as otherwise provided in this Lease, the Fees herein shall be absolutely net to Landlord, so that this Lease shall yield, net to Landlord, the Fees in each year during the Term of this Lease and any applicable Renewal Term, and that all costs,

expenses and obligations of every kind and nature whatsoever, relating to the Leased Premises which may arise or become due during the Term or any applicable Renewal Term of this Lease or any renewal or extension thereof, or as a result of Tenant's use or occupancy of the Leased Premises, shall be paid by Tenant, and Tenant agrees to indemnify, defend (with counsel acceptable to Landlord) and hold harmless Landlord from all such costs, expenses and obligations.

4. TAXES.

Tenant shall pay the following amounts as "Taxes" to Landlord in each case no later than thirty (30) days after Landlord's written demand therefore:(a) Tenant's proportionate share of the land component of all real estate taxes for each tax parcel of which the Leased Premises is a part for all periods falling within the Term or any applicable Renewal Term, which proportionate share shall be calculated as follows: (i) the total land component of each tax bill for each such real estate tax parcel which includes any portion of the Leased Premises, multiplied by (ii) a fraction, the numerator of which shall be the acreage of the portion of such tax parcel which falls within the Leased Premises, and the denominator of which shall be the total acreage of such tax parcel; plus

- (b) All real estate taxes and other assessments which are allocable to any improvements, structures or fixtures constructed, installed, or placed by Tenant at the Leased Premises for all periods falling within the Term or any applicable Renewal Term, plus
- (c) Any increase in the real estate taxes and other assessments payable with respect to the Leased Premises (or any tax parcel of which the Leased Premises is a part) which is allocable to this Lease, Tenant's use or occupancy of the Leased Premises, or any improvements, structures or fixtures constructed, installed or placed by Tenant at the Leased Premises (but without duplication of any amount payable pursuant to clause (b) above), for all periods falling within the Term or any applicable Renewal Term.

For purposes of this Lease, Taxes "for" or "with respect to" any particular period (or portion thereof) shall mean the Taxes which are payable during the calendar year in which any portion of such period falls, irrespective of the fact that such Taxes may have accrued with respect to a different period.

Tenant hereby covenants and agrees that Tenant shall, no later than the "Tax Exemption Date" (as hereinafter defined), at Tenant's sole cost and expense, execute and deliver all documents, instruments petitions and applications, and take all other actions which may be necessary and/or appropriate, in order to cause the Leased Premises to be exempted from the payment of real estate taxes, to the extent that it is possible, under applicable Legal Requirements (hereinafter defined), to cause the Leased Premises to be so exempted. In the

event that Tenant is successful in obtaining any such real estate tax exemption for the Leased Premises, then Tenant shall thereafter cause such real estate tax exemption to be continued for each tax year (or portion thereof) during which this Lease is in effect (and Tenant shall execute such documents, instruments, petitions and applications, and take such other actions which may be necessary and/or appropriate, to cause such property tax exemption to be so continued). In the event that Tenant is unsuccessful in obtaining or continuing any such real estate tax exemption with respect to the Leased Premises, then Tenant shall thereafter use commercially reasonable efforts to continue to seek such exemption (or continuance thereof, as applicable) and shall, from time to time if Landlord so requests, take such actions as may be necessary to apply for such exemption (or continuation). For purposes hereof, the term "Tax Exemption Date" shall mean the date that is the earlier of: (i) sixty (60) days after the date of this Lease, or (ii) the deadline for submitting a real estate tax exemption petition or application for the real estate taxes for the year in which this Lease is executed and delivered.

5. CONDITION.

Tenant has examined the Leased Premises and knows its condition. Tenant hereby accepts the condition of the Leased Premises in its **AS-IS**, **WHERE-IS CONDITION**, **WITH ALL FAULTS**. No representations as to the condition, repair or compliance with Legal Requirements thereof, and no agreements to make any alterations, repairs or improvements in or about the Leased Premises have been made by or on behalf of Landlord. By accepting possession of the Leased Premises, Tenant shall be conclusively presumed to have accepted the condition thereof and to have unconditionally waived any and all claims whatsoever related to the condition of the Leased Premises.

6. MAINTENANCE; SERVICES AND UTILITIES.

- A. Tenant agrees at its sole cost and expense, to keep and maintain the Leased Premises in a clean, neat, sanitary and sightly condition and repair, and commensurate with the conditions existing at the time this Lease is executed to Landlord's satisfaction at all times during the Term or applicable Renewal Term hereof. Without limiting the generality of the foregoing, Tenant shall (subject to the terms and provisions of this Lease) perform any and all necessary paving, grading, landscaping, cutting and mowing of grass and weeds (including all Canadian thistles and other noxious weeds and growths at the Leased Premises) and snow and ice removal, all at Tenant's sole cost and expense.
- B. Landlord shall not be responsible for furnishing or providing any services or utilities to the Leased Premises (or any costs or expenses associated therewith), but rather, Tenant shall be responsible, at Tenant's sole cost and expense, for providing all such services and utilities. Landlord has made no representation, warranty or covenant of any kind regarding the availability (or future availability) of any such utilities and services, and no failure to provide or interruption of any such services or utilities or services shall give rise to any right or remedy in favor of Tenant under this Lease.

C. Tenant assumes all of the responsibilities normally identified with the ownership of the Leased Premises, including, but not limited to, responsibility for the condition of the Leased Premises, such as the operation, repair, replacement, maintenance and management of the Leased Premises, including, without limitation, repairs to all buildings, structures, fixtures, equipment and other property thereat; provided, that (except as expressly set forth below) in no event shall Tenant maintain, repair, gain access to or in any way use or operate any of Landlord's transmission, distribution or communications improvements, fixtures, facilities, machinery, equipment and/or other property owned by Landlord which are located on, or within, the Leased Premises (collectively, "Landlord's Facilities").

7. SURRENDER OF LEASED PREMISES; RESTORATION.

Tenant agrees that upon termination of the Term or any applicable Renewal Term of this Lease, whether by expiration or otherwise, Tenant will peaceably quit and surrender the Leased Premises to Landlord, and will, at its sole cost and expense, remove all Tenant's personal property, fixtures, structures and improvements, and will restore and regrade the Leased Premises to substantially the same condition the Leased Premises were in on the date hereof (other than any improvements, installations and modifications made by Landlord). This Section shall survive the termination of the Lease.

8. COMPLIANCE WITH LAWS; WASTE; OTHER COVENANTS OF TENANT.

- A. <u>General</u>. Tenant, at its sole expense, shall comply, and cause the Leased Premises to comply, with all Legal Requirements, except as it relates solely to the Landlord's Facilities. In addition, Tenant covenants and agrees that it will not commit waste, loss or damage to the Leased Premises or any other property of Landlord.
- B. <u>Change in Law.</u> Tenant acknowledges that Landlord may incur costs as a result of the enactment of new Legal Requirements relating to the Leased Premises, and/or changes in Legal Requirements relating to the Leased Premises. Tenant agrees that any such costs incurred by Landlord for complying with such new or changed Legal Requirements and due in whole or in part to Tenant's use and/or occupancy of the Leased Premises shall be an expense recoverable by Landlord from Tenant. To the extent any such expense paid by Tenant is subsequently recovered by or reimbursed to Landlord through insurance or recovery from responsible third parties or other action, Tenant shall be entitled to a proportionate share (as reasonably determined by Landlord) of such recovery or reimbursement.
- C. <u>Notice of Violations</u>. Tenant shall immediately provide Landlord with written notice: (i) upon Tenant's obtaining knowledge of any potential or known violations of any Legal Requirements relating to the Leased Premises, and/or (ii) of Tenant's receipt of any

notice, correspondence, demand or communication of any nature from any governmental authority related to any alleged or actual violation of any Legal Requirements relating to the Leased Premises.

D. <u>Height and Other Limitations</u>. No vehicles, equipment or anything else (including, but not limited to, any equipment attached to vehicles or equipment such as antennas, and /or any trees, shrubs or other plants or vegetation planted or installed at the Leased Premises by Tenant) having a height which exceeds the maximum allowable height under OSHA's height standards in effect from time to time during the Term or any applicable Renewal Term, shall be driven, moved or transported on the Leased Premises without Landlord's prior written consent. Tenant shall not allow any activity which could result in a wire to ground electrical contact or damage to towers or poles; such as, flying kites, model airplanes, driving minibikes, go carts and snowmobiles. If Landlord so requests, Tenant will post signs prohibiting such activities.

9. <u>ALTERATIONS</u>.

- Generally. Tenant shall not make any alterations, installations, A. improvements, additions or other physical changes (collectively, the "Alterations") in or about the Leased Premises without Landlord's prior written consent in each instance, which consent may be granted or denied by Landlord in its sole and absolute discretion. Any Alterations shall be performed: (i) by Tenant, at Tenant's sole cost and expense (and Landlord shall have no duty or obligation with respect thereto), (ii) pursuant to plans and specifications approved in writing by Landlord (in Landlord's sole discretion), (iii) by contractors and subcontractors approved in writing by Landlord (in Landlord's sole discretion), (iv) in compliance with all Legal Requirements, and (v) in a good and workmanlike manner, free of all liens. Tenant shall, at Tenant's sole cost and expense, obtain any and all permits and approvals necessary for the performance of any Alterations. During the performance of any Alterations, Tenant shall carry, and shall cause its contractors and subcontractors to carry, such insurance as Landlord shall, in its sole discretion, direct. Neither Tenant nor any of Tenant's authorized agents shall, at any time prior to or during the Term or any applicable Renewal Term, directly or indirectly, employ, or permit the employment of, any contractor, mechanic or laborer in the Leased Premises, or permit any materials to be delivered to or used in the Leased Premises, whether in connection with any Alteration or otherwise, if, in Landlord's sole judgment, such employment, delivery or use will interfere or cause any conflict with other contractors, mechanics or laborers engaged in the construction, maintenance or operation of the Leased Premises (or any other property) by Landlord, Tenant or others, or the use and enjoyment of the Leased Premises by Landlord or other tenants or occupants of the Leased Premises. In the event of such interference or conflict, upon Landlord's request, Tenant shall cause all contractors, mechanics or laborers causing such interference or conflict to leave the Leased Premises immediately.
- B. <u>Paving, Filling and Planting</u>. Without limiting the generality of the terms and provisions of Section A above, Tenant acknowledges and confirms that any and all grading,

leveling and/or paving of the Leased Premises (or any portion thereof), and any and all planting, seeding and similar activities shall constitute "Alterations" for purposes of this Lease, and shall be subject to each and all of the terms and provisions relating thereto. In any event, any and all debris from any Alterations of Tenant shall be promptly removed from the Leased Premises by Tenant. In the event that, in connection with Tenant's Alterations, Tenant elects to fill any low spots on the Leased Premises, only clean fill (defined as not containing debris such as gravel, concrete, tree roots or brick) shall be used prior to the spreading of base fill underlying any paving. No paving or grading work (or similar work) of any kind will be undertaken within a ten (10) foot radius of any tower leg (or similar equipment, improvement or facility) of Landlord. Paving shall be well drained, firm and solid blacktop (or other substance approved in writing by Landlord), and shall be neat and clean in appearance. In addition, and not in lieu of the foregoing, any such grading, leveling, paving, filling and/or planting or seeding of the Leased Premises shall comply with the terms and provisions of Section 12 below. Tenant shall not cause or permit the existing ground grade on the Leased Premises to be increased or decreased in excess of eight inches (8") without Landlord's prior written consent.

- C. <u>Drainage</u>. Tenant covenants and agrees that no Alterations made by Tenant pursuant to this Lease shall cause any surface water drainage problems for Landlord or any adjoining landowners. In the event that any such water drainage problems are caused by Tenant's Alterations, Tenant shall correct such problems immediately at Tenant's sole cost and expense.
- D. Fencing. Tenant covenants and agrees that, in the event that Tenant installs (or is required (by Landlord or otherwise) to install) any fencing and/or gates in connection with Tenant's Alterations at the Leased Premises (or its use or occupancy of the Leased Premises), Tenant shall install, maintain and operate such fences and/or gates in strict compliance with any and all fencing and locking rules, regulations and guidelines which Landlord may deliver to Tenant from time to time prior to or during the Term or any applicable Renewal Term.
- E. <u>Barricades</u>. Tenant acknowledges and confirms that, in connection with Landlord's review and/or approval of the plans and specifications for Tenant's Alterations at the Leased Premises (as provided in Section A above), Landlord may require that barricades ("Barricades") be installed on the Leased Premises in order to protect Landlord's Facilities (as hereinabove defined) and/or other equipment, improvements and facilities of Landlord and other users and occupants of the Leased Premises. Any such Barricades shall be installed either (at Landlord's sole option): (i) by Tenant, at Tenant's sole cost and expense, in a manner satisfactory to Landlord, or (ii) by Landlord, in which event Tenant shall pay to Landlord, prior to such installation, Landlord's reasonable estimate of the cost of such installation of the Barricades.
- F. <u>Soil Removal</u>. Tenant hereby agrees that it will not remove any soil from the Leased Premises without the prior written consent of Landlord. Any soil removed from the

Leased Premises to which Landlord consents (as provided in the preceding sentence) shall become the property of Tenant and shall be: (i) transported and disposed of by Tenant (at its sole cost and expense) in a manner approved in writing by Landlord and in compliance with all Legal Requirements, and (ii) promptly replaced by Tenant at its sole cost and expense, with clean soil not contaminated with Hazardous Substances (as defined in Section 15 below).

- Premises may be used from time to time to accommodate equipment and facilities of other persons and/or entities (including, without limitation, pipeline and utility companies) which are (or will be) located on, above or below the surface of the Leased Premises. Tenant agrees that it will contact any such persons and/or entities holding rights to use and/or occupy the Leased Premises, and provide the proper protection required by such persons or entities, in connection with Tenant's use and occupancy of the Leased Premises. Tenant further agrees to furnish Landlord copies of the correspondence between the any such persons or entities and Tenant. Tenant agrees that this requirement shall apply to any installations currently located at the Leased Premises and any and all future installations within the Leased Premises.
- H. <u>Supervision</u>. Landlord shall have the right (but not the obligation) to monitor and observe Tenant's performance of any Alterations at the Leased Premises (or any component thereof) and, in the event that Landlord so elects, Tenant shall reimburse Landlord for any and all costs of such monitoring and observation, together with a charge for Landlord's overhead, as determined by Landlord. In the event that Landlord elects to monitor or observe any such work, in no event shall Landlord be deemed to have approved or made any representation or warranty regarding the same.
- I. <u>Notification</u>. In addition to and not in lieu of, Tenant's other obligations under this Section, Tenant also agrees to notify Landlord's Region Representative, on Telephone Number 630-437-2820, at least forty eight (48) hours prior to the commencement of any Alterations at the Leased Premises.
- Requirements, Tenant agrees to protect, indemnify, defend (with counsel acceptable to Landlord) and hold harmless Landlord and Exelon Corporation, a Pennsylvania corporation, and their respective parents, subsidiaries and affiliates, and their respective officers, directors, shareholders, employees, representatives, agents, contractors, licensees, lessees, guests, invitees, successors and assigns (collectively, the "Indemnified Parties") from and against any and all losses, costs, damages, liabilities, expenses (including, without limitation, reasonable attorneys' fees) and/or injuries (including, without limitation, damage to property and/or personal injuries) suffered or incurred by any of the Indemnified Parties (regardless of whether contingent, direct, consequential, liquidated or unliquidated) (collectively, "Losses"), and any and all claims, demands, suits and causes of action brought or raised against any of the Indemnified Parties

(collectively, "Claims"), arising out of, resulting from, relating to or connected with: (i) any act or omission of Tenant or its officers, directors, shareholders, employees, representatives, agents, contractors, licensees, lessees, guests, invitees, successors and assigns (collectively, "Tenant Group") at, on or about the Leased Premises, and/or (ii) any breach or violation of this Lease on the part of Tenant, and notwithstanding anything to the contrary in this Lease, such obligation to indemnify, defend and hold harmless the Indemnified Parties shall survive any termination of this Lease. This indemnification shall include, without limitation, claims made under any workman's compensation law or under any plan for employee's disability and death benefits (including, without limitation, claims and demands that may be asserted by employees, agents, contractors and subcontractors).

11. WAIVER.

Any entry onto the Leased Premises by Tenant and, to the extent permitted by law, each and every member of the Tenant Group, shall be at such parties' sole risk, and Landlord makes (and has heretofore made) no representations or warranties of any kind whatsoever regarding the Leased Premises or the condition of the Leased Premises (including, without limitation, the environmental condition thereof). To the fullest extent permitted by law, Tenant and each member of the Tenant Group hereby waives any and all claims, demands, suits and causes of action against the Indemnified Parties, and fully and forever releases the Indemnified Parties, for any loss, cost, damage, liability or expense (including, without limitation attorneys' fees) suffered or incurred by Tenant or any member of the Tenant Group in connection with any entry onto the Leased Premises pursuant to this Lease. Without limiting the generality of the foregoing, in no event shall any of the Indemnified Parties be responsible or liable for any loss, damage, destruction, theft or misappropriation of any of the property of Tenant or any member of the Tenant Group. This Section will survive termination of the Lease.

12 DIGGING WORK.

If Tenant performs any grading, leveling, digging or excavation work on the Leased Premises (which work shall be subject to Landlord's prior written approval), Tenant will notify J.U.L.I.E. at telephone number (800) 892-0123, C.U.A.N. at (312) 744-7000 if the Leased Premises are located in the City of Chicago, or in the event the Leased Premises are located outside J.U.L.I.E.'s or C.U.A.N.'s jurisdiction, any other services required by the utilities in the jurisdiction, at least seventy-two (72) hours prior to the commencement of such work in order to locate all existing utility lines that may be present on the Leased Premises. If Tenant damages any such underground facilities in the course of its work, Tenant will promptly reimburse Landlord or the owner of such equipment or facilities for any and all expense incurred in repairing or replacing such damage.

13. CASUALTY.

In the event of any damage to or destruction of the Leased Premises, by fire or other casualty, which materially and adversely affects Tenant's use and enjoyment of the Leased Premises for the purposes specified in this Lease, then either Landlord or Tenant shall have the right, no later than ninety (90) days after such party becomes aware of such damage or destruction, to terminate this Lease upon sixty (60) days' prior written notice to the other. In the event of any damage or destruction which is not so extensive, or in the event that Landlord and Tenant elect not to terminate this Lease pursuant to the preceding sentence, then this Lease shall continue in full force and effect, and Tenant will promptly and diligently, at its sole cost and expense, repair, restore, rebuild and replace the Leased Premises (and all improvements, fixtures, equipment and property thereat) as nearly as possible to the condition they were in immediately prior to such damage or destruction. Any such work shall be done in a manner satisfactory to Landlord, and in accordance with all Legal Requirements and the terms and provisions of this Lease. Landlord shall not be liable or responsible for any loss or damage caused to any property of Tenant or any member of the Tenant Group (including, without limitation, any such loss or damage caused by fire, vandalism or other casualty) at any time during the Term or any applicable Renewal Term hereof.

14. **CONDEMNATION**.

If the Leased Premises, or a substantial part thereof, or a portion which prevents use of the Leased Premises for the purposes specified herein, shall be taken or condemned by any competent authority for any public use or purpose, the Term or any applicable Renewal Term shall end on the date when the possession of the part so taken shall be required for such use or purpose, and without apportionment of any condemnation award or proceeds (it being understood that Landlord shall be entitled to the entire amount of any such award or proceeds, and Tenant shall have no right to share therein).

15. ENVIRONMENTAL PROTECTION.

A. General. Tenant covenants and agrees that Tenant shall conduct its operations on the Leased Premises in compliance with all applicable Environmental Laws (as hereinafter defined) and further covenants that neither Tenant nor any member of the Tenant Group shall use, bring upon, transport, store, keep or cause or allow the discharge, spill or release (or allow a threatened release) in each case of any Hazardous Substances (as hereinafter defined) in, on, under or from the Leased Premises. Without limiting any other indemnification obligations of Tenant contained herein, Tenant hereby agrees to protect, indemnify, defend (with counsel acceptable to Landlord) and hold harmless the Indemnified Parties from and against any and all Losses and Claims (including, without limitation, (i) reasonable attorneys' fees, (ii) liability to third parties for toxic torts and/or personal injury claims, (iii) fines, penalties and/or assessments levied or raised by any governmental authority or court, and (iv) assessment, remediation and mitigation costs and expenses and natural resource damage claims) arising out of, resulting from or connected with any Hazardous Substances used, brought upon, transported,

stored, kept, discharged, spilled or released by Tenant, any member of the Tenant Group or any other person or entity (except for any person or entity which is an Indemnified Party) in. on. under or from the Leased Premises. For purposes of this Lease, the term "Hazardous Substances" shall mean all toxic or hazardous substances, materials or waste, petroleum or petroleum products, petroleum additives or constituents or any other waste, contaminant or pollutant regulated under or for which liability may be imposed by any Environmental Law. "Environmental Laws" shall mean all federal, provincial, state and local environmental laws (including common law) regulating or imposing standards of care with respect to the handling, storage, use, emitting, discharge, disposal or other release of Hazardous Substances, including, but not limited to, the Resource Conservation and Recovery Act of 1976, 42 U.S.C. §§ 6901 et seq., the Clean Air Act, 42 U.S.C. §§7401, et seq., the Federal Water Pollution Control Act, 33 U.S.C. §§1251, et seq., the Emergency Planning and Community Right to Know Act, 42 U.S.C. §§ 1101, et seq., the Comprehensive Environmental Response, Compensation and Liability Act of 1980, 42 U.S.C. §§ 9601 et seq., the Toxic Substances Control Act, 15 U.S.C. §§2601, et seq., the Oil Pollution Control Act, 33 U.S.C. §§2701, et seq., any successor statutes to the foregoing, or any other comparable local, state or federal statute or ordinance pertaining to protection of human health, the environment or natural resources, including without limitation the preservation of wetlands, and all regulations pertaining thereto, as well as applicable judicial or administrative decrees, orders or decisions, authorizations or permits.

- B. Wetlands. If there are wetlands on the Leased Premises, or if wetlands should develop on the Leased Premises during the Term, Tenant shall strictly comply with and observe all applicable Environmental Laws. At Landlord's request, Tenant, at its cost, shall furnish Landlord with a survey of the Leased Premises delineating any wetland areas located on the Leased Premises. Under no circumstances shall Tenant change the physical characteristics of any wetland areas located on the Leased Premises or any adjoining land or place any fill material on any portion of the Leased Premises or adjoining land, without in each instance obtaining Landlord's prior written consent (which may be granted or withheld in Landlord's sole discretion), and only then in compliance with applicable Environmental Laws.
- C. <u>Notice of Violation/Release</u>. Tenant shall provide Landlord with prompt written notice upon Tenant obtaining knowledge of the existence of any Hazardous Substances on, in or under the Leased Premises in violation of Environmental Laws, or of any potential or known release or threat of release of any Hazardous Substances affecting the Leased Premises.
- D. <u>Survival</u>. This Section shall survive the expiration or other termination of the Lease.

16. INSURANCE.

Tenant agrees to require its contractors, before commencing any work on the Leased Premises to purchase and maintain, or at the option of Tenant to itself purchase and maintain, at the cost of Tenant or its contractors, a policy or policies of insurance issued by insurance

companies authorized to do business in the State of Illinois, having ratings of A-/VII or better in the Best's Key Rating Insurance Guide (latest edition in effect at the latest date stated in the Certificates of Insurance) and in a form satisfactory to Landlord as follows:

COVERAGE #1

Workers' Compensation Insurance with statutory limits, as required by the state in which the work is to be performed, —and Employers' Liability Insurance with limits not less than One Million dollars (\$1,000,000.00) each accident/occurrence

COVERAGE #2

Commercial General Liability (CGL) Policy or Policies (with coverage consistent with ISO CG 0001 (12 04)) covering all contractors, subcontractors and all their subcontractors with limits not less than Four Million dollars (\$4,000,000.00) per occurrence covering liability for bodily injury and property damage arising from premises, operations, independent contractors, personal injury/advertising injury, blanket contractual liability and products/completed operations for not less than three (3) years from the date the work is accepted. (CGL insurance includes, but is not limited to coverage for claims against Landlord for injuries to employees of Tenant and its contractors or any subcontractors) Landlord shall be added as an Additional Insured providing coverage consistent with ISO Form CG 20 26 11 85 or the combination of ISO Form CG 20 10 10 01 and CG 20 37 10 01.

COVERAGE #3

Automobile Liability in an amount of not less than one million dollars (\$1,000,000) per accident for bodily injury and property damage, covering all owned, leased, rented or non-owned vehicles, which shall include automobile contractual liability coverage.

Policies covering contractors may substitute lower limits for any of the policies listed above, provided that Contactors maintains an umbrella or excess liability policy or policies which provide a total minimum limit of four million dollars (\$4,000,000) per occurrence for general liability and one million dollars (\$1,000,000) for automobile liability, and that all other requirements of this insurance clause are satisfied by such umbrella or excess policy or policies.

Tenant will, in any event, purchase and maintain during the term hereof;

COVERAGE #4

Commercial General Liability (CGL) Insurance (with coverage consistent with ISO CG 00 01 12 04) with a limit of not less than four million dollars (\$4,000,000) per occurrence covering liability for bodily injury and property damage, arising from premises, operations, independent contractors, personal injury/advertising injury, blanket contractual liability and products/completed operations (CGL insurance includes, but is not limited to coverage for claims against Landlord for injuries to employees of Tenant and its contractors or any subcontractors). Landlord shall be added as an Additional Insured providing coverage consistent with ISO Form CG 20 11 10 01

COVERAGE #5

Workers' Compensation Insurance with statutory limits, as required by the state in which the work is to be performed, –and Employers' Liability Insurance with limits not less than One Million dollars (\$1,000,000.00) each accident/occurrence

Tenant may substitute lower limits for any of the policies listed above, provided that Tenant maintains an umbrella or excess liability policy or policies which provide a total minimum limit of \$4,000,000.00 per occurrence for general liability, and that all other requirements of this insurance clause are satisfied by such umbrella or excess policy or policies.

If any work on the Leased Premises involves or includes Contractor handling, transporting, disposing, or performing work or operations with hazardous substances, contaminants, waste, toxic materials, or any potential pollutants, Tenant and/or contractors shall purchase and maintain pollution legal liability applicable to bodily injury; property damage, including loss of us of damaged property or of property that has not been physically injured or destroyed; cleanup costs; and defense, including costs and expenses incurred in the investigation, defense, or settlement of claims; all in connection with any loss arising from the Leased Premises. Coverage shall be maintained in an amount of at least two million dollars (\$2,000,000) per loss and aggregate. Coverage shall apply to sudden and non-sudden pollution conditions resulting from the escape or release of smoke, vapors, fumes, acids, alkalis, toxic chemicals, liquids, or gases, waste materials, or other irritants, contaminants, or pollutants. Landlord shall be included as an additional insured and the policy shall be primary with respect to Landlord as the additional insured.

There shall be furnished to Landlord, prior to commencing the work above described a certificate of insurance showing the issuance of insurance policies pursuant to the

requirements contained in Coverages #1, #2, and #3 of this paragraph and shall be delivered to Landlord upon written request. Insurance coverage as required herein shall be kept in force until all work has been completed. All policies shall contain a provision that coverages afforded under the policies will not be canceled or material change until at least thirty (30) days prior written notice (ten (10) days in the case of nonpayment of premium) has been given to Exelon.

Tenant shall provide evidence of the required insurance coverage under Coverage #4 and #5, which shall be delivered to Landlord upon execution of this document. The insurance under Coverage #4 and #5 shall be kept in force through the term hereof through the above-referred policy, or such subsequent or substitute policy or policies as Tenant may, at its discretion, obtain.

Insurance coverage provided by Tenant and its contractors shall not include any of the following; any claims made insurance policies; any self-insured retention or deductible amount greater than two hundred fifty thousand dollars (\$250,000) unless approved in writing by Landlord; any endorsement limiting coverage available to Landlord which is otherwise required by this Article; and any policy or endorsement language that (i) negates coverage to Landlord for Landlord's own negligence, (ii) limits the duty to defend Landlord under the policy, (iii) provides coverage to Landlord only if Tenant or its contractors are negligent, (iv) permits recovery of defense costs from any additional insured, or (v) limits the scope of coverage for liability assumed under a contract.

To the extent permitted by applicable Laws, all above-mentioned insurance policies shall provide the following:

- (1) Be primary and non-contributory to any other insurance carried by Landlord
- (2) Contain cross-liability coverage as provided under standard ISO Forms' separation of insureds clause; and
- (3) Provide for a waiver of all rights of subrogation which Tenants, or its Contractors' insurance carrier might exercise against Landlord; and
- (4) Any Excess or Umbrella liability coverage will not require contribution before it will apply

Landlord hereby reserves the right to amend, correct and change from time-to-time the limits, coverages and forms of polices as may be required from Tenant and/or its contractors.

WAIVER OF SUBROGATION

Tenant and its contractors shall waive all rights of subrogation against Landlord under those policies procured in accordance with this Lease.

17. ZONING.

Tenant hereby acknowledges that Landlord has made no representations that the Leased Premises may be used or is properly zoned for the Permitted Use, and Tenant further agrees that it will (at its sole cost and expense) obtain all necessary permits and other approvals prior to undertaking the Permitted Use. Tenant assumes all obligations and responsibilities for compliance with all Legal Requirements including, without limitation, all applicable zoning laws and ordinances, building codes and governmental regulations, except as they relate to Landlord's Facilities. This Lease is not preconditioned on Tenant obtaining any zoning or use permits or approval. This Lease does not constitute the authority to seek a zoning change to permit the Permitted Use, and in no event shall Tenant seek or apply for any such zoning change to the Leased Premises without Landlord's prior written consent.

18. NO SIGNS.

Tenant shall not place or permit to be placed by any person or entity (other than Landlord) on the Leased Premises any signs or billboards (including, without limitation, any advertising signs or billboards).

19. DAMAGE TO LANDLORD'S FACILITIES.

Tenant agrees that in the event any work done by or on behalf of the Tenant on the Leased Premises causes damage to Landlord's Facilities (hereinafter defined), Tenant will promptly reimburse Landlord for any and all expense incurred for the repairing or replacement of such damage, within thirty (30) days, after presentation to Tenant of Landlord's statement therefor.

20. DEFAULT.

- A. In the event that any of the following shall occur (each, a "Default"):
- (i) Tenant shall at any time fail to make any payment of Fees (or any portion thereof) or any other payments required of Tenant hereunder when due, and such failure continues for a period of more than ten (10) days (without necessity of any notice or demand therefor); or
- (ii) Tenant shall breach or violate any of its duties or obligations set forth in Section 7 (Surrender of Leased Premises; Restoration), Section 16 (Insurance), Section

- 22 (Covenants Against Liens), Section 23 (Assignment and Subletting) or Section 31 (Subordination; Estoppel) of this Lease; or
- (iii) Tenant shall at any time be in default in any other covenants and conditions of this Lease to be kept, observed and performed by Tenant, and such default continues for more than thirty (30) days (or such shorter time period as may specifically be set forth in this Lease) after notice from Landlord; or
- (iv) this Lease or Tenant's interest therein, or any interest in Tenant, shall be assigned, transferred, mortgaged or pledged, levied on or attempted to be taken by execution, attachment or other process of law, or if any execution or attachment shall be issued against Tenant, or any of Tenant's property in the Leased Premises shall be taken or occupied or attempted to be taken or occupied by someone other than Tenant; or
- (v) a receiver, assignee or trustee shall be appointed for Tenant or Tenant's property or if the Tenant shall file bankruptcy, or if involuntary bankruptcy proceedings shall be filed against Tenant; or
- (vi) Landlord shall receive notice of any alleged violation of any Legal Requirements resulting from or in any way connected with Tenant's use of the Leased Premises and such violation is not cured (and all liabilities connected therewith fully satisfied) by Tenant prior to the earlier of (a) the last day of the period permitted by law for curing such violation or (b) the first date Landlord becomes subject to any fine, penalty, lien, judgment, order or other liability due to the continued existence of such violation; or
- (vii) Tenant shall abandon the Leased Premises or vacate the Leased Premises for a period in excess of six (6) consecutive months during the initial Term or any Renewal Term (as defined in Section 29) hereof,

then in any of said cases, Landlord may do any or all of the following (all of which remedies shall be cumulative and not exclusive, and all of which remedies shall be in addition to, and not in lieu of, any other rights and remedies to which Landlord may be entitled under this Lease, at law or in equity):

- (a) At its option, at once, without notice to Tenant or to any other person, terminate this Lease and at its option, require payment in full of the Fees due for the unexpired term of the Lease;
- (b) Enter into the Leased Premises, and remove Tenant's property and effects therefrom, and/or take and hold possession thereof, without such entry and/or possession terminating this Lease or releasing Tenant in whole or in part from Tenant's obligations

to pay Fees and perform all its other obligations hereunder for the full Term, or applicable Renewal Term, and to relet the Leased Premises or any part or parts thereof. either in the name of for the account of Landlord or Tenant, for such Fees and for such term and terms as Landlord may see fit, which term may at Landlord's option extend beyond the balance of the Term or any applicable Renewal Term of this Lease. Except to the extent required under applicable Legal Requirements, Landlord shall not be required to accept any tenant offered by Tenant or to observe any instructions given by the Tenant about such reletting. In any case, Landlord may make such repairs, alterations and additions in or to the Leased Premises as it sees fit. Tenant shall pay Landlord any deficiency between the Fees hereby reserved and covenanted to be paid and the net amount of the Fees collected on such reletting, for the balance of the Term or any applicable Renewal Term of this Lease, as well as any expenses incurred by Landlord in such reletting, including, but not limited to attorney's fees, broker fees, the expenses of repairing, altering the Leased Premises, and otherwise preparing the same for re-leasing. All such costs, other than the Fees, shall be paid by Tenant upon demand by Landlord. Any deficiency in Fees amounts shall be paid in monthly installments, upon statements rendered by Landlord to Tenant, unless Landlord has declared the entire Fees for the balance of the Term or any applicable Renewal Term due, as elsewhere in this Lease provided. Any suit brought to collect the amount of the deficiency for any Fees shall not preclude any subsequent suit or suits to collect the deficiency for any subsequent Fees;

- (c) Require that upon any termination of this Lease, whether by lapse of time, the exercise of any option by Landlord to terminate the same, or in any other manner whatsoever, or upon any termination of Tenant's right to possession without termination of this Lease, the Tenant shall at once surrender possession of the Leased Premises to the Landlord and immediately vacate the same and remove all effects therefrom, except such as may not be removed under other provisions of this Lease. If Tenant fails to do so, Landlord may forthwith re-enter the Leased Premises, with or without process of law, and repossess itself thereof as in its former estate and expel and remove Tenant and any other persons and property therefrom, using such force as may be necessary without being deemed guilty of trespass, eviction or forcible entry, without thereby waiving Landlord's rights to Fees or any other rights given Landlord under this Lease or at law or in equity;
- (d) Remove, at its option if the Tenant shall not remove all effects from the Leased Premises in this Lease as provided, any or all of such effects in any manner that Landlord shall choose and store the same without liability for loss thereof, and Tenant will pay Landlord, upon demand, any and all expenses incurred in such removal and also storage of said effects for any length of time during which the same shall be in Landlord's possession or in storage, or Landlord may at its option, without, notice sell any or all of said effects in such manner and for such price as the Landlord may deem best and apply the proceeds of such sale upon any amounts due under this Lease from the Tenant to Landlord, including the expenses of removal and sale;

- (e) Collect from Tenant any other loss or damage Landlord may sustain by reason of any breach (including, without limitation, the unamortized portion of any brokerage fee or commission paid by or on behalf of Landlord to any broker or finder with respect to this Lease) and any diminished value of the Leased Premises resulting from said breach;
 - (f) Enjoin any such breach of this Lease by Tenant; and/or
- (g) Take any and all corrective actions Landlord deems necessary or appropriate to cure the default of Tenant in question and charge the cost thereof to Tenant, together with (i) interest at the Default Rate, and (ii) an administrative charge in an amount equal to ten percent (10%) of the cost of the corrective action to defray part of the administrative expense incurred Landlord in administering such cure, such payment to be made by Tenant upon Landlord's presentment and demand therefor.
- B. Except as specifically provided in this Section Tenant expressly waives the service of any notice of intention to terminate this Lease or to terminate Tenant's right of possession of the Leased Premises or to re-enter the Leased Premises and waives the service of any demand for payment of Fees or for possession and waives the service of any and every other notice or demand prescribed by any statute, law or ordinance and agrees that the simple breach of any of the covenants of this Lease (beyond any applicable notice and cure periods) shall, of itself, without the service of any additional notice or demand whatsoever, at Landlord's option, constitute a default on the part of Tenant. No receipt of monies by the Landlord from or for the account of Tenant or from anyone in possession or occupancy of the Leased Premises after termination in any way of this Lease or after the giving of any notice, shall reinstate, constitute or extend the term of this Lease or affect any notice given to the Tenant prior to the receipt of such money, it being agreed that after the service of notice of the commencement of a suit, or after final judgment for possession of the Leased Premises, Landlord may receive and collect any Fees or other amounts due Landlord and such payment not waive or affect said notice, said suit, or said judgment.
- C. Any and all rights and remedies which Landlord may have under this Lease at law or in equity, shall be cumulative and shall not be deemed inconsistent with each other, and any two or more or all of said rights and remedies may be exercised at the same time or at different times and from time to time.
- D. If Landlord is required to incur expense, either legal, incidental, or consequential, because of the breach of this Lease by Tenant, the Tenant shall promptly reimburse Landlord for such expense upon being given a written itemization and explanation thereof. In the event of commencing a court action as a result of any breach, it is agreed that such expenses are to be considered a part of the damages claimed in said action and any expense incurred in prosecuting that action shall be included. It is agreed that the term "expenses" as

used herein shall include, but not be limited to, attorney's fees, court costs, district justice costs, and any and all other costs and expenses reasonably related to such breach.

- E. The failure of Landlord to enforce rights under this Lease on one or numerous occasions shall not affect the Landlord's ability to enforce that right on any subsequent occasion or occasions.
- F. Upon the occurrence of a Default or any breach or default under this Lease by Tenant, Tenant shall be liable for and shall reimburse Landlord upon demand for all reasonable attorney's fees and costs incurred by Landlord in enforcing Tenant's obligations under this Lease, whether or not Landlord files legal proceedings in connection therewith.
- G. In the event that a Default shall occur and Landlord elects to terminate this Lease, or upon expiration of this Lease, Tenant shall not be relieved of its duties or obligations under this Lease so long as Tenant or any of Tenant's property remains on the Leased Premises. Additionally, any rights and obligations created under or by this Section shall survive termination or expiration of this Lease.
- H. In the event of a threatened breach by Tenant of any of the covenants or provisions of this Lease, Landlord shall (without limiting any of Landlord's other rights or remedies hereunder, at law or in equity) have the right to enjoin any such threatened breach.

21. LIMITATION ON LIABILITY.

It is expressly understood and agreed by Tenant that none of Landlord's covenants, undertakings or agreements continued in this Lease are made or intended as personal covenants, undertakings or agreements by Landlord or any entity which is affiliated with Landlord its parent or subsidiaries. Tenant specifically agrees to look solely to Landlord's interest in the Leased Premises for the recovery of any sums, damages, awards or judgments from Landlord. It is agreed that neither Landlord, nor any entity which is affiliated with Landlord (nor any of their respective parents or subsidiaries, nor any of their respective shareholders, venturers, officers, directors or employees) shall be personally liable for any such sums, damages, awards or judgments. This Section will survive termination of the Lease.

22. COVENANTS AGAINST LIENS.

Tenant hereby covenants and agrees that it will not cause or permit any lien (including, without limitation, any mechanic's lien) or claim for lien to be asserted against the Leased Premises or any interest therein resulting from or arising out of any act or omission of Tenant or any member of the Tenant Group or otherwise. In the event any such lien or claim for lien is filed, Tenant will immediately pay and release the same. In the event such lien or claim of lien is not released and removed within five (5) days after notice from Landlord, Landlord, at its

sole option and in addition to any of its other rights and remedies, may take any and all action necessary to release and remove such lien or claim of lien (it being agreed by Tenant that Landlord shall have no duty to investigate the validity thereof), and Tenant shall promptly upon notice thereof reimburse Landlord for all sums, costs and expenses, including court costs and reasonable attorneys' fees and expenses, incurred by Landlord in connection with such lien or claim of lien. Tenant hereby agrees to indemnify, defend and hold harmless Landlord from and against any and all liens or claims for lien arising out of or in any way connected with Tenant's use and occupancy of the Leased Premises. Any rights and obligations created under or by this Section shall survive termination or expiration of this Lease.

23. ASSIGNMENT AND SUBLETTING.

Tenant shall not, directly or indirectly, assign, mortgage, pledge, encumber, or otherwise transfer this Lease (or any interest of Tenant herein), whether by operation of law or otherwise, and shall not sublet (or underlet), or permit, or suffer the Leased Premises or any part thereof to be used or occupied by others, without Landlord's prior written consent in each instance, which consent may be granted or denied by Landlord in its sole and absolute discretion. Any assignment, sublease, mortgage, pledge, encumbrance or transfer by Tenant in contravention of the provisions of this Section shall be void. For purposes of this Lease any transfer, directly, indirectly or by operation of law, of a "controlling" interest in Tenant shall constitute an assignment of this Lease, and shall be subject to the terms and provisions of this Section. For purposes hereof, a "controlling" interest in Tenant shall mean: (a) the ownership, directly or indirectly, of a majority of the outstanding voting stock or interests of Tenant, or (b) the possession, directly or indirectly, of the power to direct or cause the direction of the management and policies of Tenant, whether through the ownership of voting securities or other ownership interests, by statute, or by contract.

24. TERMINATION.

Prior to the end of the Term or any applicable Renewal Term, this Lease may be terminated at any time by either of the parties hereto by giving ninety (90) days prior written notice to the other party of such termination. This Lease may also be terminated by Landlord, if Landlord is required to do so by a regulatory body, by a court of competent jurisdiction or Legal Requirements. In the event this Lease is terminated for any reason, any Fees paid in advance shall be prorated to the effective date of such termination and the unearned portion thereof refunded to Tenant.

25. LANDLORD'S RIGHTS.

The rights of the Landlord to utilize the Leased Premises in its utility business will, at all times, be and remain paramount to the rights herein granted to Tenant by Landlord and nothing stated herein is to be construed as restricting Landlord from granting rights to other parties or persons in, upon or under the Leased Premises. Without limiting the generality of the foregoing, the parties specifically refer to rights relating to sewers, water pipes and mains, drainage tiles and pipes, gas main and pipelines and other associated uses. In addition, Landlord shall have the right to enter upon the Leased Premises at any time and from time to time to show the same to prospective tenants, mortgagees and/or purchasers, and to place "For Lease" and/or "For Sale" signs thereon.

26. RIGHT OF ENTRY.

Tenant agrees that Landlord and Landlord's agents, representatives, employees. contractors, licensees, invitees, tenants, successors and assigns (collectively, "Landlord Parties"), shall have the right to enter the Leased Premises at any time Landlord deems necessary, to alter, modify, augment, supplement, improve, upgrade, use, operate, repair, replace, install, construct, maintain or protect Landlord's Facilities. Landlord has the right to require Tenant to remove and relocate any paving, improvements or property owned or used by Tenant at the Leased Premises, in connection with the use, operation, maintenance, repair, installation and/or removal of Landlord's Facilities by any Landlord Party, and/or or in connection with any other use (present or future) of the Leased Premises by the Landlord Parties, all of which removal and relocation shall be at Tenant's sole cost and expense. In the event that Tenant fails to remove and/or relocate any such paving, improvements or property upon notice from Landlord, then Landlord shall have the right (but not the obligation) to remove such paving, improvements or property on Tenant's behalf, and at Tenant's cost, and Tenant shall promptly reimburse Landlord for any costs and expenses paid or incurred by Landlord in connection therewith. Tenant agrees that it will cooperate with Landlord in connection with any entry on, and work at, the Leased Premises by the Landlord Parties, and shall coordinate Tenant's use of the Leased Premises with any use of the Leased Premises by any of the Landlord Parties. Landlord shall not in any event be liable for inconvenience, disruption, disturbance, loss of business or other damage to Tenant by reason of any entry on, or work at, the Leased Premises by any Landlord Party, or on account of bringing materials, supplies, and equipment into or through the Leased Premises. Tenant understands that the business of the Landlord involves, among other things, the construction, installation, maintenance, operation, and use of Landlord's Facilities now or which may hereafter be erected or installed upon, along, on, over, across or under the Leased Premises, or property adjacent thereto, which are used or useful in connection with the generation, conversion, transmission or distribution of electricity and gas and communications services. Tenant covenants and agrees (as a specific condition of this Lease) that Tenant and each member of the Tenant Group will not, under any circumstances whatsoever, touch, handle, tamper with or contact, directly or indirectly, any of the Landlord's Facilities, nor damage, destroy, interfere

with, obstruct or otherwise adversely affect, Landlord's Facilities. Tenant hereby acknowledges that the Leased Premises may be used from time to time to accommodate equipment and facilities of other persons and/or entities (including, without limitation, pipeline and utility companies) which are (or will be) located on, above or below the surface of the Leased Premises. Tenant agrees that it will contact any such persons and/or entities holding rights to use and/or occupy the Leased Premises, and provide the proper protection required by such persons or entities, in connection with Tenant's use and occupancy of the Leased Premises. Tenant further agrees to furnish Landlord copies of the correspondence between the any such persons or entities and Tenant. Tenant agrees that this requirement shall apply to any installations currently located at the Leased Premises and any and all future installations within the Leased Premises.

27. LANDLORD'S RIGHT TO TRANSFER.

This Lease shall not in any manner or to any extent limit or restrict the right of Landlord to use or dispose of the Leased Premises as Landlord may in its discretion desire, subject to rights of Tenant hereunder. Landlord shall have the right, without notice to or consent from Tenant, to assign this Lease to any person or entity who succeeds (directly, indirectly or by operation of law) to any of Landlord's right, title or interest in or to the Leased Premises.

28. TENANT'S PROPERTY.

It is expressly understood and agreed that all equipment and other personal property that Tenant may install upon the Leased Premises during the Term or any applicable Renewal Term shall remain the property of Tenant and shall be removed by Tenant (as set forth in Section 7 hereof), at its sole cost and expense, at the expiration of the term of this Lease or at any time prior thereto.

29. RENEWAL.

Tenant shall have the right, in its sole discretion, to extend the Term for one (1) consecutive ten (10) year period (each period (being referred to herein as a the "Renewal Term"). In the event that Tenant, in its sole discretion, decides to extend the Term for a the Renewal Term, Tenant shall notify Landlord at least one hundred eighty (180) days prior to the end of the Term or the then current Renewal Term (as applicable) of its desire to extend the Term for a Renewal Term ("Renewal Notice"). If Tenant does not provide Landlord with a Renewal Notice within one hundred eighty (180) days prior to the end of the Term, or the then current Renewal Term (as applicable), the Term of the Lease shall cease and terminate at the end of the stated Term, or the then current Renewal Term.

Subject to the provisions set forth above, in the event that the Lease is renewed, the Renewal Term will be upon the same terms, covenants and conditions contained in the Lease,

except that (i) Landlord may make any changes to the indemnity, environmental and insurance provisions contained in the Lease as Landlord deems appropriate in its sole and absolute judgment, and (ii) any reference in the Lease to the Term will be deemed to include the applicable Renewal Term. In addition, Tenant will be deemed to have accepted the Leased Premises in "as-is" condition as of the commencement of each Renewal Term, it being understood that Landlord will have no additional obligation to renovate or remodel the Leased Premises as a result of Tenant's renewal of the Lease. The foregoing notwithstanding, Tenant shall have the right to withdraw its Renewal Notice by giving Landlord written notice of such withdrawal no later than sixty (60) days after receipt of notice from Landlord of any changes to the Lease which Landlord elects to make as provided in subparagraph (i) above.

30. HOLDING OVER.

Tenant shall have no right to remain in possession of all or any part of the Leased Premises after the expiration of the Term or any Renewal Term (as applicable) unless such Term or Renewal Term is renewed in accordance with the terms and conditions of Section 29. In the event that Tenant remains in possession of all or any part of the Leased Premises after the expiration or earlier termination of the Term or any Renewal Term (as applicable), even if such retention of possession is without any legal right, at Landlord's option (exercised by giving Tenant written notice): (a) such tenancy shall be deemed to be either (at Landlord's sole option) a periodic tenancy from month-to-month only, or a tenancy at sufferance terminable at will by Landlord, or a renewal of this Lease for an additional one (1) year term; (b) such tenancy shall not, unless Landlord otherwise elects (as set forth above), constitute a renewal or extension of this Lease for any further Term or Renewal Term; and (c) such tenancy may be terminated by Landlord upon the earlier of thirty (30) days' prior written notice or the earliest date permitted by law. In the event Tenant remains in possession after the expiration or earlier termination of the Term or any Renewal Term (as applicable), then: (i) Landlord shall have the right to charge Tenant a Fees equal to Landlord's estimate (as determined by Landlord in its sole discretion) of two hundred percent (200%) of the fair market monthly rental value of the Leased Premises, and any other sums due under this Lease shall be payable in the amount and at the times specified in this Lease, and (ii) Tenant agrees to indemnify, defend (with counsel acceptable to Landlord) and hold the Indemnified Parties harmless from and against any and all Losses and Claims sustained, incurred and/or brought against any of the Indemnified Parties by reason of such retention of possession of the Leased Premises (which may include, without limitation, any Claims made by any actual or prospective subsequent lessee or other user or occupant of the Leased Premises or any portion thereof). Any such month-to-month tenancy or tenancy at sufferance shall be subject to every other term, condition, and covenant contained in this Lease.

31. SUBORDINATION; ESTOPPEL.

- This Lease and the rights of Tenant hereunder shall be and are hereby Α. made expressly subject and subordinate at all times to the lien of any mortgage now or hereafter existing against all or any portion of the Leased Premises. Tenant acknowledges that its title is and always shall be subordinate to the title of the owner of the Leased Premises and nothing herein contained shall empower Tenant to do any act which can, shall or may encumber the title of the owner of the Leased Premises. In confirmation of such subordination, Tenant shall promptly execute and deliver any instrument that Landlord or any mortgagee of Landlord may request to evidence such subordination no later than ten (10) business days after Landlord's request therefor,. If any mortgagee of Landlord (or its successors or assigns), or any other person or entity, shall succeed to the rights of Landlord under this Lease, whether through possession or foreclosure action or delivery of a new lease or deed, then at the request of such party so succeeding to Landlord's rights ("Successor Landlord") and upon Successor Landlord's written agreement to accept Tenant's attornment, Tenant shall attorn to and recognize Successor Landlord as Tenant's Landlord under this Lease, and shall promptly execute and deliver any instrument that Successor Landlord may reasonably request to evidence such attornment. Upon such attornment this Lease shall continue in full force and effect as, or as if it were, a direct lease between Successor Landlord and Tenant upon all of the terms, conditions and covenants as are set forth in this Lease and shall be applicable after such attornment.
- B. Tenant agrees, at any time and from time to time, as requested by Landlord, upon not less than ten (10) days' prior notice, to execute and deliver to Landlord a written statement executed and acknowledged by Tenant, (a) stating that this Lease is then in full force and effect and has not been modified (or if modified, setting forth all modifications), (b) setting forth the Fees, (c) setting forth the date to which the Fees have been paid, (d) stating whether or not, to the best knowledge of the Tenant, Landlord is in default under this Lease, and if so, setting forth the specific nature of all such default, (e) stating whether there are any subleases affecting the Leased Premises, (f) stating the address of Tenant to which all notices and communication under the Lease shall be sent, and the Commencement Date, and (g) containing any other matters reasonably requested by Landlord. Tenant acknowledges that any statement delivered pursuant to this paragraph may be relied upon by others with whom Landlord may be dealing, including any purchaser or owner of the Leased Premises, or of Landlord's interest in the Leased Premises or any lender or mortgagee of Landlord.

32. MISCELLANEOUS.

A. <u>Illinois Commerce Commission Approval</u>. Landlord and Tenant acknowledge that Landlord is a public utility regulated by the Illinois Commerce Commission ("Commission") and other governmental authorities, and this Lease and the obligations of the parties hereto are subject to all Legal Requirements applicable to Landlord as a public utility.

Although it is not expected that the Commission's or other governmental authorities' approval will be required for this Lease, the rights and obligations of the parties hereunder are conditioned upon the Commission's and any other applicable governmental authorities' approval of this Lease, under any circumstances in which such approval is required. It is further agreed and understood that this Lease may be terminated by Landlord immediately at any time in the event that Landlord is required to do so by the Commission or some other governmental authority.

B. <u>Notices</u>. Whenever notice is required to be given pursuant to this Lease, the same shall be either personally delivered, sent by a nationally recognized overnight delivery service, postage prepaid, or sent via United States certified mail, return receipt requested, postage prepaid, and addressed to the parties at their respective addresses as follows:

If to Landlord:

Commonwealth Edison Company Three Lincoln Centre Oakbrook Terrace, IL 60181 Attn: Manager Real Estate Revenue

with a copy to:

Exelon Business Services Company
Law Department
49th Floor
10 South Dearborn
Chicago, Illinois 60680-5379
Attn: Assistant General Counsel – Real Estate

If to Tenant:

Cary Park District 255 Briargate Road Cary, IL 60013 Attn: Executive Director

With a copy to:

Ancel, Glink, Diamond, Bush, DiCianni & Krafthefer, P.C. 140 S. Dearborn St., 6th Floor Chicago, Illinois 60603 Attn: Robert K. Bush or at such other addresses as any party, by written notice in the manner specified above to the other party hereto, may designate from time to time. Unless otherwise specified to the contrary in this Lease, all notices shall be deemed to have been given upon receipt (or refusal of receipt) thereof.

- C. <u>Prohibition on Recording</u>. To the maximum extent permitted under Legal Requirements, Tenant agrees not to record this Lease. This Section will survive the termination of this Lease.
- D. <u>Waiver of Jury Trial</u>. Landlord and Tenant, by this Section, waive trial by jury in any action, proceeding, or counterclaim brought by either of the parties to this Lease against the other on any matters whatsoever arising out of or in any way connected with this Lease, the relationship of Landlord and Tenant, Tenant's use or occupancy of the Leased Premises, or any other claims, and any emergency statutory or any other statutory remedy.
- E. <u>Captions</u>. The section headings appearing in this Lease are for convenience of reference only and are not intended, to any extent and for any purpose, to limit or define the text of any section or any subsection hereof.
- F. <u>Binding Effect</u>. The covenants, conditions, and agreements contained in this Lease will bind and inure to the benefit of Landlord and Tenant and their respective heirs, distributees, executors, administrators, successors and permitted assigns. In the event that Tenant is comprised of more than one individual or entity, the obligations of such individuals or entities under this Lease shall be joint and several.
- G. <u>Entire Agreement</u>. This Lease, the exhibits and addenda, if any, contain the entire agreement between Landlord and Tenant regarding the subject matter hereof, and fully supersede all prior written or oral agreements and understandings between the parties pertaining to such subject matter. No promises or representations, except as contained in this Lease, have been made to Tenant respecting the condition or the manner of operating the Leased Premises.
- H. <u>Further Assurances</u>. Each party agrees that it will execute and deliver such other documents and take such other action as may be reasonably requested by the other party to effectuate the purposes and intention of this Lease.
- I. <u>No Waiver</u>. The failure of either party to enforce at any time any provision of this Lease shall not be construed to be a waiver of such provision, nor in any way to affect the validity of this Lease or any part hereof or the right of such party thereafter to enforce each and every such provision. No waiver of any breach of this Lease shall be held to constitute a waiver of any other or subsequent breach.

- J. <u>No Third Party Beneficiaries</u>. Landlord and Tenant agree and acknowledge that, except as expressly set forth herein, there are no intended third party beneficiaries of this Lease nor any of the rights and privileges conferred herein.
- K. Governing Law; Venue. The terms and provisions of this Lease shall be governed by and construed in accordance with the laws of the State of Illinois. With respect to any suit, action or proceeding relating to this Lease (each a "Proceeding"), the parties hereto each irrevocably: (a) agree that any such Proceeding shall be commenced, brought, tried, litigated and consummated in the courts of the State of Illinois located in the County of McHenry or (as applicable) the United States District Court for the Northern District of Illinois, (b) submit to the exclusive jurisdiction of the courts of the State of Illinois located in the County of McHenry and the United States District Court for the Northern District of Illinois, and (c) waive any objection which they may have at any time to the laying of venue of any Proceeding brought in any such court, waive any claim that any Proceeding brought in any such court has been brought in an inconvenient forum, and further waive the right to object, with respect to such Proceeding, that any such court does not have jurisdiction over such party.
- L. <u>Counterparts</u>. This Lease may be executed by the parties in counterparts. Each such counterpart shall be deemed an original and all such counterparts, taken together, shall constitute one and the same agreement.
- M. <u>Subordinate</u>. This Lease, and all of Tenant's rights and interests hereunder, are subject and subordinate to any and all recorded and unrecorded easements, licenses, leases and permits, and all other matters (whether recorded or unrecorded) affecting the Leased Premises (or title thereto) dated prior to the date of this Lease.
- N. <u>Severability</u>. If any term, provision or condition in this Leased shall, to any extent, be invalid or unenforceable, the remainder of this Lease (or the application of such term, provision or condition to persons or circumstances other than in respect of which it is invalid or unenforceable) shall not be affected thereby, and each term, provision and condition of this Leased shall be valid and enforceable to the fullest extent permitted by law.
- O. <u>Time of the Essence</u>. Time is of the essence of this Lease, and each and every term and provision hereof.
- P. <u>No Partnership</u>. None of the terms or provisions of this Lease shall be deemed to create a partnership between or among the parties hereto in their respective businesses or otherwise, nor shall any of the terms or provisions of this Lease cause them to be considered joint venturers or members of any joint enterprise.
- Q. <u>Not an Employee</u>. By signing this Lease, Tenant affirms and states that it is not an employee of Commonwealth Edison Company nor Exelon Corporation, nor any of their

respective parents, subsidiaries or affiliates, nor does Tenant have any affiliated interest in any such entities.

- R. No Oral Change. This Lease cannot be changed orally or by course of conduct, and no executory agreement, oral agreement or course of conduct shall be effective to waive, change, modify or discharge it in whole or in part unless the same is in writing and is signed by the party against whom enforcement of any waiver, change, modification or discharge is sought.
- S. <u>Tenant's Authority</u>. Tenant represents and warrants that it has full right, power and authority to execute and deliver this Lease, and to perform each and all of its duties and obligations hereunder. If Landlord so requests, Tenant shall provide Landlord with reasonable written evidence of such right, power and authority.
- T. Termination of Lease Based Upon Change In Law. If any Legal Requirement is enacted or modified during the Term or any applicable Renewal Term, and such enactment or modification places any additional material burden on Landlord (as determined by Landlord) as a result of Tenant's use or occupancy of the Leased Premises for any purpose, or if the use of the Leased Premises by Tenant would violate any Legal Requirements hereinafter enacted or modified, then (without limiting any other rights or remedies of Landlord hereunder) Landlord shall have the right to terminate this lease effective as of the effective date of such Legal Requirement is so enacted or modified.
- U. <u>Negotiated</u>. The parties acknowledge that the parties and their counsel have reviewed and revised this Lease and that the normal rule of construction to the effect that any ambiguities are to be resolved against the drafting party shall not be employed in the interpretation of this Lease or any exhibits or amendments hereto.
- V. <u>Brokers</u>. Tenant represents and warrants to Landlord that Tenant has dealt with no broker, finder or similar person or entity in connection with this Lease, or Tenant's use or occupancy of the Leased Premises. Tenant agrees to indemnify, defend (with counsel acceptable to Landlord) and hold Landlord harmless from and against any and all Claims and Losses brought against, sustained or incurred by Landlord by reason of Tenant's breach of the foregoing representation and warranty
- W. Tenant's Authority to Act. This Lease shall be executed for and on behalf of the Tenant pursuant to a resolution adopted by the Board of Park Commissioners of Tenant, at a regular meeting held ______, 2009, and signed by the officers therein designated as signatories and attested by the clerk of Tenant. A certified copy of such resolution shall be attached to this Lease and made a part hereof as evidence of the authority herein exercised by the undersigned officers executing the Lease on behalf of Tenant.

X. <u>Attached Exhibit B.</u> There are additional requirements that must be followed to ensure safety and criteria.

IN WITNESS WHEREOF, Landlord and Tenant have executed this Lease on the date first written above.

LANDLORD:

COMMONWEALTH EDISON COMPANY

By:

Michael E. Walker

Real Estate Management & Facilities

Unland & Weller

TENANT:

Cary Park Distric

Ву

Board President

ATTEST:

 \mathbf{B}^{r}

Board Secretary

Cary Park District

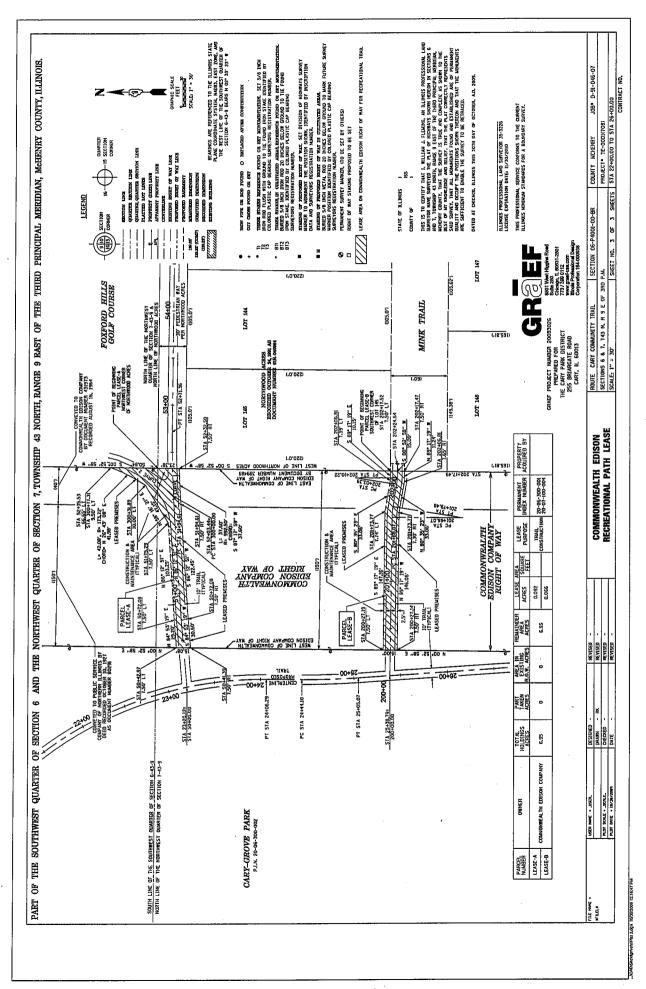
LIST OF EXHIBITS

- 1) Exhibit "A" Leased Premise"
- 2) Exhibit "B" Additional Requirements.

EXHIBIT "A"

(Leased Premises)

[to be attached]



Route:

Cary Community Trail

Section

County: Job No.:

McHenry D-91-046-07

Parcel:

0003PE-A

Stations
Owner:

50+41.39 to 52+35.53 Commonwealth Edison

Company

P.I.N.:

20-06-300-001

20-07-100-004

PARCEL DESCRIPTION

That part of the Commonwealth Edison Company Right of Way, in the Southwest Quarter of Section 6, and the Northwest Quarter of Section 7, Township 43 North, Range 9 East of the Third Principal Meridian, McHenry County, Illinois described as follows:

Beginning at the northwest corner of Northwood Acres, Recorded October 24, 1991 as Document Number 91R-040964, being also the intersection of the north line of said Northwest Quarter and the east line of said Right of Way; thence South 00 degrees 52 minutes 58 seconds West, on a bearing based on the Illinois State Plane Coordinate System, NAD '83 East Zone along said east Right of Way line, 23.38 feet to a point on a 992.50 foot radius curve concave southerly; thence westerly 37.60 feet along said curve, the chord of which bears South 87 degrees 17 minutes 59 seconds West, 37.60 feet; thence South 86 degrees 12 minutes 51 seconds West, 122.45 feet; thence South 84 degrees 53 minutes 19 seconds West, 30.60 feet to the west line of said Commonwealth Edison Company Right of Way; thence North 00 degrees 52 minutes 58 seconds East along said west Right of Way line, 15.08 feet; thence North 84 degrees 53 minutes 19 seconds East, 29.20 feet; thence North 86 degrees 12 minutes 51 seconds East, 103.29 feet; thence North 58 degrees 16 minutes 21 seconds East, 47.15 feet to a point on a 173.72 foot radius curve concave northwesterly: thence northeasterly 42.08 feet along said curve, the chord of which bears North 26 degrees 43 minutes 08 seconds East, 41.98 feet to said east Right of Way line; thence South 00 degrees 52 minutes 58 seconds West along said east line, 50.84 feet to the Point of Beginning.

Said parcel contains 0.092 acre, more or less.

Route:

Cary Community Trail

Section

County: Job No.: McHenry D-91-046-07

Parcel:

0003PE-A

Stations
Owner:

200+27.14 to 202+17.52 Commonwealth Edison

Company

P.I.N.:

20-07-100-004

PARCEL DESCRIPTION

That part of the Commonwealth Edison Company Right of Way, in the Northwest Quarter of Section 7, Township 43 North, Range 9 East of the Third Principal Meridian, McHenry County, Illinois described as follows:

Beginning at the southwest corner of Lot 145 in Northwood Acres, Recorded October 24, 1991 as Document Number 91R-040964; thence South 00 degrees 52 minutes 58 seconds West, on a bearing based on the Illinois State Plane Coordinate System, NAD '83 East Zone along the west line of said Northwood Acres, being also the east line of said Right of Way, 15.00 feet; thence North 89 degrees 17 minutes 19 seconds West, 11.24 feet; thence North 80 degrees 35 minutes 23 seconds West, 33.06 feet; thence North 89 degrees 17 minutes 19 seconds West, 146.06 feet to the west line of said Commonwealth Edison Company Right of Way; thence North 00 degrees 52 minutes 58 seconds East along said west line, 15.00 feet; thence South 89 degrees 17 minutes 19 seconds East, 147.16 feet; thence South 80 degrees 35 minutes 23 seconds East, 33.06 feet; thence South 89 degrees 17 minutes 19 seconds East, 10.15 feet to the Point of Beginning.

Said parcel contains 0.066 acre, more or less.

EXHIBIT "B" Additional Requirements

Cary Park District must adhere to the following criteria:

- 1. At all path R/W access points the Cary Park District must post highly visible signs within their leased area indication that motorized vehicle use is prohibited. Further, Cary Park District must take responsibility to ensure that motorized vehicular use does not occur.
- 2. The path surface for the Cary Park District project cannot use aggregate concrete or curbs. A crushed limestone or asphalt surface is acceptable.
- 3. Cary Park District proposed grade changes cannot exceed eight (8) inches within the right-of-way or must ensure that the existing drainage is not affected, water does not pool on ComEd's property or adjacent properties and ensure safety clearances are not violated. Also, due to a recent post-construction alignment and drainage issue with a trail, Granted is required to provide ComEd with "Final" drawings showing the as constructed alignment of the trail.
- 4. Any damage to ComEd's property caused by the Cary Park District will be repaired at the Cary Park District's expense.
- 5. Cary Park District cannot place obstructions on ComEd's property that will restrict ComEd's ability to access, operate and maintain existing and future transmission and distribution facilities.
- 6. Stationary metal objects on the south half of the R/W under the transmission conductors should be grounded to avoid induced voltages.
- 7. Cary Park District's equipment cannot exceed fourteen (14) feet in height on the right-of-way.
- 8. Cary Park District cannot leave construction equipment and materials on ComEd's property when there is no work activity.
- 11. When working in the vicinity of ComEd's electric transmission lines during the path installation, OSHA requirements must be followed.
- 12. Cary Park District must knowledge that ComEd uses heavy equipment and cannot be responsible for any damage to Cary Park District's facilities that may occur due to ComEd's right to access ComEd's property to operate and maintain new and existing transmission and distribution facilities.
- 13. Upon completion of Cary Park District's project, the Cary Park District must remove any equipment, construction debris and material from the right-of-way and restore any other disturbed areas of the right-of-way to their pre-construction condition.
- 14. Any requests for information by users of the Leased Premise concerning EMF and induced voltage issues that might affect users of the Leased Premises shall be addressed by the Tenant.
- 15. Any excavation of soil, must be removed by a contractor of choice.

State of Illinois Department of Transportation Bureau of Local Roads and Streets

SPECIAL PROVISION FOR COOPERATION WITH UTILITIES

Effective: January 1, 1999 Revised: January 1, 2007

All references to Sections or Articles in this specification shall be construed to mean specific Section or Article of the Standard Specifications for Road and Bridge Construction, adopted by the Department of Transportation.

Replace Article 105.07 of the Standard Specifications with the following:

"105.07 Cooperation with Utilities. The adjustment of utilities consists of the relocation, removal, replacement, rearrangements, reconstruction, improvement, disconnection, connection, shifting, new installation or altering of an existing utility facility in any manner.

When the plans or special provisions include information pertaining to the location of underground utility facilities, such information represents only the opinion of the Department as to the location of such utilities and is only included for the convenience of the bidder. The Department assumes no responsibility in respect to the sufficiency or the accuracy of the information shown on the plans relative to the location of the underground utility facilities.

Utilities which are to be adjusted shall be adjusted by the utility owner or the owner's representative or by the Contractor as a contract item. Generally, arrangements for adjusting existing utilities will be made by the Department prior to project construction; however, utilities will not necessarily be adjusted in advance of project construction and, in some cases, utilities will not be removed from the proposed construction limits. When utility adjustments must be performed in conjunction with construction, the utility adjustment work will be shown on the plans and/or covered by Special Provisions.

When the Contractor discovers a utility has not been adjusted by the owner or the owner's representative as indicated in the contract documents, or the utility is not shown on the plans or described in the Special Provisions as to be adjusted in conjunction with construction, the Contractor shall not interfere with said utility, and shall take proper precautions to prevent damage or interruption of the utility and shall promptly notify the Engineer of the nature and location of said utility.

All necessary adjustments, as determined by the Engineer, of utilities not shown on the plans or not identified by markers, will be made at no cost to the Contractor except traffic structures, light poles, etc., that are normally located within the proposed construction limits as hereinafter defined will not be adjusted unless required by the proposed improvement.

- (a) Limits of Proposed Construction for Utilities Paralleling the Roadway. For the purpose of this Article, limits of proposed construction for utilities extending in the same longitudinal direction as the roadway, shall be defined as follows:
 - (1) The horizontal limits shall be a vertical plane, outside of, parallel to, and 600 mm (2 ft) distant at right angles from the plan or revised slope limits.
 - In cases where the limits of excavation for structures are not shown on the plans, the horizontal limits shall be a vertical plane 1.2 m (4 ft) outside the edges of structure footings or the structure where no footings are required.
 - (2) The upper vertical limits shall be the regulations governing the roadbed clearance for the specific utility involved.
 - (3) The lower vertical limits shall be the top of the utility at the depth below the proposed grade as prescribed by the governing agency or the limits of excavation, whichever is less.
- (b) Limits of Proposed Construction for Utilities Crossing the Roadway. For the purpose of this Article, limits of proposed construction for utilities crossing the roadway in a generally transverse direction shall be defined as follows:
 - (1) Utilities crossing excavations for structures that are normally made by trenching such as sewers, underdrains, etc. and all minor structures such as manholes, inlets, foundations for signs, foundations for traffic signals, etc., the limits shall be the space to be occupied by the proposed permanent construction unless otherwise required by the regulations governing the specific utility involved.
 - (2) For utilities crossing the proposed site of major structures such as bridges, sign trusses, etc., the limits shall be as defined above for utilities extending in the same general direction as the roadway.

The Contractor may make arrangements for adjustment of utilities outside of the limits of proposed construction provided the Contractor furnishes the Department with a signed agreement with the utility owner covering the adjustments to be made. The cost of any adjustments made outside the limits of proposed construction shall be the responsibility of the Contractor unless otherwise provided.

The Contractor shall request all utility owners to field locate their facilities according to Article 107.31. The Engineer may make the request for location from the utility after receipt of notice from the Contractor. On request, the Engineer will make an inspection to verify that the utility company has field located its facilities, but will not assume responsibility for the accuracy of such work. The Contractor shall be responsible for maintaining the excavations or markers provided by the utility owners. This field location procedure may be waived if the utility owner has stated in writing to the Department it is satisfied the construction plans are sufficiently accurate. If the utility owner does not submit such statement to the Department, and they do not field locate their facilities in both horizontal and vertical alignment, the Engineer will authorize the Contractor in writing to proceed to locate the facilities in the most economical and reasonable manner, subject to the approval of the Engineer, and be paid according to Article 109.04.

The Contractor shall coordinate with any planned utility adjustment or new installation and the Contractor shall take all precautions to prevent disturbance or damage to utility facilities. Any failure on the part of the utility owner, or their representative, to proceed with any planned utility adjustment or new installation shall be reported promptly by the Contractor to the Engineer orally and in writing.

The Contractor shall take all necessary precautions for the protection of the utility facilities. The Contractor shall be responsible for any damage or destruction of utility facilities resulting from neglect, misconduct, or omission in the Contractor's manner or method of execution or nonexecution of the work, or caused by defective work or the use of unsatisfactory materials. Whenever any damage or destruction of a utility facility occurs as a result of work performed by the Contractor, the utility company will be immediately notified. The utility company will make arrangements to restore such facility to a condition equal to that existing before any such damage or destruction was done.

It is understood and agreed that the Contractor has considered in the bid all of the permanent and temporary utilities in their present and/or adjusted positions.

No additional compensation will be allowed for any delays, inconvenience, or damage sustained by the Contractor due to any interference from the said utility facilities or the operation of relocating the said utility facilities.

State of Illinois Department of Transportation Bureau of Local Roads and Streets

SPECIAL PROVISION FOR INSURANCE

Effective: February 1, 2007 Revised: August 1, 2007

All references to Sections or Articles in this specification shall be construed to mean specific Section or Article of the Standard Specifications for Road and Bridge Construction, adopted by the Department of Transportation.

The Contractor shall name the following entities as additional insured under the Contractor's general liability insurance policy in accordance with Article 107.27:

MeHenry County Village of Cary Cary Pack District	
Village of Cary	
Cary Pack District	

The entities listed above and their officers, employees, and agents shall be indemnified and held harmless in accordance with Article 107.26.

AMERICAN RECOVERY AND REINVESTMENT ACT PROVISIONS (BDE)

Effective: April 1, 2009

Required Contract Provision to Implement ARRA Section 902:

Section 902 of the American Recovery and Reinvestment Act (ARRA) of 2009 requires that each contract awarded using ARRA funds allow the U.S. Comptroller General and his representatives with the authority to:

- "(1) to examine any records of the Contractor or any of its subcontractors, or any State or local agency administering such contract, that directly pertain to, and involve transactions relating to, the contract or subcontract; and
- (2) to interview any officer or employee of the Contractor or any of its subcontractors, or of any State or local government agency administering the contract, regarding such transactions."

Accordingly, the Comptroller General and his representatives shall have the authority and rights as provided under Section 902 of the ARRA with respect to this contract, which is funded with funds made available under the ARRA. Section 902 further states that nothing in this section shall be interpreted to limit or restrict in any way any existing authority of the Comptroller General.

Notification of the Authority of the Inspector General:

Section 1515(a) of the ARRA provides authority for any representatives of the Inspector General to examine any records or interview any employee or officers working on this contract. The Contractor is advised that representatives of the inspector general have the authority to examine any record and interview any employee or officer of the Contractor, its subcontractors or other firms working on this contract. Section 1515(b) further provides that nothing in this section shall be interpreted to limit or restrict in any way any existing authority of an inspector general.

AMERICAN RECOVERY AND REINVESTMENT ACT SIGNING (BDE)

Effective: April 1, 2009 Revised: April 15, 2009

<u>Description</u>. This work shall consist of furnishing, fabricating and installing sign panels, complete with sign faces, legend, and supplemental panels according to Section 720 of the Standard Specifications and as specified herein.

<u>Materials</u>. The "Putting America to Work" sign shall be fabricated using Type AA or AZ fluorescent orange sheeting for the background material with black vinyl or black opaque ink legend, symbol and borders. The "American Recovery and Reinvestment Act" sign shall be fabricated using Type AP green sheeting for the background with Type AP white sheeting for the legend and border. A green translucent overlay film may also be used over white Type AP sheeting to fabricate the "American Recovery and Reinvestment Act" sign.


Sign Layout. See following attachment. The "Putting America to Work" sign shall be 84 in. x 18 in. The "American Recovery and Reinvestment Act" sign shall be 84 in x 60 in.

General. The signs shall be erected to applicable portions of Article 701.14 of the Standard Specifications. These signs shall be erected midway between the first and second warning signs as required by the traffic control plan and standards utilized for this project. If the second warning sign is defining a moving or intermittent operation, the sign may be maintained at a distance of 500 ft (150 m) beyond the first post mounted ROAD CONSTRUCTION AHEAD sign. The signs shall remain in place for the duration of the project. Upon completion of the project, the signs and posts shall be removed and shall remain the property of the Contractor.

<u>Basis of Payment</u>. This work will not be paid for separately but shall be included in the cost of Traffic Control items as shown on the plans.



PROJECT FUNDING SOURCE SIGN ASSEMBLY



NOTE: SIGN SHALL NOT BE INSTALLED WITHOUT PROJECT FUNDING SOURCE PLAQUE

Dimensions in inches

Α	В	С	n	F	F	G	И		к	1	М	N	q
120	84	1.5	.6	50	4.5	*D.*	3.75	6 (45 LC)	14.5	10	27.91 7	5	10.831
84	60	1	5	4 C	3.5	8 C*	3	40°(9 LC)	9,25	7	19,047	4	7.362
n	П	l c	T .	ři	l v	541		1 7		2 A	T on T		T
		(J.		161	υ	₩	Α	Y	4.	AA	BB	CC:	DD
14.087	8,106	11,556	49.42	2.742	5,258	46.904	6,812	46.76	22.472	8	16.288	5	30

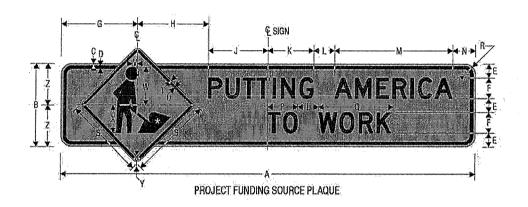
 EE	FF	ĢĠ
11	4.5	3
7.5	2.25	2.25

* Increase character spacing 50%

** See Piclograph

*** See Pictograph

COLORS: LEGEND, BORDER - WHITE (RETROREFLECTIVE)
BACKGROUND - GREEN (RETROREFLECTIVE)



NOTE: PLAQUE SHALL NOT BE INSTALLED WITHOUT SIGN

* See Standard Highway Signs Page 6-59 for symbol design.

Dimensions in inches

A	.8	G	C	E	F	G	Ħ	J	К	L	М	N	Р
120	24	0.625	0.875	4	6 D.	22.349	20,370	17.281	13.28	6.	34.22	6.5	8.765
84	18	0.375	0.625	3.5	4 D	16.607	15,686	9.707	10,667	4	22,813	5	5.843

	Q	R	.S	Ť	:U	γ	W	Х	Υ	Z
-	21.013	3:	24	0.375	0.625	1.5	11	8	1,5	12
	14,009	2.25	18	0.375	0.625	1	7	6	1.5	9

COLORS: LEGEND, BORDER — BLACK
BACKGROUND — ORANGE (RETROREFLECTIVE)



RECOVERY Vector-Based, Vinyl-Ready Pictograph

COLORS: LEGEND, OUTLINE BORDER BACKGROUND (UPPER)

LEGEND, OUTLINE - WHITE (RETROREFLECTIVE)
BORDER - BULE (RETROREFLECTIVE)
BACKGROUND (LOWER RIGHT) - RED (RETROREFLECTIVE)
BACKGROUND (LOWER LEFT) - GREEN (RETROREFLECTIVE)



USDOT TIGER Vector-Based, Vinyl-Ready Pictograph

COLORS: OUTLINE

OUTLINE
USDOT LEGEND
TIGER DIAGONALS

- WHITE (RETROREFLECTIVE)
- BLACK
- BLACK,
ORANGE (RETROREFLECTIVE)

ALKALI-SILICA REACTION FOR CAST-IN-PLACE CONCRETE (BDE)

Effective: August 1, 2007 Revised: January 1, 2009

<u>Description</u>. This special provision is intended to reduce the risk of a deleterious alkali-silica reaction in concrete exposed to humid or wet conditions. The special provision is not intended or adequate for concrete exposed to potassium acetate, potassium formate, sodium acetate or sodium formate. The special provision shall not apply to the dry environment (humidity less than 60 percent) found inside buildings for residential or commercial occupancy. The special provision shall also not apply to precast products or precast prestressed products.

Aggregate Expansion Values. Each coarse and fine aggregate will be tested by the Department for alkali reaction according to ASTM C 1260. The test will be performed with Type I or II cement having a total equivalent alkali content ($Na_2O + 0.658K_2O$) of 0.90 percent or greater. The Engineer will determine the assigned expansion value for each aggregate, and these values will be made available on the Department's Alkali-Silica Potential Reactivity Rating List. The Engineer may differentiate aggregate based on ledge, production method, gradation number, or other factors. An expansion value of 0.05 percent will be assigned to limestone or dolomite coarse aggregates and 0.03 percent to limestone or dolomite fine aggregates (manufactured stone sand); however the Department reserves the right to perform the ASTM C 1260 test.

<u>Aggregate Groups</u>. Each combination of aggregates used in a mixture will be assigned to an aggregate group. The point at which the coarse aggregate and fine aggregate expansion values intersect in the following table will determine the group.

	AGGREGATE (ROUPS				
Coarse Aggregate or Coarse Aggregate Blend	or					
ASTM C 1260 Expansion	A ≤ 0.16%	STM C 1260 Expansi	on > 0.27%			
≤ 0.16%	Group I	Group II	Group III			
> 0.16% - 0.27%	Group II	Group II	Group III			
> 0.27%	Group III	Group III	Group IV			

<u>Mixture Options</u>. Based upon the aggregate group, the following mixture options shall be used; however, the Department may prohibit a mixture option if field performance shows a deleterious alkali-silica reaction or Department testing indicates the mixture may experience a deleterious alkali-silica reaction.

Group I - Mixture options are not applicable. Use any cement or finely divided mineral.

Group II - Mixture options 1, 2, 3, 4, or 5 shall be used.

Group III - Mixture options 1, 2 and 3 combined, 4, or 5 shall be used.

Group IV - Mixture options 1, 2 and 4 combined, or 5 shall be used.

For Class PP-3 concrete the mixture options are not applicable, and any cement may be used with the specified finely divided minerals.

a) Mixture Option 1. The coarse or fine aggregates shall be blended to place the material in a group that will allow the selected cement or finely divided mineral to be used.

When a coarse or fine aggregate is blended, the weighted expansion value shall be calculated separately for the coarse and fine aggregate as follows:

Weighted Expansion Value = $(a/100 \times A) + (b/100 \times B) + (c/100 \times C) + ...$

Where: a, b, c... = percentage of aggregate in the blend; A, B, C... = expansion value for that aggregate.

- b) Mixture Option 2. A finely divided mineral shall be used as described in 1), 2), 3), or 4) that follow. The replacement ratio is defined as "finely divided mineral:portland cement".
 - 1) Class F Fly Ash. For Class PV, BS, MS, DS, SC, and SI concrete and cement aggregate mixture II (CAM II), Class F fly ash shall replace 15 percent of the portland cement at a minimum replacement ratio of 1.5:1.
 - 2) Class C Fly Ash. For Class PV, MS, SC, and SI Concrete, Class C fly ash with 18 percent to less than 26.5 percent calcium oxide content, and less than 2.0 percent loss on ignition, shall replace 20 percent of the portland cement at a minimum replacement ratio of 1:1; or at a minimum replacement ratio of 1.25:1 if the loss on ignition is 2.0 percent or greater. Class C fly ash with less than 18 percent calcium oxide content shall replace 20 percent of the portland cement at a minimum replacement ratio of 1.25:1.

For Class PP-1, RR, BS, and DS concrete and CAM II, Class C fly ash with less than 26.5 percent calcium oxide content shall replace 15 percent of the portland cement at a minimum replacement ratio of 1.5:1.

3) Ground Granulated Blast-Furnace Slag. For Class PV, BS, MS, SI, DS, and SC concrete, ground granulated blast-furnace slag shall replace 25 percent of the portland cement at a minimum replacement ratio of 1:1.

For Class PP-1 and RR concrete, ground granulated blast-furnace slag shall replace 15 percent of the portland cement at a minimum replacement ratio of 1.5:1.

For Class PP-2, ground granulated blast-furnace slag shall replace 25 to 30 percent of the portland cement at a minimum replacement ratio of 1:1.

- 4) Microsilica or High Reactivity Metakaolin. Microsilica solids or high reactivity metakaolin shall be added to the mixture at a minimum 25 lb/cu yd (15 kg/cu m) or 27 lb/cu yd (16 kg/cu m) respectively.
- c) Mixture Option 3. The cement used shall have a maximum total equivalent alkali content $(Na_2O + 0.658K_2O)$ of 0.60 percent. When aggregate in Group II is involved, any finely divided mineral may be used with a portland cement.
- d) Mixture Option 4. The cement used shall have a maximum total equivalent alkali content (Na₂O + 0.658K₂O) of 0.45 percent. When aggregate in Group II or III is involved, any finely divided mineral may be used with a portland cement.
- e) Mixture Option 5. The proposed cement or finely divided mineral may be used if the ASTM C 1567 expansion value is ≤ 0.16 percent when performed on the aggregate in the concrete mixture with the highest ASTM C 1260 test result. The ASTM C 1567 test will be valid for two years, unless the Engineer determines the materials have changed significantly. For latex concrete, the ASTM C 1567 test shall be performed without the latex. The 0.20 percent autoclave expansion limit in ASTM C 1567 shall not apply.

If during the two year time period the Contractor needs to replace the cement, and the replacement cement has an equal or lower total equivalent alkali content $(Na_2O + 0.658K_2O)$, a new ASTM C 1567 test will not be required.

Testing. If an individual aggregate has an ASTM C 1260 expansion value > 0.16 percent, an ASTM C 1293 test may be performed by the Contractor to evaluate the Department's ASTM C 1260 test result. The ASTM C 1293 test shall be performed with Type I or II cement having a total equivalent alkali content (Na₂O + 0.658K₂O) of 0.80 percent or greater. The interior vertical wall of the ASTM C 1293 recommended container (pail) shall be half covered with a wick of absorbent material consisting of blotting paper. If the testing laboratory desires to use an alternate container or wick of absorbent material, ASTM C 1293 test results with an alkali-reactive aggregate of known expansion characteristics shall be provided to the Engineer for review and approval. If the expansion is less than 0.040 percent after one year, the aggregate will be assigned an ASTM C 1260 expansion value of 0.08 percent that will be valid for two years, unless the Engineer determines the aggregate has changed significantly.

The Engineer reserves the right to verify a Contractor's ASTM C 1293 or 1567 test result. The Engineer will not accept the result if the precision and bias for the test methods are not met.

The laboratory performing the ASTM C 1567 test shall either be accredited by the AASHTO Materials Reference Laboratory (AMRL) for ASTM C 227 under Portland Cement Concrete or Aggregate; or shall be inspected for Hydraulic Cement - Physical Tests by the Cement and Concrete Reference Laboratory (CCRL) and shall be approved by the Department. The laboratory performing the ASTM C 1293 test shall be inspected for Portland Cement Concrete by CCRL and shall be approved by the Department.

APPROVAL OF PROPOSED BORROW AREAS, USE AREAS, AND/OR WASTE AREAS INSIDE ILLINOIS STATE BORDERS (BDE)

Effective: November 1, 2008

Revise the title of Article 107.22 of the Standard Specifications to read:

"107.22 Approval of Proposed Borrow Areas, Use Areas, and/or Waste Areas Inside Illinois State Borders."

Add the following sentence to the end of the first paragraph of Article 107.22 of the Standard Specifications:

"Proposed borrow areas, use areas, and/or waste areas outside of Illinois shall comply with Article 107.01."

BITUMINOUS MATERIALS COST ADJUSTMENTS (BDE) (RETURN FORM WITH BID)

Effective: November 2, 2006

Revised: April 1, 2009

<u>Description</u>. Bituminous material cost adjustments will be made to provide additional compensation to the Contractor, or credit to the Department, for fluctuations in the cost of bituminous materials when optioned by the Contractor. The adjustments shall apply to permanent and temporary hot-mix asphalt (HMA) mixtures, bituminous surface treatments (cover and seal coats), and pavement preservation type surface treatments. The adjustments shall not apply to bituminous prime coats, tack coats, crack filling/sealing, or joint filling/sealing.

The bidder shall indicate on the attached form whether or not this special provision will be part of the contract and submit the completed form with his/her bid. Failure to submit the form, or failure to fill out the form completely, shall make this contract exempt of bituminous materials cost adjustments.

Method of Adjustment. Bituminous materials cost adjustments will be computed as follows.

 $CA = (BPI_P - BPI_I) \times (\%AC_V / 100) \times Q$

Where: CA = Cost Adjustment, \$.

BPI_P = Bituminous Price Index, as published by the Department for the month the work is performed, \$/ton (\$/metric ton).

BPI_L = Bituminous Price Index, as published by the Department for the month prior to the letting, \$/ton (\$/metric ton).

%AC_V = Percent of virgin Asphalt Cement in the Quantity being adjusted. For HMA mixtures, the % AC_V will be determined from the adjusted job mix formula. For bituminous materials applied, a performance graded or cutback asphalt will be considered to be 100% AC_V and undiluted emulsified asphalt will be considered to be 65% AC_V.

Q = Authorized construction Quantity, tons (metric tons) (see below).

For HMA mixtures measured in square yards: Q, tons = A x D x (G_{mb} x 46.8) / 2000. For HMA mixtures measured in square meters: Q, metric tons = A x D x (G_{mb} x 24.99) / 1000. When computing adjustments for full-depth HMA pavement, separate calculations will be made for the binder and surface courses to account for their different G_{mb} and % AC_{V} .

For bituminous materials measured in gallons:

Q, tons = $V \times 8.33$ lb/gal x SG / 2000

For bituminous materials measured in liters:

Q, metric tons = $V \times 1.0 \text{ kg/L} \times \text{SG} / 1000$

Where: A = Area of the HMA mixture, sq yd (sq m).

D = Depth of the HMA mixture, in. (mm).

 G_{mb} = Average bulk specific gravity of the mixture, from the approved mix design.

V = Volume of the bituminous material, gal (L).

SG = Specific Gravity of bituminous material as shown on the bill of lading.

<u>Basis of Payment</u>. Bituminous materials cost adjustments may be positive or negative but will only be made when there is a difference between the BPI_L and BPI_P in excess of five percent, as calculated by:

Percent Difference = $\{(BPI_L - BPI_P) \div BPI_L\} \times 100$

Bituminous materials cost adjustments will be calculated for each calendar month in which applicable bituminous material is placed; and will be paid or deducted when all other contract requirements for the work placed during the month are satisfied. The adjustments shall not apply during contract time subject to liquidated damages for completion of the entire contract.

Return With Bid

ILLINOIS DEPARTMENT OF TRANSPORTATION

80173

OPTION FOR BITUMINOUS MATERIALS COST ADJUSTMENTS

The bidder shall submit this completed form with his/her bid. Failure to submit the form, or failure to fill out the form completely, shall make this contract exempt of bituminous materials cost adjustments. After award, this form, when submitted, shall become part of the contract.

Contract No.	.:					
Company Na	ame:	. .				
Contractor's	Option	<u>n</u> :				
ls your comp	any opt	ing to inc	clude this spe	cial provision	on as part of the contract?	
	Yes		No			
Signature: _					Date:	
						,

CEMENT (BDE)

Effective: January 1, 2007 Revised: April 1, 2009

Revise Section 1001 of the Standard Specifications to read:

"SECTION 1001. CEMENT

1001.01 Cement Types. Cement shall be according to the following.

(a) Portland Cement. Acceptance of portland cement shall be according to the current Bureau of Materials and Physical Research's Policy Memorandum, "Portland or Blended Cement Acceptance Procedure for Qualified and Non-Qualified Plants".

Portland cement shall be according to ASTM C 150, and shall meet the standard physical and chemical requirements. Type I or Type II may be used for cast-in-place, precast, and precast prestressed concrete. Type III may be used according to Article 1020.04, or when approved by the Engineer. All other cements referenced in ASTM C 150 may be used when approved by the Engineer.

The total of all organic processing additions shall be a maximum of 1.0 percent by weight (mass) of the cement. The total of all inorganic processing additions shall be a maximum of 4.0 percent by weight (mass) of the cement. However, a cement kiln dust inorganic processing addition shall be limited to a maximum of 1.0 percent. Organic processing additions shall be limited to grinding aids that improve the flowability of cement, reduce pack set, and improve grinding efficiency. Inorganic processing additions shall be limited to granulated blast-furnace slag according to the chemical requirements of AASHTO M 302, Class C fly ash according to the chemical requirements of AASHTO M 295, and cement kiln dust.

(b) Portland-Pozzolan Cement. Acceptance of portland-pozzolan cement shall be according to the current Bureau of Materials and Physical Research's Policy Memorandum, "Portland or Blended Cement Acceptance Procedure for Qualified and Non-Qualified Plants".

Portland-pozzolan cement shall be according to ASTM C 595 and shall meet the standard physical and chemical requirements. Type IP may be used for cast-in-place, precast, and precast prestressed concrete, except when Class PP concrete is used. The pozzolan constituent for Type IP shall be a maximum of 21 percent of the weight (mass) of the portland-pozzolan cement.

For cast-in-place construction, portland-pozzolan cement shall not be used in concrete mixtures when the air temperature is below 40 °F (4 °C) without permission of the Engineer. If permission is given, the mix design strength requirement may require the Contractor to increase the cement or eliminate the cement factor reduction for a water-

reducing or high range water-reducing admixture which is permitted according to Article 1020.05(b).

The total of all organic processing additions shall be a maximum of 1.0 percent by weight (mass) of the cement. Organic processing additions shall be limited to grinding aids as defined in (a) above. Inorganic processing additions shall be limited to cement kiln dust at a maximum of 1.0 percent.

(c) Portland Blast-Furnace Slag Cement. Acceptance of portland blast-furnace slag cement shall be according to the current Bureau of Materials and Physical Research's Policy Memorandum, "Portland or Blended Cement Acceptance Procedure for Qualified and Non-Qualified Plants".

Portland blast-furnace slag cement shall be according to ASTM C 595 and shall meet the standard physical and chemical requirements. Type IS portland blast-furnace slag cement may be used for cast-in-place, precast, and precast prestressed concrete, except when Class PP concrete is used. The blast-furnace slag constituent for Type IS shall be a maximum of 25 percent of the weight (mass) of the portland blast-furnace slag cement

For cast-in-place construction, portland blast-furnace slag cement shall not be used in concrete mixtures when the air temperature is below 40 °F (4 °C) without permission of the Engineer. If permission is given, the mix design strength requirement may require the Contractor to increase the cement or eliminate the cement factor reduction for a water-reducing or high range water-reducing admixture which is permitted according to Article 1020.05(b).

The total of all organic processing additions shall be a maximum of 1.0 percent by weight (mass) of the cement. Organic processing additions shall be limited to grinding aids as defined in (a) above. Inorganic processing additions shall be limited to cement kiln dust at a maximum of 1.0 percent.

- (d) Rapid Hardening Cement. Rapid hardening cement shall be used according to Article 1020.04 or when approved by the Engineer. The cement shall be on the Department's current "Approved List of Packaged, Dry, Rapid Hardening Cementitious Materials for Concrete Repairs", and shall be according to the following.
 - (1) The cement shall have a maximum final set of 25 minutes, according to Illinois Modified ASTM C 191.
 - (2) The cement shall have a minimum compressive strength of 2000 psi (13,800 kPa) at 3.0 hours, 3200 psi (22,100 kPa) at 6.0 hours, and 4000 psi (27,600 kPa) at 24.0 hours, according to Illinois Modified ASTM C 109.
 - (3) The cement shall have a maximum drying shrinkage of 0.050 percent at seven days, according to Illinois Modified ASTM C 596.

- (4) The cement shall have a maximum expansion of 0.020 percent at 14 days, according to Illinois Modified ASTM C 1038.
- (5) The cement shall have a minimum 80 percent relative dynamic modulus of elasticity; and shall not have a weight (mass) gain in excess of 0.15 percent or a weight (mass) loss in excess of 1.0 percent, after 100 cycles, according to AASHTO T 161, Procedure B.
- (e) Calcium Aluminate Cement. Calcium aluminate cement shall be used only where specified by the Engineer. The cement shall meet the standard physical requirements for Type I cement according to ASTM C 150, except the time of setting shall not apply. The chemical requirements shall be determined according to ASTM C 114 and shall be as follows: minimum 38 percent aluminum oxide (Al₂O₃), maximum 42 percent calcium oxide (CaO), maximum 1 percent magnesium oxide (MgO), maximum 0.4 percent sulfur trioxide (SO₃), maximum 1 percent loss on ignition, and maximum 3.5 percent insoluble residue.
- **1001.02 Uniformity of Color.** Cement contained in single loads or in shipments of several loads to the same project shall not have visible differences in color.
- **1001.03 Mixing Brands and Types.** Different brands or different types of cement from the same manufacturing plant, or the same brand or type from different plants shall not be mixed or used alternately in the same item of construction unless approved by the Engineer.
- 1001.04 Storage. Cement shall be stored and protected against damage, such as dampness which may cause partial set or hardened lumps. Different brands or different types of cement from the same manufacturing plant, or the same brand or type from different plants shall be kept separate."

CONCRETE ADMIXTURES (BDE)

Effective: January 1, 2003 Revised: April 1, 2009

Replace the first paragraph of Article 1020.05(b) of the Standard Specifications to read:

"(b) Admixtures. The use of admixtures to increase the workability or to accelerate the hardening of the concrete will be permitted when approved by the Engineer. Admixture dosages shall result in the mixture meeting the specified plastic and hardened properties. The Department will maintain an Approved List of Corrosion Inhibitors. Corrosion inhibitor dosage rates shall be according to Article 1020.05(b)(12). Department will also maintain an Approved List of Concrete Admixtures, and an admixture technical representative shall be consulted when determining an admixture dosage from this list. The dosage shall be within the range indicated on the approved list unless the influence by other admixtures, jobsite conditions (such as a very short haul time), or other circumstances warrant a dosage outside the range. The Engineer shall be notified when a dosage is proposed outside the range. To determine an admixture dosage, air temperature, concrete temperature, cement source and quantity, finely divided mineral sources(s) and quantity, influence of other admixtures, haul time, placement conditions, and other factors as appropriate shall be considered. Engineer may request the Contractor to have a batch of concrete mixed in the lab or field to verify the admixture dosage is correct. An admixture dosage or combination of admixture dosages shall not delay the initial set of concrete by more than one hour. When a retarding admixture is required or appropriate for a bridge deck or bridge deck overylay pour, the initial set time shall be delayed until the deflections due to the concrete dead load are no longer a concern for inducing cracks in the completed work. However, a retarding admixture shall not be used to further extend the pour time and justify the alteration of a bridge deck pour sequence.

When determining water in admixtures for water/cement ratio, the Contractor shall calculate 70 percent of the admixture dosage as water, except a value of 50 percent shall be used for a latex admixture used in bridge deck latex concrete overlays."

Revise Section 1021 of the Standard Specifications to read:

"SECTION 1021. CONCRETE ADMIXTURES

1021.01General. Admixtures shall be furnished in liquid form ready for use. The admixtures shall be delivered in the manufacturer's original containers, bulk tank trucks or such containers or tanks as are acceptable to the Engineer. Delivery shall be accompanied by a ticket which clearly identifies the manufacturer and trade name of the material. Containers shall be readily identifiable as to manufacturer and trade name of the material they contain.

Corrosion inhibitors will be maintained on the Department's Approved List of Corrosion Inhibitors. All other concrete admixture products will be maintained on the Department's

Approved List of Concrete Admixtures. For the admixture submittal, a report prepared by an independent laboratory accredited by the AASHTO Materials Reference Laboratory (AMRL) for Portland Cement Concrete shall be provided. The report shall show the results of physical tests conducted no more than five years prior to the time of submittal, according to applicable specifications. However, for corrosion inhibitors the ASTM G 109 test information specified in ASTM C 1582 is not required to be from and independent lab. All other information in ASTM C 1582 shall be from and independent lab.

Tests shall be conducted using materials and methods specified on a "test" concrete and a "reference" concrete, together with a certification that no changes have been made in the formulation of the material since the performance of the tests. Per the manufacturer's option, the cement content for all required tests shall either be according to applicable specifications or 5.65 cwt/cu yd (335 kg/cu m). Compressive strength test results for six months and one year will not be required.

Prior to the approval of an admixture, the Engineer reserves the right to request a sample for testing. The test and reference concrete mixtures tested by the Engineer will contain a cement content of 5.65 cwt/cu yd (335 kg/cu m). For freeze-thaw testing, the Department will perform the test according to AASHTO T 161, Procedure B. The flexural strength test will be performed according to AASHTO T 177. If the Engineer decides to test the admixture, the manufacturer shall submit AASHTO T 197 water content and set time test results on the standard cement used by the Department. The test and reference concrete mixture shall contain a cement content of 5.65 cwt/cu yd (335 kg/cu m). The manufacturer may select their lab or an independent lab to perform this testing. The laboratory is not required to be accredited by AASHTO.

The manufacturer shall include in the submittal the following admixture information: the manufacturing range for specific gravity, the midpoint and manufacturing range for residue by oven drying, and the manufacturing range for pH. The submittal shall also include an infrared spectrophotometer trace no more than five years old.

For air-entraining admixtures according to Article 1021.02, the specific gravity allowable manufacturing range shall be established by the manufacturer and the test method shall be according to ASTM C 494. For residue by oven drying and pH, the allowable manufacturing range and test methods shall be according to ASTM C 260.

For admixtures according to Articles 1021.03, 1021.04, 1021.05, 1021.06, and 1021.07, the pH allowable manufacturing range shall be established by the manufacturer and the test method shall be according to ASTM E 70. For specific gravity and residue by oven drying, the allowable manufacturing range and test methods shall be according to ASTM C 494.

When test results are more than seven years old, the manufacturer shall re-submit the infrared spectrophotometer trace and the report prepared by an independent laboratory accredited by AASHTO.

All admixtures, except chloride-based accelerators, shall contain a maximum of 0.3 percent chloride by weight (mass).

Random field samples may be taken by the Department to verify an admixture meets specification. A split sample will be provided to the manufacturer if requested. Admixtures that do not meet specification requirements or an allowable manufacturing range established by the manufacturer shall be replaced with new material.

1021.02Air-Entraining Admixtures. Air-entraining admixtures shall be according to AASHTO M 154.

1021.03Retarding and Water-Reducing Admixtures. The admixture shall be according to the following.

- (a) The retarding admixture shall be according to AASHTO M 194, Type B (retarding) or Type D (water-reducing and retarding).
- (b) The water-reducing admixture shall be according to AASHTO M 194, Type A.
- (c) The high range water-reducing admixture shall be according to AASHTO M 194, Type F (high range water-reducing) or Type G (high range water-reducing and retarding).
- **1021.04Accelerating Admixtures.** The admixture shall be according to AASHTO M 194, Type C (accelerating) or Type E (water reducing and accelerating).
- 1021.05Self-Consolidating Admixtures. The self-consolidating admixture system shall consist of either a high range water-reducing admixture only or a high range water-reducing admixture combined with a separate viscosity modifying admixture. The one or two component admixture system shall be capable of producing a concrete mixture that can flow around reinforcement and consolidate under its own weight without additional effort and without segregation.

The high range water-reducing admixture shall be according to AASHTO M 194, Type F.

The viscosity modifying admixture shall be according to ASTM C 494, Type S (specific performance).

- 1021.06Rheology-Controlling Admixture. The rheology-controlling admixture shall be capable of producing a concrete mixture with a lower yield stress that will consolidate easier for slipform applications used by the Contractor. The rheology-controlling admixture shall be according to ASTM C 494, Type S (specific performance).
- **1021.07 Corrosion Inhibitor.** The corrosion inhibitor shall be according to one of the following.

- (a) Calcium Nitrite. The corrosion inhibitor shall contain a minimum 30 percent calcium nitrite by weight (mass) of solution, and shall comply with the requirements of AASHTO M 194, Type C (accelerating).
- (b) Other Materials. The corrosion inhibitor shall be according to ASTM C 1582."

CONSTRUCTION AIR QUALITY - DIESEL VEHICLE EMISSIONS CONTROL (BDE)

Effective: April 1, 2009 Revised: July 1, 2009

<u>Diesel Vehicle Emissions Control</u>. The reduction of construction air emissions shall be accomplished by using cleaner burning diesel fuel. The term "equipment" refers to any and all diesel fuel powered devices rated at 50 hp and above, to be used on the project site in excess of seven calendar days over the course of the construction period on the project site (including any "rental" equipment).

All equipment on the jobsite, with engine ratings of 50 hp and above, shall be required to: use Ultra Low Sulfur Diesel fuel (ULSD) exclusively (15 ppm sulfur content or less).

Diesel powered equipment in non-compliance will not be allowed to be used on the project site, and is also subject to a notice of non-compliance as outlined below.

The Contractor shall submit copies of monthly summary reports and include certified copies of the ULSD diesel fuel delivery slips for diesel fuel delivered to the jobsite for the reporting time period, noting the quantity of diesel fuel used.

If any diesel powered equipment is found to be in non-compliance with any portion of this specification, the Engineer will issue the Contractor a notice of non-compliance and identify an appropriate period of time, as outlined below under environmental deficiency deduction, in which to bring the equipment into compliance or remove it from the project site.

Any costs associated with bringing any diesel powered equipment into compliance with these diesel vehicle emissions controls shall be considered as included in the contract unit prices bid for the various items of work involved and no additional compensation will be allowed. The Contractor's compliance with this notice and any associated regulations shall also not be grounds for a claim.

<u>Environmental Deficiency Deduction</u>. When the Engineer is notified, or determines that an environmental control deficiency exists, he/she will notify the Contractor in writing, and direct the Contractor to correct the deficiency within a specified time period. The specified time-period, which begins upon Contractor notification, will be from 1/2 hour to 24 hours long, based on the urgency of the situation and the nature of the deficiency. The Engineer shall be the sole judge regarding the time period.

The deficiency will be based on lack of repair, maintenance and diesel vehicle emissions control.

If the Contractor fails to correct the deficiency within the specified time frame, a daily monetary deduction will be imposed for each calendar day or fraction thereof the deficiency continues to exist. The calendar day(s) will begin when the time period for correction is exceeded and end

with the Engineer's written acceptance of the correction. The daily monetary deduction will be \$1,000.00 for each deficiency identified.

If a Contractor or subcontractor accumulates three environmental deficiency deductions in a contract period, the Contractor will be shutdown until the deficiency is corrected. Such a shutdown will not be grounds for any extension of contract time, waiver of penalties, or be grounds for any claim.

CONSTRUCTION AIR QUALITY - IDLING RESTRICTIONS (BDE)

Effective: April 1, 2009

Idling Restrictions. The Contractor shall establish truck-staging areas for all diesel powered vehicles that are waiting to load or unload material at the jobsite. Staging areas shall be located where the diesel emissions from the equipment will have a minimum impact on adjacent sensitive receptors. The Department will review the selection of staging areas, whether within or outside the existing highway right-of-way, to avoid locations near sensitive areas or populations to the extent possible. Sensitive receptors include, but are not limited to, hospitals, schools, residences, motels, hotels, daycare facilities, elderly housing and convalescent facilities. Diesel powered engines shall also be located as far away as possible from fresh air intakes, air conditioners, and windows. The Engineer will approve staging areas before implementation.

Diesel powered vehicle operators may not cause or allow the motor vehicle, when it is not in motion, to idle for more than a total of 10 minutes within any 60 minute period, except under any of the following circumstances:

- 1) The motor vehicle has a gross vehicle weight rating of less than 8000 lb (3630 kg).
- 2) The motor vehicle idles while forced to remain motionless because of on-highway traffic, an official traffic control device or signal, or at the direction of a law enforcement official.
- 3) The motor vehicle idles when operating defrosters, heaters, air conditioners, or other equipment solely to prevent a safety or health emergency.
- 4) A police, fire, ambulance, public safety, other emergency or law enforcement motor vehicle, or any motor vehicle used in an emergency capacity, idles while in an emergency or training mode and not for the convenience of the vehicle operator.
- 5) The primary propulsion engine idles for maintenance, servicing, repairing, or diagnostic purposes if idling is necessary for such activity.
- 6) A motor vehicle idles as part of a government inspection to verify that all equipment is in good working order, provided idling is required as part of the inspection.
- 7) When idling of the motor vehicle is required to operate auxiliary equipment to accomplish the intended use of the vehicle (such as loading, unloading, mixing, or processing cargo; controlling cargo temperature; construction operations, lumbering operations; oil or gas well servicing; or farming operations), provided that this exemption does not apply when the vehicle is idling solely for cabin comfort or to operate non-essential equipment such as air conditioning, heating, microwave ovens, or televisions.
- 8) When the motor vehicle idles due to mechanical difficulties over which the operator has no control.
- 9) The outdoor temperature is less than 32 °F (0 °C) or greater than 80 °F (26 °C).

When the outdoor temperature is greater than or equal to 32 °F (0 °C) or less than or equal to 80 °F (26 °C), a person who operates a motor vehicle operating on diesel fuel shall not cause or allow the motor vehicle to idle for a period greater than 30 minutes in any 60 minute period while waiting to weigh, load, or unload cargo or freight, unless the vehicle is in a line of vehicles that regularly and periodically moves forward.

The above requirements do not prohibit the operation of an auxiliary power unit or generator set as an alternative to idling the main engine of a motor vehicle operating on diesel fuel.

<u>Environmental Deficiency Deduction</u>. When the Engineer is notified, or determines that an environmental control deficiency exists based on non-compliance with the idling restrictions, he/she will notify the Contractor, and direct the Contractor to correct the deficiency.

If the Contractor fails to correct the deficiency a monetary deduction will be imposed. The monetary deduction will be \$1,000.00 for each deficiency identified.

DISADVANTAGED BUSINESS ENTERPRISE PARTICIPATION (BDE)

Effective: September 1, 2000 Revised: January 1, 2010

<u>FEDERAL OBLIGATION</u>. The Department of Transportation, as a recipient of federal financial assistance, is required to take all necessary and reasonable steps to ensure nondiscrimination in the award and administration of contracts. Consequently, the federal regulatory provisions of 49 CFR part 26 apply to this contract concerning the utilization of disadvantaged business enterprises. For the purposes of this Special Provision, a disadvantaged business enterprise (DBE) means a business certified by the Department in accordance with the requirements of 49 CFR part 26 and listed in the Illinois Unified Certification Program (IL UCP) DBE Directory.

STATE OBLIGATION. This Special Provision will also be used by the Department to satisfy the requirements of the Business Enterprise for Minorities, Females, and Persons with Disabilities Act, 30 ILCS 575. When this Special Provision is used to satisfy state law requirements on 100 percent state-funded contracts, the federal government has no involvement in such contracts (not a federal-aid contract) and no responsibility to oversee the implementation of this Special Provision by the Department on those contracts. DBE participation on 100 percent state-funded contracts will not be credited toward fulfilling the Department's annual overall DBE goal required by the US Department of Transportation to comply with the federal DBE program requirements.

<u>CONTRACTOR ASSURANCE</u>. The Contractor makes the following assurance and agrees to include the assurance in each subcontract that the Contractor signs with a subcontractor:

The Contractor, subrecipient, or subcontractor shall not discriminate on the basis of race, color, national origin, or sex in the performance of this contract. The Contractor shall carry out applicable requirements of 49 CFR part 26 in the award and administration of contracts funded in whole or in part with federal or state funds. Failure by the Contractor to carry out these requirements is a material breach of this contract, which may result in the termination of this contract or such other remedy as the recipient deems appropriate.

OVERALL GOAL SET FOR THE DEPARTMENT. As a requirement of compliance with 49 CFR part 26, the Department has set an overall goal for DBE participation in its federally assisted contracts. That goal applies to all federal-aid funds the Department will expend in its federally assisted contracts for the subject reporting fiscal year. The Department is required to make a good faith effort to achieve the overall goal. The dollar amount paid to all approved DBE companies performing work called for in this contract is eligible to be credited toward fulfillment of the Department's overall goal.

CONTRACT GOAL TO BE ACHIEVED BY THE CONTRACTOR. This contract includes a specific DBE utilization goal established by the Department. The goal has been included because the Department has determined that the work of this contract has subcontracting opportunities that may be suitable for performance by DBE companies. This determination is based on an assessment of the type of work, the location of the work, and the availability of DBE companies to do a part of the work. The assessment indicates that, in the absence of unlawful discrimination, and in an arena of fair and open competition, DBE companies can be expected to perform ______% of the work. This percentage is set as the DBE participation

goal for this contract. Consequently, in addition to the other award criteria established for this contract, the Department will only award this contract to a bidder who makes a good faith effort to meet this goal of DBE participation in the performance of the work. A bidder makes a good faith effort for award consideration if either of the following is done in accordance with the procedures set forth in this Special Provision:

- (a) The bidder documents that enough DBE participation has been obtained to meet the goal; or
- (b) The bidder documents that a good faith effort has been made to meet the goal, even though the effort did not succeed in obtaining enough DBE participation to meet the goal.

<u>DBE LOCATOR REFERENCES</u>. Bidders may consult the IL UCP DBE Directory as a reference source for DBE-certified companies. In addition, the Department maintains a letting and item specific DBE locator information system whereby DBE companies can register their interest in providing quotes on particular bid items advertised for letting. Information concerning DBE companies willing to quote work for particular contracts may be obtained by contacting the Department's Bureau of Small Business Enterprises at telephone number (217)785-4611, or by visiting the Department's web site at www.dot.il.gov.

<u>BIDDING PROCEDURES</u>. Compliance with this Special Provision is a material bidding requirement. The failure of the bidder to comply will render the bid not responsive.

- (a) The bidder shall submit a Disadvantaged Business Utilization Plan on Department forms SBE 2025 and 2026 with the bid.
- (b) The Utilization Plan shall indicate that the bidder either has obtained sufficient DBE participation commitments to meet the contract goal or has not obtained enough DBE participation commitments in spite of a good faith effort to meet the goal. The Utilization Plan shall further provide the name, telephone number, and telefax number of a responsible official of the bidder designated for purposes of notification of plan approval or disapproval under the procedures of this Special Provision.
- (c) The Utilization Plan shall include a DBE Participation Commitment Statement, Department form SBE 2025, for each DBE proposed for the performance of work to achieve the contract goal. For bidding purposes, submission of the completed SBE 2025 forms, signed by the DBEs and faxed to the bidder will be acceptable as long as the original is available and provided upon request. All elements of information indicated on the said form shall be provided, including but not limited to the following:
 - (1) The names and addresses of DBE firms that will participate in the contract;
 - (2) A description, including pay item numbers, of the work each DBE will perform;
 - (3) The dollar amount of the participation of each DBE firm participating. The dollar amount of participation for identified work shall specifically state the quantity, unit price, and total subcontract price for the work to be completed by the DBE. If partial

- pay items are to be performed by the DBE, indicate the portion of each item, a unit price where appropriate and the subcontract price amount;
- (4) DBE Participation Commitment Statements, form SBE 2025, signed by the bidder and each participating DBE firm documenting the commitment to use the DBE subcontractors whose participation is submitted to meet the contract goal;
- (5) If the bidder is a joint venture comprised of DBE companies and non-DBE companies, the plan must also include a clear identification of the portion of the work to be performed by the DBE partner(s); and,
- (6) If the contract goal is not met, evidence of good faith efforts.

GOOD FAITH EFFORT PROCEDURES. The contract will not be awarded until the Utilization Plan submitted by the apparent successful bidder is approved. All information submitted by the bidder must be complete, accurate and adequately document the good faith efforts of the bidder before the Department will commit to the performance of the contract by the bidder. The Utilization Plan will be approved by the Department if the Utilization Plan commits sufficient commercially useful DBE work performance to meet the contract goal or the bidder submits sufficient documentation of a good faith effort to meet the contract goal pursuant to 49 CFR part 26, Appendix A. The Utilization Plan will not be approved by the Department if the Utilization Plan does not commit sufficient DBE participation to meet the contract goal unless the apparent successful bidder documented in the Utilization Plan that it made a good faith effort to meet the goal. This means that the bidder must show that all necessary and reasonable steps were taken to achieve the contract goal. Necessary and reasonable steps are those which, by their scope, intensity and appropriateness to the objective, could reasonably be expected to obtain sufficient DBE participation, even if they were not successful. The Department will consider the quality, quantity, and intensity of the kinds of efforts that the bidder has made. Mere pro forma efforts, in other words, efforts done as a matter of form, are not good faith efforts; rather, the bidder is expected to have taken genuine efforts that would be reasonably expected of a bidder actively and aggressively trying to obtain DBE participation sufficient to meet the contract goal.

- (a) The following is a list of types of action that the Department will consider as part of the evaluation of the bidder's good faith efforts to obtain participation. These listed factors are not intended to be a mandatory checklist and are not intended to be exhaustive. Other factors or efforts brought to the attention of the Department may be relevant in appropriate cases, and will be considered by the Department.
 - (1) Soliciting through all reasonable and available means (e.g. attendance at pre-bid meetings, advertising and/or written notices) the interest of all certified DBE companies that have the capability to perform the work of the contract. The bidder must solicit this interest within sufficient time to allow the DBE companies to respond to the solicitation. The bidder must determine with certainty if the DBE companies are interested by taking appropriate steps to follow up initial solicitations.
 - (2) Selecting portions of the work to be performed by DBE companies in order to increase the likelihood that the DBE goals will be achieved. This includes, where appropriate, breaking out contract work items into economically feasible units to

- facilitate DBE participation, even when the prime Contractor might otherwise prefer to perform these work items with its own forces.
- (3) Providing interested DBE companies with adequate information about the plans, specifications, and requirements of the contract in a timely manner to assist them in responding to a solicitation.
- (4) a. Negotiating in good faith with interested DBE companies. It is the bidder's responsibility to make a portion of the work available to DBE subcontractors and suppliers and to select those portions of the work or material needs consistent with the available DBE subcontractors and suppliers, so as to facilitate DBE participation. Evidence of such negotiation includes the names, addresses, and telephone numbers of DBE companies that were considered; a description of the information provided regarding the plans and specifications for the work selected for subcontracting; and evidence as to why additional agreements could not be reached for DBE companies to perform the work.
 - b. A bidder using good business judgment would consider a number of factors in negotiating with subcontractors, including DBE subcontractors, and would take a firm's price and capabilities as well as contract goals into consideration. However, the fact that there may be some additional costs involved in finding and using DBE companies is not in itself sufficient reason for a bidder's failure to meet the contract DBE goal, as long as such costs are reasonable. Also, the ability or desire of a bidder to perform the work of a contract with its own organization does not relieve the bidder of the responsibility to make good faith efforts. Bidders are not, however, required to accept higher quotes from DBE companies if the price difference is excessive or unreasonable.
- (5) Not rejecting DBE companies as being unqualified without sound reasons based on a thorough investigation of their capabilities. The bidder's standing within its industry, membership in specific groups, organizations, or associations and political or social affiliations (for example union vs. non-union employee status) are not legitimate causes for the rejection or non-solicitation of bids in the bidder's efforts to meet the project goal.
- (6) Making efforts to assist interested DBE companies in obtaining bonding, lines of credit, or insurance as required by the recipient or Contractor.
- (7) Making efforts to assist interested DBE companies in obtaining necessary equipment, supplies, materials, or related assistance or services.
- (8) Effectively using the services of available minority/women community organizations; minority/women contractors' groups; local, state, and federal minority/women business assistance offices; and other organizations as allowed on a case-by-case basis to provide assistance in the recruitment and placement of DBE companies.
- (b) If the Department determines that the apparent successful bidder has made a good faith effort to secure the work commitment of DBE companies to meet the contract goal, the Department will award the contract provided that it is otherwise eligible for award. If the Department determines that the bidder has failed to meet the requirements of this

- Special Provision and that a good faith effort has not been made, the Department will notify the responsible company official designated in the Utilization Plan that the bid is not responsive. The notification shall include a statement of reasons why good faith efforts have not been found.
- (c) The bidder may request administrative reconsideration of a determination adverse to the bidder within the five working days after receipt of the notification date of the determination by delivering the request to the Department of Transportation. Bureau of Small Business Enterprises, Contract Compliance Section, 2300 South Dirksen Parkway, Room 319, Springfield, Illinois 62764 (Telefax: (217)785-1524). Deposit of the request in the United States mail on or before the fifth business day shall not be deemed delivery. The determination shall become final if a request is not made and delivered. A request may provide additional written documentation and/or argument concerning the issue of whether an adequate good faith effort was made to meet the contract goal. The request will be forwarded to the Department's Reconsideration Officer. Reconsideration Officer will extend an opportunity to the bidder to meet in person in order to consider all issues of whether the bidder made a good faith effort to meet the goal. After the review by the Reconsideration Officer, the bidder will be sent a written decision within ten working days after receipt of the request for reconsideration, explaining the basis for finding that the bidder did or did not meet the goal or make adequate good faith efforts to do so. A final decision by the Reconsideration Officer that a good faith effort was made shall approve the Utilization Plan submitted by the bidder and shall clear the contract for award. A final decision that a good faith effort was not made shall render the bid not responsive.

<u>CALCULATING DBE PARTICIPATION</u>. The Utilization Plan values represent work anticipated to be performed and paid for upon satisfactory completion. The Department is only able to count toward the achievement of the overall goal and the contract goal the value of payments made for the work actually performed by DBE companies. In addition, a DBE must perform a commercially useful function on the contract to be counted. A commercially useful function is generally performed when the DBE is responsible for the work and is carrying out its responsibilities by actually performing, managing, and supervising the work involved. The Department and Contractor are governed by the provisions of 49 CFR part 26.55(c) on questions of commercially useful functions as it affects the work. Specific counting guidelines are provided in 49 CFR part 26.55, the provisions of which govern over the summary contained herein.

- (a) DBE as the Contractor: 100 percent goal credit for that portion of the work performed by the DBE's own forces, including the cost of materials and supplies. Work that a DBE subcontracts to a non-DBE does not count toward the DBE goals.
- (b) DBE as a joint venture Contractor: 100 percent goal credit for that portion of the total dollar value of the contract equal to the distinct, clearly defined portion of the work performed by the DBE's own forces.
- (c) DBE as a subcontractor: 100 percent goal credit for the work of the subcontract performed by the DBE's own forces, including the cost of materials and supplies, excluding the purchase of materials and supplies or the lease of equipment by the DBE

- subcontractor from the prime Contractor or its affiliates. Work that a DBE subcontractor in turn subcontracts to a non-DBE does not count toward the DBE goal.
- (d) DBE as a trucker: 100 percent goal credit for trucking participation provided the DBE is responsible for the management and supervision of the entire trucking operation for which it is responsible. At least one truck owned, operated, licensed, and insured by the DBE must be used on the contact. Credit will be given for the following:
 - (1) The DBE may lease trucks from another DBE firm, including an owner-operator who is certified as a DBE. The DBE who leases trucks from another DBE receives credit for the total value of the transportation services the lessee DBE provides on the contract.
 - (2) The DBE may also lease trucks from a non-DBE firm, including from an owner-operator. The DBE who leases trucks from a non-DBE is entitled to credit only for the fee or commission it receives as a result of the lease arrangement.
- (e) DBE as a material supplier:
 - (1) 60 percent goal credit for the cost of the materials or supplies purchased from a DBE regular dealer.
 - (2) 100 percent goal credit for the cost of materials or supplies obtained from a DBE manufacturer.
 - (3) 100 percent credit for the value of reasonable fees and commissions for the procurement of materials and supplies if not a regular dealer or manufacturer.

CONTRACT COMPLIANCE. Compliance with this Special Provision is an essential part of the contract. The Department is prohibited by federal regulations from crediting the participation of a DBE included in the Utilization Plan toward either the contract goal or the Department's overall goal until the amount to be applied toward the goals has been paid to the DBE. The following administrative procedures and remedies govern the compliance by the Contractor with the contractual obligations established by the Utilization Plan. After approval of the Utilization Plan and award of the contract, the Utilization Plan and individual DBE Participation Statements become part of the contract. If the Contractor did not succeed in obtaining enough DBE participation to achieve the advertised contract goal, and the Utilization Plan was approved and contract awarded based upon a determination of good faith, the total dollar value of DBE work calculated in the approved Utilization Plan as a percentage of the awarded contract value shall become the amended contract goal.

(a) No amendment to the Utilization Plan may be made without prior written approval from the Department's Bureau of Small Business Enterprises. All requests for amendment to the Utilization Plan shall be submitted to the Department of Transportation, Bureau of Small Business Enterprises, Contract Compliance Section, 2300 South Dirksen Parkway, Room 319, Springfield, Illinois 62764. Telephone number (217) 785-4611. Telefax number (217) 785-1524.

- (b) The Contractor must notify and obtain written approval from the Department's Bureau of Small Business Enterprises prior to replacing a DBE or making any change in the participation of a DBE. Approval for replacement will be granted only if it is demonstrated that the DBE is unable or unwilling to perform. The Contractor must make every good faith effort to find another certified DBE subcontractor to substitute for the original DBE. The good faith efforts shall be directed at finding another DBE to perform at least the same amount of work under the contract as the original DBE, to the extent needed to meet the contract goal.
- (c) Any deviation from the DBE condition-of-award or contract specifications must be approved, in writing, by the Department. The Contractor shall notify affected DBEs in writing of any changes in the scope of work which result in a reduction in the dollar amount condition-of-award to the contract.
- (d) In addition to the above requirements for reductions in the condition of award, additional requirements apply to the two cases of Contractor-initiated work substitution proposals. Where the contract allows alternate work methods which serve to delete or create underruns in condition of award DBE work, and the Contractor selects that alternate method or, where the Contractor proposes a substitute work method or material that serves to diminish or delete work committed to a DBE and replace it with other work, then the Contractor must demonstrate one of the following:
 - (1) That the replacement work will be performed by the same DBE (as long as the DBE is certified in the respective item of work) in a modification of the condition of award; or
 - (2) That the DBE is aware that its work will be deleted or will experience underruns and has agreed in writing to the change. If this occurs, the Contractor shall substitute other work of equivalent value to a certified DBE or provide documentation of good faith efforts to do so; or
 - (3) That the DBE is not capable of performing the replacement work or has declined to perform the work at a reasonably competitive price. If this occurs, the Contractor shall substitute other work of equivalent value to a certified DBE or provide documentation of good faith efforts to do so.
- (e) Where the revision includes work committed to a new DBE subcontractor, not previously involved in the project, then a Request for Approval of Subcontractor, Department form BC 260A, must be signed and submitted.
- (f) If the commitment of work is in the form of additional tasks assigned to an existing subcontract, than a new Request for Approval of Subcontractor shall not be required. However, the Contractor must document efforts to assure that the existing DBE subcontractor is capable of performing the additional work and has agreed in writing to the change.
- (g) All work indicated for performance by an approved DBE shall be performed, managed, and supervised by the DBE executing the Participation Statement. The Contractor shall not terminate for convenience a DBE listed in the Utilization Plan and then perform the

work of the terminated DBE with its own forces, those of an affiliate or those of another subcontractor, whether DBE or not, without first obtaining the written consent of the Bureau of Small Business Enterprises to amend the Utilization Plan. The Contractor shall notify the Bureau of Small Business Enterprises of any termination for reasons other than convenience, and shall obtain approval for inclusion of the substitute DBE in the Utilization Plan. If good faith efforts following a termination of a DBE for cause are not successful, the Contractor shall contact the Bureau of Small Business Enterprises and provide a full accounting of the efforts undertaken to obtain substitute DBE participation. The Bureau of Small Business Enterprises will evaluate the good faith efforts in light of all circumstances surrounding the performance status of the contract, and determine whether the contract goal should be amended.

- (h) The Contractor shall maintain a record of payments for work performed to the DBE participants. The records shall be made available to the Department for inspection upon request. After the performance of the final item of work or delivery of material by a DBE and final payment therefore to the DBE by the Contractor, but not later than thirty calendar days after payment has been made by the Department to the Contractor for such work or material, the Contractor shall submit a DBE Payment Agreement on Department form SBE 2115 to the Regional Engineer. If full and final payment has not been made to the DBE, the DBE Payment Agreement shall indicate whether a disagreement as to the payment required exists between the Contractor and the DBE or if the Contractor believes that the work has not been satisfactorily completed. If the Contractor does not have the full amount of work indicated in the Utilization Plan performed by the DBE companies indicated in the Utilization Plan and after good faith efforts are reviewed, the Department may deduct from contract payments to the Contractor the amount of the goal not achieved as liquidated and ascertained damages. The Contractor may request an administrative reconsideration of any amount deducted as damages pursuant to subsection (i) of this part.
- (i) The Department reserves the right to withhold payment to the Contractor to enforce the provisions of this Special Provision. Final payment shall not be made on the contract until such time as the Contractor submits sufficient documentation demonstrating achievement of the goal in accordance with this Special Provision or after liquidated damages have been determined and collected.
- (j) Notwithstanding any other provision of the contract, including but not limited to Article 109.09 of the Standard Specifications, the Contractor may request administrative reconsideration of a decision to deduct the amount of the goal not achieved as liquidated damages. A request to reconsider shall be delivered to the Contract Compliance Section and shall be handled and considered in the same manner as set forth in paragraph (c) of "Good Faith Effort Procedures" of this Special Provision, except a final decision that a good faith effort was not made during contract performance to achieve the goal agreed to in the Utilization Plan shall be the final administrative decision of the Department.

DOWEL BARS (BDE)

Effective: April 1, 2007 Revised: January 1, 2008

Revise the fifth and sixth sentences of Article 1006.11(b) of the Standard Specifications to read:

"The bars shall be epoxy coated according to AASHTO M 284, except the thickness of the epoxy shall be 7 to 12 mils (0.18 to 0.30 mm) and patching of the ends will not be required. The epoxy coating applicator shall be certified according to the current Bureau of Materials and Physical Research Policy Memorandum, "Epoxy Coating Plant Certification Procedure". The Department will maintain an approved list."

EQUIPMENT RENTAL RATES (BDE)

Effective: August 2, 2007 Revised: January 2, 2008

Replace the second and third paragraphs of Article 105.07(b)(4)a. of the Standard Specifications with the following:

"Equipment idled which cannot be used on other work, and which is authorized to standby on the project site by the Engineer, will be paid for according to Article 109.04(b)(4)."

Replace Article 109.04(b)(4) of the Standard Specifications with the following:

- "(4) Equipment. Equipment used for extra work shall be authorized by the Engineer. The equipment shall be specifically described, be of suitable size and capacity for the work to be performed, and be in good operating condition. For such equipment, the Contractor will be paid as follows.
 - a. Contractor Owned Equipment. Contractor owned equipment will be paid for by the hour using the applicable FHWA hourly rate from the "Equipment Watch Rental Rate Blue Book" (Blue Book) in effect when the force account work begins. The FHWA hourly rate is calculated as follows.

FHWA hourly rate = (monthly rate/176) x (model year adj.) x (Illinois adj.) + EOC

Where: EOC = Estimated Operating Costs per hour (from the Blue Book)

The time allowed will be the actual time the equipment is operating on the extra work. For the time required to move the equipment to and from the site of the extra work and any authorized idle (standby) time, payment will be made at the following hourly rate: 0.5 x (FHWA hourly rate - EOC).

All time allowed shall fall within the working hours authorized for the extra work.

The rates above include the cost of fuel, oil, lubrication, supplies, small tools, necessary attachments, repairs, overhaul and maintenance of any kind, depreciation, storage, overhead, profits, insurance, and all incidentals. The rates do not include labor.

The Contractor shall submit to the Engineer sufficient information for each piece of equipment and its attachments to enable the Engineer to determine the proper equipment category. If a rate is not established in the Blue Book for a particular piece of equipment, the Engineer will establish a rate for that piece of equipment that is consistent with its cost and use in the industry.

b. Rented Equipment. Whenever it is necessary for the Contractor to rent equipment to perform extra work, the rental and transportation costs of the equipment plus five percent for overhead will be paid. In no case shall the rental rates exceed those of established distributors or equipment rental agencies.

All prices shall be agreed to in writing before the equipment is used."

FLAGGER AT SIDE ROADS AND ENTRANCES (BDE)

Effective: April 1, 2009

Revise the second paragraph of Article 701.13(a) of the Standard Specifications to read:

"The Engineer will determine when a side road or entrance shall be closed to traffic. A flagger will be required at each side road or entrance remaining open to traffic within the operation where two-way traffic is maintained on one lane of pavement. The flagger shall be positioned as shown on the plans or as directed by the Engineer."

Revise the first and second paragraph of Article 701.20(i) of the Standard Specifications to read:

"Signs, barricades, or other traffic control devices required by the Engineer over and above those specified will be paid for according to Article 109.04. All flaggers required at side roads and entrances remaining open to traffic including those that are shown on the Highway Standards and/or additional barricades required by the Engineer to close side roads and entrances will be paid for according to Article 109.04."

FUEL COST ADJUSTMENT (BDE) (RETURN FORM WITH BID)

Effective: April 1, 2009 Revised: July 1, 2009

<u>Description</u>. Fuel cost adjustments will be made to provide additional compensation to the Contractor, or a credit to the Department, for fluctuations in fuel prices when optioned by the Contractor. The bidder shall indicate on the attached form whether or not this special provision will be part of the contract and submit the completed form with his/her bid. Failure to submit the form or failure to indicate contract number, company name and sign and date the form shall make this contract exempt of fuel cost adjustments for all categories of work. Failure to indicate "Yes" for any category of work will make that category of work exempt from fuel cost adjustment.

General. The fuel cost adjustment shall apply to contract pay items as grouped by category. The adjustment shall only apply to those categories of work checked "Yes", and only when the cumulative plan quantities for a category exceed the required threshold. Adjustments to work items in a category, either up or down, and work added by adjusted unit price will be subject to fuel cost adjustment only when the category representing the added work was subject to the fuel cost adjustment. Added work paid for by time and materials will not be subject to fuel cost adjustment. Category descriptions and thresholds for application and the fuel usage factors which are applicable to each are as follows:

(a) Categories of Work.

- (1) Category A: Earthwork. Contract pay items performed under Sections 202, 204, and 206 including any modified standard or nonstandard items where the character of the work to be performed is considered earthwork. The cumulative total of all applicable item plan quantities shall exceed 25,000 cu yd (20,000 cu m). Included in the fuel usage factor is a weighted average 0.10 gal/cu yd (0.50 liters/cu m) factor for trucking.
- (2) Category B: Subbases and Aggregate Base Courses. Contract pay items constructed under Sections 311, 312 and 351 including any modified standard or nonstandard items where the character of the work to be performed is considered construction of a subbase or aggregate, stabilized or modified base course. The cumulative total of all applicable item plan quantities shall exceed 5000 tons (4500 metric tons). Included in the fuel usage factor is a 0.60 gal/ton (2.50 liters/metric ton) factor for trucking.
- (3) Category C: Hot-Mix Asphalt (HMA) Bases, Pavements and Shoulders. Contract pay items constructed under Sections 355, 406, 407 and 482 including any modified standard or nonstandard items where the character of the work to be performed is considered HMA bases, pavements and shoulders. The cumulative total of all applicable item plan quantities shall exceed 5000 tons (4500 metric tons). Included in the fuel usage factor is 0.60 gal/ton (2.50 liters/metric ton) factor for trucking.

- (4) Category D: Portland Cement Concrete (PCC) Bases, Pavements and Shoulders. Contract pay items constructed under Sections 353, 420, 421 and 483 including any modified standard or nonstandard items where the character of the work to be performed is considered PCC base, pavement or shoulder. The cumulative total of all applicable item plan quantities shall exceed 7500 sq yd (6000 sq m). Included in the fuel usage factor is 1.20 gal/cu yd (5.94 liters/cu m) factor for trucking.
- (5) Category E: Structures. Structure items having a cumulative bid price that exceeds \$250,000 for pay items constructed under Sections 502, 503, 504, 505, 512, 516 and 540 including any modified standard or nonstandard items where the character of the work to be performed is considered structure work when similar to that performed under these sections and not included in categories A through D.

(b) Fuel Usage Factors.

English Units		
Category	Factor	Units
A - Earthwork	0.34	gal / cu yd
B – Subbase and Aggregate Base courses	0.62	gal / ton
C – HMA Bases, Pavements and Shoulders	1.05	gal / ton
D – PCC Bases, Pavements and Shoulders	2.53	gal / cu yd
E – Structures	8.00	gal / \$1000
		•
Metric Units		
Category	Factor	Units
A - Earthwork	1.68	liters / cu m
B – Subbase and Aggregate Base courses	2.58	liters / metric ton
C – HMA Bases, Pavements and Shoulders	4.37	liters / metric ton
D – PCC Bases, Pavements and Shoulders	12.52	liters / cu m
E – Structures	30.28	liters / \$1000
L - Oliubluies	00.20	71000

(c) Quantity Conversion Factors.

Category	Conversion	Factor
В	sq yd to ton sq m to metric ton	0.057 ton / sq yd / in depth 0.00243 metric ton / sq m / mm depth
С	sq yd to ton sq m to metric ton	0.056 ton / sq yd / in depth 0.00239 m ton / sq m / mm depth
D	sq yd to cu yd sq m to cu m	0.028 cu yd / sq yd / in depth 0.001 cu m / sq m / mm depth

Method of Adjustment. Fuel cost adjustments will be computed as follows.

 $CA = (FPI_P - FPI_L) \times FUF \times Q$

Where: CA = Cost Adjustment, \$

 FPI_P = Fuel Price Index, as published by the Department for the month the work is

performed, \$/gal (\$/liter)

FPI_L = Fuel Price Index, as published by the Department for the month prior to the

letting, \$/gal (\$/liter)

FUF = Fuel Usage Factor in the pay item(s) being adjusted

Q = Authorized construction Quantity, tons (metric tons) or cu yd (cu m)

The entire FUF indicated in paragraph (b) will be used regardless of use of trucking to perform the work.

Progress Payments. Fuel cost adjustments will be calculated for each calendar month in which applicable work is performed; and will be paid or deducted when all other contract requirements for the items of work are satisfied. The adjustments shall not apply during contract time subject to liquidated damages for completion of the entire contract.

Final Quantities. Upon completion of the work and determination of final pay quantities, an adjustment will be prepared to reconcile any differences between estimated quantities previously paid and the final quantities. The value for the balancing adjustment will be based on a weighted average of FPI_P and Q only for those months requiring the cost adjustment. The cost adjustment will be applicable to the final measured quantities of all applicable pay items.

<u>Basis of Payment</u>. Fuel cost adjustments may be positive or negative but will only be made when there is a difference between the FPI_L and FPI_P in excess of five percent, as calculated by:

Percent Difference = $\{(FPI_L - FPI_P) \div FPI_L\} \times 100$

Return With Bid

ILLINOIS DEPARTMENT OF TRANSPORTATION

OPTION FOR FUEL COST ADJUSTMENT

The bidder shall submit this completed form with his/her bid. Failure to submit the form or properly complete contract number, company name, and sign and date the form shall make this contract exempt of fuel cost adjustments in all categories. Failure to indicate "Yes" for any category of work at the time of bid will make that category of work exempt from fuel cost adjustment. After award, this form, when submitted shall become part of the contract.

Contract No.:		
Company Name:		
Contractor's Option:		
Is your company opting to include this special provisio following categories of work?	n as pa	ert of the contract plans for the
Category A Earthwork.	Yes	
Category B Subbases and Aggregate Base Courses	Yes	
Category C HMA Bases, Pavements and Shoulders	Yes	
Category D PCC Bases, Pavements and Shoulders	Yes	
Category E Structures	Yes	
Signature:		Date:
80229		

HOT-MIX ASPHALT – ANTI-STRIPPING ADDITIVE (BDE)

Effective: November 1, 2009

Revise the first and second paragraphs of Article 1030.04(c) of the Standard Specifications to read:

"(c) Determination of Need for Anti-Stripping Additive. The mixture designer shall determine if an additive is needed in the mix to prevent stripping. The determination will be made on the basis of tests performed according to Illinois Modified AASHTO T 283. To be considered acceptable by the Department as a mixture not susceptible to stripping, the conditioned to unconditioned split tensile strength ratio (TSR) shall be equal to or greater than 0.85 for 6 in. (150 mm) specimens. Mixtures, either with or without an additive, with TSRs less than 0.85 for 6 in. (150 mm) specimens will be considered unacceptable. Also, the conditioned tensile strength for mixtures containing an anti-strip additive shall not be lower than the original conditioned tensile strength determined for the same mixture without the anti-strip additive.

If it is determined that an additive is required, the additive may be hydrated lime, slaked quicklime, or a liquid additive, at the Contractor's option."

HOT-MIX ASPHALT - DENSITY TESTING OF LONGITUDINAL JOINTS (BDE)

Effective: January 1, 2010

<u>Description</u>. This work shall consist of testing the density of longitudinal joints as part of the quality control/quality assurance (QC/QA) of hot-mix asphalt (HMA). Work shall be according to Section 1030 of the Standard Specifications except as follows.

Quality Control/Quality Assurance (QC/QA). Delete the second and third sentence of the third paragraph of Article 1030.05(d)(3) of the Standard Specifications.

Add the following paragraphs to the end of Article 1030.05(d)(3) of the Standard Specifications:

"Longitudinal joint density testing shall be performed at each random density test location. Longitudinal joint testing shall be located at a distance equal to the lift thickness or a minimum of 2 in. (50 mm), from each pavement edge. (i.e. for a 4 in. (100 mm) lift the near edge of the density gauge or core barrel shall be within 4 in. (100 mm) from the edge of pavement.) Longitudinal joint density testing shall be performed using either a correlated nuclear gauge or cores.

- a. Confined Edge. Each confined edge density shall be represented by a one-minute nuclear density reading or a core density and shall be included in the average of density readings or core densities taken across the mat which represents the Individual Test.
- b. Unconfined Edge. Each unconfined edge joint density shall be represented by an average of three one-minute density readings or a single core density at the given density test location and shall meet the density requirements specified herein. The three one-minute readings shall be spaced ten feet apart longitudinally along the unconfined pavement edge and centered at the random density test location."

Revise the Density Control Limits table in Article 1030.05(d)(4) of the Standard Specifications to read:

"Mixture Composition	Parameter	Individual Test	Unconfined Edge
		(includes confined edges)	Joint Density
			Minimum
IL-9.5, IL-12.5	Ndesign ≥ 90	92.0 - 96.0%	90.0%
IL-9.5,IL-9.5L,	Ndesign < 90	92.5 – 97.4%	90.0%
IL-12.5			
IL-19.0, IL-25.0	Ndesign ≥ 90	93.0 – 96.0%	90.0%
IL-19.0, IL-19.0L,	Ndesign < 90	93.0 – 97.4%	90.0%
IL-25.0			i
SMA	Ndesign = 50 & 80	93.5 – 97.4%	91.0%
All Other	Ndesign = 30	93.0 - 97.4%	90.0%"

HOT-MIX ASPHALT – PLANT TEST FREQUENCY (BDE)

Effective: April 1, 2008 Revised: January 1, 2010

Revise the table in Article 1030.05(d)(2)a. of the Standard Specifications to read:

"Parameter	Frequency of Tests High ESAL Mixture Low ESAL Mixture	Frequency of Tests All Other Mixtures	Test Method See Manual of Test Procedures for Materials
Aggregate Gradation % passing sieves: 1/2 in. (12.5 mm), No. 4 (4.75 mm), No. 8 (2.36 mm), No. 30 (600 μm) No. 200 (75 μm) Note 1.	1 washed ignition oven test on the mix per half day of production Note 4.	1 washed ignition oven test on the mix per day of production Note 4.	Illinois Procedure
Asphalt Binder Content by Ignition Oven Note 2.	1 per half day of production	1 per day	Illinois-Modified AASHTO T 308
VMA Note 3.	Day's production ≥ 1200 tons: 1 per half day of production Day's production < 1200 tons: 1 per half day of production for first 2 days and 1 per day thereafter (first sample of the day)	N/A	Illinois Modified AASHTO R 35
Air Voids Bulk Specific Gravity of Gyratory Sample	Day's production ≥ 1200 tons: 1 per half day of production	1 per day	Illinois-Modified AASHTO T 312

"Parameter	Frequency of Tests High ESAL Mixture Low ESAL Mixture	Frequency of Tests All Other Mixtures	Test Method See Manual of Test Procedures for Materials
Maximum Specific Gravity of Mixture	Day's production < 1200 tons: 1 per half day of production for first 2 days and 1 per day thereafter (first sample of the day) Day's production ≥ 1200 tons: 1 per half day of production < 1200 tons: 1 per half day of production for first 2 days and 1 per day thereafter (first sample of the day)	1 per day	Illinois-Modified AASHTO T 209

Note 1. The No. 8 (2.36 mm) and No. 30 (600 $\mu\text{m})$ sieves are not required for All Other Mixtures.

Note 2. The Engineer may waive the ignition oven requirement for asphalt binder content if the aggregates to be used are known to have ignition asphalt binder content calibration factors which exceed 1.5 percent. If the ignition oven requirement is waived, other Department approved methods shall be used to determine the asphalt binder content.

Note 3. The G_{sb} used in the voids in the mineral aggregate (VMA) calculation shall be the same average G_{sb} value listed in the mix design.

Note 4. The Engineer reserves the right to require additional hot bin gradations for batch plants if control problems are evident."

HOT-MIX ASPHALT – QC/QA ACCEPTANCE CRITERIA (BDE)

Effective: January 1, 2010

Revise Article 1030.05(f)(3) of the Standard Specifications to read:

"(3) Department assurance tests for voids, field VMA, and density."

HOT-MIX ASPHALT - TRANSPORTATION (BDE)

Effective: April 1, 2008

Revise Article 1030.08 of the Standard Specifications to read:

"1030.08 Transportation. Vehicles used in transporting HMA shall have clean and tight beds. The beds shall be sprayed with asphalt release agents from the Department's approved list. In lieu of a release agent, the Contractor may use a light spray of water with a light scatter of manufactured sand (FA 20 or FA 21) evenly distributed over the bed of the vehicle. After spraying, the bed of the vehicle shall be in a completely raised position and it shall remain in this position until all excess asphalt release agent or water has been drained.

When the air temperature is below 60 °F (15 °C), the bed, including the end, endgate, sides and bottom shall be insulated with fiberboard, plywood or other approved insulating material and shall have a thickness of not less than 3/4 in (20 mm). When the insulation is placed inside the bed, the insulation shall be covered with sheet steel approved by the Engineer. Each vehicle shall be equipped with a cover of canvas or other suitable material meeting the approval of the Engineer which shall be used if any one of the following conditions is present.

- (a) Ambient air temperature is below 60 °F (15 °C).
- (b) The weather is inclement.
- (c) The temperature of the HMA immediately behind the paver screed is below 250 °F (120 °C).

The cover shall extend down over the sides and ends of the bed for a distance of approximately 12 in. (300 mm) and shall be fastened securely. The covering shall be rolled back before the load is dumped into the finishing machine."

LIQUIDATED DAMAGES (BDE)

Effective: April 1, 2009

Revise the table in Article 108.09 of the Standard Specifications to read:

"Schedule of Deductions for Each Day of Overrun in Contract Time				
Original Contract Amount Daily Charges				
From More Than				
\$ 0 100,000 500,000	\$ 100,000 500,000 1,000,000	\$ 375 625 1,025	\$ 500 875 1,425	
1,000,000 3,000,000 1,125 1,550 3,000,000 5,000,000 1,425 1,950 5,000,000 10,000,000 1,700 2,350 10,000,000 And over 3,325 4,650"				

MONTHLY EMPLOYMENT REPORT (BDE)

Effective: April 1, 2009

In addition to any other reporting required by the contract, the Contractor shall provide to the Engineer an employment summary for all employees working on the contract from the contract execution date to the last full pay period each month for the duration of the contract. The report may include but is not limited to:

- a) A listing of the total number of employees.
- b) The employee job classification.
- c) The total hours worked and payroll for each employee.

The report shall be completed by the Contractor and each subcontractor. Employee hours worked from home office or other off-site office hours worked related directly to this contract shall be included. Engineering consulting firms performing construction layout and material testing for the Contractor shall also be included.

Hours worked for material suppliers, services provided by purchase orders, Department employees or consulting firms performing inspection or testing for the Department shall not be included in the report.

The report shall contain all hours worked under the contract from the start of the month to the last full pay period each month and shall be submitted no later than 10 business days after the end of each month.

The report shall be submitted electronically in a format determined by the Engineer. See attachment for potential reporting format.

Any costs associated with complying with this provision shall be considered as included in the contract unit prices bid for the various items of work involved and no additional compensation will be allowed.

Attachment

MONTHLY PRIME AND SUBCONTRACTOR EMPLOYMENT REPORT AMERICAN RECOVERY AND REINVESTMENT ACT					
First day of reporting period (mm/dd/yyyy):	Last day of reporting period (mm/dd/yyyy):	3. Notice to Proceed Date	(mm/dd/yyyy)		
4. NAME AND ADDRESS OF FIRM		5. FEDERAL-AID PROJE	OT NUMBER		
		6. State Project Number o	rID		
7. CONTRACTING AGENCY 8. STATE (or Federal Lands Region)					
	Employme	nt Data			
Direct, On-Project Jobs		TOTAL EMPLOYEES	TOTAL HOURS	TOTAL PAYROLL	
CONSTRUCTION	NEW HIRES EXISTING EMPLOYEES				
NON-CONSTRUCTION	NEW HIRES EXISTING EMPLOYEES				
TOTAL					
10. PREPARED BY: (Signature and Title)				DATE	
11. REVIEWED BY: (Signature and Title of St	tate Highway Official)			DATE	

This form is issued in association with the American Recovery and Reinvestment Act of 2009

NATIONAL POLLUTANT DISCHARGE ELIMINATION SYSTEM / EROSION AND SEDIMENT CONTROL DEFICIENCY DEDUCTION (BDE)

Effective: April 1, 2007 Revised: November 1, 2009

Revise Article 105.03(a) of the Standard Specifications to read:

"(a) National Pollutant Discharge Elimination System (NPDES) / Erosion and Sediment Control Deficiency Deduction. When the Engineer is notified or determines an erosion and/or sediment control deficiency(s) exists, or the Contractor's activities represents a violation of the Department's NPDES permits, the Engineer will notify and direct the Contractor to correct the deficiency within a specified time. The specified time, which begins upon notification to the Contractor, will be from 1/2 hour to 1 week based on the urgency of the situation and the nature of the work effort required. The Engineer will be the sole judge.

A deficiency may be any lack of repair, maintenance, or implementation of erosion and/or sediment control devices included in the contract, or any failure to comply with the conditions of the Department's NPDES permits. A deficiency may also be applied to situations where corrective action is not an option such as the failure to participate in a jobsite inspection of the project, failure to install required measures prior to initiating earth moving operations, disregard of concrete washout requirements, or other disregard of the NPDES permit.

If the Contractor fails to correct a deficiency within the specified time, a daily monetary deduction will be imposed for each calendar day or portion of a calendar day until the deficiency is corrected to the satisfaction of the Engineer. The calendar day(s) will begin with notification to the Contractor and end with the Engineer's acceptance of the correction. The base value of the daily monetary deduction is \$1000.00 and will be applied to each location for which a deficiency exists. The value of the deficiency deduction assessed for each infraction will be determined by multiplying the base value by a Gravity Adjustment Factor provided in Table A. Except for failure to participate in a required jobsite inspection of the project prior to initiating earthmoving operations which will be based on the total acreage of planned disturbance at the following multipliers: <5 Acres: 1; 5-10 Acres: 2; >10-25 Acres: 3; >25 Acres: 5. For those deficiencies where corrective action was not an option, the monetary deduction will be immediate and will be valued at one calendar day multiplied by a Gravity Adjustment Factor.

L 4 - A/A/L 7-11				
Table A				
Deficiency Deduction	n Gravity A	djustment F	actors	
Types of Violations	Soil Distu	rbed and N	ot Permane	ntly
,	Stabilized	At Time of	Violation	
	< 5	5 - 10	>10 - 25	> 25
	Acres	Acres	Acres	Acres
Failure to Install or Properly	0.1 - 0.5	0.2 - 1.0	0.5 - 2.5	1.0 - 5
Maintain BMP				
Careless Destruction of BMP	0.2 - 1	0.5 - 2.5	1.0 - 5.	1.0 - 5
Intrusion into Protected Resource	1.0 - 5	1.0 - 5	2.0 - 10	2.0 - 10
Failure to properly manage	0.2 - 1	0.2 - 1	0.5 - 2.5	1.0 - 5
Chemicals, Concrete Washouts or			'	
Residuals, Litter or other Wastes				
Improper Vehicle and Equipment	0.1 - 0.5	0.2 - 1	0.2 - 1	0.5 - 2.5
Maintenance, Fueling or Cleaning				
Failure to Provide or Update	0.2 - 1	0.5 - 2.5	1.0 - 5	1.0 - 5
Written or Graphic Plans Required				
by SWPPP				
Failure to comply with Other	0.1 - 0.5	0.2 - 1	0.2 - 1	0.5 - 2.5"
Provisions of the NPDES Permit				

PAYMENTS TO SUBCONTRACTORS (BDE)

Effective: June 1, 2000 Revised: January 1, 2006

Federal regulations found at 49 CFR §26.29 mandate the Department to establish a contract clause to require Contractors to pay subcontractors for satisfactory performance of their subcontracts and to set the time for such payments.

State law also addresses the timing of payments to be made to subcontractors and material suppliers. Section 7 of the Prompt Payment Act, 30 ILCS 540/7, requires that when a Contractor receives any payment from the Department, the Contractor shall make corresponding, proportional payments to each subcontractor and material supplier performing work or supplying material within 15 calendar days after receipt of the Department payment. Section 7 of the Act further provides that interest in the amount of two percent per month, in addition to the payment due, shall be paid to any subcontractor or material supplier by the Contractor if the payment required by the Act is withheld or delayed without reasonable cause. The Act also provides that the time for payment required and the calculation of any interest due applies to transactions between subcontractors and lower-tier subcontractors and material suppliers throughout the contracting chain.

This Special Provision establishes the required federal contract clause, and adopts the 15 calendar day requirement of the State Prompt Payment Act for purposes of compliance with the federal regulation regarding payments to subcontractors. This contract is subject to the following payment obligations.

When progress payments are made to the Contractor according to Article 109.07 of the Standard Specifications, the Contractor shall make a corresponding payment to each subcontractor and material supplier in proportion to the work satisfactorily completed by each subcontractor and for the material supplied to perform any work of the contract. The proportionate amount of partial payment due to each subcontractor and material supplier throughout the contracting chain shall be determined by the quantities measured or otherwise determined as eligible for payment by the Department and included in the progress payment to the Contractor. Subcontractors and material suppliers shall be paid by the Contractor within 15 calendar days after the receipt of payment from the Department. The Contractor shall not hold retainage from the subcontractors. These obligations shall also apply to any payments made by subcontractors and material suppliers to their subcontractors and material suppliers; and to all payments made to lower tier subcontractors and material suppliers throughout the contracting chain. Any payment or portion of a payment subject to this provision may only be withheld from the subcontractor or material supplier to whom it is due for reasonable cause.

This Special Provision does not create any rights in favor of any subcontractor or material supplier against the State or authorize any cause of action against the State on account of any payment, nonpayment, delayed payment, or interest claimed by application of the State Prompt Payment Act. The Department will not approve any delay or postponement of the 15 day requirement except for reasonable cause shown after notice and hearing pursuant to Section

7(b) of the State Prompt Payment Act. State law creates other and additional remedies available to any subcontractor or material supplier, regardless of tier, who has not been paid for work properly performed or material furnished. These remedies are a lien against public funds set forth in Section 23(c) of the Mechanics Lien Act, 770 ILCS 60/23(c), and a recovery on the Contractor's payment bond according to the Public Construction Bond Act, 30 ILCS 550.

PERSONAL PROTECTIVE EQUIPMENT (BDE)

Effective: November 1, 2008

Revise the first sentence of Article 701.12 of the Standard Specifications to read:

"All personnel on foot, excluding flaggers, within the highway right-of-way shall wear a fluorescent orange, fluorescent yellow/green, or a combination of fluorescent orange and fluorescent yellow/green vest meeting the requirements of ANSI/ISEA 107-2004 for Conspicuity Class 2 garments."

PORTLAND CEMENT CONCRETE PLANTS (BDE)

Effective: January 1, 2007

Add the following to Article 1020.11(a) of the Standard Specifications.

- "(9) Use of Multiple Plants in the Same Construction Item. The Contractor may simultaneously use central-mixed, truck-mixed, and shrink-mixed concrete from more than one plant, for the same construction item, on the same day, and in the same pour. However, the following criteria shall be met.
 - a. Each plant shall use the same cement, finely divided minerals, aggregates, admixtures, and fibers.
 - b. Each plant shall use the same mix design. However, material proportions may be altered slightly in the field to meet slump and air content criteria. Field water adjustments shall not result in a difference that exceeds 0.02 between plants for water/cement ratio. The required cement factor for central-mixed concrete shall be increased to match truck-mixed or shrink-mixed concrete, if the latter two types of mixed concrete are used in the same pour.
 - c. The maximum slump difference between deliveries of concrete shall be 3/4 in. (19 mm) when tested at the jobsite. If the difference is exceeded, but test results are within specification limits, the concrete may be used. The Contractor shall take immediate corrective action and shall test subsequent deliveries of concrete until the slump difference is corrected. For each day, the first three truck loads of delivered concrete from each plant shall be tested for slump by the Contractor. Thereafter, when a specified test frequency for slump is to be performed, it shall be conducted for each plant at the same time.
 - d. The maximum air content difference between deliveries of concrete shall be 1.5 percent when tested at the jobsite. If the difference is exceeded, but test results are within specification limits, the concrete may be used. The Contractor shall take immediate corrective action and shall test subsequent deliveries of concrete until the air content difference is corrected. For each day, the first three truck loads of delivered concrete from each plant shall be tested for air content by the Contractor. Thereafter, when a specified test frequency for air content is to be performed, it shall be conducted for each plant at the same time.
 - e. Strength tests shall be performed and taken at the jobsite for each plant. When a specified strength test is to be performed, it shall be conducted for each plant at the same time. The difference between plants for their mean strength shall not exceed 450 psi (3100 kPa) compressive and 80 psi (550 kPa) flexural. The strength standard deviation for each plant shall not exceed 650 psi (4480 kPa) compressive and 110 psi (760 kPa) flexural. The mean and standard deviation requirements shall apply to the test of record. If the strength difference requirements are exceeded, the Contractor shall take corrective action.

PRECAST CONCRETE HANDLING HOLES (BDE)

with the following:

Effective: January 1, 2007 Add the following to Article 540.02 of the Standard Specifications: "(g) Handling Hole Plugs......1042.16" Add the following paragraph after the sixth paragraph of Article 540.06 of the Standard Specifications: "Handling holes shall be filled with a precast concrete plug and sealed with mastic or mortar, or filled with a polyethylene plug. The plug shall not project beyond the inside surface after installation. When metal lifting inserts are used, their sockets shall be filled with mastic or mortar." Add the following to Article 542.02 of the Standard Specifications: Revise the fifth paragraph of Article 542.04(d) of the Standard Specifications to read: "Handling holes in concrete pipe shall be filled with a precast concrete plug and sealed with mastic or mortar, or filled with a polyethylene plug. The plug shall not project beyond the inside surface after installation." Add the following to Article 550.02 of the Standard Specifications: "(o) Handling Hole Plugs......1042.16" Replace the fourth sentence of the fifth paragraph of Article 550.06 of the Standard Specifications with the following: "Handling holes in concrete pipe shall be filled with a precast concrete plug and sealed with mastic or mortar; or filled with a polyethylene plug. The plug shall not project beyond the inside surface after installation." Add the following to Article 602.02 of the Standard Specifications:

Replace the fifth sentence of the first paragraph of Article 602.07 of the Standard Specifications

"Handling holes shall be filled with a precast concrete plug and sealed with mastic or mortar. The plug shall not project beyond the inside surface after installation. When metal lifting inserts are used, their sockets shall be filled with mastic or mortar."

Add the following to Section 1042 of the Standard Specifications:

"1042.16 Handling Hole Plugs. Plugs for handling holes in precast concrete products shall be as follows.

- (a) Precast Concrete Plug. The precast concrete plug shall have a tapered shape and shall have a minimum compressive strength of 3000 psi (20,700 kPa) at 28 days.
- (b) Polyethylene Plug. The polyethylene plug shall have a "mushroom" shape with a flat round top and a stem with three different size ribs. The plug shall fit snuggly and cover the handling hole.

The plug shall be according to the following.

Mechanical Properties	Test Method	Value (min.)
Flexural Modulus	ASTM D 790	3300 psi (22,750 kPa)
Tensile Strength (Break)	ASTM D 638	1600 psi (11,030 kPa)
Tensile Strength (Yield)	ASTM D 638	1200 psi (8270 kPa)

Thermal Properties	Test Method	Value (min.)
Brittle Temperature	ASTM D 746	-49 °F (-45 °C)
Vicat Softening Point	ASTM D 1525	194 °F (90 °C)"

REFLECTIVE SHEETING ON CHANNELIZING DEVICES (BDE)

Effective: April 1, 2007 Revised: November 1, 2008

Revise the seventh paragraph of Article 1106.02 of the Standard Specifications to read:

"At the time of manufacturing, the retroreflective prismatic sheeting used on channelizing devices shall meet or exceed the initial minimum coefficient of retroreflection as specified in the following table. Measurements shall be conducted according to ASTM E 810, without averaging. Sheeting used on cones, drums and flexible delineators shall be reboundable as tested according to ASTM D 4956. Prestriped sheeting for rigid substrates on barricades shall be white and orange. The sheeting shall be uniform in color and devoid of streaks throughout the length of each roll. The color shall conform to the latest appropriate standard color tolerance chart issued by the U.S. Department of Transportation, Federal Highway Administration, and to the daytime and nighttime color requirements of ASTM D 4956.

Initial Minimum Coefficient of Retroreflection candelas/foot candle/sq ft (candelas/lux/sq m) of material					
Observation Entrance Angle					
0.2	-4	365	160	150	
0.2	+30	175	80	70	
0.5	-4	245	100	95	
0.5	+30	100	50	40"	

Revise the first sentence of the first paragraph of Article 1106.02(c) of the Standard Specifications to read:

"Barricades and vertical panels shall have alternating white and orange stripes sloping downward at 45 degrees toward the side on which traffic will pass."

Revise the third sentence of the first paragraph of Article 1106.02(d) of the Standard Specifications to read:

"The bottom panels shall be 8 x 24 in. (200 x 600 mm) with alternating white and orange stripes sloping downward at 45 degrees toward the side on which traffic will pass."

SEEDING (BDE)

Effective: July 1, 2004 | Revised: January 1, 2010

Revise the following seeding mixtures shown in Table 1 of Article 250.07 of the Standard Specifications to read:

"Table 1 - SEEDING MIXTURES							
	lh/coro						
	Class – Type	Seeds	(kg/hectare)				
1A Salt Tolerant		Bluegrass	60 (70)				
	Lawn Mixture 7/	Perennial Ryegrass	20 (20)				
		Red Fescue	20 (20)				
		(Audubon, Sea Link, or Epic)					
		Hard Fescue	20 (20)				
		(Rescue 911, Spartan II, or Reliant IV)					
		Fults Salt Grass 1/ or Salty Alkaligrass	60 (70)				
2	Roadside Mixture 7/	Tall Fescue	100 (110)				
		(Inferno, Tarheel II, Quest, Blade					
		Runner, or Falcon IV)					
		Perennial Ryegrass	50 (55)				
		Creeping Red Fescue	40 (50)				
		Red Top	10 (10)				
2A	Salt Tolerant	Tall Fescue	60 (70)				
	Roadside Mixture 7/	(Inferno, Tarheel II, Quest, Blade					
1		Runner, or Falcon IV)					
		Perennial Ryegrass	20 (20)				
		Red Fescue	30 (20)				
		(Audubon, Sea Link, or Epic)					
		Hard Fescue	30 (20)				
		(Rescue 911, Spartan II, or Reliant IV)					
		Fults Salt Grass 1/ or Salty Alkaligrass	60 (70)				
3	Northern Illinois	Elymus Canadensis	5 (5)				
	Slope Mixture 7/	(Canada Wild Rye)	()				
		Perennial Ryegrass	20 (20)				
		Alsike Cover 2/	5 (5)				
		Desmanthus Illinoensis	2 (2)				
		(Illinois Bundleflower) 2/, 5/	40 (40)				
1		Andropogon Scoparius	12 (12)				
		(Little Bluestem) 5/	40 (40)				
		Bouteloua Curtipendula	10 (10)				
		(Side-Oats Grama)	30 (35)				
		Fults Salt Grass 1/ or Salty Alkaligrass	30 (35)				
		Oats, Spring Slender Wheat Grass 5/	50 (55)				
		Buffalo Grass (Cody or Bowie) 4/, 5/, 9/	15 (15) 5 (5)				
		Dunalo Glass (Cody of Dowle) 4/, 5/, 9/	5 (5)				

"Table 1 - SEEDING MIXTURES						
6A	Salt Tolerant Conservation	Andropogon Scoparius (Little Bluestem) 5/	5 (5)			
	Mixture	Elymus Canadensis (Canada Wild Rye) 5/	2 (2)			
		Buffalo Grass (Cody or Bowie) 4/, 5/, 9/	5 (5)			
		Vernal Alfalfa 2/	15 (15)			
		Oats, Spring	48 (55)			
		Fults Salt Grass 1/ or Salty Alkaligrass	20 (20)"			

Revise Note 7 of Table 1 – Seeding Mixtures of Article 250.07 of the Standard Specifications to read:

"7/ In Districts 1 through 6, the planting times shall be April 1 to June 15 and August 1 to November 1. In Districts 7 through 9, the planting times shall be March 1 to June 1 and August 1 to November 15. Seeding may be performed outside these dates provided the Contractor guarantees a minimum of 75 percent uniform growth over the entire seeded area(s) after a period of establishment. Inspection dates for the period of establishment will be as follows: Seeding conducted in Districts 1 through 6 between June 16 and July 31 will be inspected after April 15 and seeding conducted between November 2 and March 31 will be inspected after September 15. Seeding conducted in Districts 7 through 9 between June 2 and July 31 will be inspected after April 15 and seeding conducted between November 16 and February 28 will be inspected after September 15. The guarantee shall be submitted to the Engineer in writing prior to performing the work. After the period of establishment, areas not exhibiting 75 percent uniform growth shall be interseeded or reseeded, as determined by the Engineer, at no additional cost to the Department."

Revise the first paragraph of Article 1081.04(a) of the Standard Specifications to read:

"(a) Sampling and Testing. Each lot of seed furnished shall be tested by a State Agriculture Department (including other States) or by land grant college or university agricultural sections or by a Registered Seed Technologist. Testing of seed shall be accomplished within the 12 months prior to the seed being installed on the project."

Delete the last sentence of the first paragraph of Article 1081.04(c)(2) of the Standard Specifications.

Revise Table II of Article 1081.04(c)(6) of the Standard Specifications to read:

		TA	BLE II			
	Hard		Pure		Secondary *	
	Seed	Purity	Live	Weed	Noxious Weeds	
	%	%	Seed %	%	No. per oz (kg)	
Variety of Seeds	Max.	Min.	Min.	Max.	Max. Permitted	Notes
Alfalfa	20	92	89	0.50	6 (211)	1/

TABLE II						
	Hard		Pure		Secondary *	
	Seed	Purity	Live	Weed	Noxious Weeds	
	%	%	Seed %	%	No. per oz (kg)	
Variety of Seeds	Max.	Min.	Min.	Max.	Max. Permitted	Notes
Clover, Alsike	15	92	87	0.30	6 (211)	2/
Red Fescue, Audubon	0	97	82	0.10	3 (105)	-
Red Fescue, Creeping	-	97	82	1.00	6 (211)	_
Red Fescue, Epic	-	98	83	0.05	1 (35)	-
Red Fescue, Sea Link	-	98	83	0.10	3 (105)	-
Tall Fescue, Blade Runner	-	98	83	0.10	2 (70)	-
Tall Fescue, Falcon IV	-	98	83	0.05	1 (35)	-
Tall Fescue, Inferno	0	98	83	0.10	2 (70)	-
Tall Fescue, Tarheel II	-	97	82	1.00	6 (211)	-
Tall Fescue, Quest	0	98	83	0.10	2 (70)	
Fults Salt Grass	0	98	85	0.10	2 (70)	-
Salty Alkaligrass	0	98	85	0.10	2 (70)	-
Kentucky Bluegrass	-	97	80	0.30	7 (247)	4/
Oats	-	92	88	0.50	2 (70)	3/
Redtop	-	90	78	1.80	5 (175)	3/
Ryegrass, Perennial, Annual	-	97	85	0.30	5 (175)	3/
Rye, Grain, Winter	-	92	83	0.50	2 (70)	3/
Hard Fescue, Reliant IV	-	98	83	0.05	1 (35)	-
Hard Fescue, Rescue 911	0	97	82	0.10	3 (105)	-
Hard Fescue, Spartan II	-	98	83	0.10	3 (105)	-
Timothy	-	92	84	0.50	5 (175)	3/
Wheat, hard Red Winter	-	92	89	0.50	2 (70)	3/"

Revise the first sentence of the first paragraph of Article 1081.04(c)(7) of the Standard Specifications to read:

[&]quot;The seed quantities indicated per acre (hectare) for Prairie Grass Seed in Classes 3, 3A, 4, 4A, 6, and 6A in Article 250.07 shall be the amounts of pure, live seed per acre (hectare) for each species listed."

SELF-CONSOLIDATING CONCRETE FOR CAST-IN-PLACE CONSTRUCTION (BDE)

Effective: November 1, 2005 Revised: January 1, 2009

<u>Definition</u>. Self-consolidating concrete is a flowable mixture that does not require mechanical vibration for consolidation.

<u>Usage</u>. Self-consolidating concrete may be used for cast-in-place concrete construction items involving Class MS, DS, and SI concrete.

Materials. Materials shall be according to Section 1021 of the Standard Specifications.

Mix Design Criteria. Article 1020.04 of the Standard Specifications shall apply, except as follows:

- (a) The cement factor shall be according to Article 1020.04 of the Standard Specifications. If the maximum cement factor is not specified, it shall not exceed 7.05 cwt/cu yd (418 kg/cu m). The cement factor shall not be reduced if a water-reducing, retarding, or high range water-reducing admixture is used.
- (b) The maximum allowable water/cement ratio shall be according to Article 1020.04 of the Standard Specifications or 0.44, whichever is lower.
- (c) The slump requirements shall not apply.
- (d) The coarse aggregate gradations shall be CA 13, CA 14, CA 16, or a blend of these gradations. CA 11 may be used when the Contractor provides satisfactory evidence to the Engineer that the mix will not segregate. The fine aggregate proportion shall be a maximum 50 percent by weight (mass) of the total aggregate used.
- (e) The slump flow range shall be ± 2 in. (± 50 mm) of the Contractor target value, and within the overall Department range of 20 in. (510 mm) minimum to 28 in. (710 mm) maximum.
- (f) The visual stability index shall be a maximum of 1.
- (g) The J-ring value shall be a maximum of 4 in. (100 mm). The Contractor may specify a lower maximum in the mix design.
- (h) The L-box blocking ratio shall be a minimum of 60 percent. The Contractor may specify a higher minimum in the mix design.
- (i) The column segregation index shall be a maximum 15 percent.
- (j) The hardened visual stability index shall be a maximum of 1.

<u>Test Methods</u>. Illinois Test Procedures SCC-1, SCC-2, SCC-3, SCC-4, SCC-5, SCC-6, and Illinois Modified AASHTO T 22, 23, 121, 126, 141, 152, 177, 196, and 309 shall be used for testing of self-consolidating concrete mixtures.

Mix Design Submittal. The Contractor's Level III PCC Technician shall submit a mix design according to the "Portland Cement Concrete Level III Technician" course manual, except target slump information is not applicable and will not be required. However, a slump flow target range shall be submitted. In addition, the design mortar factor may exceed 1.10 and durability test data will be waived.

A J-ring value shall be submitted if a lower mix design maximum will apply. An L-box blocking ratio shall be submitted if a higher mix design minimum will apply. The Contractor shall also indicate applicable construction items for the mix design.

Trial mixture information will be required by the Engineer. A trial mixture is a batch of concrete tested by the Contractor to verify the Contractor's mix design will meet specification requirements. Trial mixture information shall include test results as specified in the "Portland Cement Concrete Level III Technician" course manual. Test results shall also include slump flow, visual stability index, J-ring value, L-box blocking ratio, column segregation index, and hardened visual stability index. For the trial mixture, the slump flow shall be near the midpoint of the proposed slump flow target range.

<u>Trial Batch</u>. A minimum 2 cu yd (1.5 cu m) trial batch shall be produced, and the self-consolidating concrete admixture dosage proposed by the Contractor shall be used. The slump flow shall be within 1.0 in. (25 mm) of the maximum slump flow range specified by the Contractor, and the air content shall be within the top half of the allowable specification range.

The trial batch shall be scheduled a minimum of 21 calendar days prior to anticipated use and shall be performed in the presence of the Engineer.

The Contractor shall provide the labor, equipment, and materials to test the concrete. The mixture will be evaluated by the Engineer for strength, air content, slump flow, visual stability index, J-ring value, L-box blocking ratio, column segregation index, and hardened visual stability index.

Upon review of the test data from the trial batch, the Engineer will verify or deny the use of the mix design and notify the Contractor. Verification by the Engineer will include the Contractor's target slump flow range. If applicable, the Engineer will verify the Contractor's maximum J-ring value and minimum L-box blocking ratio.

A new trial batch will be required whenever there is a change in the source of any component material, proportions beyond normal field adjustments, dosage of the self-consolidating concrete admixture, batch sequence, mixing speed, mixing time, or as determined by the Engineer. The testing criteria for the new trial batch will be determined by the Engineer.

When necessary, the trial batches shall be disposed of according to Article 202.03 of the Standard Specifications.

Mixing Portland Cement Concrete. In addition to Article 1020.11 of the Standard Specifications, the mixing time for central-mixed concrete shall not be reduced as a result of a mixer performance test. Truck-mixed or shrink-mixed concrete shall be mixed in a truck mixer for a minimum of 100 revolutions.

Wash water, if used, shall be completely discharged from the drum or container before the succeeding batch is introduced.

The batch sequence, mixing speed, and mixing time shall be appropriate to prevent cement balls and mix foaming for central-mixed, truck-mixed, and shrink-mixed concrete.

<u>Falsework and Forms</u>. In addition to Articles 503.05 and 503.06 of the Standard Specifications, the Contractor shall ensure the design of the falsework and forms is adequate for the additional form pressure caused by the fluid concrete. Forms shall be tight to prevent leakage of fluid concrete.

When the form height for placing the self-consolidating concrete is greater than 10.0 ft (3.0 m), direct monitoring of form pressure shall be performed according to Illinois Test Procedure SCC-10. The monitoring requirement is a minimum, and the Contractor shall remain responsible for adequate design of the falsework and forms. A minimum of one sensor will be required below each point of concrete placement to measure the maximum pressure. The first sensor below the point of concrete placement shall be approximately 12 in. (300 mm) above the base of the formwork. Additional sensors shall be installed above the bottom sensor when the form height is greater than 10.0 ft (3.0 m) above the bottom sensor. The additional sensors shall be installed at a maximum vertical spacing of 10.0 ft (3.0 m). The Contractor shall record the formwork pressure during concrete placement. This information shall be used by the Contractor to prevent the placement rate from exceeding the maximum formwork pressure allowed, to monitor the thixotropic change in the concrete during the pour, and to make appropriate adjustments to the mix design. This information shall be provided to the Engineer during the pour.

<u>Placing and Consolidating</u>. Concrete placement and consolidation shall be according to Article 503.07 of the Standard Specifications, except as follows:

Revise the third paragraph of Article 503.07 of the Standard Specifications to read:

"Open troughs and chutes shall extend as nearly as practicable to the point of deposit. The drop distance of concrete shall not exceed 5 ft (1.5 m). If necessary, a tremie shall be used to meet this requirement. The maximum distance of horizontal flow from the point of deposit shall be 25 ft (7.6 m), unless approved otherwise by the Engineer. For drilled shafts, free fall placement will not be permitted."

Delete the seventh, eighth, ninth, and tenth paragraphs of Article 503.07 of the Standard Specifications.

Add to the end of the eleventh paragraph of Article 503.07 of the Standard Specifications the following:

"Concrete shall be rodded with a piece of lumber, conduit, or vibrator if the material has lost its fluidity prior to placement of additional concrete. The vibrator shall be the pencil head type with a maximum diameter or width of 1 in. (25 mm). Any other method for restoring the fluidity of the concrete shall be approved by the Engineer."

<u>Quality Control by Contractor at Plant</u>. The specified test frequencies for aggregate gradation, aggregate moisture, air content, unit weight/yield, and temperature shall be performed as indicated in the contract.

Slump flow, visual stability index, and J-ring or L-box tests shall be performed as needed to control production. The column segregation index test and hardened visual stability index test will not be required to be performed at the plant.

<u>Quality Control by Contractor at Jobsite</u>. The specified test frequencies for air content, strength, and temperature shall be performed as indicated in the contract.

Slump flow, visual stability index, and J-ring or L-box tests shall be performed on the first two truck deliveries of the day, and every 50 cu yd (40 cu m) thereafter. The Contractor shall select either the J-ring or L-box test for jobsite testing.

The column segregation index test will not be required to be performed at the jobsite. The hardened visual stability index test shall be performed on the first truck delivery of the day, and every 300 cu yd (230 cu m) thereafter. Slump flow, visual stability index, J-ring value or L-box blocking ratio, air content, and concrete temperature shall be recorded for each hardened visual stability index test.

The Contractor shall retain all hardened visual stability index cut cylinder specimens until the Engineer notifies the Contractor that the specimens may be discarded.

If mix foaming or other potential detrimental material is observed during placement or at the completion of the pour, the material shall be removed while the concrete is still plastic.

Quality Assurance by Engineer at Plant. For air content and aggregate gradation, quality assurance independent sample testing and split sample testing will be performed as indicated in the contract.

For slump flow, visual stability index, and J-ring or L-box tests, quality assurance independent sample testing and split sample testing will be performed as determined by the Engineer.

Quality Assurance by Engineer at Jobsite. For air content and strength, quality assurance independent sample testing and split sample testing will be performed as indicated in the contract.

For slump flow, visual stability index, J-ring or L-box, and hardened visual stability index tests, quality assurance independent sample testing will be performed as determined by the Engineer.

For slump flow and visual stability index quality assurance split sample testing, the Engineer will perform tests at the beginning of the project on the first three tests performed by the Contractor. Thereafter, a minimum of ten percent of total tests required of the Contractor will be performed per plant, which will include a minimum of one test per mix design. The acceptable limit of precision will be 1.5 in. (40 mm) for slump flow and a limit of precision will not apply to the visual stability index.

For the J-ring or the L-box quality assurance split sample testing, a minimum of 80 percent of the total tests required of the Contractor will be witnessed by the Engineer per plant, which will include a minimum of one witnessed test per mix design. The Engineer reserves the right to conduct quality assurance split sample testing. The acceptable limit of precision will be 1.5 in. (40 mm) for the J-ring value and ten percent for the L-box blocking ratio.

For each hardened visual stability index test performed by the Contractor, the cut cylinders shall be presented to the Engineer for determination of the rating. The Engineer reserves the right to conduct quality assurance split sample testing. A limit of precision will not apply to the hardened visual stability index.

SELF-CONSOLIDATING CONCRETE FOR PRECAST PRODUCTS (BDE)

Effective: July 1, 2004 Revised: January 1, 2007

<u>Definition</u>. Self-consolidating concrete is a flowable mixture that does not require mechanical vibration for consolidation.

Usage. Self-consolidating concrete may be used for precast concrete products.

Materials. Materials shall be according to Section 1021 of the Standard Specifications.

Mix Design Criteria. The mix design criteria shall be as follows:

- (a) The minimum cement factor shall be according to Article 1020.04 of the Standard Specifications. If the maximum cement factor is not specified, it shall not exceed 7.05 cwt/cu yd (418 kg/cu m).
- (b) The maximum allowable water/cement ratio shall be according to Article 1020.04 of the Standard Specifications or 0.44, whichever is lower.
- (c) The slump requirements of Article 1020.04 of the Standard Specifications shall not apply.
- (d) The coarse aggregate gradations shall be CA 13, CA 14, CA 16, or a blend of these gradations. CA 11 may be used when the Contractor provides satisfactory evidence to the Engineer that the mix will not segregate. The fine aggregate proportion shall be a maximum 50 percent by weight (mass) of the total aggregate used.
- (e) The slump flow range shall be \pm 2 in. (\pm 50 mm) of the Contractor target value, and within the overall Department range of 20 in. (510 mm) minimum to 28 in. (710 mm) maximum.
- (f) The visual stability index shall be a maximum of 1.
- (g) The J-ring value shall be a maximum of 4 in. (100 mm). The Contractor may specify a lower maximum in the mix design.
- (h) The L-box blocking ratio shall be a minimum of 60 percent. The Contractor may specify a higher minimum in the mix design.
- (i) The column segregation index shall be a maximum 15 percent.
- (j) The hardened visual stability index shall be a maximum of 1.

<u>Placing and Consolidating</u>. The maximum distance of horizontal flow from the point of deposit shall be 25 ft (7.6 m), unless approved otherwise by the Engineer.

Concrete shall be rodded with a piece of lumber, conduit, or vibrator if the material has lost its fluidity prior to placement of additional concrete. The vibrator shall be the pencil head type with a maximum diameter or width of 1 in. (25 mm). Any other method for restoring the fluidity of the concrete shall be approved by the Engineer.

Mix Design Approval. The Contractor shall obtain mix design approval according to the Department's Policy Memorandum "Quality Control/Quality Assurance Program for Precast Concrete Products".

STORM SEWERS (BDE)

Effective: April 1, 2009

Add the following to Article 550.02 of the Standard Specifications:

"(p) Polyvinyl Chloride (PVC) Profile Wall Pipe-304	.1040.03
(g) Polyethylene (PE) Pipe with a Smooth Interior	. 1040.04
(r) Corrugated Polyethylene (PE) Pipe with a Smooth Interior	. 1040.04
(s) Polyethylene (PE) Profile Wall Pipe	. 1040.04"

Add the following to the list of flexible pipes under Class B storm sewers in the first table of Article 550.03 of the Standard Specifications:

"Polyvinyl Chloride (PVC) Profile Wall Pipe-304 Polyethylene (PE) Pipe with a Smooth Interior Corrugated Polyethylene (PE) Pipe with a Smooth Interior Polyethylene (PE) Profile Wall Pipe"

Revise the 2nd - 7th tables of Article 550.03 of the Standard Specifications to read:

	•				FOR A		F MATER	IAL P	ERMI'		ND ST					IPE				
	-				Т	ype 1					Type 2									
Nom. Dia.						t; 3' and I inimum co					Fill Height: Greater than 3', not exceeding 10'									
in.	Class Class												CPE	PEPW						
10	NA	3	X	Х	NA	NA	NA	Х	NA	NA	NA	1	*X	Х	**	NA	NA	Х	NA	NA
12	IV	NA	NA	Х	Х	X	Х	Х	Х	NA	111	1	*X	X	X	X	X	Х	X	NA
15	IV	NA	NA	Х	X	X	X	NA	X	NA	111	2	X	X	X	X	X	NA	X	NA
18	IV	NA	NA	Х	Х	Х	Х	Х	Х	X	Ш	2	X	Х	Х	X	X	X	X	X
21	l IV	NA	NA	Х	Х	Х	X	NA	NA	X	III	2	X	X	X	X	X	NA	NA	X
24										III	2	X	X	X	X	X	_ X _	X	X	
27	IV	NA	NA	Х	X	X	X	X	Х	X		NA	X	X	X	X	X	X	X	X
30	III	NA	Х	Х	X	X	X	X	X	X	III	NA	X	X	X	X	X	X	X	× ×
33	lli_	NA	Х	Χ_	NA	X	X	X	X.	<u> </u>	111	NA	X_	<u> X</u>	NA	X	X	X	 	
36	111	NA	X	Х	X	Х	Х	X	X	X	111	NA	X	X	X NA	X	X	x	Î	l â
42	li li	NA	NA	NA	NA	X	X	X	X	X	111	NA NA	NA NA	NA NA	NA NA	l ŝ	x	x	Ιŝ	Î
48	- 11	NA	NA	NA	NA	X	X	X	X	X	111		NA NA	NA	NA NA	NA NA	NA.	NA.	NA.	NA.
54	1 11	NA	NA	NA	NA	NA	NA	NA	NA	NA		NA NA	NA NA	NA	NA NA	NA NA	NA NA	NA	NA NA	NA.
60	1 ! '	NA NA	NA NA	NA NA	NA NA	NA NA	NA NA	NA NA	NA NA	NA NA		NA NA	NA NA	NA	NA NA	NA NA	NA	NA	NA.	NA
66	 					NA NA	NA NA	NA NA	NA	NA NA	11	NA	NA	NA	NA.	NA NA	NA	NA	NA	NA
72		NA	NA	NA	NA	NA NA	NA NA	NA NA	NA	NA NA	l "i	NA	NA	NA	NA.	NA NA	NA	NA	NA	NA
78 84		NA NA	NA NA	NA NA	NA NA	NA NA	NA NA	NA NA	NA	NA NA	li	NA	NA.	NA	NA NA	NA NA	NA NA	NA	NA	NA
	- 	NA NA	NA NA	NA	NA NA	NA NA	NA NA	NA.	NA	NA.		NA NA	NA.	NA	NA.	NA.	NA.	NA	NA	NA
90 96	1 ¦	NA NA	NA NA	NA NA	NA NA	NA NA	NA NA	NA	NA	NA	l ii	NA	NA	NA	NA.	NA NA	NA	NA	NA.	NA
102	1 ¦	NA NA	NA NA	NA NA	NA NA	NA NA	NA NA	NA	NA	NA	l ii	NA.	NA.	NA	NA	NA NA	NA	NA	NA.	NA
102	1 :	NA NA	NA NA	NA.	NA.	NA NA	NA	NA	NA.	NA	l ii	NA.	NA.	NA	NA	NA	NA	NA	NA	NΑ

Reinforced Concrete Culvert, Storm Drain, and Sewer Pipe RCCP

Concrete Sewer, Storm Drain, and Culvert Pipe Extra Strength Clay Pipe Polyvinyl Chloride (PVC) Pipe

CSP ESCP PVC

CPVC Corrugated Polyvinyl Chloride (PVC) Pipe with a Smooth Interior

PVCPW-794 Polyvinyl Chloride (PVC) Profile Wall Pipe-794 PVCPW-304 Polyvinyl Chloride (PVC) Profile Wall Pipe-304 PΕ

Polyethylene (PE) Pipe with a Smooth Interior

CPE PEPW

Corrugated Polyethylene (PE) Pipe with a Smooth Interior Polyethylene (PE) Profile Wall Pipe

NA

This material may be used for the given pipe diameter and fill height.

This material is Not Acceptable for the given pipe diameter and fill height.

May also use standard strength Clay Sewer Pipe

May be used if Bureau of Materials and Physical Research approves and with manufacturer's certification.

		F				RIAL PERI	ORM SEW MITTED AI D FILL HE	ND STI				PIPE		
Nom. Dia.			F		Type 3 nt: Great exceedi	ter than 10)',					Type tht: Great t exceed	ater than 1	5',
in.	RCCP Class	CSP Class	ESCP	PVC	CPVC	PVCPW -794	PVCPW -304	PE	PEPW	RCCP Class	PVC	CPVC	PVCPW -794	PVCPW -304
10	NA	3	Х	Х	**	NA	NA	X	NA	NA	X	**	NA	NA
12	IV	NA	X	X	Х	X	X	X	NA	V	X	X	X	Х
15	IV	NA	NA :	Х	X	X	X	NA	NA	V	X	X	X	Х
18	IV	NA	NA	Х	Х	Х	X	X	Х	V	X	X	X	X
21	IV	NA	NA	X	X	X	X	NA	X	V	X	X	X	X
24										V	X	X	X	X
27		IV NA NA X X X X X X X X X X									X	X		
30	IV	NA	NA	X	Х	X	X	X	X	V.	X	X	X	X
33	IV	NA	NA	X	NA .	X	Х	X	X	. IV	X	NA	X	X
36	IV.	NA	NA	X	X	X	X	X	X	IV.	X	<u>.</u> X.	X	X
42	IV.	NA	NA	NA	NA	X	X	X	X	IV.	NA	NA	X	X
48	IV.	NA	NA	NA	NA	X	X	X	X	IV.	NA	NA	X	X
54	IV	NA	NA	NA	NA	NA	. NA	NA	NA	IV.	NA	NA.	NA	NA
60	IV.	NA	NA	NA	NA	NA	NA	NA	NA	l IV	NA	NA NA	NA NA	NA NA
66	111	NA	NA	NA	NA	NA NA	NA	NA	NA	IV.	NA	NA.	NA_	NA.
72	111	NA	NA	NA	NA	NA	NA	NA	NA	IV.	NA	NA NA	NA.	NA
78	111	NA	NA	NA	NA	NA NA	NA	NA	NA	IV.	NA	NA	NA NA	NA
84	111	NA	NA	NA.	NA.	NA NA	NA NA	NA	NA.	IV.	NA	NA.	NA NA	NA NA
90	111	NA	NA	NA	NA	NA	NA	NA	NA	IV.	NA NA	NA NA	NA NA	NA NA
96	111	NA	NA	NA	NA	NA	NA NA	NA	NA	IV.	1		NA NA	NA NA
102	III	NA	NA	NA NA	NA NA	NA NA	NA NA	NA NA	NA NA	IV IV	NA NA	NA NA	NA NA	NA NA
108		NA	NA	INA.	NA	NA	NA.	INA	INA	17	INA	INA	I INA	INA

RCCP

Reinforced Concrete Culvert, Storm Drain, and Sewer Pipe

CSP

ESCP PVC

CPVC

PVCPW-794

PVCPW-304

Reinforced Concrete Culvert, Storm Drain, and Sewer Pipe
Concrete Sewer, Storm Drain, and Culvert Pipe
Extra Strength Clay Pipe
Polyvinyl Chloride (PVC) Pipe
Corrugated Polyvinyl Chloride (PVC) Pipe with a Smooth Interior
Polyvinyl Chloride (PVC) Profile Wall Pipe-794
Polyvinyl Chloride (PVC) Profile Wall Pipe-304
Polyethylene (PE) Pipe with a Smooth Interior
Polyethylene (PE) Profile Wall Pipe

PEPW

Polyethylene (PE) Profile Wall Pipe

X NA

This material may be used for the given pipe diameter and fill height.

This material is Not Acceptable for the given pipe diameter and fill height.

May be used if Bureau of Materials and Physical Research approves and with manufacturer's certification.

STORM SEWERS KIND OF MATERIAL PERMITTED AND STRENGTH REQUIRED FOR A GIVEN PIPE DIAMETER AND FILL HEIGHT OVER THE TOP OF THE PIPE

			Type 5					Type 6		Type 7		
Nom. Dia.	F		it: Greate exceedir	er than 20' ng 25'		F		t: Greate exceedir	Fill Height: Greater than 30', not exceeding 35'			
in.	RCCP Class	PVC	CPVC	PVCPW -794	PVCPW -304	RCCP Class	PVC	CPVC	PVCPW -794	PVCPW -304	RCCP Class	PVC
10	NA	X	**	NA	NA	NA	X	**	NA	NA	NA	X
12	V-3160D	Х	X	X	X	V-3790D	Х	Х	Х	Х	V-4000D	X
15	V-3080D	Χ	X	X	X	V-3390D	X	NA	. NA	NA	V-3575D	X
18	V	X	X	Х	X	V-3115D	X	NA	NA	NA	V-3300D	X
21	v	X	Х	Х	Х		X	NA	NA	NA	V-3110D	X
24	V	X	Χ	X	Х		X	NA.	NA_	NA	V	X
27	V	X	NA	NA	NA	V	X	NA	NA	NA	V	X
30	v	Х	NA	NA	NA	V	Х	NA	NA	NA	V	X
33	1 v 1	X	NA	NA	NA		X	NA_	NA	NA NA	V	X
36	V	X	NA	NA	NA	V	Х	NA	NA NA	NA NA	V	X
42	V	NA	NA	NA	NA	V	NA	NA	NA	NA	V	NA
48	V	NA	NA	NA	NA NA	V	NA	NA	NA NA	NA_	V	NA
54	V	NA	NA	NA	NA	V	NA	NA	NA	NA NA	V	NA
60	V	NA	NA	NA	NA	V	NA	NA	NA	NA	V	NA
66	l IV	NA	NA .	NA	NA	V	NA_	NA	NA	NA	V	NA .
72	IV	NA	NA	NA	NA	V	NA	NA	NA	NA	V	NA
78	IV	NA	NA	NA	NA	V	NA	NA	NA	NA	V	NA
84	IV	NA	NA	NA	NA _	V	NA	NA	NA	NA	V	NA
90	IV	NA	NA	NA	NA	V	NA	NA	NA	NA	V	NA
96	l IV	NA	NA	NA	NA	V	NA	NA	NA	NA	V	NA
102	l IV	NA	NA	NA	NA	V	NA	NA NA	NA	NA	V	NA NA
108	IV	NA	NA	NA	NA	V	NA	NA_	NA	NA NA	V	NA

RCCP

PVC CPVC

PVCPW-794

PVCPW-304

ÑA **

Reinforced Concrete Culvert, Storm Drain, and Sewer Pipe
Polyvinyl Chloride (PVC) Pipe
Corrugated Polyvinyl Chloride (PVC) Pipe with a Smooth Interior
Polyvinyl Chloride (PVC) Profile Wall Pipe-794
Polyvinyl Chloride (PVC) Profile Wall Pipe-304
This material may be used for the given pipe diameter and fill height.
This material is Not Acceptable for the given pipe diameter and fill height.
May be used if Bureau of Materials and Physical Research approves and with manufacturer's certification.
RCCP Class V - 3160D, etc. shall be furnished according to AASHTO M 170 Section 6.
These loads are D loads to produce a 0.01 in. crack.

Note

.,-					FOR A	KIND C	F MATER	IAL P	ERMI	TTEDA	S (metr ND ST EIGHT	RÈNGI	H REQ	UIRE P OF	D THE P	IPE			_	
					T	ype 1					Type 2									
Nom. Dia.						: 1 m and minimum o					Fill Height: Greater than 1 m, not exceeding 3 m									
mm	RCCP Class	CSP Class	ESCP	PVC	CPVC	PVCPW -794	PVCPW -304	PE	CPE	PEPW	RCCP Class	CSP Class	ESCP		CPVC	-794	PVCPW -304	PE		PEPW
250	NA	3	X	Х	NA	NA	NA	Х	NA	NA	NA	1	*X	X	**	NA	NA	X	NA	NA
300	IV	NA	NA	Х	X	X	X	Х	Х	NA	111	1	*X	X	X	X	X	X	X	NA NA
375	IV.	NA	NA	X	X	X	X	NA	X	NA	111	2	X	X	X	X	X	NA X	 	X
450	IV	NA	NA	Х	X	X	X	Х	Х	X	III	2	X	X	X	X	X	NA	NA	l â
525	IV	NA	NA	X	X	X	X	NΑ	NΑ	X	III	2	X	X	X X	l â	î	INA X	X	l â
600	90 14 147 167 2 2									X	111	2		- x	 	- x	- x	$\frac{\hat{x}}{x}$	 x	 x
675	IV	NA	NA.	X	X	X	X	X	X	X	111	NA	X	l â	l â	l â	Î î	â	Î	x
750		NA	X	X	X	X	X	X	X	X	111	NA NA	î	l â	ÑA	l ŝ	â	â	Î	x
825	111	NA	X	X.	NA .	X	X	X	X		111		 x	Î	X	- x	X	$\frac{\hat{x}}{x}$	$\frac{\hat{x}}{x}$	X
900	HI	NA	Х	X	X ,	X	X	X	X X	X X		NA NA	NA	NÃ.	ÑA	Ιŝ	Ιŝ	x	x	l â
1050	11	NA	NA	NA	NA NA	X	X	l â	l â	l â	1 111	NA	NA	NA	NA	Ιŝ	Î	x	X	x
1200	ll li	NA	NA	NA_		NA NA	NA NA	NA.	NA.	NA NA	1111	NA.	NA	NA	NA	NA.	NA.	ŇA	ŇA	NA
1350	!!	NA	NA	NA NA	NA NA	NA NA	NA NA	NA	NA NA	NA	l 'ii'	NA NA	NA NA	NA	NA	NA	NA	NA	NA	NA
1500 1650		NA NA	NA NA	NA	NA NA	NA NA	NA NA	NA	NA	NA	Ιü	NA.	NA	NA	NA	NA.	NA	NA	NA	NA
1800		NA NA	NA.	NA	NA.	NA NA	NA.	NA	NA	NA	l ii	NA	NA	NA	NA	NA	NA	NA	NA	NA
1950		NA NA	NA NA	NA	NA NA	NA NA	NA NA	NA	NA	NA	l ii	NA	NA	NA	NA	NA	NA	NA	NA	NA -
2100		NA NA	NA NA	NA	NA NA	NA NA	NA NA	NA	NA	NA.	l ii	NA	NA	NA	NA	NA	NA	NA.	NA	NA
2250	 	NA.	NA	NA	NA.	NA.	NA.	NA	NA	NA	ii	NA	NA	NA	NA	NA	NA	NA	NA	NA
2400		NA	NA.	NA	NA NA	NA	NA	NA.	NA	NA	l ii	NA	NA	NA	NA	NA	NA	NA	NA	NA
2550	1 1	NA	NA	NA.	NA	NA.	NA	NA	NA	NA	l ii	NA	NA	NA	NA	NA	NA	NA	NA	NA
2700	1 i i	NA	NA	NA	NA	NA	NA	NA	NA	NA	11	NA	NA	NA	NA	NA	NA	NA	NA	NA

RCCP CSP ESCP PVC

CPVC

PVCPW-794 PVCPW-304

PE CPE PEPW

Reinforced Concrete Culvert, Storm Drain, and Sewer Pipe
Concrete Sewer, Storm Drain, and Culvert Pipe
Extra Strength Clay Pipe
Polyvinyl Chloride (PVC) Pipe
Corrugated Polyvinyl Chloride (PVC) Pipe with a Smooth Interior
Polyvinyl Chloride (PVC) Profile Wall Pipe-794
Polyvinyl Chloride (PVC) Profile Wall Pipe-304
Polyethylene (PE) Pipe with a Smooth Interior
Corrugated Polyethylene (PE) Pipe with a Smooth Interior
Polyethylene (PE) Profile Wall Pipe
This material may be used for the given pipe diameter and fill height.
This material is Not Acceptable for the given pipe diameter and fill height.
May also use standard strength Clay Sewer Pipe
May be used if Bureau of Materials and Physical Research approves and with manufacturer's certification. X NA

		F				STORM RIAL PERM IETER AN		NĎ STE	RÉNGTH			PIPE			
					Type 4										
Nom. Dia.		Fill Height: Greater than 3 m, not exceeding 4.5 m not exceeding 6 m													
mm	RCCP Class	CSP Class	ESCP	PVC	CPVC	PVCPW -794	PVCPW -304	PE	PEPW	RCCP Class	PVC	CPVC	PVCPW -794	PVCPW -304	
250	NA	3	Х	X	**	NA	NA	X	NA	NA	Х	**	NA	NA	
300	IV	NA	Х	X	Х	X	Х	X	NA	V	X	X	X	Х	
375	IV	NA	NA	Х	Х	X	X	NA	NA_	V	Х	X	Х	X	
450	IV	NA	NA	Х	Х	Х	X	Х	X	V	X	X	Х	X	
525	ĺν	NA	NA	Х	X	X	Х	NA	X	V	Х	X	X	Х	
600	IV	NA	NA	Х	X	Х	Х	Х	X	V	X	X	X	X	
675	IV	NA	NA	Х	Х	Х	X	X	Х	٧	Х	X	Х	Х	
750	IV	NA	NA	Х	Х	X	Х	Х	X	V	Х	X	X	X	
825	l IV	NA	NA	Х	NA	X	X	X	X	_ IV	Х	NA_	X	Х	
900	IV	NA	NA	Х	X	Х	X	Х	X	IV	Х	X	X	Х	
1050	IV	NA	NA	NA	NA	X	Х	Х	X	ΙV	NA	NA	X	X	
1200	IV	NA	NA	NA	NA	X	X	X	Χ	١V	NA	NA	X	X	
1350	IV	NA	NA	NA	NA	NA	NA	NA	NA	IV	NA	NA	NA	NA	
1500	IV	NA	NA	NA	NA	NA	NA	NA	NA	IV	NA	NA	NA	NA	
1650	111	NA	NA	NA	NA	NA	NA	NA	NA	IV	NA	NA	NA	NA	
1800	III	NA	NA	NA	NA	NA	NA	NA	NA	IV	NA	NA	NA	NA	
1950	Ш	NA	NA	NA	NA	NA	NA	NA	NA	IV	NA	NA	NA	NA	
2100	Ш	NA	NA	NA	NA	NA_	NA	NA	NA	IV	NA	NA	NA	NA	
2250	III	NA	NA	NA	NA	NA	NA	NA -	NA	IV	NA	NA	NA	NA	
2400	Ш	NA	NA	NA	NA	NA	NA	NA	NA	IV.	NA	NA	NA	NA	
2550	Ш	NA	NA	NA	NA	NA	NA	NA	NA	IV.	NA	NA	NA	NA	
2700	- 111	NA	l na	l na	NA	l na	NA	NA	NA	lV	NA	NA	NA	NA	

RCCP CSP ESCP PVC

CPVC

Reinforced Concrete Culvert, Storm Drain, and Sewer Pipe
Concrete Sewer, Storm Drain, and Culvert Pipe
Extra Strength Clay Pipe
Polyvinyl Chloride (PVC) Pipe
Corrugated Polyvinyl Chloride (PVC) Pipe with a Smooth Interior
Polyvinyl Chloride (PVC) Profile Wall Pipe-794
Polyvinyl Chloride (PVC) Profile Wall Pipe-304
Polyethylene (PE) Pipe with a Smooth Interior
Polyethylene (PE) Profile Wall Pipe
This material may be used for the given pipe diameter and fill heic PVCPW-794 PVCPW-304 PE

PEPW X NA This material may be used for the given pipe diameter and fill height.

This material is Not Acceptable for the given pipe diameter and fill height.

May be used if Bureau of Materials and Physical Research approves and with manufacturer's certification.

		F	OR A G	KIND OF I	MATERIAL	TORM SE PERMIT ER AND F	TED AND	STRÉN	IGTH REC	UIRED P OF THE	E PIPE	
		•	Type 5					Туре 6		Type 7		
Nom. Dia.	F		• • •	r than 6 m 7.5 m		Fi		Greater exceedin	n,	Fill Height: Greater than 9 m, not exceeding 10.5 m		
mm	RCCP Class	PVC	CPVC	PVCPW -794	PVCPW -304	RCCP Class	PVC	CPVC	PVCPW -794	PVCPW -304	RCCP Class	PVC
250	NA	X	**	NA	NA.	NA	X	**	NA	NA	NA	X
300	V-150D	l â	l x	X	X	V-180D	X	x	X	Х	V-190D	l x
375	V-145D	Î	x	X	x	V-160D	X	NA	NA	NA	V-170D	X
450	V	X	X	X	X	V-150D	X	NA	NA	NA	V-160D	X
525	v	Ϊ́χ	X	x	X	V	X	NA	NA	NA	V-150D	X
600	v	X	x	X	X	V	X	NA	NA	NA	V	Χ
675	v	X	NA	NA.	NA	V	Х	NA	NA	NA	V	X
750	v	X	NA	NA	NA	V	Х	NA	NA	NA	/ v	X
825	v	X	NA	NA	NA	V	Х	NA	NA	NA	V	X
900	V	Х	NA	NA	NA NA	V	Х	NA	NA	NA	V	X
1050	V	NA	NA	NA	NA	V	NA	NA	NA	NA	V	NA
1200	V	NA	NA	NA	NA	V	NA	NA	NA	NA	V	NA
1350	V	NA	NA	NA	NA	٧	NA	NA	NA	NA	V	NA NA
1500	V	NA	NA	NA	NA	V	NA	NA	NA	NA	V	NA
1650	IV	NA	NA	NA	NA	V	NA	NA	NA	NA _	V	NA
1800	IV	NA	NA	NA	NA	V	NA	NA	NA	NA	V	NA
1950	iv	NA	NA	NA	NA	V	NA	NA	NA	NA	V	NA
2100	İ	NA	NA	NA _	NA		NA	NA	NA	NA	V	NA
2250	iv	NA	NA	NA	NA	V	NA	NA	NA	NA	V	NA
2400	iv	NA	NA	NA	NA	v	NA	NA	NA	NA	V	NA
2550	l IV	NA	NA	NA	NA	V	NA	NA	NA	NA	V	NA NA
2700	l IV	NA	NA	l na	NA	l v	l na	l na	NA NA	NA	l v	NA NA

RCCP PVC

Reinforced Concrete Culvert, Storm Drain, and Sewer Pipe

CPVC

Polyvinyl Chloride (PVC) Pipe Corrugated Polyvinyl Chloride (PVC) Pipe with a Smooth Interior

PVCPW-794

Polyvinyl Chloride (PVC) Profile Wall Pipe-794 Polyvinyl Chloride (PVC) Profile Wall Pipe-304

PVCPW-304

This material may be used for the given pipe diameter and fill height.

NA **

This material is Not Acceptable for the given pipe diameter and fill height. May be used if Bureau of Materials and Physical Research approves and with manufacturer's certification. RCCP Class V - 150D, etc. shall be furnished according to AASHTO M 170M Section 6.

These loads are D loads to produce a 0.3 mm crack."

Revise the last paragraph of Article 550.06 of the Standard Specifications to read:

"PVC and PE pipes shall be joined according to the manufacturer's specifications."

Revise the second paragraph of Article 550.07 of the Standard Specifications to read:

"When using flexible pipe, as listed in the first table of Article 550.03, the aggregate shall be continued to a height of at least 1 ft (300 mm) above the top of the pipe and compacted to a minimum of 95 percent of standard lab density by mechanical means."

Revise Article 550.08 of the Standard Specifications to read:

"550.08 Deflection Testing for Storm Sewers. All PVC and PE storm sewers shall be tested for deflection not less than 30 days after the pipe is installed and the backfill compacted. The testing shall be performed in the presence of the Engineer.

For PVC and PE storm sewers with diameters 24 in. (600 mm) or smaller, a mandrel drag shall be used for deflection testing. For PVC and PE storm sewers with diameters over 24 in. (600 mm), deflection measurements other than by a mandrel drag shall be used.

Where the mandrel is used, the mandrel shall be furnished by the Contractor and pulled by hand through the pipeline with a suitable rope or cable connected to each end. Winching or other means of forcing the deflection gauge through the pipeline will not be allowed.

The mandrel shall be of a shape similar to that of a true circle enabling the gauge to pass through a satisfactory pipeline with little or no resistance. The mandrel shall be of a design to prevent it from tipping from side to side and to prevent debris build-up from occurring between the channels of the adjacent fins or legs during operation. Each end of the core of the mandrel shall have fasteners to which the pulling cables can be attached. The mandrel shall have nine, various sized fins or legs of appropriate dimension for various diameter pipes. Each fin or leg shall have a permanent marking that states its designated pipe size and percent of deflection allowable.

The outside diameter of the mandrel shall be 95 percent of the base inside diameter. For all PVC pipe and PE Profile Wall pipe, the base inside diameter shall be defined using ASTM D 3034 methodology. For all other PE pipe, the base inside diameter shall be defined as the average inside diameter based on the minimum and maximum tolerances specified in the corresponding ASTM or AASHTO material specifications.

If the pipe is found to have a deflection greater than that specified, that pipe section shall be removed, replaced, and retested."

Revise Article 1040.04(b) of the Standard Specifications to read:

"(b) Corrugated PE Pipe with a Smooth Interior. The pipe shall be according to AASHTO M 294 (nominal size – 12 to 48 in. (300 to 1200 mm)). The pipe shall be Type S or D."

Revised the first and second paragraphs of Article 1040.04(c) to read:

- "(c) PE Profile Wall Pipe. The pipe shall be according to ASTM F 894 and shall have a minimum ring stiffness constant of 160. The pipe shall also have a minimum cell classification of PE 334433C as defined in ASTM D 3350.
 - (1) Pipe Culverts and Storm Sewers. When used for pipe culverts and storm sewers, the section properties shall be according to AASHTO's Section 17. The manufacturer shall submit written certification that the material meets AASHTO's Section 17 properties."

SUBCONTRACTOR MOBILIZATION PAYMENTS (BDE)

Effective: April 2, 2005

To account for the preparatory work and operations necessary for the movement of subcontractor personnel, equipment, supplies, and incidentals to the project site and for all other work or operations that must be performed or costs incurred when beginning work approved for subcontracting in accordance with Article 108.01 of the Standard Specifications, the Contractor shall make a mobilization payment to each subcontractor.

This mobilization payment shall be made at least 14 days prior to the subcontractor starting work. The amount paid shall be equal to 3 percent of the amount of the subcontract reported on form BC 260A submitted for the approval of the subcontractor's work.

This provision shall be incorporated directly or by reference into each subcontract approved by the Department.

TEMPORARY EROSION CONTROL (BDE)

Effective: November 1, 2002 Revised: January 1, 2010

Add the following to Article 280.02 of the Standard Specifications to read:

"(k) Filter Fabric1080.03"

Revise the third paragraph of Article 280.03 of the Standard Specifications to read:

"Erosion control systems shall be installed prior to beginning any activities which will potentially create erodible conditions. Erosion control systems for areas outside the limits of construction such as storage sites, plant sites, waste sites, haul roads, and Contractor furnished borrow sites shall be installed prior to beginning soil disturbing activities at each area. These offsite systems shall be designed by the Contractor and be subject to the approval of the Engineer."

Add the following paragraph after the third paragraph of Article 280.03 of the Standard Specifications:

"The temporary erosion and sediment control systems shown on the plans represent the minimum systems anticipated for the project. Conditions created by the Contractor's operations, or for the Contractor's convenience, which are not covered by the plans, shall be protected as directed by the Engineer at no additional cost to the Department. Revisions or modifications of the erosion and sediment control systems shall have the Engineer's written approval."

Revise Article 280.04(a) of the Standard Specifications to read:

"(a) Temporary Ditch Checks. This system consists of the construction of temporary ditch checks to prevent siltation, erosion, or scour of ditches and drainage ways. Temporary ditch checks shall be constructed with rolled excelsior, products from the Department's approved list, or with aggregate placed on filter fabric when specified. Filter fabric shall be installed according to the requirements of Section 282. Riprap shall be placed according to Article 281.04. Manufactured ditch checks shall be installed according to the manufacturer's specifications. Spacing of ditch checks shall be such that the low point in the center of one ditch check is at the same elevation as the base of the ditch check immediately upstream. Temporary ditch checks shall be sufficiently long enough that the top of the device in the middle of the ditch is lower than the bottom of the terminating ends of the ditch side slopes."

Revise the last sentence of the first paragraph of Article 280.04(g) of the Standard Specifications to read:

"The temporary mulch cover shall be according to either Article 251.03 or 251.04 except for any reference to seeding."

Revise Article 280.07(b) of the Standard Specifications to read:

"(b) Temporary Ditch Checks. This work will be measured for payment along the long axis of the device in place in feet (meters) except for aggregate ditch checks which will be measured for payment in tons (metric tons). Payment will not be made for aggregate in excess of 108 percent of the amount specified by the Engineer."

Revise Article 280.07(f) of the Standard Specifications to read:

"(f) Temporary Mulch. This work will be measured for payment according to Article 251.05(b)."

Add the following paragraph after the ninth paragraph of Article 280.07 of the Standard Specifications:

"Temporary or permanent erosion control systems required for areas outside the limits of construction will not be measured for payment."

Revise Article 280.08(b) of the Standard Specifications to read:

"(b) Temporary Ditch Checks. This work will be paid for at the contract unit price per foot (meter) for TEMPORARY DITCH CHECKS except for aggregate ditch checks which will be paid for at the contract unit price per ton (metric ton) for AGGREGATE DITCH CHECKS."

Revise Article 280.08(f) of the Standard Specifications to read:

"(f) Temporary Mulch. Temporary Mulch will be paid for according to Article 251.06."

Delete the tenth (last) paragraph of Article 280.08 of the Standard Specifications.

Revise the second sentence of the first paragraph of Article 1081.015(e) of the Standard Specifications to read:

"The upstream facing of the aggregate ditch check shall be constructed of gradation CA 3. The remainder of the ditch check shall be constructed of gradation RR 3."

THERMOPLASTIC PAVEMENT MARKINGS (BDE)

Effective: January 1, 2007

Revise Article 1095.01(a)(2) of the Standard Specifications to read:

"(2) Pigment. The pigment used for the white thermoplastic compound shall be a high-grade pure (minimum 93 percent) titanium dioxide (TiO₂). The white pigment content shall be a minimum of ten percent by weight and shall be uniformly distributed throughout the thermoplastic compound.

The pigments used for the yellow thermoplastic compound shall not contain any hazardous materials listed in the Environmental Protection Agency Code of Federal Regulations (CFR) 40, Section 261.24, Table 1. The combined total of RCRA listed heavy metals shall not exceed 100 ppm when tested by X-ray fluorescence spectroscopy. The pigments shall also be heat resistant, UV stable and color-fast yellows, golds, and oranges, which shall produce a compound which shall match Federal Standard 595 Color No. 33538. The pigment shall be uniformly distributed throughout the thermoplastic compound."

Revise Article 1095.01(b)(1)e. of the Standard Specifications to read:

"e. Daylight Reflectance and Color. The thermoplastic compound after heating for four hours ± five minutes at 425 ± 3 °F (218.3 ± 2 °C) and cooled at 77 °F (25 °C) shall meet the following requirements for daylight reflectance and color, when tested, using a color spectrophotometer with 45 degree circumferential/zero degree geometry, illuminant C, and two degree observer angle. The color instrument shall measure the visible spectrum from 380 to 720 nm with a wavelength measurement interval and spectral bandpass of 10 nm.

White: Daylight Reflectance75 percent min. *Yellow: Daylight Reflectance45 percent min.

*Shall meet the coordinates of the following color tolerance chart.

x 0.490 0.475 0.485 0.530 v 0.470 0.438 0.425 0.456"

Revise Article 1095.01(b)(1)k. of the Standard Specifications to read:

"k. Accelerated Weathering. After heating the thermoplastic for four hours ± five minutes at 425 ± 3 °F (218.3 ± 2 °C) the thermoplastic shall be applied to a steel wool abraded aluminum alloy panel (Federal Test Std. No. 141, Method 2013) at a film thickness of 30 mils (0.70 mm) and allowed to cool for 24 hours at room temperature. The coated panel shall be subjected to accelerated weathering

using the light and water exposure apparatus (fluorescent UV - condensation type) for 75 hours according to ASTM G 53 (equipped with UVB-313 lamps).

The cycle shall consist of four hours UV exposure at 122 $^{\circ}$ F (50 $^{\circ}$ C) followed by four hours of condensation at 104 $^{\circ}$ F (40 $^{\circ}$ C). UVB 313 bulbs shall be used. At the end of the exposure period, the panel shall not exceed 10 Hunter Lab Delta E units from the original material."

WORKING DAYS (BDE)

Effective: January 1, 2002

The Contractor shall complete the work within 75 working days.

(9

REQUIRED CONTRACT PROVISIONS FEDERAL-AID CONSTRUCTION CONTRACTS

		Page
I.	General	ī
II.	Nondiscrimination	1
III.	Nonsegregated Facilities	3
IV.	Payment of Predetermined Minimum Wage	3
٧.	Statements and Payrolls	5
VI.	Record of Materials, Supplies, and Labor	6
VII.	Subletting or Assigning the Contract	6
VIII.	Safety: Accident Prevention	7
IX.	False Statements Concerning Highway Projects	7
Χ.	Implementation of Clean Air Act and Federal	
	Water Pollution Control Act	7
XI.	Certification Regarding Debarment, Suspension,	
	Ineligibility, and Voluntary Exclusion	8
XII.	Certification Regarding Use of Contract Funds for	
	Lobbying	9

ATTACHMENTS

A. Employment Preference for Appalachian Contracts (included in Appalachian contracts only)

I. GENERAL

- 1. These contract provisions shall apply to all word performed on the contract by the contractor's own organization and with the assistance of workers under the contractor's immediate superintendence and to all work performed on the contract by piecework, station work, or by subcontract.
- 2. Except as otherwise provided for in each section, the contractor shall insert in each subcontract all of the stipulations contained in these Required Contract Provisions, and further require their inclusion in any lower tier subcontract or purchase order that may in turn be made. The Required Contract Provisions shall not be incorporated by reference in any case. The prime contractor shall be responsible for compliance by any subcontractor or lower tier subcontractor with these Required Contract Provisions.
- 3. A breach of any of the stipulations contained in these Required Contract Provisions shall be sufficient grounds for termination of the contract.
- **4.** A breach of the following clauses of the Required Contract Provisions may also be grounds for debarment as provided in 29 CFR 5.12:

Section I, paragraph 2; Section IV, paragraphs 1, 2, 3, 4 and 7; Section V, paragraphs 1 and 2a through 2g.

- **5.** Disputes arising out of the labor standards provisions of Section IV (except paragraph 5) and Section V of these Required Contract Provisions shall not be subject to the general disputes clause of this contract. Such disputes shall be resolved in accordance with the procedures of the U.S. Department of Labor (DOL) as set forth in 29 CFR 5, 6 and 7. Disputes within the meaning of this clause include disputes between the contractor (or any of its subcontractors) and the contracting agency, the DOL, or the contractor's employees or their representatives.
- **6.** Selection of Labor: During the performance of this contract, the contractor shall not:
- a. Discriminate against labor from any other State, possession, or

territory of the United States (except for employment preference for

Appalachian contracts, when applicable, as specified in Attachment

A), or

b. Employ convict labor for any purpose within the limits of the project unless it is labor performed by convicts who are on parole.

supervised release, or probation.

II. NONDISCRIMINATION

(Applicable to all Federal-aid construction contracts and to all related subcontracts of \$10,000 or more.)

- 1. Equal Employment Opportunity: Equal employment opportunity (EEO) requirements not to discriminate and to take affirmative action to assure equal opportunity as set forth under laws, executive orders, rules, regulations (28 CFR 35, 29 CFR 1630 and 41 CFR 60 (and orders of the Secretary of Labor as modified by the provisions prescribed herein, and imposed pursuant to 23 U.S.C. 140 shall constitute the EEO and specific affirmative action standards for the contractor's project activities under this contract. The Equal Opportunity Construction Contract Specifications set forth under 41 CFR 60-4.3 and the provisions of the American Disabilities Act of 1990 (42 U.S.C. 12101 et seq.) set forth under 28 CFR 35 and 29 CFR 1630 are incorporated by reference in this contract. In the execution of this contract, the contractor agrees to comply with the following minimum specific requirement activities of EEO:
- ${\bf a.}\;$ The contractor will work with the State highway agency (SHA) and

the Federal Government in carrying out EEO obligations and in their

review of his/her activities under the contract.

 $\mbox{\bf b.}$ The contractor will accept as his operating policy the following

statement: "It is the policy of this Company to assure that applicants

are employed, and that employees are treated during employment,

without regard to their race, religion, sex, color, national origin, age or

disability. Such action shall include: employment, upgrading, demotion, or transfer; recruitment or recruitment advertising; layoff or

termination; rates of pay or other forms of compensation; and selection for training, including apprenticeship,

preapprenticeship,

and/or on-the-job-training."

- 2. EEO Officer: The contractor will designate and make known to the SHA contracting officers an EEO Officer who will have the responsibility for an must be capable of effectively administering and promoting an active contractor program of EEO and who must be assigned adequate authority and responsibility to do so.
- **3. Dissemination of Policy:** All members of the contractor's staff who are authorized to hire, supervise, promote, and discharge employees, or who recommend such action, or who are substantially involved in such action, will be made fully cognizant of, and will implement, the contractor's EEO policy and contractual responsibilities to provide EEO in each grade and classification of employment. To ensure that the above agreement will be met, the following actions will be taken as a minimum:
 - a. Periodic meetings of supervisory and personnel office employees will be conducted before the start of work and then not less often than once every six months, at which time the contractor's EEO policy and its implementation will be reviewed and explained. The meetings will be conducted by the EEO Officer.
 - **b.** All new supervisory or personnel office employees will be given a thorough indoctrination by the EEO Officer, covering all major aspects of the contractor's EEO obligations within thirty days following their reporting for duty with the contractor.
 - **c.** All personnel who are engaged in direct recruitment for the project will be instructed by the EEO Officer in the contractor's procedures for locating and hiring minority group employees.
 - d. Notices and posters setting forth the contractor's EEO policy will be placed in areas readily accessible to employees,

applicants for employment and potential employees.

- **e.** The contractor's EEO policy and the procedures to implement such policy will be brought to the attention of employees by means of meetings, employee handbooks, or other appropriate means.
- **4. Recruitment:** When advertising for employees, the contractor will include in all advertisements for employees the notation: "An Equal Opportunity Employer." All such advertisements will be placed in publications having a large circulation among minority groups in the area from which the project work force would normally be derived.
 - a. The contractor will, unless precluded by a valid bargaining agreement, conduct systematic and direct recruitment through public and private employees referral sources likely to yield qualified minority group applicants. To meet this requirement, the contractor will identify sources of potential minority group employees, and establish which such identified sources procedures whereby minority group applicants may be referred to the contractor for employment consideration.
 - b. In the event the contractor has a valid bargaining agreement providing for exclusive hiring hall referrals, he is expected to observe the provisions of that agreement to the extent that the system permits the contractor's compliance with EEO contract provisions. (The DOL has held that where implementation of such agreements have the effect of discriminating against minorities or women, or obligates the contractor to do the same, such implementation violates Executive Order 11246, as amended.)
 - c. The contractor will encourage his present employees to refer minority group applicants for employment. Information and procedures with regard to referring minority group applicants will be discussed with employees.
- **5. Personnel Actions:** Wages, working conditions, and employee benefits shall be established and administered, and personnel actions of every type, including hiring, upgrading, promotion, transfer, demotion, layoff, and termination, shall be taken without regard to race, color, religion, sex, national origin, age or disability. The following procedures shall be followed:
 - a. The contractor will conduct periodic inspections of project sites to insure that working conditions and employee facilities do not indicate discriminatory treatment of project site
 - **b.** The contractor will periodically evaluate the spread of wages paid within each classification to determine any evidence of discriminatory wage practices.
 - c. The contractor will periodically review selected personnel actions in depth to determine whether there is evidence of discrimination. Where evidence is found, the contractor will promptly take corrective action. If the review indicates that the discrimination may extend beyond the actions reviewed, such corrective action shall include all affected persons.
 - d. The contractor will promptly investigate all complaints of alleged discrimination made to the contractor in connection with his obligations under this contract, will attempt to resolve such complaints, and will take appropriate corrective action within a reasonable time. If the investigation indicates that the discrimination may affect persons other than the complainant, such corrective action shall include such other persons. Upon completion of each investigation, the contractor will inform every complainant of all of his avenues of appeal.

6. Training and Promotion:

- a. The contractor will assist in locating, qualifying, and increasing the skills of minority group and women employees, and applicants for employment.
- b. Consistent with the contractor's work force requirements and as permissible under Federal and State regulations, the contractor shall make full use of training programs, i.e., apprenticeship, and on-the-job training programs for the geographical area of contract performance. Where feasible, 25 percent of apprentices or trainees in each occupation shall be

- in their first year of apprenticeship or training. In the event a special provision for training is provided under this contract, this subparagraph will be superseded as indicated in the special provision.
- **c.** The contractor will advise employees and applicants for employment of available training programs and entrance requirements for each.
- **d.** The contractor will periodically review the training and promotion potential of minority group and women employees and will encourage eligible employees to apply for such training and promotion.
- 7. Unions: If the contractor relies in whole or in part upon unions as a source of employees, the contractor will use his/her best efforts to obtain the cooperation of such unions to increase opportunities for minority groups and women within the unions, and to effect referrals by such unions of minority and female employees. Actions by the contractor either directly or through a contractor's association acting as agent will include the procedures set forth below:
 - **a.** The contractor will use best efforts to develop, in cooperation with the unions, joint training programs aimed toward qualifying more minority group members and women for membership in the unions and increasing the skills of minority group employees and women so that they may qualify for higher paying employment.
 - **b.** The contractor will use best efforts to incorporate an EEO clause into each union agreement to the end that such union will be contractually bound to refer applicants without regard to their race, color, religion, sex, national origin, age or disability.
 - **c.** The contractor is to obtain information as to the referral practices and policies of the labor union except that to the extent such information is within the exclusive possession of the labor union and such labor union refuses to furnish such information to the contractor, the contractor shall so certify to the SHA and shall set forth what efforts have been made to obtain such information.
 - **d.** In the event the union is unable to provide the contractor with a reasonable flow of minority and women referrals within the time limit set forth in the collective bargaining agreement, the contractor will, through independent recruitment efforts, fill the employment vacancies without regard to race, color, religion, sex, national origin, age or disability; making full efforts to obtain qualified and/or qualifiable minority group persons and women. (The DOL has held that it shall be no excuse that the union with which the contractor has a collective bargaining agreement providing for exclusive referral failed to refer minority employees.) In the event the union referral practice prevents the contractor from meeting the obligations pursuant to Executive Order 11246, as amended, and these special provisions, such contractor shall immediately notify the SHA.
- 8. Selection of Subcontractors, Procurement of Materials and Leasing of Equipment: The contractor shall not discriminate on the grounds of race, color, religion, sex, national origin, age or disability in the selection and retention of subcontractors, including procurement of materials and leases of equipment.
 - **a.** The contractor shall notify all potential subcontractors and suppliers of his/her EEO obligations under this contract.
- b. Disadvantaged business enterprises (DBE), as defined in 49 CFR 23, shall have equal opportunity to compete for and perform subcontracts which the contractor enters into pursuant to this contract. The contractor will use his best efforts to solicit bids from

and to utilize DBE subcontractors or subcontractors with meaningful $% \left(1\right) =\left(1\right) \left(1\right)$

minority group and female representation among their employees.

Contractors shall obtain lists of DBE construction firms from SHA

personnel.

- **c.** The contractor will use his best efforts to ensure subcontractor compliance with their EEO obligations.
- **9. Records and Reports:** The contractor shall keep such records as necessary to document compliance with the EEO requirements. Such records shall be retained for a period of three years following completion of the contract work and shall be available at reasonable times and places for inspection by authorized representatives of the SHA and the FHWA.
- **a.** The records kept by the contractor shall document the following:
- (1) The number of minority and non-minority group members and women employed in each work classification on the project;
 - **(2)** The progress and efforts being made in cooperation with unions, when applicable, to increase employment opportunities for minorities and women:
- (3) The progress and efforts being made in locating, hiring, training,
 - ung, qualifying, and upgrading minority and female employees; and
- (4) The progress and efforts being made in securing the services of

DBE subcontractors or subcontractors with meaningful minority and

female representation among their employees.

b. The contractors will submit an annual report to the SHA each July for the duration of the project, indicating the number of minority, women, and non-minority group employees currently engaged in each work classification required by the contract work. This information is to be reported on Form FHWA-1391. If on-the-job training is being required by special provision, the contractor will be required to collect and report training data.

III. NONSEGREGATED FACILITIES

(Applicable to all Federal-aid construction contracts and to all related subcontracts of \$10,000 or more.)

- a. By submission of this bid, the execution of this contract or subcontract, or the consummation of this material supply agreement or purchase order, as appropriate, the bidder, Federal-aid construction contractor, subcontractor, material supplier, or vendor, as appropriate, certifies that the firm does not maintain or provide for its employees any segregated facilities at any of its establishments, and that the firm does not permit its employees to perform their services at any location, under its control, where segregated facilities are maintained. The firm agrees that a breach of this certification is a violation of the EEO provisions of this contract. The firm further certifies that no employee will be denied access to adequate facilities on the basis of sex or disability.
- **b**. As used in this certification, the term "segregated facilities" means any waiting rooms, work areas, restrooms and washrooms, restaurants and other eating areas, timeclocks, locker rooms, and other storage or dressing areas, parking lots, drinking fountains, recreation or entertainment areas, transportation, and housing facilities provided for employees which are segregated by explicit directive, or are, in fact, segregated on the basis of race, color, religion, national origin, age or disability, because of habit, local custom, or otherwise. The only exception will be for the disabled when the demands for accessibility override (e.g. disabled parking).
- **c.** The contractor agrees that it has obtained or will obtain identical certification from proposed subcontractors or material suppliers prior to award of subcontracts or consummation of material supply agreements of \$10,000 or more and that it will retain such certifications in its files.

IV. PAYMENT OF PREDETERMINED MINIMUM WAGE

(Applicable to all Federal-aid construction contracts exceeding \$2,000 and to all related subcontracts, except for projects located

on roadways classified as local roads or rural minor collectors, which are exempt.)

1. General:

- a. All mechanics and laborers employed or working upon the site of the work will be paid unconditionally and not less often than once a week and without subsequent deduction or rebate on any account [except such payroll deductions as are permitted by regulations (29 CFR 3) issued by the Secretary of Labor under the Copeland Act (40 U.S.C. 276c)] the full amounts of wages and bona fide fringe benefits (or cash equivalents thereof) due at time of payment. The payment shall be computed at wage rates not less than those contained in the wage determination of the Secretary of Labor (hereinafter "the wage determination") which is attached hereto and made a part hereof, regardless of any contractual relationship which may be alleged to exist between the contractor or its subcontractors and such laborers and mechanics. The wage determination (including any additional classifications and wage rates conformed under paragraph 2 of this Section IV and the DOL poster (WH-1321) or Form FHWA-1495) shall be posted at all times by the contractor and its subcontractors at the site of the work in a prominent and accessible place where it can be easily seen by the workers. For the purpose of this Section, contributions made or costs reasonably anticipated for bona fide fringe benefits under Section 1(b)(2) of the Davis-Bacon Act (40 U.S.C. 276a) on behalf of laborers or mechanics are considered wages paid to such laborers or mechanics, subject to the provisions of Section IV, paragraph 3b, hereof. Also, for the purpose of this Section, regular contributions made or costs incurred for more than a weekly period (but not less often than quarterly) under plans, funds, or programs, which cover the particular weekly period, are deemed to be constructively made or incurred during such weekly period. Such laborers and mechanics shall be paid the appropriate wage rate and fringe benefits on the wage determination for the classification of work actually performed, without regard to skill, except as provided in paragraphs 4 and 5 of this Section IV.
- **b.** Laborers or mechanics performing work in more than one classification may be compensated at the rate specified for each classification for the time actually worked therein, provided, that the employer's payroll records accurately set forth the time spent in each classification in which work is performed.
- **c.** All rulings and interpretations of the Davis-Bacon Act and related acts contained in 29 CFR 1, 3, and 5 are herein incorporated by reference in this contract.

2. Classification:

- **a.** The SHA contracting officer shall require that any class of laborers or mechanics employed under the contract, which is not listed in the wage determination, shall be classified in conformance with the wage determination.
- **b.** The contracting officer shall approve an additional classification, wage rate and fringe benefits only when the following criteria have been met:
- (1) the work to be performed by the additional classification requested is not performed by a classification in the wage determination;
- (2) the additional classification is utilized in the area by the construction industry;
- (3) the proposed wage rate, including any bona fide fringe benefits, bears a reasonable relationship to the wage rates contained in the wage determination; and
- **(4)** with respect to helpers, when such a classification prevails in the area in which the work is performed.
- **c.** If the contractor or subcontractors, as appropriate, the laborers and mechanics (if known) to be employed in the additional classification or their representatives, and the

contracting officer agree on the classification and wage rate (including the amount designated for fringe benefits where appropriate), a report of the action taken shall be sent by the contracting officer to the DOL, Administrator of the Wage and Hour Division, Employment Standards Administration, Washington, D.C. 20210. The Wage and Hour Administrator, or an authorized representative, will approve, modify, or disapprove every additional classification action within 30 days of receipt and so advise the contracting officer or will notify the contracting officer within the 30-day period that additional time is necessary.

- d. In the event the contractor or subcontractors, as appropriate, the laborers or mechanics to be employed in the additional classification or their representatives, and the contracting officer do not agree on the proposed classification and wage rate (including the amount designated for fringe benefits, where appropriate), the contracting officer shall refer the question, including the views of all interested parties and the recommendation of the contracting officer, to the Wage and Hour Administrator for determination. Said Administrator, or an authorized representative, will issue a determination within 30 days of receipt and so advised the contracting officer or will notify the contracting officer within the 30-day period that additional time is necessary.
- e. The wage rate (including fringe benefits where appropriate) determined pursuant to paragraph 2c or 2d of this Section IV shall be paid to all workers performing work in the additional classification from the first day on which work is performed in the classification.

3. Payment of Fringe Benefits:

 $\mbox{\bf a.}$ Whenever the minimum wage rate prescribed in the contract for a

class of laborers or mechanics includes a fringe benefit which is not

- expressed as an hourly rate, the contractor or subcontractors, as appropriate, shall either pay the benefit as stated in the wage determination or shall pay another bona fide fringe benefit or an hourly case equivalent thereof.
- b. If the contractor or subcontractor, as appropriate, does not make payments to a trustee or other third person, he/she may consider as a part of the wages of any laborer or mechanic the amount of any cost reasonably anticipated in providing bona fide fringe benefits under a plan or program, provided that the Secretary of Labor has found, upon the written request of the contractor, that the applicable standards of the Davis-Bacon Act have been met. The Secretary of Labor may require the contractor to set aside in a separate account assets for the meeting of obligations under the plan or program.

4. Apprentices and Trainees (Programs of the U.S. DOL) and Helpers:

a. Apprentices:

- (1) Apprentices will be permitted to work at less than the predetermined rate for the work they performed when they are employed pursuant to and individually registered in a bona fide apprenticeship program registered with the DOL, Employment and Training Administration, Bureau of Apprenticeship and Training, or with a State apprenticeship agency recognized by the Bureau, or if a person is employed in his/her first 90 days of probationary employment as an apprentice in such an apprenticeship program, who is not individually registered in the program, but who has been certified by the Bureau of Apprenticeship and Training or a State apprenticeship agency (where appropriate) to be eligible for probationary employment as an apprentice.
- (2) The allowable ratio of apprentices to journeyman-level employees on the job site in any craft classification shall not be greater than the ratio permitted to the contractor as to the entire work force under the registered program. Any

employee listed on a payroll at an apprentice wage rate, who is not registered or otherwise employed as stated above, shall be paid not less than the applicable wage rate listed in the wage determination for the classification of work actually performed. In addition, any apprentice performing work on the job site in excess of the ratio permitted under the registered program shall be paid not less than the applicable wage rate on the wage determination for the work actually performed. Where a contractor or subcontractor is performing construction on a project in a locality other than that in which its program is registered, the ratios and wage rates (expressed in percentages of the journeyman-level hourly rate) specified in the contractor's or subcontractor's registered program shall be observed.

(3) Every apprentice must be paid at not less than the rate specified in the registered program for the apprentice's level of progress, expressed as a percentage of the journeyman-level hourly rate specified in the applicable wage determination. Apprentices shall be paid fringe benefits in accordance with the provisions of the apprenticeship program. If the apprenticeship program does not specify fringe benefits, apprentices must be

the full amount of fringe benefits listed on the wage determination

for the applicable classification. If the Administrator for the Wage

and Hour Division determines that a different practice prevails for

the applicable apprentice classification, fringes shall be paid in accordance with that determination.

- (4) In the event the Bureau of Apprenticeship and Training, or a State apprenticeship agency recognized by the Bureau, withdraws approval of an apprenticeship program, the contractor or subcontractor will no longer be permitted to utilize apprentices at less than the applicable predetermined rate for the comparable work performed by regular employees until an acceptable program is approved.
- **b**. Trainees:

paid

- (1) Except as provided in 29 CFR 5.16, trainees will not be permitted to work at less than the predetermined rate for the work performed unless they are employed pursuant to and individually registered in a program which has received prior approval, evidenced by formal certification by the DOL, Employment and Training Administration.
- (2) The ratio of trainees to journeyman-level employees on the job site shall not be greater than permitted under the plan approved by the Employment and Training Administration. Any employee listed on the payroll at a trainee rate who is not registered and participating in a training plan approved by the Employment and Training Administration shall be paid not less than the applicable wage rate on the wage determination for the classification of work actually performed. In addition, any trainee performing work on the job site in excess of the ratio permitted under the registered program shall be paid not less than the applicable wage rate on the wage determination for the work actually performed.
- (3) Every trainee must be paid at not less than the rate specified in the approved program for his/her level of progress, expressed as a percentage of the journeyman-level hourly rate specified in the applicable wage determination. Trainees shall be paid fringe benefits in accordance with the provisions of the trainee program. If the trainee program does not mention fringe benefits, trainees shall be paid the full amount of fringe benefits listed on the wage determination unless the Administrator of the Wage and Hour Division determines that there is an apprenticeship program associated with the corresponding journeyman-level wage rate on the wage determination which provides for less than full fringe benefits for apprentices, in which cases such trainees shall receive the same fringe benefits as apprentices.
 - (4) In the event the Employment and Training Administration

withdraws approval of a training program, the contractor or subcontractor will no longer be permitted to utilize trainees at less than the applicable predetermined rate for the work performed until an acceptable program is approved.

c. Helpers:

Helpers will be permitted to work on a project if the helper classification is specified and defined on the applicable wage determination or is approved pursuant to the conformance procedure set forth in Section IV. 2. Any worker listed on a payroll at a helper wage rate, who is not a helper under a approved definition, shall be paid not less than the applicable wage rate on the wage determination for the classification of work actually performed.

5. Apprentices and Trainees (Programs of the U.S. DOT):

Apprentices and trainees working under apprenticeship and skill training programs which have been certified by the Secretary of Transportation as promoting EEO in connection with Federal-aid highway construction programs are not subject to the requirements of paragraph 4 of this Section IV. The straight time hourly wage rates for apprentices and trainees under such programs will be established by the particular programs. The ratio of apprentices and trainees to journeymen shall not be greater than permitted by the terms of the particular program.

6. Withholding:

The SHA shall upon its own action or upon written request of an authorized representative of the DOL withhold, or cause to be withheld, from the contractor or subcontractor under this contract or any other Federal contract with the same prime contractor or any other Federally-assisted contract subject to Davis-Bacon prevailing wage requirements which is held by the same prime contractor, as much of the accrued payments or advances as may be considered necessary to pay laborers and mechanics, including apprentices, trainee's and helpers, employed by the contractor or any subcontractor the full amount of wages required by the contract. In the event of failure to pay any laborer or mechanic, including any apprentice, trainee, or helper, employed or working on the site of the work, all or part of the wages required by the contract, the SHA contracting officer may, after written notice to the contractor, take such action as may be necessary to cause the suspension of any further payment, advance, or guarantee of funds until such violations have ceased.

7. Overtime Requirements:

No contractor or subcontractor contracting for any part of the contract work which may require or involve the employment of laborers, mechanics, watchmen, or guards (including apprentices, trainees, and helpers described in paragraphs 4 and 5 above) shall require or permit any laborer, mechanic, watchman, or guard in any workweek in which he/she is employed on such work, to work in excess of 40 hours in such workweek unless such laborer, mechanic, watchman, or guard receives compensation at a rate not less than one-and-one-half times his/her basic rate of pay for all hours worked in excess of 40 hours in such workweek.

8. Violation:

Liability for Unpaid Wages; Liquidated Damages: In the event of any violation of the clause set forth in paragraph 7 above, the contractor and any subcontractor responsible thereof shall be liable to the affected employee for his/her unpaid wages. In addition, such contractor and subcontractor shall be liable to the United States (in the case of work done under contract for the District of Columbia or a territory, to such District or to such territory) for liquidated damages. Such liquidated damages shall be computed with respect to each individual laborer, mechanic, watchman, or guard employed in violation of the clause set forth in paragraph 7, in the sum of \$10 for each calendar day on which such employee was required or

permitted to work in excess of the standard work week of 40 hours without payment of the overtime wages required by the clause set forth in paragraph 7.

9. Withholding for Unpaid Wages and Liquidated Damages:

The SHA shall; upon its own action or upon written request of any authorized representative of the DOL withhold, or cause to be withheld, from any monies payable on account of work performed by the contractor or subcontractor under any such contract or any other Federal contract with the same prime contractor, or any other Federally-assisted contract subject to the Contract Work Hours and Safety Standards Act, which is held by the same prime contractor, such sums as may be determined to be necessary to satisfy any liabilities of such contractor or subcontractor for unpaid wages and liquidated damages as provided in the clause set forth in paragraph 8 above.

V. STATEMENTS AND PAYROLLS

(Applicable to all Federal-aid construction contracts exceeding \$2,000 and to all related subcontracts, except for projects located on roadways classified as local roads or rural collectors, which are exempt.)

1. Compliance with Copeland Regulations (29 CFR 3):

The contractor shall comply with the Copeland Regulations of the Secretary of Labor which are herein incorporated by reference.

2. Payrolls and Payroll Records:

- a. Payrolls and basic records relating thereto shall be maintained by the contractor and each subcontractor during the course of the work and preserved for a period of 3 years from the date of completion of the contract for all laborers, mechanics, apprentices, trainees, watchmen, helpers, and guards working at the site of the work.
- b. The payroll records shall contain the name, social security number, and address of each such employee; his or her correct classification; hourly rates of wages paid (including rates of contributions or costs anticipated for bona fide fringe benefits or cash equivalent thereof the types described in Section 1(b)(2)(B) of the Davis Bacon Act); daily and weekly number of hours worked; deductions made; and actual wages paid. In addition, for Appalachian contracts, the payroll records shall contain a notation indicating whether the employee does, or does not, normally reside in the labor area as defined in Attachment A, paragraph 1. Whenever the Secretary of Labor, pursuant to Section IV, paragraph 3b, has found that the wages of any laborer or mechanic include the amount of any costs reasonably anticipated in providing benefits under a plan or program described in Section 1(b)(2)(B) of the Davis Bacon Act, the contractor and each subcontractor shall maintain records which show that the commitment to provide such benefits is enforceable, that the plan or program is financially responsible, that the plan or program has been communicated in writing to the laborers or mechanics affected, and show the cost anticipated or the actual cost incurred in providing benefits. Contractors or subcontractors employing apprentices or trainees under approved programs shall maintain written evidence of the registration of apprentices and trainees, and ratios and wage rates prescribed in the applicable programs.
- c. Each contractor and subcontractor shall furnish, each week in which any contract work is performed, to the SHA resident engineer a payroll of wages paid each of its employees (including apprentices trainees, and helpers, described in Section IV, paragraphs 4 and 5, and watchmen and guards engaged on work during the preceding weekly payroll period). The payroll submitted shall set out accurately and completely

all of the information required to be maintained under paragraph 2b of this Section V. This information may be submitted in any form desired. Optional Form WH-347 is available for this purpose and may be purchased from the Superintendent of Documents (Federal stock number 029-005-0014-1), U.S. Government Printing Office, Washington, D.C. 20402. The prime contractor is responsible for submitting payroll copies of all subcontractors.

- d. Each payroll submitted shall be accompanied by a "Statement of Compliance," signed by the Contractor or subcontractor or his/her agent who pays or supervises the payment of the persons employed under the contract and shall certify the following:
- (1) that the payroll for the payroll period contains the information required to be maintained under paragraph 2b of this Section V and that such information is correct and complete;
- (2) that such laborer or mechanic (including each helper, apprentice, and trainee) employed on the contract during the payroll period has been paid the full weekly wages earned, without rebate, either directly or indirectly, and that no deductions have been made either directly or indirectly from the full wages earned, other than permissible deductions as set forth in the Regulations, 29 CFR 3;
- (3) that each laborer or mechanic has been paid not less that the applicable wage rate and fringe benefits or cash equivalent for
- the classification of worked performed, as specified in the applicable
- wage determination incorporated into the contract.
- **e**. The weekly submission of a properly executed certification set forth on the reverse side of Optional Form WH-347 shall satisfy the requirement for submission of the "Statement of Compliance" required by paragraph 2d of this Section V.
- f. The falsification of any of the above certifications may subject the contractor to civil or criminal prosecution under 18 U/S. C. 1001 and 31 U.S.C. 231.
- g. The contractor or subcontractor shall make the records required under paragraph 2b of this Section V available for inspection, copying, or transcription by authorized representatives of the SHA, the FHWA, or the DOL, and shall permit such representatives to interview employees during working hours on the job. If the contractor or subcontractor fails to submit the required records or to make them available, the SHA, the FHWA, the DOL, or all may, after written notice to the contractor, sponsor, applicant, or owner, take such actions as may be necessary to cause the suspension of any further payment, advance, or guarantee of funds. Furthermore, failure to submit the required records upon request or to make such records available may be grounds for debarment action pursuant to 29 CFR 5.12.

VI. RECORD OF MATERIALS, SUPPLIES, AND LABOR

- 1. On all federal-aid contracts on the national highway system, except those which provide solely for the installation of protective devices at railroad grade crossings, those which are constructed on a force account or direct labor basis, highway beautification contracts, and contracts for which the total final construction cost for roadway and bridge is less than \$1,000,000 (23 CFR 635) the contractor shall:
 - a. Become familiar with the list of specific materials and supplies contained in Form FHWA-47, "Statement of Materials and Labor Used by Contractor of Highway Construction Involving Federal Funds," prior to the commencement of work under this contract.
 - b. Maintain a record of the total cost of all materials and supplies purchased for and incorporated in the work, and also of the quantities of those specific materials and supplies listed on Form FHWA-47, and in the units shown on Form FHWA-47.
 - c. Furnish, upon the completion of the contract, to the SHA resident engineer on /Form FHWA-47 together with the data

- required in paragraph 1b relative to materials and supplies, a final labor summary of all contract work indicating the total hours worked and the total amount earned.
- **2**. At the prime contractor's option, either a single report covering all contract work or separate reports for the contractor and for each subcontract shall be submitted.

VII. SUBLETTING OR ASSIGNING THE CONTRACT

- 1. The contractor shall perform with its own organization contract work amounting to not less than 30 percent (or a greater percentage if specified elsewhere in the contract) of the total original contract price, excluding any specialty items designated by the State. Specialty items may be performed by subcontract and the amount of any such specialty items performed may be deducted from the total original contract price before computing the amount of work required to be performed by the contractors' own organization (23 CFR 635).
 - a. "Its own organization" shall be construed to include only workers employed and paid directly by the prime contractor and equipment owned or rented by the prime contractor, with or without operators. Such term does not include employees or equipment of a subcontractor, assignee, or agent of the prime contractor.
 - b. "Specialty Items" shall be construed to be limited to work that requires highly specialized knowledge, abilities, or equipment not ordinarily available in the type of contracting organizations qualified and expected to bid on the contract as a whole and in general are to be limited to minor components of the overall contract.
- 2. The contract amount upon which the requirements set forth in paragraph 1 of Section VII is computed includes the cost of material and manufactured products which are to be purchased or produced by the contractor under the contract provisions.
- 3. The contractor shall furnish (a) a competent superintendent or supervisor who is employed by the firm, has full authority to direct performance of the work in accordance with the contract requirements, and is in charge of all construction operations (regardless of who performs the work) and (b) such other of its own organizational resources (supervision, management, and engineering services) as the SHA contracting officer determines is necessary to assure the performance of the contract.
- 4. No portion of the contract shall be sublet, assigned or otherwise disposed of except with the written consent of the SHA contracting officer, or authorized representative, and such consent when given shall not be construed to relieve the contractor of any responsibility for the fulfillment of the contract. Written consent will be given only after the SHA has assured that each subcontract is evidenced in writing and that it contains all pertinent provisions and requirements of the prime contract.

VIII. SAFETY: ACCIDENT PREVENTION

- 1. In the performance of this contract the contractor shall comply with all applicable Federal, State, and local laws governing safety, health, and sanitation (23 CFR 635). The contractor shall provide all safeguards, safety devices and protective equipment and take any other needed actions as it determines, or as the SHA contracting officer may determine, to be reasonably necessary to protect the life and health of employees on the job and the safety of the public and to protect property in connection with the performance of the work covered by the contract.
- 2. It is a condition of this contract, and shall be made a condition of each subcontract, which the contractor enters into pursuant to this contract, that the contractor and any subcontractor shall not permit any employee, in performance of the contract, to work in

surroundings or under conditions which are unsanitary, hazardous or dangerous to his/her health or safety, as determined under construction safety and health standards (29 CFR 1926) promulgated by the Secretary of Labor, in accordance with Section 107 of the Contract Work Hours and Safety Standards Act (40 U.S. C. 333).

3. Pursuant to 29 CFR 1926.3, it is a condition of this contract that the Secretary of Labor or authorized representative thereof, shall have right of entry to any site of contract performance to inspect or investigate the matter of compliance with the construction safety and health standards and to carry out the duties of the Secretary under Section 107 of the Contract Work Hours and Safety Standards Act (40 U.S.C. 333).

IX. FALSE STATEMENTS CONCERNING HIGHWAY PROJECTS

In order to assure high quality and durable construction in conformity with approved plans and specifications and a high degree of reliability on statements and representations made by engineers, contractors, suppliers, and workers on Federal-aid highway projects, it is essential that all persons concerned with the project perform their functions as carefully, thoroughly, and honestly as possible. Willful falsification, distortion, or misrepresentation with respect to any facts related to the project is a violation of Federal law. To prevent any misunderstanding regarding the seriousness of these and similar acts, the following notice shall be posted on each Federal-aid highway project (23 CFR 635) in one or more places where it is readily available to all persons concerned with the project:

NOTICE TO ALL PERSONNEL ENGAGED ON FEDERAL-AID HIGHWAY PROJECTS

18 U.S.C. 1020 reads as follows:

"Whoever, being an officer, agent or employee of the United States, or of any State or Territory, or whoever, whether a person, association, firm, or corporation, knowingly makes any false statement, false representation, or false report as to the character, quality, quantity, or cost of the material used or to be used, or the quantity or quality of the work performed or to be performed, or the cost thereof in connection with the submission of plans, maps, specifications, contracts, or costs of construction on any highway or related project submitted for approval to the Secretary of Transportation; or

Whoever knowingly makes any false statement, false representation, false report or false claim with respect to the character, quality, quantity, or cost of any work performed or to be performed, or materials furnished or to be furnished, in connection with the construction of any highway or related project approved by the Secretary of Transportation; or

Whoever knowingly makes any false statement or false representation as to material fact in any statement, certificate, or report submitted pursuant to provisions of the Federal-aid Roads Act approved July 1, 1916, (39 Stat. 355), as amended and supplemented;

Shall be fined not more than \$10,000 or imprisoned not more than 5 years or both."

X. IMPLEMENTATION OF CLEAN AIR ACT AND FEDERAL WATER POLLUTION CONTROL ACT

(Applicable to all Federal-aid construction contracts and to all related subcontracts of \$100,000 or more).

By submission of this bid or the execution of this contract, or

subcontract, as appropriate, the bidder, Federal-aid construction contractor, or subcontractor, as appropriate, will be deemed to have stipulated as follows:

- 1. That any facility that is or will be utilized in the performance of this contract, unless such contract is exempt under the Clean Air Act, as amended (42 U.S.C. 1857 et seq., as amended by Pub.L. 91-604), and under the Federal Water Pollution Control Act, as amended (33 U.S.C. 1251 et seq., as amended by Pub.L. 92-500), Executive Order 11738, and regulations in implementation thereof (40 CFR 15) is not listed, on the date of contract award, on the U.S. Environmental Protection Agency (EPA) List of Violating Facilities pursuant to 40 CFR 15.20.
- 2. That the firm agrees to comply and remain in compliance with all the requirements of Section 114 of the Clean Air Act and Section 308 of the Federal Water Pollution Control Act and all regulations and guidelines listed thereunder.
- **3.** That the firm shall promptly notify the SHA of the receipt of any communication from the Director, Office of Federal Activities, EPA indicating that a facility that is or will be utilized for the contract is under consideration to be listed on the EPA List of Violating Facilities.
- **4.** That the firm agrees to include or cause to be included the requirements of paragraph 1 through 4 of this Section X in every nonexempt subcontract, and further agrees to take such action as the government may direct as a means of enforcing such requirements.

XI. CERTIFICATION REGARDING DEBARMENT, SUSPENSION, INELIGIBILITY AND VOLUNTARY EXCLUSION

1. Instructions for Certification - Primary Covered Transactions:

a. By signing and submitting this proposal, the prospective

(Applicable to all Federal-aid contracts - 49 CFR 29)

primary participant is providing the certification set out below.

b. The inability of a person to provide the certification set out below will not necessarily result in denial of participation in this covered transaction. The prospective participant shall submit an an explanation of why it cannot provide the certification set out below. The certification or explanation will be considered in connection with the department or agency's determination whether to enter into this transaction. However, failure of the prospective primary participant to furnish a certification or an

explanation shall disqualify such a person from participation in

this transaction.

- **c.** The certification in this clause is a material representation of fact upon which reliance was placed when the department or agency determined to enter into this transaction. If it is later determined that the prospective primary participant knowingly rendered an erroneous certification, in addition to other remedies available to the Federal Government, the department or agency may terminate this transaction for cause of default
- d. The prospective primary participant shall provide immediate written notice to the department or agency to whom this proposal is

submitted if any time the prospective primary participant learns that

its certification was erroneous when submitted or has become erroneous by reason of changed circumstances.

e. The terms "covered transaction," "debarred," "suspended," "ineligible,""lower tier covered transaction," "participant," "person," "primary covered transaction," "principal," "proposal," and "voluntarily excluded," as used in this clause, have the meanings set out in the Definitions and Coverage sections of rules implementing Executive Order 12549. You may contact the department or agency to which this proposal

is submitted for assistance in obtaining a copy of those regulations.

- f. The prospective primary participant agrees by submitting this proposal that, should the proposed covered transaction be entered into, it shall not knowingly enter into any lower tier covered transaction with a person who is debarred, suspended, declared ineligible, or voluntarily excluded from participation in this covered transaction, unless authorized by the department or agency entering into this transaction.
- g. The prospective primary participant further agrees by submitting this proposal that it will include the clause titled "Certification Regarding Debarment, Suspension, Ineligibility and Voluntary Exclusion-Lower Tier Covered Transaction," provided by the department or agency entering into this covered transaction, without modification in all lower tier covered transactions

h. A participant in a covered transaction may rely upon a certification of a prospective participant in a lower tier covered transaction that is not debarred, suspended, ineligible, or voluntarily excluded from the covered transaction, unless it knows that the certification is erroneous. A participant may

and in all solicitations for lower tier covered transactions.

decide the method and frequency by which it determines the eligibility of its principals. Each participant may, but is not required to, check the nonprocurement portion of the "Lists of Parties Excluded from Federal Procurement or Nonprocurement Programs" (Nonprocurement List) which is compiled by the General Services Administration.

i. Nothing contained in the foregoing shall be construed to require establishment of a system of records in order to render in good faith the certification required by this clause. The knowledge and information of participant is not required to exceed that which is normally possessed by a prudent person in the ordinary course of business dealings.

j. Except for transactions authorized under paragraph f of these instructions, if a participant in a covered transaction knowingly enters into a lower tier covered transaction with a person who is suspended, debarred, ineligible, or voluntarily excluded from participation in this transaction, in addition to other remedies available to the Federal Government, the department or agency may terminate this transaction for cause or default.

Certification Regarding Debarment, Suspension, Ineligibility and Voluntary Exclusion-Primary Covered Transactions

- 1. The prospective primary participant certifies to the best of its knowledge and belief, that it and its principals:
 - **a.** Are not presently debarred, suspended, proposed for debarment, declared ineligible, or voluntarily excluded from covered transactions by any Federal department or agency;
 - b. Have not within a 3-year period preceding this proposal been convicted of or had a civil judgment rendered against them for commission of fraud or a criminal offense in connection with obtaining, attempting to obtain, or performing a public (Federal, State or local) transaction or contract under a public transaction; violation of Federal or State antitrust statutes or commission of embezzlement, theft, forgery, bribery, falsification or destruction of records, making false statements, or receiving stolen property;
 - c. Are not presently indicted for or otherwise criminally or civilly charged by a governmental entity (Federal, State or local) with commission of any of the offenses enumerated in paragraph 1b of this certification; and
 - d. Have not within a 3-year period preceding this application/proposal had one or more public transactions (Federal, State or local) terminated for cause or default.
- 2. Where the prospective primary participant is unable to certify

to any of the statements in this certification, such prospective participant shall attach an explanation to this proposal.

* * * * * *

2. Instructions for Certification - Lower Tier Covered Transactions:

(Applicable to all subcontracts, purchase orders and other lower tier transactions of \$25,000 or more - 49 CFR 29)

- **a.** By signing and submitting this proposal, the prospective lower tier is providing the certification set out below.
- **b.** The certification in this clause is a material representation of fact upon which reliance was placed when this transaction was entered into. If it is later determined that the prospective lower tier participant knowingly rendered an erroneous certification, in addition to other remedies available to the Federal Government, the department, or agency with which this transaction originated may pursue available remedies, including suspension and/or debarment.
- **c.** The prospective lower tier participant shall provide immediate written notice to the person to which this proposal is submitted if at any time the prospective lower tier participant learns that its certification was erroneous by reason of changed circumstances.
- d. The terms "covered transaction," "debarred,"
 "suspended," "ineligible," "primary covered transaction,"
 "participant," "person," "principal," "proposal," and
 "voluntarily excluded," as used in this clause, have the
 meanings set out in the Definitions and Coverage sections of
 rules implementing Executive Order 12549. You may contact
 the person to which this proposal is submitted for assistance in
 obtaining a copy of those regulations.
- **e.** The prospective lower tie participant agrees by submitting this proposal that, should the proposed covered transaction be entered into, it shall not knowingly enter into any lower tier covered transaction with a person who is debarred, suspended, declared ineligible, or voluntarily excluded from participation in this covered transaction, unless authorized by the department or agency with which this transaction originated.
- f. The prospective lower tier participant further agrees by submitting this proposal that it will include this clause titled "Certification Regarding Debarment, Suspension, Ineligibility and Voluntary Exclusion-Lower Tier Covered Transaction," without modification, in all lower tier covered transactions and in all solicitations for lower tier covered transactions.
- **g.** A participant in a covered transaction may rely upon a certification of a prospective participant in a lower tier covered transaction that is not debarred, suspended, ineligible, or voluntarily excluded from the covered transaction, unless it knows that the certification is erroneous. A participant may decide the method and frequency by which it determines the eligibility of its principals. Each participant may, but is not required to, check the Nonprocurement List.
- h. Nothing contained in the foregoing shall be construed to require establishment of a system of records in order to render in good faith the certification required by this clause. The knowledge and information of participant is not required to exceed that which is normally possessed by a prudent person in the ordinary course of business dealing.
- i. Except for transactions authorized under paragraph e of these instructions, if a participant in a covered transaction knowingly enters into a lower tier covered transaction with a person who is suspended, debarred, ineligible, or voluntarily excluded from participation in this transaction, in addition to other remedies available to the Federal Government, the department or agency with which this transaction originated may pursue available remedies, including suspension and/or debarment.

Certification Regarding Debarment, Suspension, Ineligibility And Voluntary Exclusion-Lower Tier Covered Transactions:

- 1. The prospective lower tier participant certifies, by submission of this proposal, that neither it nor its principals is presently debarred, suspended, proposed for debarment, declared ineligible, or voluntarily excluded from participation in this transaction by any Federal department or agency.
- 2. Where the prospective lower tier participant is unable to certify to any of the statements in this certification, such prospective participant shall attach an explanation to this proposal.

* * * * * *

XII. CERTIFICATION REGARDING USE OF CONTRACT FUNDS FOR LOBBYING

(Applicable to all Federal-aid construction contracts and to all related subcontracts which exceed \$100,000 - 49 CFR 20)

- 1. The prospective participant certifies, by signing and submitting this bid or proposal, to the best of his or her knowledge and belief, that:
 - a. No Federal appropriated funds have been paid or will be paid, by or on behalf of the undersigned, to any person for influencing or attempting to influence an officer or employee of any Federal agency, a Member of Congress, an officer or employee of Congress, or an employee of a Member of Congress in connection with the awarding of any Federal contract, the making of any Federal grant, the making of any Federal loan, the entering into of any cooperative agreement, and the extension, continuation, renewal, amendment, or modification of any Federal contract, grant, loan, or cooperative agreement.
 - b. If any funds other than Federal appropriated funds have been paid or will be paid to any person for influencing or attempting to influence an officer or employee of any Federal agency, a Member of Congress, an officer or employee of Congress, or an employee of a Member of Congress in connection with this Federal contract, grant, loan, or cooperative agreement, the undersigned shall complete and submit Standard Form-LLL, "Disclosure Form to Report Lobbying," in accordance with its instructions.
- 2. This certification is a material representation of fact upon which reliance was placed when this transaction was made or entered into. Submission of this certification is a prerequisite for making or entering into this transaction imposed by 31 U.S.C. 1352. Any person who fails to file the required certification shall be subject to a civil penalty of not less than \$10,000 and not more than \$100,000 for each such failure.
- **3.** The prospective participant also agrees by submitting his or her bid or proposal that he or she shall require that the language of this certification be included in all lower tier subcontracts, which exceed \$100,000 and that all such recipients shall certify and disclose accordingly.

MINIMUM WAGES FOR FEDERAL AND FEDERALLY ASSISTED CONSTRUCTION CONTRACTS

This project is funded, in part, with Federal-aid funds and, as such, is subject to the provisions of the Davis-Bacon Act of March 3, 1931, as amended (46 Sta. 1494, as amended, 40 U.S.C. 276a) and of other Federal statutes referred to in a 29 CFR Part 1, Appendix A, as well as such additional statutes as may from time to time be enacted containing provisions for the payment of wages determined to be prevailing by the Secretary of Labor in accordance with the Davis-Bacon Act and pursuant to the provisions of 29 CFR Part 1. The prevailing rates and fringe benefits shown in the General Wage Determination Decisions issued by the U.S. Department of Labor shall, in accordance with the provisions of the foregoing statutes, constitute the minimum wages payable on Federal and federally assisted construction projects to laborers and mechanics of the specified classes engaged on contract work of the character and in the localities described therein.

General Wage Determination Decisions, modifications and supersedes decisions thereto are to be used in accordance with the provisions of 29 CFR Parts 1 and 5. Accordingly, the applicable decision, together with any modifications issued, must be made a part of every contract for performance of the described work within the geographic area indicated as required by an applicable DBRA Federal prevailing wage law and 29 CFR Part 5. The wage rates and fringe benefits contained in the General Wage Determination Decision shall be the minimum paid by contractors and subcontractors to laborers and mechanics.

NOTICE

The most current **General Wage Determination Decisions** (wage rates) are available on the IDOT web site. They are located on the Letting and Bidding page at http://www.dot.state.il.us/desenv/delett.html.

In addition, ten (10) days prior to the letting, the applicable Federal wage rates will be e-mailed to subscribers. It is recommended that all contractors subscribe to the Federal Wage Rates List or the Contractor's Packet through IDOT's subscription service.

PLEASE NOTE: if you have already subscribed to the Contractor's Packet you will automatically receive the Federal Wage Rates.

The instructions for subscribing are at http://www.dot.state.il.us/desenv/subsc.html.

If you have any questions concerning the wage rates, please contact IDOT's Chief Contract Official at 217-782-7806.