INDICATES LIMITS OF SEEDING & MULCHING

SEEDING & MULCHING

GENERAL NOTES

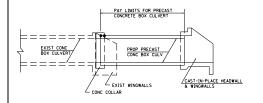
IN GENERAL, ALL EARTH SURFACES DISTURBED DURING CON-STRUCTION OPERATIONS SHALL BE SEEDED AND MULCHED UPON COMPLETION OF ALL GRADING OPERATIONS.

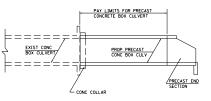
FERTILIZER NUTRIENTS AND LIMESTONE SHALL BE APPLIED TO ALL SEEDED AREAS.

THE RATES OF APPLICATION OF FERTILIZER, MULCH AND LIMESTONE SHALL BE AS SPECIFIED IN THE SPECIAL PROVISIONS.

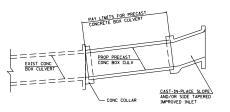
SECTIONS 250 AND 251 OF THE STANDARD SPECIFICATIONS SHALL GOVERN THIS WORK EXCEPT AS SPECIFIED HEREIN OR AS NOTED IN THE SPECIAL PROVISIONS.

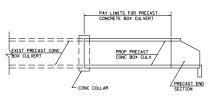
PAYMENT LIMITS FOR PRECAST CONCRETE BOX CULVERTS













CULVERT EXTENSIONS

NEW CULVERTS

NOTES:

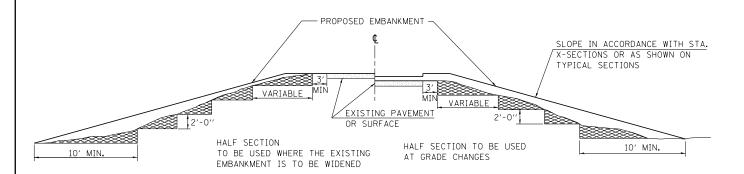
THEM PRECAST CONCRETE BOX CULVERTS ARE SPECIFIED ON THE PLANS, THEY MILL BE MEASURED BY THE FOOT. THE OVERALL LENGTH SHALL BE MEASURED OUT-TO-OUT OF THE PRECAST SECREMISTS ALONG THE CENTERILS OF THE CULVERT. THE BOX CULVERT FOOD SECTIONS MILL BE MEASURED AS EACH. CAST-IN-PLACE COLLARS WILL NOT BE PAID FOR SEPERATELY, BUT SHALL BE INCLUDED IN THE COST OF THE PRECAST CONCRETE BOX CULVERT, SEE ARTICLE 540.08 OF THE STANDARD SPECIFICATIONS ADOPTED JANUARY 1, 2002.

THE TERM "BOX CULVERT END SECTION" AS USED HEREIN SHALL BE DEFINED AS EITHER PRECAST END SECTIONS OR CAST-IN-PLACE HEADWALLS AND WINGWALLS CONSTRUCTED AS SHOWN IN THE PLANS,

THROUGHOUT THESE PLANS, QUANTITIES SHOWN FOR CLASS SI CONCRETE AND REBARS TO BE USED IN COLLARS, HEADMALLS, WINGWALLS OR IMPROVED INLETS FOR PRECAST CONCRETE BOX CLLAVERS ARE PROVIDED FOR INFORMATION AND BIDDING ONLY, AND SHALL NOT BE PAID FOR SEPERATELY.



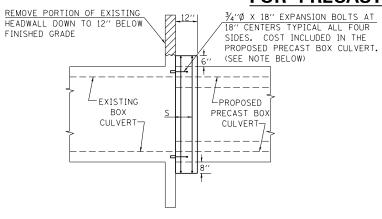
TYPICAL CROSS SECTION SHOWING STEP CONSTRUCTION ON EXISTING FILL

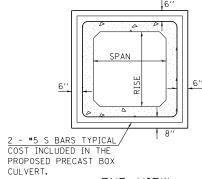


MATERIAL TO BE REMOVED AND REPLACED IN THE EMBANKMENT IN ACCORDANCE WITH ART. 205.04 OF THE STANDARD SPECIFICATION. COST TO BE INCLUDED IN THE VARIOUS ITEMS OF EXCAVATION AND NO ADDITIONAL COMPENSATION WILL BE ALLOWED BECAUSE OF THIS WORK.

REDRAWN 2-15-89
REVISED 8-15-94
CHECKED 6-3-99
RESIZED 5-7-08

FOR PRECAST BOX CULVERT





SIDE VIEW

END VIEW

THE CONCRETE COLLAR SHALL BE CONSIDERED INCLUDED IN PRECAST CONCRETE BOX CULVERT, WHICH PRICE SHALL INCLUDE THE REMOVAL OF SUCH PORTIONS OF THE EXISTING HEADWALLS AS MAY BE REQUIRED. CLASS SI CONCRETE SHALL BE USED THROUGHOUT.

NOTE:

ANCHOR BOLTS, MEETING THE REQUIREMENTS OF ARTICLE 1006.09 OF THE STANDARD SPECIFICATIONS, SHALL EXTEND A MINIMUM OF 9 INCHES INTO THE NEW CONCRETE. EXPANSION SHIELDS SHALL PROVIDE A MINIMUM CERTIFIED PROOF LOAD OF 4080 POLINDS.

SCALE:

TABULATION

OR INCORMATION PURPOSES

| (FOR INFORMATION | PURPOSES ONLY) |
|------------------|----------------------------------|
| SPAN X RISE | CLASS SI CONC. CU. YD. (EST.) |
| 2′ X 2′ | 0.26 |
| 3′ X 2′ | 0.30 |
| 3′ X 3′ | 0.34 |
| 4' X 2' | 0.36 |
| 4′ X 3′ | 0.39 |
| 4′ X 4′ | 0.43 |
| 5′ X 2′ | 0.41 |
| 5′ X 3′ | 0.45 |
| 5′ X 4′ | 0.49 |
| 6′ X 2′ | 0.47 |
| 6′ X 3′ | 0.51 |
| C' V 1' | 0.54 |

| REVISIONS | | | | | | |
|-----------|----|------|---------|---------|---------|---------|
| | | | | | REVISED | |
| | | | REVISED | 2-15-90 | REVISED | 3-26-08 |
| | | | REVISED | | | |
| SIL |). | 9-45 | REVISED | 8-19-94 | REVISED | |
| | | | | | | |

| FILE NAME = | 0410092-sht-standards.dgn | USER NAME = \$USER\$ | DESIGNED | - | L.F.S. | REVISED - |
|--------------|--|------------------------|----------|---|----------|-----------|
| 04100AAMPTON | POERIZHNI PRIND RENWICK, INC. | | DRAWN | - | T.W.K. | REVISED - |
| | 3085 STEVENSON DRIVE, SUITE 201 SPRINGFIELD, ILLINOIS 62703 | PLOT SCALE = \$SCALE\$ | CHECKED | - | J.W.F. | REVISED - |
| HER | ILLINOIS PROFESSIONAL DESIGN FIRM | PLOT DATE = 10/4/2012 | DATE | - | 10/04/12 | REVISED - |

| STATE OF ILLINOIS | |
|---------------------------------|------|
| DEPARTMENT OF TRANSPORTA | TION |

| STANDARD DETAILS DISTRICT 9 II. 37 | | F.A.S. | SECTION | | COUNTY | TO1 SHE | | |
|------------------------------------|-----------------------|----------------|---------|---------|--------------|-----------------|------------|----|
| | | - - | 2869 | 2E | 3-1 | JEFFERSON | 3 | |
| | | | | | | | CONTRAC | ΤN |
| | SHEET NO. 1 COF 2 SHH | ⊞EΠS STA. | TO STA. | FED. RO | AD DIST, NO. | ILLINOIS FED. A | ID PROJECT | |