## **CONSTRUCTION PLANS - FOR BID**

# **CONSTRUCT T-HANGAR PAVEMENTS**

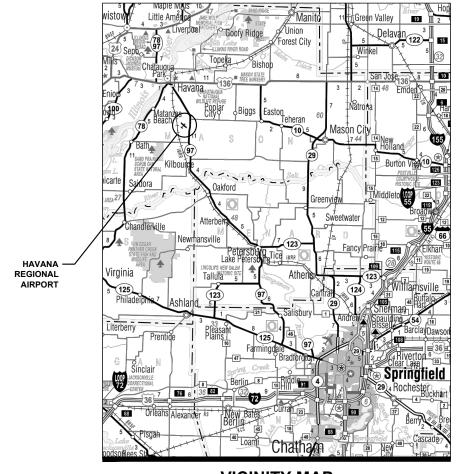
HAVANA REGIONAL AIRPORT (910) HAVANA, MASON COUNTY, ILLINOIS

ILLINOIS PROJECT NO. 910-5105 SBG PROJECT NO. 3-17-SBGP-TBD

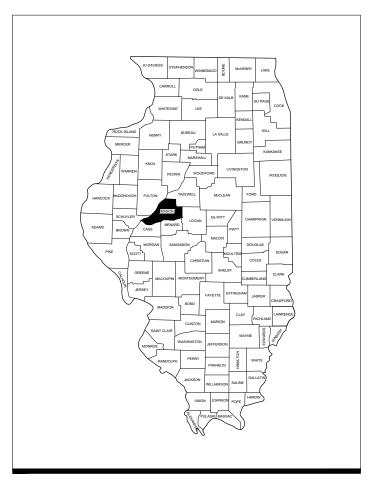
**NOVEMBER 17, 2023** 

## NOTICE TO CONTRACTORS AND BIDDERS

THESE CONSTRUCTION PLANS RELY UPON THE SPECIAL PROVISIONS AND THE SPECIFICATIONS TO PROVIDE FOR A COMPLETE DESCRIPTION OF THE WORK AND CONSTRUCTION REQUIREMENTS. THE PLANS SHALL ONLY BE USED IN COMBINATION WITH ALL CONTRACT DOCUMENTS.







**LOCATION MAP** 





HAVANA REGIONAL AIRPORT 17970 E Cr 1100n Havana, Illinois 62644 Telephone: 309.543.9006



11/17/2023

	INDEX OF SHEETS				
SHEET NO.	SHEET TITLE				
1	COVER SHEET				
2	SUMMARY OF QUANTITIES AND INDEX TO SHEETS				
3	SCOPE OF WORK				
4	CONSTRUCTION SAFETY AND PHASING PLAN				
5	CONSTRUCTION SAFETY NOTES AND DETAILS				
6	TYPICAL SECTION				
7	CIVIL SITE DEMOLITION PLAN				
8	PROPOSED CONSTRUCTION PLAN				
9	PROPOSED STAKING PLAN				
10	PROPOSED GRADING AND DRAINAGE PLAN				
11	DRAINAGE DETAILS				

SUMMARY OF QUANTITIES					
ITEM NO.	DESCRIPTION	UNIT	TOTAL QUANTITY	AS-BUILT QUANTITY	
AR150520	MOBILIZATION	L SUM	1.0		
AR152410	UNCLASSIFIED EXCAVATION	CU YD	625.0		
AR156510	SILT FENCE	FOOT	329.0		
AR201613	BIT. BASE CSEMETHOD I, SUPERPAVE	TON	202.0		
AR209650	AGGREGATE BASE PREPARATION	SQ YD	2,446.0		
AR401613	BIT, SURF. CSEMETHOD I, SUPERPAVE	TON	202.0		
AR401900	REMOVE BITUMINOUS PAVEMENT	SQ YD	28.0		
AR602510	BITUMINOUS PRIME COAT	GALLON	700.0		
AR603510	BITUMINOUS TACK COAT	GALLON	165.0		
AR620520	PAVEMENT MARKING-WATERBORNE	SQ FT	431.0		
AR701008	8" PVC STORM SEWER	FOOT	123.0		
AR701200	SLOTTED DRAIN	FOOT	189.0		
AR705506	6" PERFORATED UNDERDRAIN	FOOT	374.0		
AR705630	UNDERDRAIN INSPECTION HOLE	EACH	1.0		
AR705640	UNDERDRAIN CLEANOUT	EACH	1.0		
AR752208	METAL END SECTION 8"	EACH	1.0		
AR901510	SEEDING	ACRE	0.8		
AR908510	MULCHING	ACRE	0.8		

## **GENERAL NOTES**

QUANTITIES
PAYMENT WILL BE MADE UNDER THE ITEM NUMBERS, DESCRIPTIONS AND UNITS NOTED IN THE ABOVE TABLE IN ACCORDANCE WITH THE BASIS OF PAYMENT FOR EACH RESPECTIVE WORK ITEM COMPLETED AND ACCEPTED BY THE ENGINEER.

CERTIFIED PAYROLLS
THE RESIDENT ENGINEER/TECHNICIAN CANNOT FORWARD CONSTRUCTION REPORTS TO THE ILLINOIS DIVISION OF AERONAUTICS FOR PROCESSING UNTIL ALL CERTIFIED PAYROLLS FOR THE PERIOD HAVE

MATERIAL CERTIFICATIONS
MATERIALS TO BE INCORPORATED INTO THE PROJECT CANNOT BE USED WITHOUT PRIOR APPROVAL. ALL MATERIALS TO BE USED IN THE PROJECT MUST BE SUBMITTED TO THE RESIDENT ENGINEER/TECHNICIAN FOR APPROVAL. USE OF MATERIALS WITHOUT PRIOR APPROVAL AND ULTIMATELY DETERMINED TO BE UNACCEPTABLE BY THE ILLINOIS DIVISION OF AERONAUTICS ARE SUBJECT TO REMOVAL AND/OR NON-PAYMENT.

NPDES PERMIT THIS PROJECT WILL NOT DISTURB MORE THAN 1 ACRE. THEREFORE A NPDES PERMIT IS NOT REQUIRED.



Offices Nationwide www.hanson-inc.com

Hanson Professional Services Inc. 1525 S. 6th Street Springfield, IL 62568 phone: 217-788-2450 fax: 217-788-2503

Illinois Licensed Professional Service Corporation #184-001084

HAVANA REGIONAL AIRPORT 17970 E Cr 1100n Havana, Illinois 62644 Telephone: 309.543.9006



CONSTRUCT T-HANGAR

**PAVEMENTS** 

IDA No: 9I0-5105 SBGP No: N/A Contract No.: HV008

	NO.	DATE	DESCRIPTION		ION
	INO.	DATE	DES	DWN	REV
	ISSUE: NOVEMBER 17, 2023				
	PROJEC	CT NO: 2	3A006	9D	

CAD FILE: G-002-FLP.DWG

DESIGN BY: JMO 8/24/2023 DRAWN BY: HLE 8/24/2023 REVIEWED BY: JMO 11/17/2023

SHEET TITLE

SUMMARY OF **QUANTITIES AND** INDEX TO SHEETS

ABOVEGROUND UTILITIES.

DURING CONSTRUCTION, THE CONTRACTOR SHALL IMMEDIATELY NOTIFY THE UTILITY COMPANY OF

JURISDICTION. THE OWNER'S REPRESENTATIVE AND/OR THE RESIDENT ENGINEER SHALL ALSO BE

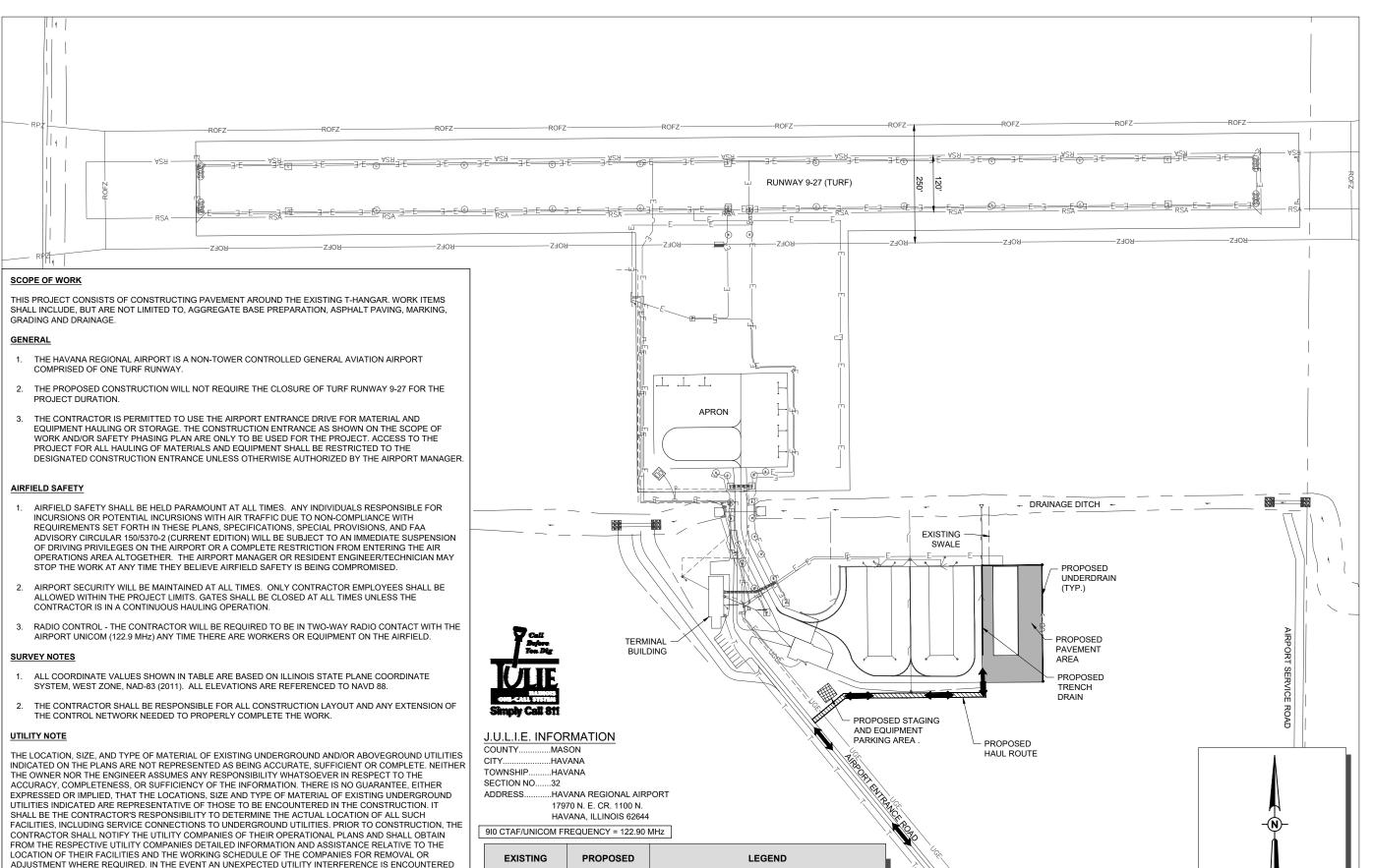
IMMEDIATELY NOTIFIED. ANY DAMAGE TO SUCH MAINS AND SERVICES SHALL BE RESTORED TO SERVICE AT ONCE AND PAID FOR BY THE CONTRACTOR AT NO ADDITIONAL COST TO THE CONTRACT. ALL UTILITY CABLES

(FEDERAL AVIATION ADMINISTRATION) FOR ASSISTANCE IN LOCATING FAA CABLES AND UTILITIES. LOCATION

OF FAA POWER, CONTROL, AND COMMUNICATION CABLES SHALL BE COORDINATED WITH AND/OR LOCATED

BY THE FAA. ALSO CONTACT AIRPORT DIRECTOR/MANAGER AND AIRPORT PERSONNEL FOR ASSISTANCE IN LOCATING UNDERGROUND AIRPORT CABLES AND/OR UTILITIES. ALSO COORDINATE WORK WITH ALL

AND LINES SHALL BE LOCATED BY THE RESPECTIVE UTILITY. CONTACT JULIE (JOINT UTILITY LOCATION INFORMATION FOR EXCAVATORS) FOR UTILITY INFORMATION, PHONE: 1-800-892-0123, CONTACT THE FAA



RUNWAY SAFETY AREA (RSA)

AIRPORT PROPERTY LINE

AIRPORT IMPROVEMENTS

STAGING AREA

RUNWAY OBSTACLE FREE ZONE (ROFZ)

TEMPORARY HAUL ROUTE / ACCESS ROUTE

RUNWAY PROTECTION ZONE (RPZ)

Offices Nationwide www.hanson-inc.com Hanson Professional Services Inc. 1525 S. 6th Street Springfield, IL 62568

phone: 217-788-2450 fax: 217-788-2503 Illinois Licensed

#184-001084

Professional Service Corporation

HAVANA REGIONAL AIRPORT 17970 E Cr 1100n Havana, Illinois 62644 Telephone: 309.543.9006



DATE LICENSE SIGNED: 11/17/23 EXPIRES: 11/30/25

CONSTRUCT T-HANGAR **PAVEMENTS** 

IDA No: 910-5105 SBGP No: N/A Contract No.: HV008

NO.	DATE	DES	CRIPT	ION	
NO.	DAIL	DES	DWN	REV	
SSUE: NOVEMBER 17, 2023					
PROJECT NO: 23A0069D					
CAD FILE: C-101-SOW.DWG					

DESIGN BY: JMO 8/24/2023 DRAWN BY: HLE 8/24/2023 REVIEWED BY: JMO 11/17/2023

SHEET TITLE

FULL SIZE SCALE:

**FOR BID** 

SCOPE OF WORK

### PROPOSED SAFETY PLAN

GENERAL - THE HAVANA REGIONAL AIRPORT IS COMPRISED OF ONE TURF RUNWAY. THE PROPOSED CONSTRUCTION WILL NOT NECESSITATE CLOSING THIS RUNWAY

IDENTIFICATION - WHEN THE CONTRACTORS VEHICLES AND EQUIPMENT ARE ON THE AIRPORT THEY SHALL BE PROPERLY MARKED WITH THREE (3') FOOT SQUARE CHECKERED FLAGS (INTERNATIONAL ORANGE AND WHITE). THE CONTRACTOR WILL ALSO PROVIDE WORKERS WITH SOME TYPE OF TAG OR GARMENT TO IDENTIFY THE PERSON AS BEING PART OF THE CONSTRUCTION CREW.

RADIO CONTROL - THE CONTRACTOR WILL BE REQUIRED TO BE IN TWO-WAY RADIO CONTACT (122.90 MHz) WITH THE AIRPORT UNICOM. THIS WILL KEEP THE CONTRACTOR IN CONSTANT CONTACT WITH THE HAVANA REGIONAL AIRPORT AND ENABLE THE AIRPORT TO IMMEDIATELY CONTACT THE CONTRACTOR IN CASE OF AN AERONAUTICAL EMERGENCY THAT WOULD REQUIRE ACTION BY THE CONTRACTOR AND/OR THEIR PERSONNEL

### SAFETY PLAN COMPLIANCE DOCUMENT

PRIOR TO THE ISSUANCE OF A CONSTRUCTION NOTICE-TO-PROCEED (NTP), THE CONTRACTOR SHALL BE RESPONSIBLE FOR PREPARING AND SUBMITTING A SAFETY PLAN COMPLIANCE DOCUMENT IN ACCORDANCE WITH FAA ADVISORY CIRCULAR 150/5370-2G, PARAGRAPH 2.4.2, OR EQUIVALENT SECTION IN SUBSEQUENT/CURRENT ISSUE. THE AIRPORT DIRECTOR SHALL APPROVE THIS DOCUMENT AND SUBMIT TO THE AIRPORT AUTHORITY FOR APPROVAL PRIOR TO THE NTP ISSUANCE.

## AIRPORT SECURITY NOTE

AIRPORT SECURITY WILL BE MAINTAINED AT ALL TIMES. THE CONTRACTOR WILL

## HEIGHT OF CONSTRUCTION EQUIPMENT

CRITICAL POINTS

THE MAXIMUM ANTICIPATED HEIGHT OF THE CONSTRUCTION EQUIPMENT WILL BE 25 FEET, WHICH IS EXPECTED TO BE A TRACTOR AND TRAILER FULLY EXTENDED OR A LINE TRUCK.

### **EROSION CONTROL**

THIS PROJECT WILL NOT DISTURB MORE THAN 1 ACRE OF LAND, THEREFORE, A N.P.D.E.S. PERMIT WILL NOT BE REQUIRED.

## Hanson Professional Services Inc. 1525 S. 6th Street Springfield, IL 62568 phone: 217-788-2450 fax: 217-788-2503

Illinois Licensed Professional Service Corporation #184-001084

Offices Nationwide

www.hanson-inc.com

HAVANA REGIONAL AIRPORT 17970 E Cr 1100n Havana, Illinois 62644 Telephone: 309.543.9006



DATE LICENSE SIGNED: 11/17/23 EXPIRES: 11/30/25

## **CONSTRUCT T-HANGAR PAVEMENTS**

IDA No: 910-5105 SBGP No: N/A Contract No.: HV008



PROJECT NO: 23A0069D

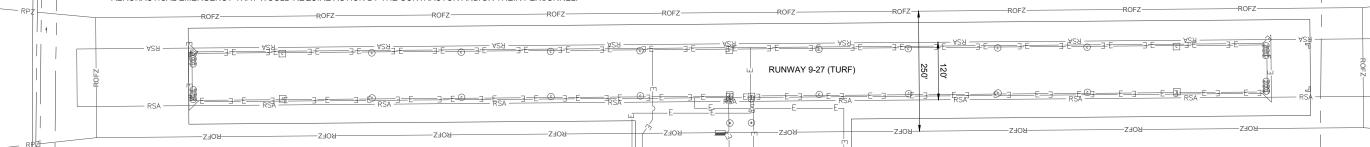
CAD FILE: C-102-CSPP.DWG DESIGN BY: JMO 9/27/2023

DRAWN BY: HLE 9/27/2023 REVIEWED BY: JMO 11/17/2023

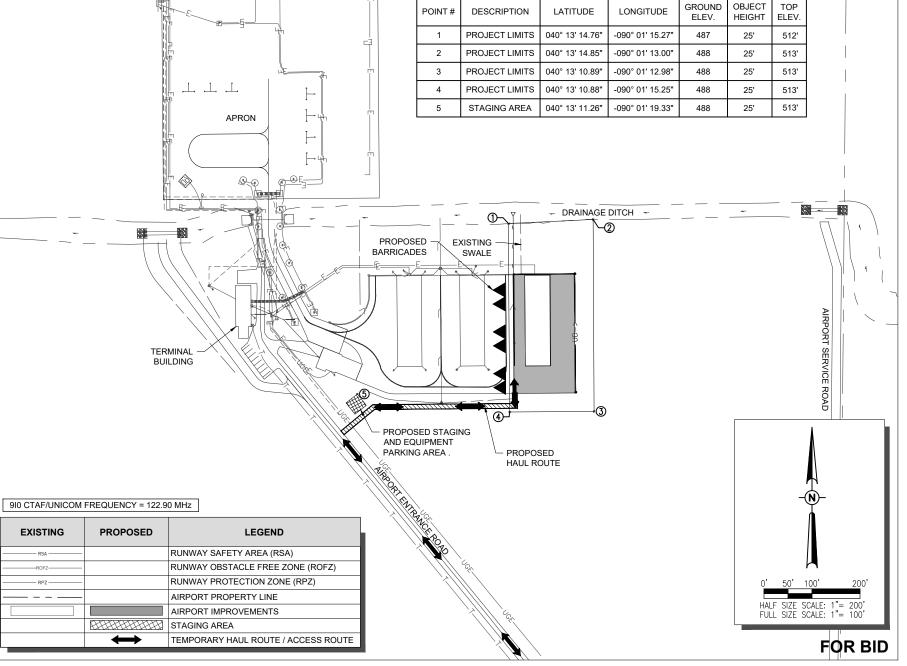
SHEET TITLE

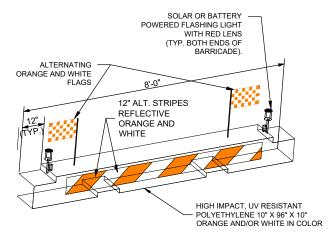
CONSTRUCTION SAFETY AND PHASING PLAN

CLOSE THE EXISTING GATE AT THE END OF EACH WORKING DAY.



- 1. THE PROPOSED PROJECT WILL NOT REQUIRE TURF RUNWAY 9-27 TO BE CLOSED.
- 2.1. PHASE 1 INCLUDES BITUMINOUS PAVING AND ASSOCIATED ITEMS WITHIN THE PROJECT LIMITS.
- 2.2. CONTRACTOR SHALL HAVE A TOTAL OF 25 CONSECUTIVE CALENDAR DAYS TO COMPLETE THE WORK
- 2.3. ALL EQUIPMENT MUST BE LOWERED WHEN NOT IN USE OR IN TRANSIT AND MAY NOT BE LEFT WITHIN 125' OF THE RUNWAY CENTERLINES, EXTENDED.
- 3.1. PHASE 2 INCLUDES PERMANENT PAVEMENT MARKING. A PERIOD OF 30 CALENDAR DAYS (MINIMUM) SHALL ELAPSE BETWEEN THE FINAL PLACEMENT OF THE BITUMINOUS SURFACE COURSE AND THE PLACEMENT OF PERMANENT PAVEMENT MARKINGS. IF THERE ARE NO REMAINING WORK ITEMS BESIDES THE PERMANENT PAVEMENT MARKINGS, THE OVERALL CONTRACT TIME WILL BE SUSPENDED AND WILL RESUME FOR THE MARKING WORK
- 3.2. CONTRACTOR SHALL HAVE A TOTAL OF 2 CONSECUTIVE CALENDAR DAYS TO COMPLETE THE WORK IN
- 3.3. ALL EQUIPMENT MUST BE LOWERED WHEN NOT IN USE OR IN TRANSIT AND MAY NOT BE LEFT WITHIN 125' OF THE RUNWAY CENTERLINES, EXTENDED.
- 4. ALL CONSTRUCTION SIGNS AND TRAFFIC CONTROL DEVICES SHALL CONFORM TO THE MANUAL ON UNIFORM TRAFFIC CONTROL DEVICES INCLUDING THE ILLINOIS SUPPLEMENT (LATEST EDITION) AND THE FAA ADVISORY CIRCULARS (LATEST EDITION) UNLESS NOTED OTHERWISE.
- 5. BARRICADES SHALL BE IN ACCORDANCE WITH FAA ADVISORY CIRCULAR 150/5370-2G.
- 6. BARRICADES SHALL BE IN PLACE PRIOR TO BEGINNING CONSTRUCTION IN EACH PHASE AND SHALL BE REMOVED AT THE COMPLETION OF EACH PHASE
- 7. COST FOR PROVIDING, PLACING, MAINTAINING, AND REMOVING BARRICADES SHALL BE PAID FOR UNDER ITEM AR150520 - MOBILIZATION.
- 8. WHENEVER CONSTRUCTION ACTIVITY NECESSITATES CLOSURE OF A RUNWAY OR TAXIWAY, THE AIRFIELD LIGHTING ASSOCIATED WITH THE CLOSED PAVEMENT SHALL BE TURNED OFF OR COMPLETELY COVERED, INCLUDING THE EDGE LIGHTS, SIGNAGE AND RUNWAY NAVAIDS, IF NECESSARY, CONTRACTOR SHALL PROVIDE TEMPORARY AIRFIELD LIGHTING CIRCUIT JUMPER CABLES, CONDUIT ENCASED ABOVE GROUND, DURING CONSTRUCTION TO MAINTAIN EXISTING LIGHTING CIRCUITS, UNLESS OTHERWISE APPROVED BY THE AIRPORT MANAGER. CONTRACTOR SHALL COORDINATE CLOSURES WITH THE AIRPORT MANAGER AT LEAST 7 DAYS IN ADVANCE SO NOTAMS CAN BE COORDINATED. IT IS THE RESPONSIBILITY OF THE AIRPORT MANAGER TO ISSUE ALL REQUIRED NOTAMS.
- 9. AT ALL TIMES, THE CONTRACTOR'S OPERATIONS SHALL BE SUCH AS TO MINIMIZE DISRUPTION TO AIRCRAFT OPERATIONS
- 10. ALL AIRCRAFT AND AIRPORT OPERATIONS HAVE THE RIGHT-OF-WAY. CONTRACTOR TO YIELD TO AIRPORT VEHICLES AND REMAIN CLEAR AT ALL TIMES.
- 11. ALL ACTIVE AIRFIELD PAVEMENTS SHALL BE KEPT CLEAN AND FREE OF DEBRIS AT ALL TIMES DURING
- 12. AT THE COMPLETION OF ALL WORK AREA CONSTRUCTION, THE HAUL ROUTE AND CONSTRUCTION EQUIPMENT PARKING AREA SHALL BE RESTORED TO PRE-CONSTRUCTION CONDITIONS PER THE
- 13. THE COSTS FOR PROVISION, PLACEMENT, MAINTENANCE AND REMOVAL OF BARRICADES/CLOSURE CROSSES ON THE AIRFIELD. CONSTRUCTION/MAINTENANCE OF THE EQUIPMENT STAGING AREA AND HAUL ROUTE, AND ALL ASSOCIATED INCIDENTALS SHALL BE PAID FOR UNDER ITEM AR150520 MOBILIZATION





## LOW-PROFILE BARRICADE DETAIL

DETAIL ABOVE REPRESENTS ONE OPTION FOR LOW-PROFILE BARRICADES, OTHER OPTIONS MAY BE UTILIZED AS LONG AS THEY MEET THE REQUIREMENTS OF THE PROJECT. INCLUDING BARRICADE NOTE 1.

## BARRICADE NOTES

- ALL CONSTRUCTION SIGNS AND TRAFFIC CONTROL DEVICES SHALL CONFORM TO THE MANUAL ON UNIFORM TRAFFIC CONTROL DEVICES INCLUDING THE ILLINOIS SUPPLEMENT (LATEST EDITION) AND THE FAA ADVISORY CIRCULARS (LATEST EDITION) UNLESS NOTED OTHERWISE. THE FAA OR MORE STRINGENT SPECIFICATIONS SHALL
- BARRICADES SHALL BE "LOW-PROFILE" WITH A MAXIMUM HEIGHT OF 18" ABOVE GROUND, EXCLUSIVE OF ASSOCIATED WARNING LIGHTS AND FLAGS.
- BARRICADES SHALL BE SPACED END TO END THE WIDTH OF THE PAVEMENT, WITH GAPS BETWEEN BARRICADES NOT TO EXCEED 4' WIDE. BARRICADES ARE TO BE SET BACK 66' FROM THE ACTIVE TAXIWAY CENTERLINE OR AS SHOWN ON THE PLANS.
- 4. CONSTRUCTION RED WARNING LIGHT: THESE ARE PORTABLE, LENS DIRECTED, ENCLOSED LIGHTS. THE COLOR OF THE LIGHT EMITTED SHALL BE RED. THEY MAY BE USED IN EITHER A STEADY BURN (TYPE C) OR LOW INTENSITY FLASHING MODE (TYPE A)
- THE LIGHTING SHALL BE MAINTAINED IN OPERATION DURING THE HOURS OF DARKNESS BETWEEN 1/2 HOUR BEFORE SUNSET AND 1/2 HOUR AFTER SUNRISE AND WHEN CONDITIONS EXIST WHICH TEND TO OBSCURE VISION.
- 6. BARRICADES SHALL BE SECURED TO THE GROUND BY APPROVED METHODS TO PREVENT MOVEMENT BY PROP WASH, JET BLAST OR OTHER WIND CURRENTS.
- THE ONLY COLOR COMBINATION ON BARRICADES IS ORANGE AND WHITE. THE ORANGE STRIPES SHALL BE ENCAPSULATED LENS REFLECTIVE SHEETING. THE WHITE STRIPES SHALL BE EITHER ENCAPSULATED OR ENCLOSED LENS REFLECTIVE SHEETING AND MUST BE IN ACCEPTABLE CONDITION
- COST FOR PROVIDING, PLACING, MAINTAINING, AND REMOVING BARRICADES SHALL BE PAID FOR UNDER ITEM AR150520 - MOBILIZATION.

### SAFETY NOTES


- 1. THE FOLLOWING NOTES ARE THE CONSTRUCTION SAFETY PROCEDURES THAT THE CONTRACTOR SHALL FOLLOW THROUGHOUT THIS PROJECT, ADDITIONAL REQUIREMENTS ARE SHOWN ON THE CONSTRUCTION SAFETY AND PHASING PLAN SHEET AND THIS
- 2. ALL PROVISIONS OF THE LATEST EDITION OF FAA ADVISORY CIRCULAR AC 150/5370-2G (CURRENT EDITION), "OPERATIONAL SAFETY ON AIRPORTS DURING CONSTRUCTION", APPLY TO THIS CONTRACT, EXCEPT AS MODIFIED BY THIS SAFETY PLAN, OR AS MODIFIED BY THE OWNER THROUGH THE RESIDENT ENGINEER/TECHNICIAN AT THE PRECONSTRUCTION CONFERENCE, OR DURING THE COURSE OF THE CONTRACT.
- 3. THE CONTRACTORS SHALL MINIMIZE DISRUPTION OF STANDARD OPERATING PROCEDURES FOR AERONAUTICAL ACTIVITY BY REMAINING WITHIN THE PRESCRIBED STAGING, CONSTRUCTION, AND PHASING AREAS PRESENTED ON THE CONSTRUCTION
- 4. NO UNAUTHORIZED PERSONNEL SHALL ENTER ANY AREA OF THE AIRPORT THAT COULD POTENTIALLY BE HAZARDOUS. THE AIRPORT MANAGER RESERVES THE RIGHT TO SUSPEND OPERATIONS IN ORDER TO MAINTAIN SAFETY AT THE AIRPORT
- CONTRACTOR EQUIPMENT, VEHICLES, AND PROJECT MATERIALS SHALL BE STORED AT THE STAGING AREA SHOWN ON THE PLAN VIEW, EXCEPT AS OTHERWISE PROVIDED FOR AT THE PRE-CONSTRUCTION CONFERENCE.
- ALL CONSTRUCTION EQUIPMENT OPERATING IN THE PRESCRIBED CONSTRUCTION AREA IS REQUIRED TO DISPLAY A CHECKERBOARD FLAG PROPERLY LOCATED OR A ROTATING BEACON (STROBE) AS SPECIFIED IN AC 150/5210-5D, "PAINTING, MARKING, AND LIGHTING OF VEHICLES USED ON AN AIRPORT" LATEST EDITION.
- 7. NO CONSTRUCTION MATERIAL STOCKPILES SHALL BE LOCATED WITHIN 125' OF THE ACTIVE RUNWAY CENTERLINE, WITHIN 44.5' OF ANY OTHER ACTIVE AIRPORT OPERATIONS AREA (EX. TAXIWAY), OR PENETRATE A PART 77 IMAGINARY SURFACE (PROVIDED BY THE RESIDENT ENGINEER/TECHNICIAN) EXTENDING OUT AND UPWARDS FROM ALL SIDES OF AN ACTIVE RUNWAY
- 8. CLOSED AIRFIELD PHASING AREAS, OPEN TRENCHES, AND STOCKPILED MATERIALS AT THE CONSTRUCTION SITE SHALL BE PROMINENTLY MARKED WITH LIGHTED BARRICADES WITH STEADY BURNING OR FLASHING RED LIGHTS AS SPECIFIED IN 150/5370-2G, "OPERATIONAL SAFETY ON AIRPORT DURING CONSTRUCTION, LATEST EDITION, LIGHTED BARRICADES MUST BE NO TALLER THAN 18" (EXCLUSIVE OF SUPPLEMENTARY LIGHTS AND FLAGS) ON THE TAXIWAYS AND COMPLY WITH ADVISORY CIRCULAR 150/5370-2G, LATEST EDITION. CONTRACTOR SHALL NIGHT CHECK BARRICADES DAILY FOR PROPER OPERATION.
- NO OPEN TRENCHES WITHIN 125' OF AN ACTIVE RUNWAY CENTERLINE OR WITHIN 44.5' OF ANY TAXIWAY CENTERLINE WILL BE PERMITTED UNLESS APPROPRIATELY BACKFILLED OR COVERED. COVERING FOR OPEN TRENCHES MUST BE DESIGNED TO ALLOW SAFE OPERATIONS OF THE HEAVIEST AIRCRAFT OPERATING ON THE RUNWAY/TAXIWAY ACROSS THE TRENCH WITHOUT DAMAGING THE AIRCRAFT. OTHER TRENCHES SHALL BE MAINTAINED SAFE, I.E., BARRICADED OR COVERED WITH STEEL PLATES IN
- 10. OPEN TRENCHES, EXCAVATIONS, AND STOCKPILED MATERIALS AT THE CONSTRUCTION SITE SHOULD BE PROMINENTLY MARKED WITH ORANGE FLAGS AND LIGHTED WITH FLASHING RED LIGHTS DURING HOURS OF RESTRICTED VISIBILITY AND/OR DARKNESS.
- 11. NO CONSTRUCTION EQUIPMENT GREATER THAN 25' TALL WILL BE PERMITTED ON THE AIRPORT UNLESS PERMITTED WITH THE APPROVAL OF THE AIRPORT MANAGER AND AIRSPACE APPROVAL BY THE FAA
- 12. NO OPEN FLAME WELDING OR TORCH CUTTING OPERATION IS PERMITTED UNLESS ADEQUATE FIRE AND SAFETY PRECAUTIONS ARE PROVIDED AND HAVE BEEN APPROVED BY THE AIRPORT MANAGER NO FLARE POTS ARE ALLOWED ON THE PROJECT.
- 13. SOIL, DEBRIS, AND LOOSE MATERIAL DROPPED OR TRACKED ONTO AIRPORT ROADS, TAXIWAYS, AND SOD SURFACES, OR WHICH CAN BE BLOWN ONTO SUCH SURFACES, SHALL BE IMMEDIATELY SWEPT, PICKED UP AND REMOVED, OR PLACED INTO CLOSED CONTAINERS. ANY DAMAGE TO AIRPORT PROPERTY SHALL BE REPAIRED IMMEDIATELY AT NO COST TO THE OWNER.
- 14 FACH CONTRACTOR SHALL BE RESPONSIBLE FOR LOCATING AND MAINTAINING AIRPORT LIGHTING AND NAVIGATIONAL ELECTRICAL SYSTEMS DURING CONSTRUCTION. A CONTACT PERSON AND TELEPHONE NUMBER FOR 24 HOUR EMERGENCY IMMEDIATE REPAIR SHALL BE SUBMITTED TO THE AIRPORT MANAGER AND RESIDENT ENGINEER/TECHNICIAN. HAUL ROUTES CROSSING PAVEMENT, DRAINAGE, MISCELLANEOUS. STRUCTURES AND/OR AIRFIELD CABLES SHALL BE PROTECTED FROM DAMAGE
- 15. ALL AIRCRAFT AND AIRPORT OPERATIONS HAVE THE RIGHT-OF-WAY. CONTRACTOR TO YIELD TO VEHICLES AND REMAIN CLEAR AT
- 16. CONTRACTOR SHALL PLACE, SECURE, AND MAINTAIN LIGHTED BARRICADES AND CLOSURE CROSSES WHEN A RUNWAY/TAXIWAY/APRON IS CLOSED OR AS REQUIRED BY THE PLANS AND DESIGNATED BY THE RESIDENT
- 17. CONTRACTOR SHALL MARK HAZARDOUS AREA WITH STEADY-BURNING OR FLASHING RED LIGHTS DURING PERIODS OF LOW VISIBILITY AS REQUIRED.
- 18. THE CONTRACTOR SHALL PERIODICALLY PERFORM ONSITE INSPECTIONS THROUGHOUT THE DURATION OF THE PROJECT WITH THE IMMEDIATE REMEDY OF ANY DIFFERENCES, WHETHER CAUSED BY NEGLIGENCE, OVERSIGHT, OR PROJECT SCOPE CHANGE.
- 19. CONTRACTOR SHALL MOVE MAINTENANCE OF TRAFFIC COMPONENTS AT THE WRITTEN DIRECTION OF THE RESIDENT ENGINEER/TECHNICIAN AT NO ADDITIONAL COST.
- 20. CONTRACTOR SHALL NOT REMOVE THE BARRICADES WITHOUT THE APPROVAL BY THE RESIDENT ENGINEER/TECHNICIAN.
- 21. CONTRACTOR SHALL MAINTAIN FLASHERS, SIGNS AND/OR BARRICADES AS REQUIRED BY THE PLANS, CITY OR COUNTY REGULATIONS OR CONTRACTOR ACTIVITIES. CONTRACTOR SHALL OBTAIN ANY AND ALL REQUIRED LOCAL PERMITS UNLESS
- 22. THE CONTRACTOR SHALL UTILIZE WATER AND/OR CHEMICALS APPROVED BY THE RESIDENT ENGINEER/TECHNICIAN AS NECESSARY TO CONTROL DUST
- 23. NO CONSTRUCTION VEHICLES SHALL BE DRIVEN ACROSS THE TURF RUNWAY. CONSTRUCTION EQUIPMENT OR CONSTRUCTION ACTIVITY WILL NOT BE PERMITTED WITHIN 125' OF ANY ACTIVE RUNWAY CENTERLINE OR WITHIN 44.5' OF ANY OTHER ACTIVE AIRPORT TAXIWAY OR APRON. HOWEVER, CONSTRUCTION MAY BE PERMITTED IN THESE AREAS IF THE CONTRACTOR HAS GAINED APPROVAL FROM THE AIRPORT MANAGER AT LEAST 7 DAYS IN ADVANCE OF THE SCHEDULED CONSTRUCTION PERIOD AND THE OPERATIONAL AREA IS CLOSED TO TRAFFIC AND PROPER NOTAMS ARE ISSUED BY THE AIRPORT MANAGER TO THE APPROPRIATE FLIGHT SERVICE STATION
- 24. UNLESS SPECIFIED OTHERWISE, COST FOR THE ABOVE IS TO BE CONSIDERED INCIDENTAL TO THE PROJECT. SEPARATE PAYMENT

www.hanson-inc.com

Hanson Professional Services Inc. 1525 S. 6th Street Springfield, IL 62568 hone: 217-788-2450 fax: 217-788-2503

Illinois Licensed Professional Service Corporation #184-001084

HAVANA REGIONAL AIRPORT 17970 E Cr 1100n Havana, Illinois 62644 Telephone: 309.543.9006



**CONSTRUCT T-HANGAR PAVEMENTS** 

IDA No: 910-5105 SBGP No: N/A Contract No.: HV008

	NO.	NO. DATE		CRIPT	ION
	NO.	DATE	DES	DWN	REV
Ì	ISSUE: NOVEMBER 17, 2023				
- 1	DDO IECT NO. 0040000D				

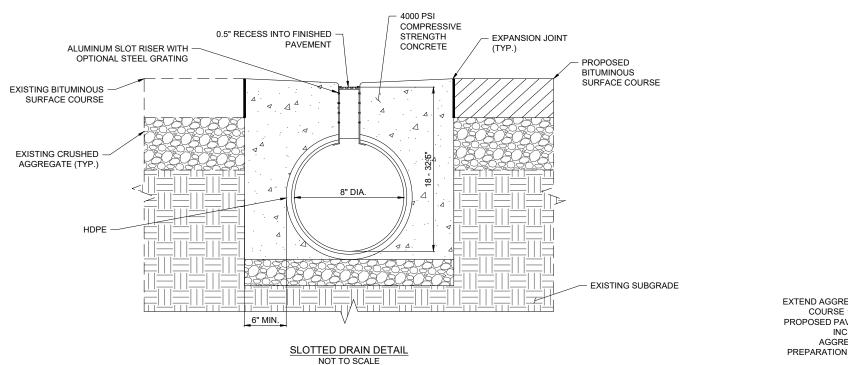
PROJECT NO: 23A0069D

CAD FILE: C-102-CSPP.DWG DESIGN BY: JMO 9/27/2023 DRAWN BY: HLE 9/27/2023 REVIEWED BY: JMO 11/17/2023

SHEET TITLE

CONSTRUCTION SAFETY NOTES AND **DETAILS** 

FOR BID



## 12" EXTEND AGGREGATE BASE COURSE 12" BEYOND PROPOSED PAVING LIMITS. INCIDENTAL TO AGGREGATE BASE PREPARATION (AR209650). DETAIL A NOT TO SCALE

## SLOTTED DRAIN NOTE

ALL MATERIAL ASSOCIATED WITH THE PROPER INSTALLATION OF THE PROPOSED SLOTTED DRAIN IS TO BE INCLUDED IN THE BID UNIT PRICE. THIS INCLUDES CONCRETE, AGGREGATE, CONTROLLED LOW STRENGTH MATERIAL, POROUS BACKFILL, FABRIC ENVELOPE, AND PERFORATED SLOTTED DRAIN PIPE.

THE PROPOSED PCC PAVEMENT SHALL BE IN CONFORMANCE WITH ITEM 610 OF THE SPECIFICATIONS.



Offices Nationwide www.hanson-inc.com

Hanson Professional Services Inc. 1525 S. 6th Street Springfield, IL 62568 phone: 217-788-2450 fax: 217-788-2503

Illinois Licensed Professional Service Corporation #184-001084

HAVANA REGIONAL AIRPORT 17970 E Cr 1100n Havana, Illinois 62644 Telephone: 309.543.9006



DATE LICENSE SIGNED: 11/17/23 EXPIRES: 11/30/25

## CONSTRUCT T-HANGAR **PAVEMENTS**

IDA No: 9I0-5105 SBGP No: N/A Contract No.: HV008

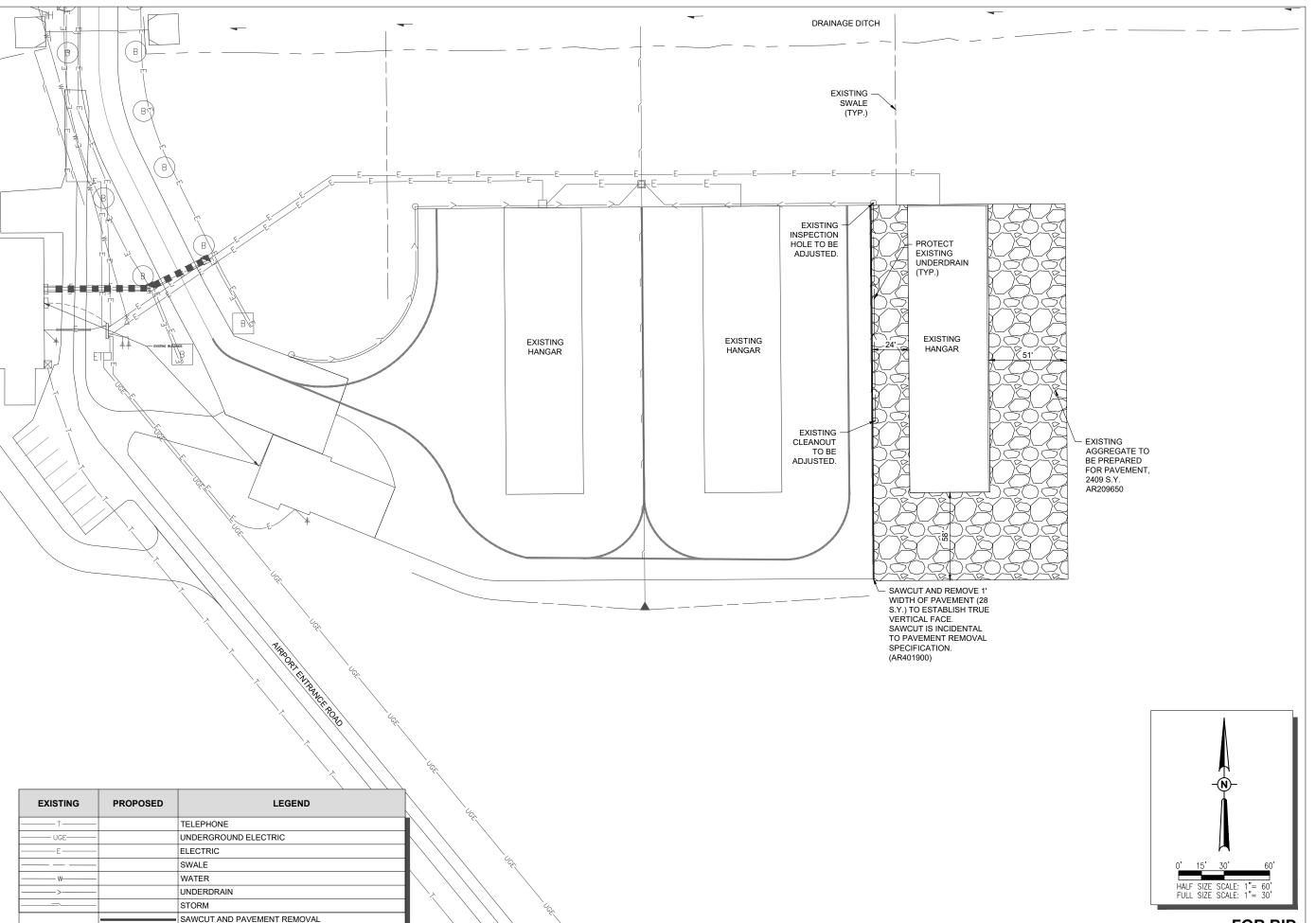
NO.	DATE	DES	CRIPT	ION		
NO.	DAIL	DES	DWN	REV		
SSUE: NOVEMBER 17, 2023						
PROJEC	CT NO: 2	3A006	9D			
CAD FILE: C-301-TYP.DWG						
DESIGN BY: JMO 10/18/2023						

SHEET TITLE

TYPICAL SECTION

DRAWN BY: AJL 10/18/2023

REVIEWED BY: JMO 11/17/2023



Hanson Professional Services Inc. 1525 S. 6th Street Springfield, IL 62568 phone: 217-788-2450 fax: 217-788-2503


Illinois Licensed Professional Service Corporation #184-001084

HAVANA REGIONAL AIRPORT 17970 E Cr 1100n Havana, Illinois 62644 Telephone: 309.543.9006



CONSTRUCT T-HANGAR PAVEMENTS

IDA No: 9I0-5105 SBGP No: N/A Contract No.: HV008



PROJECT NO: 23A0069D

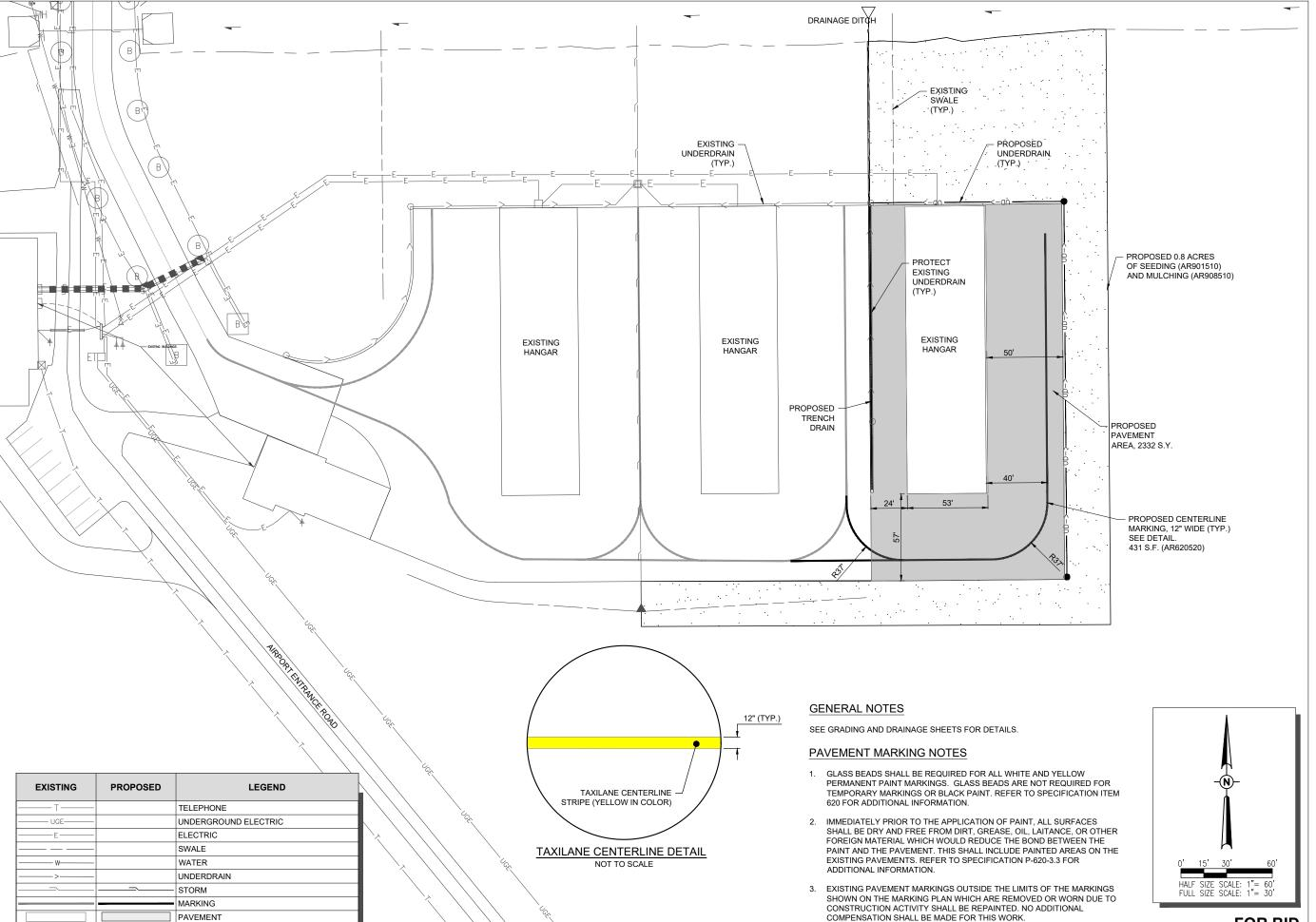
CAD FILE: C-121-SIT.DWG DESIGN BY: JMO 10/18/2023 DRAWN BY: AJL 10/18/2023

REVIEWED BY: JMO 11/17/2023

SHEET TITLE

CIVIL SITE **DEMOLITION PLAN** 

**FOR BID** 



Hanson Professional Services Inc. 1525 S. 6th Street Springfield, IL 62568 phone: 217-788-2450 fax: 217-788-2503

Illinois Licensed Professional Service Corporation #184-001084

HAVANA REGIONAL AIRPORT 17970 E Cr 1100n Havana, Illinois 62644 Telephone: 309.543.9006



CONSTRUCT T-HANGAR **PAVEMENTS** 

IDA No: 9I0-5105 SBGP No: N/A Contract No.: HV008

NO.	DATE	DES	CRIPT	ION
110.	DAIL	DES	DWN	REV
ISSUE: NOVEMBER 17, 2023				

PROJECT NO: 23A0069D

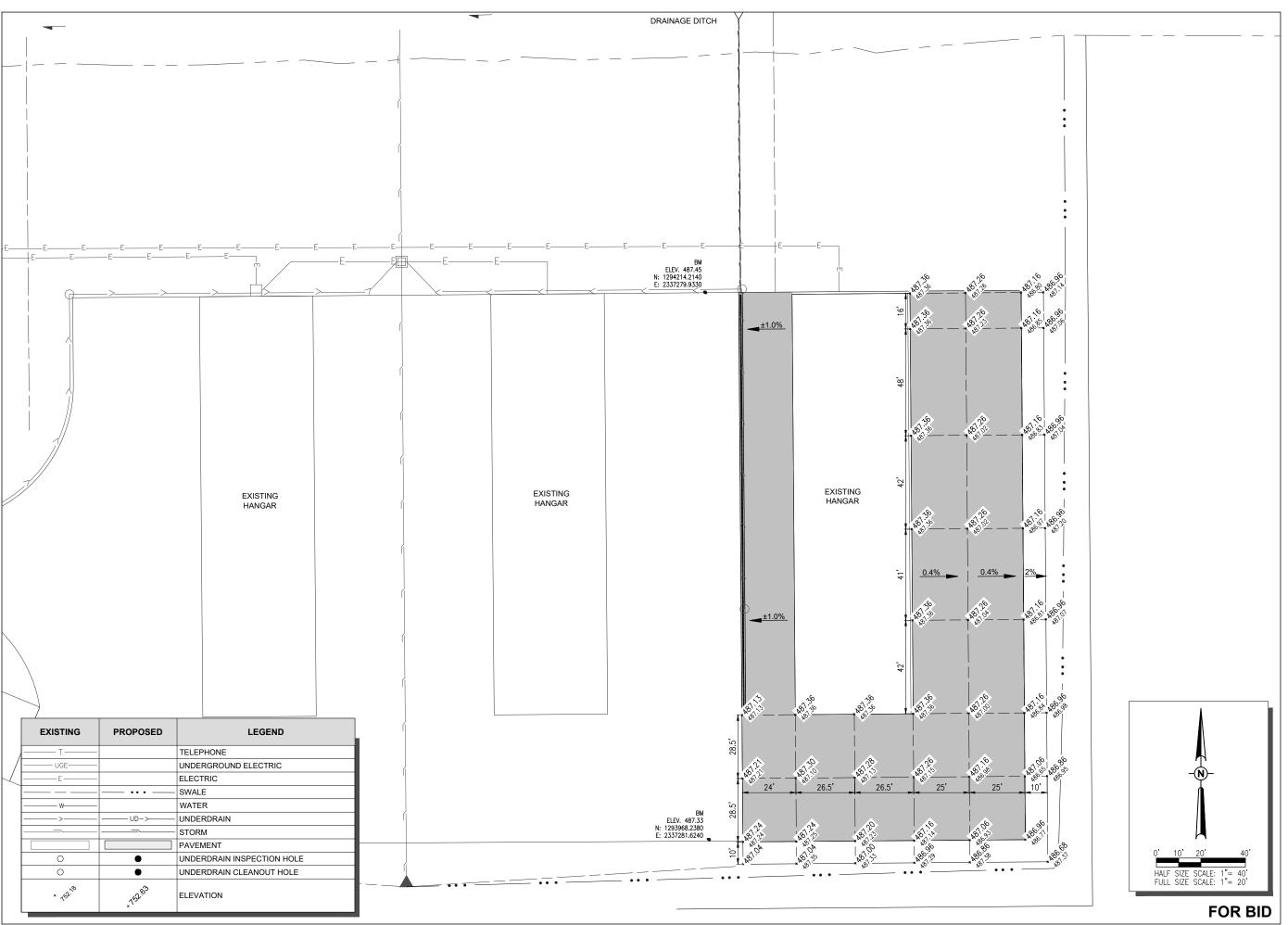
CAD FILE: C-121-CON.DWG DESIGN BY: JMO 10/18/2023 DRAWN BY: AJL 10/18/2023

REVIEWED BY: JMO 11/17/2023

SHEET TITLE

**PROPOSED** CONSTRUCTION PLAN

**FOR BID** 





Hanson Professional Services Inc. 1525 S. 6th Street Springfield, IL 62568 phone: 217-788-2450 fax: 217-788-2503

Illinois Licensed Professional Service Corporation #184-001084

HAVANA REGIONAL AIRPORT 17970 E Cr 1100n Havana, Illinois 62644 Telephone: 309.543.9006



CONSTRUCT T-HANGAR PAVEMENTS

IDA No: 9I0-5105 SBGP No: N/A Contract No.: HV008



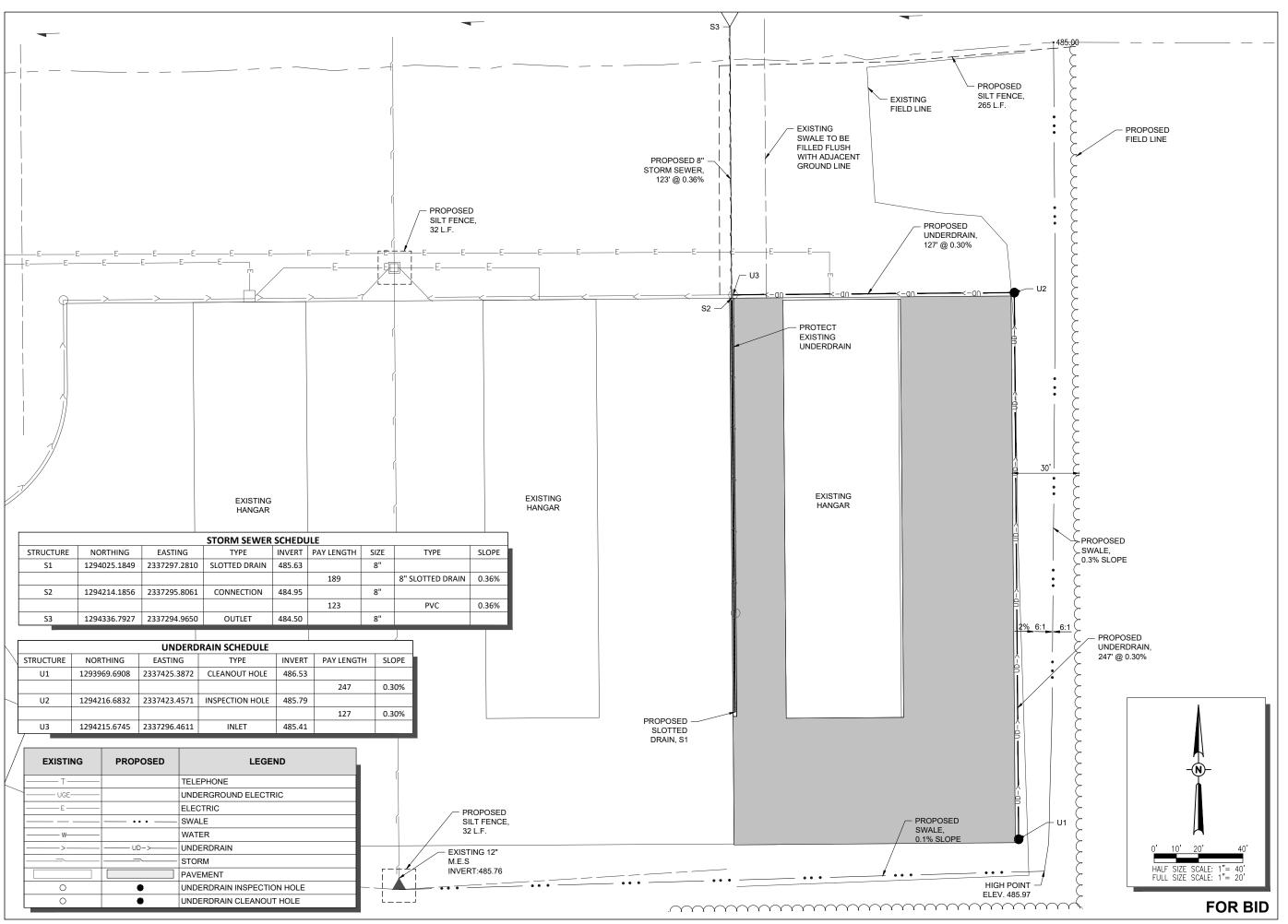
PROJECT NO: 23A0069D

CAD FILE: C-191-STK.DWG DESIGN BY: JMO 10/18/2023 DRAWN BY: AJL 10/18/2023

REVIEWED BY: JMO 11/17/2023

SHEET TITLE

PROPOSED STAKING PLAN





Hanson Professional Services Inc. 1525 S. 6th Street Springfield, IL 62568 phone: 217-788-2450 fax: 217-788-2503

Illinois Licensed Professional Service Corporation #184-001084

HAVANA REGIONAL AIRPORT 17970 E Cr 1100n Havana, Illinois 62644 Telephone: 309.543.9006



DATE LICENSE SIGNED: 11/17/23 EXPIRES: 11/30/25

CONSTRUCT T-HANGAR **PAVEMENTS** 

IDA No: 9I0-5105 SBGP No: N/A Contract No.: HV008



PROJECT NO: 23A0069D CAD FILE: C-181-GRD.DWG

DESIGN BY: JMO 10/18/2023 DRAWN BY: AJL 10/18/2023 REVIEWED BY: JMO 11/17/2023

SHEET TITLE

PROPOSED GRADING AND DRAINAGE PLAN

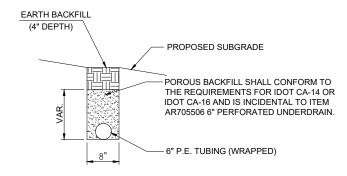
## **INSPECTION HOLE NOTES**

DIAMETER OF PIPE AS SPECIFIED.

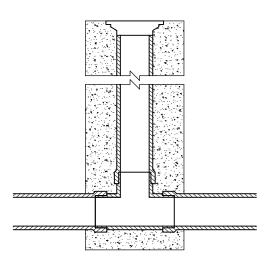
TOP OF INSPECTION HOLES SHALL BE 2" ABOVE FINISH GROUND LINE AT

1/2" CHAMFER TO BE USED ON ALL EXPOSED EDGES OF INSPECTION HOLES.

THE CONCRETE SHALL BE STRUCTURAL PORTLAND CEMENT CONCRETE (NON-REINFORCED)



UNDERDRAIN DETAIL NOT TO SCALE



**INSPECTION HOLE-TYPE A** 

Offices Nationwide www.hanson-inc.com

Hanson Professional Services Inc. 1525 S. 6th Street Springfield, IL 62568 phone: 217-788-2450 fax: 217-788-2503

Illinois Licensed Professional Service Corporation #184-001084

HAVANA REGIONAL AIRPORT 17970 E Cr 1100n Havana, Illinois 62644 Telephone: 309.543.9006



## CONSTRUCT T-HANGAR **PAVEMENTS**

IDA No: 9I0-5105 SBGP No: N/A Contract No.: HV008

NO.	DATE	DES	CRIPT	ION	
NO.		DES	DWN	REV	
SSUE: NOVEMBER 17, 2023					
ROJEC	PROJECT NO: 23A0069D				
AD EU E					

CAD FILE: C-131-DRN.DWG DESIGN BY: JMO 10/18/2023

DRAWN BY: AJL 10/18/2023 REVIEWED BY: JMO 11/17/2023

SHEET TITLE

## DRAINAGE DETAILS