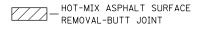
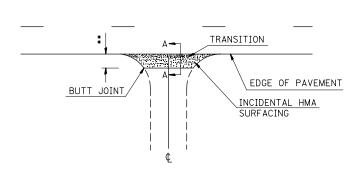


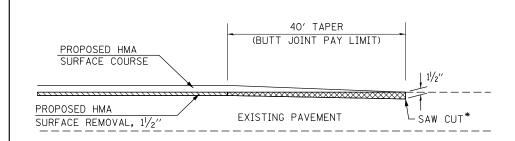
## TRANSITION DETAIL SECTION A-A





## SIDEROAD DETAIL

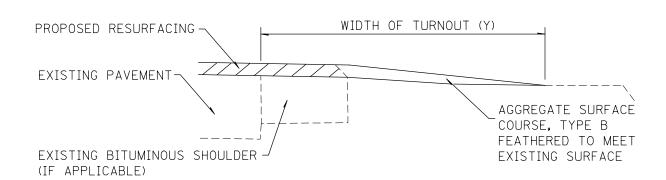
| EOP<br>ELEVATION<br>CHANGE | **TOTAL<br>TRANSITION<br>LENGTH |  |
|----------------------------|---------------------------------|--|
| 3/4′′                      | 3 <b>.</b> 5′                   |  |
| 1′′                        | 5′                              | NOTE: WHERE THE HMA TRANSITION IS MATCHING INTO AN EXISTING HMA SIDE ROAD SURFACE, A MILLED BUTT JOINT SHALL BE CONSTRUCTED WITHIN THE LIMITS OF THE TOTAL TRANSITION LENGTH ON THE LOCAL ROUTE. |
| 1-1/2′′                    | 7 <b>.</b> 5′                   |  |
| 2′′                        | 10′                             |  |
| 2-1/2"                     | 12.5′                           |  |
| 3′′                        | 15′                             |  |
| 3-1/2"                     | 17.5′                           |  |
| 4′′                        | 20′                             |  |
| 4-1/2"                     | 22.5′                           |  |
| 5′′                        | 25′                             |  |
| 5-1/2"                     | 27 <b>.</b> 5′                  |  |
| 6′′                        | 30′                             |  |



\*COST OF SAWCUT TO BE INCLUDED IN HOT-MIX ASPHALT SURFACE REMOVAL - BUTT JOINT

## JOINT ELEVATION VIEW SEE SCHEDULE FOR LOCATIONS

STATE OF ILLINOIS DEPARTMENT OF TRANSPORTATION



TYPICAL SECTION AT MAILBOX TURNOUT

NOTE: SEE STANDARD 406201 FOR MAILBOX TURNOUT DETAILS

