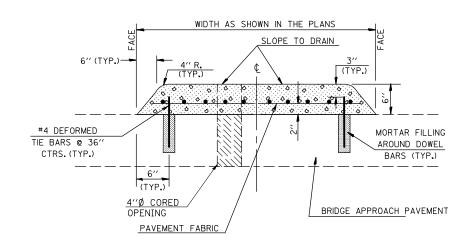
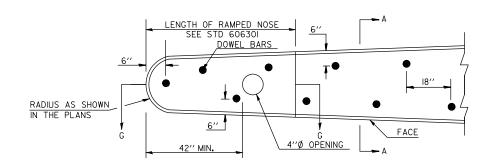
DETAIL OF CONCRETE MEDIAN, TYPE SM-6 (DOWELLED)

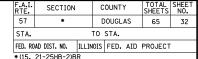


SECTION A-A

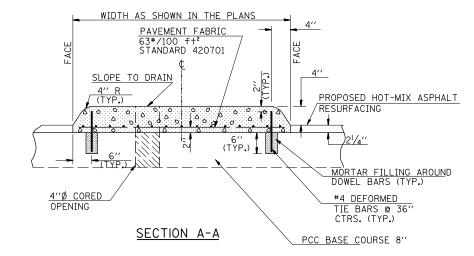


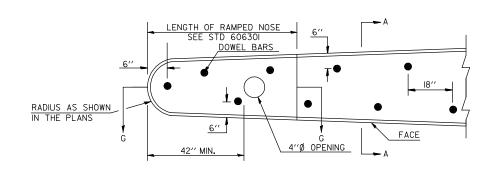
PLAN OF MEDIAN

DETAIL OF CONCRETE MEDIAN, TYPE SM (SPECIAL)



* (15, 21-25HB-2)BR CONTRACT NO. 90952





PLAN OF MEDIAN

MEDIAN LAYOUT			MEDIAN LAY	MEDIAN LAYOUT		
STA	OFFSET TO FACE OF MEDIAN *		STA	OFFSET TO FACE OF MEDIAN *		
3771	LT (WB)	RT (EB)	0,,,	LT (WB)	RT (EB)	
44+06.85	4.50	7.50	51+09.92		8.00	
46+31 PC	4.50	7.50	51+10.41	-8.00		
+50	4.37	7.50	+19 PC		8.00	
+75	3.77	7.50	+25	- 7.76	7.96	
47+00	2.69	7.50	+39.93		7.75	
+25	1.13	7.50	+40.39	- 7.50		
+50	-0.93	7.50	+50	- 7.50	7.51	
+56 PRC	-0.15	7.50	+75	- 7.50	6.57	
+75	-3.26	7.50	52+00	- 7.50	5 . 16	
48+00	- 5 .1 6	7.50	+25	- 7.50	3,26	
+25	-6.57	7.50	+44 PR	- 7.50	1.50	
+50	- 7 . 51	7.50	+50	- 7.50	0.94	
+57.90		7.50	+75	- 7.50	- 1.11	
+58.37	- 7.71		53+00	- 7.50	-2,67	
+75	7.96	7.78	+25	-7.50	-3.67	
+81 PT	-8.00		+50	- 7.50	-4 . 36	
+88.33	-8.00		+69 P	- 7.50	- 4.50	
+87.84		-8.00	55+91 . 15	- 7.50	-4.50	

* NEGATIVE OFFSETS ARE MEASURED LEFT OF CENTERLINE POSITIVE OFFSETS ARE MEASURED RIGHT OF CENTERLINE

GENERAL NOTES

- 1. THE GENERAL NOTES FOR STANDARD 606301 SHALL APPLY.
- SECTION G-G SHALL BE THE SAME AS SHOWN ON STANDARD 606301.
 DOWEL BARS @ 36'' CTRS. OR AS DIRECTED BY THE ENGINEER.
- 4. THIS WORK WILL BE PAID FOR AT THE CONTRACT UNIT PRICE PER SQ FT FOR CONCRETE MEDIAN, TYPE SM-6 (DOWELLED), AND FOR CONCRETE MEDIAN TYPE SM (SPECIAL) INCLUDING THE COST OF FURNISHING AND INSTALLING THE DOWEL BARS, MORTAR FILLING, PAVEMENT FABRIC AND CORE DRILLING THE SIGN OPENINGS, IF REQUIRED, AND NO ADDITIONAL COMPENSATION WILL BE ALLOWED.
- 5. OPENINGS FOR SIGNS IN MEDIAN SHALL BE FORMED BY CORE DRILLING A 4'' DIAMETER HOLE THROUGH THE CONCRETE MEDIAN AND PCC BASE COURSE.

CONCRETE MEDIAN TYPE SM DETAILS

FAI ROUTE 57 SECTION (15, 21-25HB-2)BR DOUGLAS COUNTY

CUMMINS ENGINEERING CORPORATION

JOB #: 2114.1 FILE: 2114DETAILS DATE: 10/13/06