If you plan to submit a bid directly to the Department of Transportation

PREQUALIFICATION

Any contractor who desires to become pre-qualified to bid on work advertised by IDOT must submit the properly completed pre-qualification forms to the Bureau of Construction no later that 4:30 p.m. prevailing time twenty-one days prior to the letting of interest. This pre-qualification requirement applies to first time contractors, contractors renewing expired ratings, contractors maintaining continuous pre-qualification or contractors requesting revised ratings. To be eligible to bid, existing pre-qualification ratings must be effective through the date of letting.

REQUESTS FOR AUTHORIZATION TO BID

Contractors downloading and/or ordering CD-ROM's and are wanting to bid on items included in a particular letting must submit the properly completed "Request for Authorization to Bid/or Not For Bid Status" (BDE 124INT) and the ORIGINAL, signed and notarized, "Affidavit of Availability" (BC 57) to the proper office no later than 4:30 p.m. prevailing time, three (3) days prior to the letting date.

WHO CAN BID ?

Bids will be accepted from only those companies that request and receive written **Authorization to Bid** from IDOT's Central Bureau of Construction.

WHAT CONSTITUTES WRITTEN AUTHORIZATION TO BID? When a prospective prime bidder submits a "Request for Authorization to Bid/or Not For Bid Status" (BDE 124INT) he/she must indicate at that time which items are being requested For Bidding purposes. Only those items requested For Bidding will be analyzed. After the request has been analyzed, the bidder will be issued a **Proposal Denial and/or Authorization Form**, approved by the Central Bureau of Construction, that indicates which items have been approved For Bidding. If **Authorization to Bid** cannot be approved, the **Proposal Denial and/or Authorization Form** will indicate the reason for denial.

ABOUT AUTHORIZATION TO BID: Firms that have not received an authorization form within a reasonable time of complete and correct original document submittal should contact the department as to status. This is critical in the week before the letting. These documents must be received three days before the letting date. Firms unsure as to authorization status should call the Prequalification Section of the Bureau of Construction at the number listed at the end of these instructions.

ADDENDA AND REVISIONS: It is the contractor's responsibility to determine which, if any, addenda or revisions pertain to any project they may be bidding. Failure to incorporate all relevant addenda or revisions may cause the bid to be declared unacceptable.

Each addendum will be placed with the contract number. Addenda and revisions will also be placed on the Addendum/Revision Checklist and each subscription service subscriber will be notified by e-mail of each addendum and revision issued.

The Internet is the Department's primary way of doing business. The subscription server e-mails are an added courtesy the Department provides. It is suggested that bidder check IDOT's website http://www.dot.il.gov/desenv/delett.html before submitting final bid information.

IDOT is not responsible for any e-mail related failures.

Addenda Questions may be directed to the Contracts Office at (217)782-7806 or D&Econtracts@dot.il.gov

Technical Questions about downloading these files may be directed to Tim Garman (217)524-1642 or Timothy.Garman@illinois.gov. **WHAT MUST BE INCLUDED WHEN BIDS ARE SUBMITTED?**: Bidders need not return the entire proposal when bids are submitted. That portion of the proposal that must be returned includes the following:

- 1. All documents from the Proposal Cover Sheet through the Proposal Bid Bond
- 2. Other special documentation and/or information that may be required
 - by the contract special provisions

All proposal documents, including Proposal Guaranty Checks or Proposal Bid Bonds, should be stapled together to prevent loss when bids are processed by IDOT personnel.

ABOUT SUBMITTING BIDS: It is recommended that bidders deliver bids in person to insure they arrive at the proper location prior to the time specified for the receipt of bids. Any bid received at the place of letting after the time specified will not be accepted.

WHO SHOULD BE CALLED IF ASSISTANCE IS NEEDED?

Questions Regarding	Call
Prequalification and/or Authorization to Bid	(217)782-3413
Preparation and submittal of bids	(217)782-7806
Mailing of plans and proposals	(217)782-7806
Electronic plans and proposals	(217)524-1642

ADDENDUMS AND REVISIONS TO THE PROPOSAL FORMS

Planholders should verify that they have received and incorporated the addendum and/or revision prior to submitting their bid. Failure by the bidder to include an addendum could result in a bid being rejected as irregular.

Proposal Submitted By

2	
J	

Name

Address

City

Letting April 25, 2008

NOTICE TO PROSPECTIVE BIDDERS

This proposal can be used for bidding purposes by only those companies that request and receive written AUTHORIZATION TO BID from IDOT's Central Bureau of Construction. (SEE INSTRUCTIONS ON THE INSIDE OF COVER)

Notice To Bidders, Specifications, Proposal, Contract and Contract Bond



Springfield, Illinois 62764

Contract No. 78052 JEFFERSON County Section 16I-1 District 9 Construction Funds Route FAP 821

PLEASE MARK THE APPROPRIATE BOX BELOW:

A <u>Bid Bond</u> is included.

A Cashier's Check or a Certified Check is included.

Plans Included Herein

Prepared by

Checked by (Printed by authority of the State of Illinois)

S

INSTRUCTIONS

ABOUT IDOT PROPOSALS: All proposals issued by IDOT are potential bidding proposals. Each proposal contains all Certifications and Affidavits, a Proposal Signature Sheet and a Proposal Bid Bond required for Prime Contractors to submit a bid after written **Authorization to Bid** has been issued by IDOT's Central Bureau of Construction.

WHO CAN BID?: Bids will be accepted from only those companies that request and receive written **Authorization to Bid** from IDOT's Central Bureau of Construction. To request authorization, a potential bidder <u>must complete and submit</u> Part B of the Request for Authorization to Bid/or Not For Bid Status form (BDE 124 INT) and submit an original Affidavit of Availability (BC 57).

WHAT CONSTITUTES WRITTEN AUTHORIZATION TO BID?: When a prospective prime bidder submits a "Request for Proposal Forms and Plans" he/she must indicate at that time which items are being requested For Bidding purposes. Only those items requested For Bidding will be analyzed. After the request has been analyzed, the bidder will be issued a **Proposal Denial and/or Authorization Form**, approved by the Central Bureau of Construction, that indicates which items have been approved For Bidding. If **Authorization to Bid** cannot be approved, the **Proposal Denial and/or Authorization Form**, they should contact the Central Bureau of Construction in advance of the letting date.

WHAT MUST BE INCLUDED WHEN BIDS ARE SUBMITTED?: Bidders need not return the entire proposal when bids are submitted. That portion of the proposal that must be returned includes the following:

- 1. All documents from the Proposal Cover Sheet through the Proposal Bid Bond
- 2. Other special documentation and/or information that may be required by the contract special provisions

All proposal documents, including Proposal Guaranty Checks or Proposal Bid Bonds, should be stapled together to prevent loss when bids are processed by IDOT personnel.

ABOUT SUBMITTING BIDS: It is recommended that bidders deliver bids in person to insure they arrive at the proper location prior to the time specified for the receipt of bids. Any bid received at the place of letting after the time specified will not be accepted.

WHO SHOULD BE CALLED IF ASSISTANCE IS NEEDED?

Questions Regarding	Call
Prequalification and/or Authorization to Bid	217/782-3413
Preparation and submittal of bids	217/782-7806
Mailing of CD-ROMS	217/782-7806



PROPOSAL

TO THE DEPARTMENT OF TRANSPORTATION

1. Proposal of ______

Taxpayer Identification Number (Mandatory) ______a

for the improvement identified and advertised for bids in the Invitation for Bids as:

Contract No. 78052 JEFFERSON County Section 16I-1 Route FAP 821 District 9 Construction Funds

Reinforced concrete overlay on the existing structure carrying IL Route 15 over Bear Creek (SN 041-0028) located 1 mile west of Markham City.

2. The undersigned bidder will furnish all labor, material and equipment to complete the above described project in a good and workmanlike manner as provided in the contract documents provided by the Department of Transportation. This proposal will become part of the contract and the terms and conditions contained in the contract documents shall govern performance and payments.

BD 353A (Rev. 12/2005)

- 3. ASSURANCE OF EXAMINATION AND INSPECTION/WAIVER. The undersigned further declares that he/she has carefully examined the proposal, plans, specifications, form of contract and contract bond, and special provisions, and that he/she has inspected in detail the site of the proposed work, and that he/she has familiarized themselves with all of the local conditions affecting the contract and the detailed requirements of construction, and understands that in making this proposal he/she waives all right to plead any misunderstanding regarding the same.
- 4. EXECUTION OF CONTRACT AND CONTRACT BOND. The undersigned further agrees to execute a contract for this work and present the same to the department within fifteen (15) days after the contract has been mailed to him/her. The undersigned further agrees that he/she and his/her surety will execute and present within fifteen (15) days after the contract has been mailed to him/her contract bond satisfactory to and in the form prescribed by the Department of Transportation, in the penal sum of the full amount of the contract, guaranteeing the faithful performance of the work in accordance with the terms of the contract.
- 5. **PROPOSAL GUARANTY.** Accompanying this proposal is either a bid bond on the department form, executed by a corporate surety company satisfactory to the department, or a proposal guaranty check consisting of a bank cashier's check or a properly certified check for not less than 5 per cent of the amount bid or for the amount specified in the following schedule:

	Amount of	of Bid	Proposal <u>Guaranty</u>	An	nount c	of Bid	Proposal <u>Guaranty</u>
Up to		\$5,000	\$150	\$2,000,000	to	\$3,000,000	\$100,000
\$5,000	to	\$10,000	\$300	\$3,000,000	to	\$5,000,000	\$150,000
\$10,000	to	\$50,000	\$1,000	\$5,000,000	to	\$7,500,000	\$250,000
\$50,000	to	\$100,000	\$3,000	\$7,500,000	to	\$10,000,000	\$400,000
\$100,000	to	\$150,000	\$5,000	\$10,000,000	to	\$15,000,000	\$500,000
\$150,000	to	\$250,000	\$7,500	\$15,000,000	to	\$20,000,000	\$600,000
\$250,000	to	\$500,000	\$12,500	\$20,000,000	to	\$25,000,000	\$700,000
\$500,000	to	\$1,000,000	\$25,000	\$25,000,000	to	\$30,000,000	\$800,000
\$1,000,000	to	\$1,500,000	\$50,000	\$30,000,000	to	\$35,000,000	\$900,000
\$1,500,000	to	\$2,000,000	\$75,000	over		\$35,000,000	\$1,000,000

Bank cashier's checks or properly certified checks accompanying proposals shall be made payable to the Treasurer, State of Illinois, when the state is awarding authority; the county treasurer, when a county is the awarding authority; or the city, village, or town treasurer, when a city, village, or town is the awarding authority.

If a combination bid is submitted, the proposal guaranties which accompany the individual proposals making up the combination will be considered as also covering the combination bid.

The amount of the proposal guaranty check is ______\$(). If this proposal is accepted and the undersigned shall fail to execute a contract bond as required herein, it is hereby agreed that the amount of the proposal guaranty shall become the property of the State of Illinois, and shall be considered as payment of damages due to delay and other causes suffered by the State because of the failure to execute said contract and contract bond; otherwise, the bid bond shall become void or the proposal guaranty check shall be returned to the undersigned.

In the event that one proposal guaranty check is intended to cover two or more proposals, the amount must be equal to the sum of the proposal guaranties which would be required for each individual proposal. If the guaranty check is placed in another proposal, state below where it may be found.

The proposal guaranty check will be found in the proposal for:

Item	

Section No. _____

County _____

Mark the proposal cover sheet as to the type of proposal guaranty submitted.

6. COMBINATION BIDS. The undersigned further agrees that if awarded the contract for the sections contained in the following combination, he/she will perform the work in accordance with the requirements of each individual proposal comprising the combination bid specified in the schedule below, and that the combination bid shall be prorated against each section in proportion to the bid submitted for the same. If an error is found to exist in the gross sum bid for one or more of the individual sections included in a combination, the combination bid shall be corrected as provided in the specifications.

When a combination bid is submitted, the schedule below must be completed in each proposal comprising the combination.

If alternate bids are submitted for one or more of the sections comprising the combination, a combination bid must be submitted for each alternate.

Schedule of Combination Bids

Combination		Combination	Combination Bid			
No.	Sections Included in Combination	Dollars	Cents			

- 7. SCHEDULE OF PRICES. The undersigned bidder submits herewith, in accordance with the rules and instructions, a schedule of prices for the items of work for which bids are sought. The unit prices bid are in U.S. dollars and cents, and all extensions and summations have been made. The bidder understands that the quantities appearing in the bid schedule are approximate and are provided for the purpose of obtaining a gross sum for the comparison of bids. If there is an error in the extension of the unit prices, the unit prices shall govern. Payment to the contractor awarded the contract will be made only for actual quantities of work performed and accepted or materials furnished according to the contract. The scheduled quantities of work to be done and materials to be furnished may be increased, decreased or omitted as provided elsewhere in the contract.
- 8. **CERTIFICATE OF AUTHORITY.** The undersigned bidder, if a business organized under the laws of another State, assures the Department that it will furnish a copy of its certificate of authority to do business in the State of Illinois with the return of the executed contract and bond. Failure to furnish the certificate within the time provided for execution of an awarded contract may be cause for cancellation of the award and forfeiture of the proposal guaranty to the State.

ILLINOIS DEPARTMENT OF TRANSPORTATION SCHEDULE OF PRICES CONTRACT 78052 NUMBER -

C-99-036-08 State Job # -PPS NBR -0-00858-9020 County Name -JEFFERSON- -Code -81 - -District -9 - -Section Number -16I-1

Project Number

Route

FAP 821

ltem Number	Pay Item Description	Unit of Measure	Quantity	x	Unit Price	=	Total Price
X0322194	POLY MOD P C MORTAR	SQ FT	89.500				
Z0006201	BR DECK HY-SCAR 1	SQ YD	219.300				
42001300	PROTECTIVE COAT	SQ YD	219.300				
44001005	HMA SURFACE REMOVAL	SQ YD	219.300				
44212900	PVT PATCHING (PD)	SQ YD	20.000				
50300260	BR DECK GROOVING	SQ YD	207.400				
50301200	CONC WEARING SURF	SQ YD	219.300				
50800205	REINF BARS, EPOXY CTD	POUND	2,660.000				
50800515	BAR SPLICERS	EACH	47.000				
67000400	ENGR FIELD OFFICE A	CAL MO	2.000				
67100100	MOBILIZATION	L SUM	1.000				
70100100	TRAF CONT-PROT 701316	EACH	1.000				
70106500	TEMP BR TRAF SIGNALS	EACH	1.000				
70106800	CHANGEABLE MESSAGE SN	CAL MO	2.000				
70301000	WORK ZONE PAVT MK REM	SQ FT	27.000				

Page 1 3/24/2008

ILLINOIS DEPARTMENT OF TRANSPORTATION SCHEDULE OF PRICES CONTRACT NUMBER - 78052

State Job # -	C-99-036-08	NUMBER -	10002	
PPS NBR -	0-00858-9020	Project Number		Route
County Name -	JEFFERSON			FAP 821
Code -	81			
District -	9			
Section Number -	16I-1			

ltem Number	Pay Item Description	Unit of Measure	Quantity	x	Unit Price	=	Total Price
78001110	PAINT PVT MK LINE 4	FOOT	195.000				

Page 2 3/24/2008 CONTRACT NUMBER

78052

THIS IS THE TOTAL BID \$

NOTES:

- 1. Each PAY ITEM should have a UNIT PRICE and a TOTAL PRICE.
- 2. The UNIT PRICE shall govern if no TOTAL PRICE is shown or if there is a discrepancy between the product of the UNIT PRICE multiplied by the QUANTITY.
- 3. If a UNIT PRICE is omitted, the TOTAL PRICE will be divided by the QUANTITY in order to establish a UNIT PRICE.
- 4. A bid may be declared UNACCEPTABLE if neither a unit price nor a total price is shown.

STATE REQUIRED ETHICAL STANDARDS GOVERNING CONTRACT PROCUREMENT: ASSURANCES, CERTIFICATIONS AND DISCLOSURES

I. GENERAL

A. Article 50 of the Illinois Procurement Code establishes the duty of all State chief procurement officers, State purchasing officers, and their designees to maximize the value of the expenditure of public moneys in procuring goods, services, and contracts for the State of Illinois and to act in a manner that maintains the integrity and public trust of State government. In discharging this duty, they are charged by law to use all available information, reasonable efforts, and reasonable actions to protect, safeguard, and maintain the procurement process of the State of Illinois.

B. In order to comply with the provisions of Article 50 and to carry out the duty established therein, all bidders are to adhere to ethical standards established for the procurement process, and to make such assurances, disclosures and certifications required by law. By execution of the Proposal Signature Sheet, the bidder indicates that each of the mandated assurances has been read and understood, that each certification is made and understood, and that each disclosure requirement has been understood and completed.

C. In addition to all other remedies provided by law, failure to comply with any assurance, failure to make any disclosure or the making of a false certification shall be grounds for termination of the contract and the suspension or debarment of the bidder.

II. ASSURANCES

A. The assurances hereinafter made by the bidder are each a material representation of fact upon which reliance is placed should the Department enter into the contract with the bidder. The Department may terminate the contract if it is later determined that the bidder rendered a false or erroneous assurance, and the surety providing the performance bond shall be responsible for the completion of the contract.

B. Felons

1. The Illinois Procurement Code provides:

Section 50-10. Felons. Unless otherwise provided, no person or business convicted of a felony shall do business with the State of Illinois or any state agency from the date of conviction until 5 years after the date of completion of the sentence for that felony, unless no person held responsible by a prosecutorial office for the facts upon which the conviction was based continues to have any involvement with the business.

2. The bidder assures the Department that the award and execution of the contract would not cause a violation of Section 50-10.

C. Conflicts of Interest

1. The Illinois Procurement Code provides in pertinent part:

Section 50-13. Conflicts of Interest.

(a) Prohibition. It is unlawful for any person holding an elective office in this State, holding a seat in the General Assembly, or appointed to or employed in any of the offices or agencies of state government and who receives compensation for such employment in excess of 60% of the salary of the Governor of the State of Illinois, or who is an officer or employee of the Capital Development Board or the Illinois Toll Highway Authority, or who is the spouse or minor child of any such person to have or acquire any contract, or any direct pecuniary interest in any contract therein, whether for stationery, printing, paper, or any services, materials, or supplies, that will be wholly or partially satisfied by the payment of funds appropriated by the General Assembly of the State of Illinois or in any contract of the Capital Development Board or the Illinois Toll Highway authority.

(b) Interests. It is unlawful for any firm, partnership, association or corporation, in which any person listed in subsection (a) is entitled to receive (i) more than 7 1/2% of the total distributable income or (ii) an amount in excess of the salary of the Governor, to have or acquire any such contract or direct pecuniary interest therein.

(c) Combined interests. It is unlawful for any firm, partnership, association, or corporation, in which any person listed in subsection (a) together with his or her spouse or minor children is entitled to receive (i) more than 15%, in the aggregate, of the total distributable income or (ii) an amount in excess of 2 times the salary of the Governor, to have or acquire any such contract or direct pecuniary interest therein.

(d) Securities. Nothing in this Section invalidates the provisions of any bond or other security previously offered or to be offered for sale or sold by or for the State of Illinois.

(e) Prior interests. This Section does not affect the validity of any contract made between the State and an officer or employee of the State or member of the General Assembly, his or her spouse, minor child or any combination of those persons if that contract was in existence before his or her election or employment as an officer, member, or employee. The contract is voidable, however, if it cannot be completed within 365 days after the officer, member, or employee takes office or is employed.

The current salary of the Governor is \$171,000.00. Sixty percent of the salary is \$102,600.00.

2. The bidder assures the Department that the award and execution of the contract would not cause a violation of Section 50-13, or that an effective exemption has been issued by the Board of Ethics to any individual subject to the Section 50-13 prohibitions pursuant to the provisions of Section 50-20 of the Code and Executive Order Number 3 (1998). Information concerning the exemption process is available from the Department upon request.

D. Negotiations

1. The Illinois Procurement Code provides in pertinent part:

Section 50-15. Negotiations.

(a) It is unlawful for any person employed in or on a continual contractual relationship with any of the offices or agencies of State government to participate in contract negotiations on behalf of that office or agency with any firm, partnership, association, or corporation with whom that person has a contract for future employment or is negotiating concerning possible future employment.

2. The bidder assures the Department that the award and execution of the contract would not cause a violation of Section 50-15, and that the bidder has no knowledge of any facts relevant to the kinds of acts prohibited therein.

E. Inducements

1. The Illinois Procurement Code provides:

Section 50-25. Inducement. Any person who offers or pays any money or other valuable thing to any person to induce him or her not to bid for a State contract or as recompense for not having bid on a State contract is guilty of a Class 4 felony. Any person who accepts any money or other valuable thing for not bidding for a State contract or who withholds a bid in consideration of the promise for the payment of money or other valuable thing is guilty of a Class 4 felony.

2. The bidder assures the Department that the award and execution of the contract would not cause a violation of Section 50-25, and that the bidder has no knowledge of any facts relevant to the kinds of acts prohibited therein.

F. Revolving Door Prohibition

1. The Illinois Procurement Code provides:

Section 50-30. Revolving door prohibition. Chief procurement officers, associate procurement officers, State purchasing officers, their designees whose principal duties are directly related to State procurement, and executive officers confirmed by the Senate are expressly prohibited for a period of 2 years after terminating an affected position from engaging in any procurement activity relating to the State agency most recently employing them in an affected position for a period of at least 6 months. The prohibition includes, but is not limited to: lobbying the procurement process; specifying; bidding; proposing bid, proposal, or contract documents; on their own behalf or on behalf of any firm, partnership, association, or corporation. This Section applies only to persons who terminate an affected position on or after January 15, 1999.

2. The bidder assures the Department that the award and execution of the contract would not cause a violation of Section 50-30, and that the bidder has no knowledge of any facts relevant to the kinds of acts prohibited therein.

G. Reporting Anticompetitive Practices

1. The Illinois Procurement Code provides:

Section 50-40. Reporting anticompetitive practices. When, for any reason, any vendor, bidder, contractor, chief procurement officer, State purchasing officer, designee, elected official, or State employee suspects collusion or other anticompetitive practice among any bidders, offerors, contractors, proposers, or employees of the State, a notice of the relevant facts shall be transmitted to the Attorney General and the chief procurement officer.

2. The bidder assures the Department that it has not failed to report any relevant facts concerning the practices addressed in Section 50-40 which may involve the contract for which the bid is submitted.

H. Confidentiality

1. The Illinois Procurement Code provides:

Section 50-45. Confidentiality. Any chief procurement officer, State purchasing officer, designee, or executive officer who willfully uses or allows the use of specifications, competitive bid documents, proprietary competitive information, proposals, contracts, or selection information to compromise the fairness or integrity of the procurement, bidding, or contract process shall be subject to immediate dismissal, regardless of the Personnel code, any contract, or any collective bargaining agreement, and may in addition be subject to criminal prosecution.

2. The bidder assures the Department that it has no knowledge of any fact relevant to the practices addressed in Section 50-45 which may involve the contract for which the bid is submitted.

I. Insider Information

1. The Illinois Procurement Act provides:

Section 50-50. Insider information. It is unlawful for any current or former elected or appointed State official or State employee to knowingly use confidential information available only by virtue of that office or employment for actual or anticipated gain for themselves or another person.

2. The bidder assures the Department that it has no knowledge of any facts relevant to the practices addressed in Section 50-50 which may involve the contract for which the bid is submitted.

III. CERTIFICATIONS

A. The certifications hereinafter made by the bidder are each a material representation of fact upon which reliance is placed should the Department enter into the contract with the bidder. The Department may terminate the contract if it is later determined that the bidder rendered a false or erroneous certification, and the surety providing the performance bond shall be responsible for completion of the contract.

B. Bribery

1. The Illinois Procurement Code provides:

Section 50-5. Bribery.

(a) Prohibition. No person or business shall be awarded a contract or subcontract under this Code who:

(1) has been convicted under the laws of Illinois or any other state of bribery or attempting to bribe an officer or employee of the State of Illinois or any other state in that officer's or employee's official capacity; or

(2) has made an admission of guilt of that conduct that is a matter of record but has not been prosecuted for that conduct.

(b) Businesses. No business shall be barred from contracting with any unit of State or local government as a result of a conviction under this Section of any employee or agent of the business if the employee or agent is no longer employed by the business and:

(1) the business has been finally adjudicated not guilty; or

(2) the business demonstrates to the governmental entity with which it seeks to contract, and that entity finds that the commission of the offense was not authorized, requested, commanded, or performed by a director, officer, or high managerial agent on behalf of the business as provided in paragraph (2) of subsection (a) of Section 5-4 of the Criminal Code of 1961.

(c) Conduct on behalf of business. For purposes of this Section, when an official, agent, or employee of a business committed the bribery or attempted bribery on behalf of the business and in accordance with the direction or authorization of a responsible official of the business, the business shall be chargeable with the conduct.

(d) Certification. Every bid submitted to and contract executed by the State shall contain a certification by the contractor that the contractor is not barred from being awarded a contract or subcontract under this Section. A contractor who makes a false statement, material to the certification, commits a Class 3 felony.

2. The bidder certifies that it is not barred from being awarded a contract under Section 50.5.

C. Educational Loan

1. Section 3 of the Educational Loan Default Act provides:

§ 3. No State agency shall contract with an individual for goods or services if that individual is in default, as defined in Section 2 of this Act, on an educational loan. Any contract used by any State agency shall include a statement certifying that the individual is not in default on an educational loan as provided in this Section.

2. The bidder, if an individual as opposed to a corporation, partnership or other form of business organization, certifies that the bidder is not in default on an educational loan as provided in Section 3 of the Act.

D. Bid-Rigging/Bid Rotating

1. Section 33E-11 of the Criminal Code of 1961 provides:

§ 33E-11. (a) Every bid submitted to and public contract executed pursuant to such bid by the State or a unit of local government shall contain a certification by the prime contractor that the prime contractor is not barred from contracting with any unit of State or local government as a result of a violation of either Section 33E-3 or 33E-4 of this Article. The State and units of local government shall provide the appropriate forms for such certification.

(b) A contractor who makes a false statement, material to the certification, commits a Class 3 felony.

A violation of Section 33E-3 would be represented by a conviction of the crime of bid-rigging which, in addition to Class 3 felony sentencing, provides that any person convicted of this offense or any similar offense of any state or the United States which contains the same elements as this offense shall be barred for 5 years from the date of conviction from contracting with any unit of State or local government. No corporation shall be barred from contracting with any unit of State or local government as a result of a conviction under this Section of any employee or agent of such corporation if the employee so convicted is no longer employed by the corporation and: (1) it has been finally adjudicated not guilty or (2) if it demonstrates to the governmental entity with which it seeks to contract and that entity finds that the commission of the offense was neither authorized, requested, commanded, nor performed by a director, officer or a high managerial agent in behalf of the corporation.

A violation of Section 33E-4 would be represented by a conviction of the crime of bid-rotating which, in addition to Class 2 felony sentencing, provides that any person convicted of this offense or any similar offense of any state or the United States which contains the same elements as this offense shall be permanently barred from contracting with any unit of State or local government. No corporation shall be barred from contracting with any unit of State or local government. No corporation shall be barred from contracting with any unit of state or local government. No corporation shall be barred from contracting with any unit of state or local government. No corporation shall be barred from contracting with any unit of state or local government as a result of a conviction under this Section of any employee or agent of such corporation if the employee so convicted is no longer employed by the corporation and: (1) it has been finally adjudicated not guilty or (2) if it demonstrates to the governmental entity with which it seeks to contract and that entity finds that the commission of the offense was neither authorized, requested, commanded, nor performed by a director, officer or a high managerial agent in behalf of the corporation.

2. The bidder certifies that it is not barred from contracting with the Department by reason of a violation of either Section 33E-3 or Section 33E-4.

E. International Anti-Boycott

1. Section 5 of the International Anti-Boycott Certification Act provides:

§ 5. State contracts. Every contract entered into by the State of Illinois for the manufacture, furnishing, or purchasing of supplies, material, or equipment or for the furnishing of work, labor, or services, in an amount exceeding the threshold for small purchases according to the purchasing laws of this State or \$10,000.00, whichever is less, shall contain certification, as a material condition of the contract, by which the contractor agrees that neither the contractor nor any substantially-owned affiliated company is participating or shall participate in an international boycott in violation of the provisions of the U.S. Export Administration Act of 1979 or the regulations of the U.S. Department of Commerce promulgated under that Act.

2. The bidder makes the certification set forth in Section 5 of the Act.

F. Drug Free Workplace

1. The Illinois "Drug Free Workplace Act" applies to this contract and it is necessary to comply with the provisions of the "Act" if the contractor is a corporation, partnership, or other entity (including a sole proprietorship) which has 25 or more employees.

2. The bidder certifies that if awarded a contract in excess of \$5,000 it will provide a drug free workplace by:

(a) Publishing a statement notifying employees that the unlawful manufacture, distribution, dispensation, possession or use of a controlled substance, including cannabis, is prohibited in the contractor's workplace; specifying the actions that will be taken against employees for violations of such prohibition; and notifying the employee that, as a condition of employment on such contract, the employee shall abide by the terms of the statement, and notify the employer of any criminal drug statute conviction for a violation occurring in the workplace no later than five (5) days after such conviction.

(b) Establishing a drug free awareness program to inform employees about the dangers of drug abuse in the workplace; the contractor's policy of maintaining a drug free workplace; any available drug counseling, rehabilitation, and employee assistance programs; and the penalties that may be imposed upon employees for drug violations.

(c) Providing a copy of the statement required by subparagraph (1) to each employee engaged in the performance of the contract and to post the statement in a prominent place in the workplace.

(d) Notifying the Department within ten (10) days after receiving notice from an employee or otherwise receiving actual notice of the conviction of an employee for a violation of any criminal drug statute occurring in the workplace.

(e) Imposing or requiring, within 30 days after receiving notice from an employee of a conviction or actual notice of such a conviction, an appropriate personnel action, up to and including termination, or the satisfactory participation in a drug abuse assistance or rehabilitation program approved by a federal, state or local health, law enforcement or other appropriate agency.

(f) Assisting employees in selecting a course of action in the event drug counseling, treatment, and rehabilitation is required and indicating that a trained referral team is in place.

(g) Making a good faith effort to continue to maintain a drug free workplace through implementation of the actions and efforts stated in this certification.

G. Debt Delinguency

1. The Illinois Procurement Code provides:

Section 50-11 and 50-12. Debt Delinquency.

The contractor or bidder certifies that it, or any affiliate, is not barred from being awarded a contract under 30 ILCS 500. Section 50-11 prohibits a person from entering into a contract with a State agency if it knows or should know that it, or any affiliate, is delinquent in the payment of any debt to the State as defined by the Debt Collection Board. Section 50-12 prohibits a person from entering into a contract with a State agency if it, or any affiliate, has failed to collect and remit Illinois Use Tax on all sales of tangible personal property into the State of Illinois in accordance with the provisions of the Illinois Use Tax Act. The contractor further acknowledges that the contracting State agency may declare the contract void if this certification is false or if the contractor, or any affiliate, is determined to be delinquent in the payment of any debt to the State during the term of the contract.

H. Sarbanes-Oxley Act of 2002

1. The Illinois Procurement Code provides:

Section 50-60(c).

The contractor certifies in accordance with 30 ILCS 500/50-10.5 that no officer, director, partner or other managerial agent of the contracting business has been convicted of a felony under the Sarbanes-Oxley Act of 2002 or a Class 3 or Class 2 felony under the Illinois Securities Law of 1953 for a period of five years prior to the date of the bid or contract. The contractor acknowledges that the contracting agency shall declare the contract void if this certification is false.

I. Addenda

The contractor or bidder certifies that all relevant addenda have been incorporated in to this contract. Failure to do so may cause the bid to be declared unacceptable.

J. Section 42 of the Environmental Protection Act

The contractor certifies in accordance with 30 ILCS 500/50-12 that the bidder or contractor is not barred from being awarded a contract under this Section which prohibits the bidding on or entering into contracts with the State of Illinois or a State agency by a person or business found by a court or the Pollution Control Board to have committed a willful or knowing violation of Section 42 of the Environmental Protection Act for a period of five years from the date of the order. The contractor acknowledges that the contracting agency may declare the contract void if this certification is false.

K. Apprenticeship and Training Certification (Does not apply to federal aid projects)

In accordance with the provisions of Section 30-22 (6) of the Illinois Procurement Code, the bidder certifies that it is a participant, either as an individual or as part of a group program, in the approved apprenticeship and training programs applicable to each type of work or craft that the bidder will perform with its own forces. The bidder further certifies for work that will be performed by subcontract that each of its subcontractors submitted for approval either (a) is, at the time of such bid, participating in an approved, applicable apprenticeship and training program; or (b) will, prior to commencement of performance of work pursuant to this contract, begin participation in an approved apprenticeship and training program applicable to the work of the subcontract. The Department, at any time before or after award, may require the production of a copy of each applicable Certificate of Registration issued by the United States Department of Labor evidencing such participation by the contractor and any or all of its subcontractors. Applicable apprenticeship and training programs are those that have been approved and registered with the United States Department of Labor. The bidder shall list in the space below, the official name of the program sponsor holding the Certificate of Registration for all of the types of work or crafts in which the bidder is a participant and that will be performed with the bidder's forces. Types of work or craft work that will be subcontracted shall be included and listed as subcontract work. The list shall also indicate any type of work or craft job category that does not have an applicable apprenticeship or training program. The bidder is responsible for making a complete report and shall make certain that each type of work or craft job category that will be utilized on the project as reported on the Construction Employee Workforce Projection (Form BC-1256) and returned with the bid is accounted for and listed.

The requirements of this certification and disclosure are a material part of the contract, and the contractor shall require this certification provision to be included in all approved subcontracts. In order to fulfill this requirement, it shall not be necessary that an applicable program sponsor be currently taking or that it will take applications for apprenticeship, training or employment during the performance of the work of this contract.

L. Executive Order Number 1 (2007) Regarding Lobbying on Government Procurements

The bidder hereby warrants and certifies that they have complied and will comply with the requirements set forth in this Order. The requirements of this warrant and certification are a material part of the contract, and the contractor shall require this warrant and certification provision to be included in all approved subcontracts.

M. Disclosure of Business Operations in Iran

Public Act 95-0616 provides that each bid, offer, or proposal submitted for a State contract shall include a disclosure of whether or not the Company acting as the bidder, offeror, or proposing entity, or any of its corporate parents or subsidiaries, within the 24 months before submission of the bid, offer, or proposal had business operations that involved contracts with or provision of supplies or services to the Government of Iran, companies in which the Government of Iran has any direct or indirect equity share, consortiums or projects commissioned by the Government of Iran, or companies involved in consortiums or projects commissioned by the Government of Iran and either of the following conditions apply:

- (1) More than 10% of the Company's revenues produced in or assets located in Iran involve oil-related activities or mineral-extraction activities; less than 75% of the Company's revenues produced in or assets located in Iran involve contracts with or provision of oil-related or mineral-extraction products or services to the Government of Iran or a project or consortium created exclusively by that government; and the Company has failed to take substantial action.
- (2) The Company has, on or after August 5, 1996, made an investment of \$20 million or more, or any combination of investments of at least \$10 million each that in the aggregate equals or exceeds \$20 million in any 12-month period, which directly or significantly contributes to the enhancement of Iran's ability to develop petroleum resources of Iran.

The terms "Business operations", "Company", "Mineral-extraction activities", "Oil-related activities", "Petroleum resources", and "Substantial action" are all defined in the Act.

Failure to make the disclosure required by the Act shall cause the bid, offer or proposal to be considered not responsive. The disclosure will be considered when evaluating the bid, offer, or proposal or awarding the contract. The name of each Company disclosed as doing business or having done business in Iran will be provided to the State Comptroller.

Check the appropriate statement:

/___/ Company has no business operations in Iran to disclose.

/___/ Company has business operations in Iran as disclosed the attached document.

NOTICE

PA 95-0635 SUBSTANCE ABUSE PREVENTION PROGRAM (SAPP) Effective January 1, 2008

This Public Act requires that all contractors and subcontractors have a SAPP, meeting certain requirements, in place before starting work.

The as read low bidder is required to submit a correctly completed SAPP Certification Form BC 261 within seven (7) working days after the Letting. The Department will not accept a SAPP that does not meet the seven day submittal requirement and the bid will be declared not responsive. In the event the bid is declared not responsive due to failure to comply the Department may elect to cause the forfeiture of the penal sum of the bidder's proposal guaranty, may deny authorization to bid the project if re-advertised for bids and may not allow the bidder to participate on subsequent Lettings.

Submittal and approval of the bidder's SAPP is a condition of award.

The SAPP is to be submitted to the Bureau of Design & Environment, Contracts Office, Room 326, 2300 South Dirksen Parkway, Springfield, IL 62764. Voice 217-782-7806. Fax 217-785-1141. It is the bidder's responsibility to obtain confirmation of delivery.

The requirements of this Public Act are a material part of the contract, and the contractor shall require this provision to be included in all approved subcontracts. The contractor shall submit the correctly completed SAPP Certification Form BC 261 for each subcontractor with the Request for Approval of Subcontractor Form BC 260A.

TO BE RETURNED WITH BID

IV. DISCLOSURES

A. The disclosures hereinafter made by the bidder are each a material representation of fact upon which reliance is placed should the Department enter into the contract with the bidder. The Department may terminate the contract if it is later determined that the bidder rendered a false or erroneous disclosure, and the surety providing the performance bond shall be responsible for completion of the contract.

B. Financial Interests and Conflicts of Interest

1. Section 50-35 of the Illinois Procurement Code provides that all bids of more than \$10,000 shall be accompanied by disclosure of the financial interests of the bidder. This disclosed information for the successful bidder, will be maintained as public information subject to release by request pursuant to the Freedom of Information Act.

The financial interests to be disclosed shall include ownership or distributive income share that is in excess of 5%, or an amount greater than 60% of the annual salary of the Governor, of the bidding entity or its parent entity, whichever is less, unless the contractor or bidder is a publicly traded entity subject to Federal 10K reporting, in which case it may submit its 10K disclosure in place of the prescribed disclosure. If a bidder is a privately held entity that is exempt from Federal 10K reporting, but has more than 400 shareholders, it may submit the information that Federal 10K companies are required to report, and list the names of any person or entity holding any ownership share that is in excess of 5%. The disclosure shall include the names, addresses, and dollar or proportionate share of ownership of each person making the disclosure, their instrument of ownership or beneficial relationship, and notice of any potential conflict of interest resulting from the current ownership or beneficial interest of each person making the disclosure having any of the relationships identified in Section 50-35 and on the disclosure form.

In addition, all disclosures shall indicate any other current or pending contracts, proposals, leases, or other ongoing procurement relationships the bidding entity has with any other unit of state government and shall clearly identify the unit and the contract, proposal, lease, or other relationship.

2. <u>Disclosure Forms</u>. Disclosure Form A is attached for use concerning the individuals meeting the above ownership or distributive share requirements. Subject individuals should be covered each by one form. In addition, a second form (Disclosure Form B) provides for the disclosure of current or pending procurement relationships with other (non-IDOT) state agencies. **The forms must be included with each bid or incorporated by reference.**

C. Disclosure Form Instructions

Form A: For bidders that have previously submitted the information requested in Form A

The Department has retained the Form A disclosures submitted by all bidders responding to these requirements for the April 24, 1998 or any subsequent letting conducted by the Department. The bidder has the option of submitting the information again or the bidder may check the following certification statement indicating that the information previously submitted by the bidder is, as of the date of submission, current and accurate. Before checking this certification, the bidder should carefully review its prior submissions to ensure the Certification is correct. If the Bidder checks the Certification, the Bidder should proceed to Form B instructions.

CERTIFICATION STATEMENT

I have determined that the Form A disclosure information previously submitted is current and accurate, and all forms are hereby incorporated by reference in this bid. Any necessary additional forms or amendments to previously submitted forms are attached to this bid.

(Bidding Company)	
Signature of Authorized Representative	Date

Form A: For bidders who have NOT previously submitted the information requested in Form A

If the bidder is a publicly traded entity subject to Federal 10K reporting, the 10K Report may be submitted to meet the requirements of Form A. If a bidder is a privately held entity that is exempt from Federal 10K reporting, but has more than 400 shareholders, it may submit the information that Federal 10K companies are required to report, and list the names of any person or entity holding any ownership share that is in excess of 5%. If a bidder is not subject to Federal 10K reporting, the bidder must determine if any individuals are required by law to complete a financial disclosure form. To do this, the bidder should answer each of the following questions. A "YES" answer indicates Form A must be completed. If the answer to each of the following questions is "NO", then the <u>NOT APPLICABLE STATEMENT</u> on the second page of Form A must be signed and dated by a person that is authorized to execute contracts for the bidding company. Note: These questions are for assistance only and are not required to be completed.

- 1. Does anyone in your organization have a direct or beneficial ownership share of greater than 5% of the bidding entity or parent entity? YES ___ NO
- 2. Does anyone in your organization have a direct or beneficial ownership share of less than 5%, but which has a value greater than \$102,600.00? YES <u>NO</u>
- Does anyone in your organization receive more than \$102,600.00 of the bidding entity's or parent entity's distributive income? (Note: Distributive income is, for these purposes, any type of distribution of profits. An annual salary is not distributive income.) YES ____ NO ___
- 4. Does anyone in your organization receive greater than 5% of the bidding entity's or parent entity's total distributive income, but which is less than \$102,600.00? YES ____ NO ___

(Note: Only one set of forms needs to be completed <u>per person per bid</u> even if a specific individual would require a yes answer to more than one question.)

A "YES" answer to any of these questions requires the completion of Form A. The bidder must determine each individual in the bidding entity or the bidding entity's parent company that would cause the questions to be answered "Yes". Each form must be signed and dated by a person that is authorized to execute contracts for your organization. **Photocopied or stamped signatures are not acceptable**. The person signing can be, but does not have to be, the person for which the form is being completed. The bidder is responsible for the accuracy of any information provided.

If the answer to each of the above questions is "NO", then the <u>NOT APPLICABLE STATEMENT</u> on page 2 of Form A must be signed and dated by a person that is authorized to execute contracts for your company.

Form B: Identifying Other Contracts & Procurement Related Information Disclosure Form B must be completed for each bid submitted by the bidding entity. Note: Checking the <u>NOT APPLICABLE STATEMENT</u> on Form A <u>does not</u> allow the bidder to ignore Form B. Form B must be completed, checked, and dated or the bidder may be considered nonresponsive and the bid will not be accepted.

The Bidder shall identify, by checking Yes or No on Form B, whether it has any pending contracts (including leases), bids, proposals, or other ongoing procurement relationship with any other (non-IDOT) State of Illinois agency. If "No" is checked, the bidder only needs to complete the check box on the bottom of Form B. If "Yes" is checked, the bidder must do one of the following:

Option I: If the bidder did not submit an Affidavit of Availability to obtain authorization to bid, the bidder must list all non-IDOT State of Illinois agency pending contracts, leases, bids, proposals, and other ongoing procurement relationships. These items may be listed on Form B or on an attached sheet(s). Do not include IDOT contracts. Contracts with cities, counties, villages, etc. are not considered State of Illinois agency contracts and are not to be included. Contracts with other State of Illinois agencies such as the Department of Natural Resources or the Capital Development Board must be included. Bidders who submit Affidavits of Availability are suggested to use Option II.

Option II: If the bidder is required and has submitted an Affidavit of Availability in order to obtain authorization to bid, the bidder may write or type "See Affidavit of Availability" which indicates that the Affidavit of Availability is incorporated by reference and includes all non-IDOT State of Illinois agency pending contracts, leases, bids, proposals, and other ongoing procurement relationships. For any contracts that are not covered by the Affidavit of Availability, the bidder must identify them on Form B or on an attached sheet(s). These might be such things as leases.

D. Bidders Submitting More Than One Bid

Bidders submitting multiple bids may submit one set of forms consisting of all required Form A disclosures and one Form B for use with all bids. Please indicate in the space provided below the bid item that contains the original disclosure forms and the bid items which incorporate the forms by reference.

The bid submitted for letting item _____ contains the Form A disclosures or Certification Statement and the Form B disclosures. The following letting items incorporate the said forms by reference:

RETURN WITH BID/OFFER

ILLINOIS DEPARTMENT OF TRANSPORTATION

Form A Financial Information & Potential Conflicts of Interest Disclosure

Contractor Name				
Legal Address				
City, State, Zip				
Telephone Number	E	Email Address		Fax Number (if available)
(30 ILCS 500). Vendors and potential conflict of the publicly available co ended contracts. A p	s desiring to enter into a interest information as ontract file. This Form ublicly traded compa	a contract with the State specified in this Disclose A must be completed to	of Illinois ure Form. for bids in (disclos	50-35 of the Illinois Procurement Coc must disclose the financial informatio This information shall become part excess of \$10,000, and for all oper ure (or equivalent if applicable) in pstructions
		RE OF FINANCIAL IN		
terms of ownership or \$102,600.00 (60% of t	distributive income sha he Governor's salary a	re in excess of 5%, or ar	n interest [.] es of this	interest in the BIDDER (or its parent) ir which has a value of more than form as necessary and attach a ts)
	pe or print information			<u></u>
NAME:				
ADDRESS				
Type of owners	hip/distributable income	e share:		
stock % or \$ value of o	sole proprietorship wnership/distributable inc	Partnership ome share:		other: (explain on separate sheet):

2. Disclosure of Potential Conflicts of Interest. Check "Yes" or "No" to indicate which, if any, of the following potential conflict of interest relationships apply. If the answer to any question is "Yes", please attach additional pages and describe.

(a) State employment, currently or in the previous 3 years, including contractual employment of services. Yes ___No ___

If your answer is yes, please answer each of the following questions.

- 1. Are you currently an officer or employee of either the Capitol Development Board or the Illinois Toll Highway Authority? Yes ____No ___
- Are you currently appointed to or employed by any agency of the State of Illinois? If you are currently appointed to or employed by any agency of the State of Illinois, and your annual salary exceeds \$102,600.00, (60% of the Governor's salary as of 7/1/07) provide the name the State agency for which you are employed and your annual salary.

RETURN WITH BID/OFFER

- If you are currently appointed to or employed by any agency of the State of Illinois, and your annual salary exceeds \$102,600.00, (60% of the Governor's salary as of 7/1/07) are you entitled to receive (i) more than 7 1/2% of the total distributable income of your firm, partnership, association or corporation, or (ii) an amount in excess of the salary of the Governor? Yes ____No ___
- 4. If you are currently appointed to or employed by any agency of the State of Illinois, and your annual salary exceeds \$102,600.00, (60% of the Governor's salary as of 7/1/07) are you and your spouse or minor children entitled to receive (i) more than 15 % in the aggregate of the total distributable income of your firm, partnership, association or corporation, or (ii) an amount in excess of 2 times the salary of the Governor? Yes ____No ___
- (b) State employment of spouse, father, mother, son, or daughter, including contractual employment services in the previous 2 years.

Yes <u>No</u>

If your answer is yes, please answer each of the following questions.

- 1. Is your spouse or any minor children currently an officer or employee of the Capitol Development Board or the Illinois Toll Highway Authority? Yes ____No ___
- 2. Is your spouse or any minor children currently appointed to or employed by any agency of the State of Illinois? If your spouse or minor children is/are currently appointed to or employed by any agency of the State of Illinois, and his/her annual salary exceeds \$102,600.00, (60 % of the Governor's salary as of 7/1/07) provide the name of your spouse and/or minor children, the name of the State agency for which he/she is employed and his/her annual salary.
- 3. If your spouse or any minor children is/are currently appointed to or employed by any agency of the State of Illinois, and his/her annual salary exceeds \$102,600.00, (60% of the salary of the Governor as of 7/1/07) are you entitled to receive (i) more then 71/2% of the total distributable income of your firm, partnership, association or corporation, or (ii) an amount in excess of the salary of the Governor? Yes No ___
- 4. If your spouse or any minor children are currently appointed to or employed by any agency of the State of Illinois, and his/her annual salary exceeds \$102,600.00, (60% of the Governor's salary as of 7/1/07) are you and your spouse or minor children entitled to receive (i) more than 15 % in the aggregate of the total distributable income of your firm, partnership, association or corporation, or (ii) an amount in excess of 2 times the salary of the Governor?

Yes No

(c) Elective status; the holding of elective office of the State of Illinois, the government of the United States, any unit of local government authorized by the Constitution of the State of Illinois or the statutes of the State of Illinois currently or in the previous 3 years.
Yes ____No ___

(d) Relationship to anyone holding elective office currently or in the previous 2 years; spouse, father, mother, son, or daughter. Yes ____No ___

- (e) Appointive office; the holding of any appointive government office of the State of Illinois, the United States of America, or any unit of local government authorized by the Constitution of the State of Illinois or the statutes of the State of Illinois, which office entitles the holder to compensation in excess of the expenses incurred in the discharge of that office currently or in the previous 3 years. Yes ____No ___
- (f) Relationship to anyone holding appointive office currently or in the previous 2 years; spouse, father, mother, son, or daughter. Yes <u>No</u>

(g) Employment, currently or in the previous 3 years, as or by any registered lobbyist of the State government. Yes ____No ___

RETURN WITH BID/OFFER

- (h) Relationship to anyone who is or was a registered lobbyist in the previous 2 years; spouse, father, mother, son, or daughter.
 Yes ___No ___
- (i) Compensated employment, currently or in the previous 3 years, by any registered election or reelection committee registered with the Secretary of State or any county clerk of the State of Illinois, or any political action committee registered with either the Secretary of State or the Federal Board of Elections. Yes No

(j) Relationship to anyone; spouse, father, mother, son, or daughter; who was a compensated employee in the last 2 years by any registered election or re-election committee registered with the Secretary of State or any county clerk of the State of Illinois, or any political action committee registered with either the Secretary of State or the Federal Board of Elections.

Yes No ____

APPLICABLE STATEMENT

This Disclosure Form A is submitted on behalf of the INDIVIDUAL named on previous page.

Completed by:

Signature of Individual or Authorized Representative

Date

NOT APPLICABLE STATEMENT

I have determined that no individuals associated with this organization meet the criteria that would require the completion of this Form A.

This Disclosure Form A is submitted on behalf of the CONTRACTOR listed on the previous page.

Signature of Authorized Representative

Date

ILLINOIS DEPARTMENT OF TRANSPORTATION

Form B Other Contracts & Procurement Related Information Disclosure

Contractor Name		
Legal Address		
5		
City, State, Zip		
Telephone Number	Email Address	Fax Number (if available)

Disclosure of the information contained in this Form is required by the Section 50-35 of the Illinois Procurement Act (30 ILCS 500). This information shall become part of the publicly available contract file. This Form B must be completed for bids in excess of \$10,000, and for all open-ended contracts.

DISCLOSURE OF OTHER CONTRACTS AND PROCUREMENT RELATED INFORMATION

1. Identifying Other Contracts & Procurement Related Information. The BIDDER shall identify whether it has any pending contracts (including leases), bids, proposals, or other ongoing procurement relationship with any other State of Illinois agency: Yes No

If "No" is checked, the bidder only needs to complete the signature box on the bottom of this page.

2. If "Yes" is checked. Identify each such relationship by showing State of Illinois agency name and other descriptive information such as bid or project number (attach additional pages as necessary). SEE DISCLOSURE FORM INSTRUCTIONS:

THE FOLLOWING STATEMENT MUST BE CHECKED

 Signature of Authorized Representative	Date

SPECIAL NOTICE TO CONTRACTORS

The following requirements of the Illinois Department of Human Rights' Rules and Regulations are applicable to bidders on all construction contracts advertised by the Illinois Department of Transportation:

CONSTRUCTION EMPLOYEE UTILIZATION PROJECTION

- (a) All bidders on construction contracts shall complete and submit, along with and as part of their bids, a Bidder's Employee Utilization Form (Form BC-1256) setting forth a projection and breakdown of the total workforce intended to be hired and/or allocated to such contract work by the bidder including a projection of minority and female employee utilization in all job classifications on the contract project.
- (b) The Department of Transportation shall review the Employee Utilization Form, and workforce projections contained therein, of the contract awardee to determine if such projections reflect an underutilization of minority persons and/or women in any job classification in accordance with the Equal Employment Opportunity Clause and Section 7.2 of the Illinois Department of Human Rights' Rules and Regulations for Public Contracts adopted as amended on September 17, 1980. If it is determined that the contract awardee's projections reflect an underutilization of minority persons and/or women in any job classification, it shall be advised in writing of the manner in which it is underutilizing and such awardee shall be considered to be in breach of the contract unless, prior to commencement of work on the contract project, it submits revised satisfactory projections or an acceptable written affirmative action plan to correct such underutilization including a specific timetable geared to the completion stages of the contract.
- (c) The Department of Transportation shall provide to the Department of Human Rights a copy of the contract awardee's Employee Utilization Form, a copy of any required written affirmative action plan, and any written correspondence related thereto. The Department of Human Rights may review and revise any action taken by the Department of Transportation with respect to these requirements.



Contract No. 78052 JEFFERSON County Section 16I-1 Route FAP 821 District 9 Construction Funds

PART I. IDENTIFICATION

Dept. Human Rights #__

_____ Duration of Project: _____

Name of Bidder:

APPRENTICES ON THE JOB TRAINEES

PART II. WORKFORCE PROJECTION

A. The undersigned bidder has analyzed minority group and female populations, unemployment rates and availability of workers for the location in which this contract work is to be performed, and for the locations from which the bidder recruits employees, and hereby submits the following workforce projection including a projection for minority and female employee utilization in all job categories in the workforce to be allocated to this contract:

TOTAL Workforce Projection for Contract									1	CURRENT EMPLOYEES TO BE ASSIGNED									
		MINORITY EMPLOYEES					TRAINEES				TO CONTRACT								
JOB	TO	TAL							*OTHER		APP	PREN- ON THE J			TOTAL		1	MINC	RITY
CATEGORIES		OYEES		ACK	HISP			NOR.	TIC		TRAINEES			EMPLOYEES				DYEES	
	М	F	М	F	М	F	Μ	F	М	F	Μ	F		Μ	F		М	F	
OFFICIALS (MANAGERS)																			
SUPERVISORS																			
FOREMEN																			
CLERICAL																			
EQUIPMENT OPERATORS																			
MECHANICS																			
TRUCK DRIVERS																			
IRONWORKERS																			
CARPENTERS																			
CEMENT MASONS																			
ELECTRICIANS																			
PIPEFITTERS, PLUMBERS																			
PAINTERS																			
LABORERS, SEMI-SKILLED																			
LABORERS, UNSKILLED																			
TOTAL																			
TABLE C							-	Г		FOP			IENT US						
TOTAL Training Projection for Contract							4			FUR	ושט								
EMPLOYEES		TAL	 .	*OTHER															
IN		OYEES		ACK		ANIC		NOR.	4										
TRAINING M F			Μ	F	Μ	F	Μ	F											

* Other minorities are defined as Asians (A) or Native Americans (N). Please specify race of each employee shown in Other Minorities column.

BC 1256 (Rev. 12/11/07)

Note: See instructions on page 2

Contract No. 78052 **JEFFERSON** County Section 16I-1 Route FAP 821 **District 9 Construction Funds**

PART II. WORKFORCE PROJECTION - continued

B. Included in "Total Employees" under Table A is the total number of new hires that would be employed in the event the undersigned bidder is awarded this contract.

The undersigned bidder projects that: (number) ____ _____ new hires would be recruited from the area in which the contract project is located; and/or (number) new hires would be recruited from the area in which the bidder's principal

office or base of operation is located.

C. Included in "Total Employees" under Table A is a projection of numbers of persons to be employed directly by the undersigned bidder as well as a projection of numbers of persons to be employed by subcontractors.

___ persons will The undersigned bidder estimates that (number) be directly employed by the prime contractor and that (number) ______ persons will be employed by subcontractors.

PART III. AFFIRMATIVE ACTION PLAN

- A. The undersigned bidder understands and agrees that in the event the foregoing minority and female employee utilization projection included under **PART II** is determined to be an underutilization of minority persons or women in any job category, and in the event that the undersigned bidder is awarded this contract, he/she will, prior to commencement of work, develop and submit a written Affirmative Action Plan including a specific timetable (geared to the completion stages of the contract) whereby deficiencies in minority and/or female employee utilization are corrected. Such Affirmative Action Plan will be subject to approval by the contracting agency and the Department of Human Rights.
- B. The undersigned bidder understands and agrees that the minority and female employee utilization projection submitted herein, and the goals and timetable included under an Affirmative Action Plan if required, are deemed to be part of the contract specifications.

Company _____

Address _____

NOTICE REGARDING SIGNATURE

The Bidder's signature on the Proposal Signature Sheet will constitute the signing of this form. The following signature block needs to be completed if revisions are required.

Signature:

_____ Title: _____ Date: _____

Telephone Number _____

All tables must include subcontractor personnel in addition to prime contractor personnel. Instructions:

- Table A -Include both the number of employees that would be hired to perform the contract work and the total number currently employed (Table B) that will be allocated to contract work, and include all apprentices and on-the-job trainees. The "Total Employees" column should include all employees including all minorities, apprentices and on-the-job trainees to be employed on the contract work.
- Include all employees currently employed that will be allocated to the contract work including any apprentices and on-the-job trainees Table B currently employed.
- Table C -Indicate the racial breakdown of the total apprentices and on-the-job trainees shown in Table A.

BC-1256 (Rev. 12/11/07)

Contract No. 78052 JEFFERSON County Section 16I-1 Route FAP 821 District 9 Construction Funds

PROPOSAL SIGNATURE SHEET

The undersigned bidder hereby makes and submits this bid on the subject Proposal, thereby assuring the Department that all requirements of the Invitation for Bids and rules of the Department have been met, that there is no misunderstanding of the requirements of paragraph 3 of this Proposal, and that the contract will be executed in accordance with the rules of the Department if an award is made on this bid.

	Firm Name	
(IF AN INDIVIDUAL)		
	Firm Name	
(IF A CO-PARTNERSHIP)		
````		
		Name and Address of All Members of the Firm:
_		
_		
	Corporate Name	
	Ву	Signature of Authorized Representative
		Signature of Authorized Representative
		Typed or printed name and title of Authorized Representative
(IF A CORPORATION)	Attest	
(IF A JOINT VENTURE, USE THIS SECTION		Signature
FOR THE MANAGING PARTY AND THE SECOND PARTY SHOULD SIGN BELOW)	Business Address	
	Corporate Name	
	Ву	
		Signature of Authorized Representative
		Typed or printed name and title of Authorized Representative
(IF A JOINT VENTURE)	Attest	
	,	Signature
	Business Address	
If more than two parties are in the joint venture	e, please attach an ac	dditional signature sheet.



Division of Highways Proposal Bid Bond (Effective November 1, 1992)

(Ellective November 1, 1992

Item No.

Letting Date

KNOW ALL MEN BY THESE PRESENTS, That We

as PRINCIPAL, and

as SURETY, are

held jointly, severally and firmly bound unto the STATE OF ILLINOIS in the penal sum of 5 percent of the total bid price, or for the amount specified in Article 102.09 of the "Standard Specifications for Road and Bridge Construction" in effect on the date of invitation for bids, whichever is the lesser sum, well and truly to be paid unto said STATE OF ILLINOIS, for the payment of which we bind ourselves, our heirs, executors, administrators, successors and assigns.

THE CONDITION OF THE FOREGOING OBLIGATION IS SUCH, that whereas, the PRINCIPAL has submitted a bid proposal to the STATE OF ILLINOIS, acting through the Department of Transportation, for the improvement designated by the Transportation Bulletin Item Number and Letting Date indicated above.

NOW, THEREFORE, if the Department shall accept the bid proposal of the PRINCIPAL; and if the PRINCIPAL shall, within the time and as specified in the bidding and contract documents, submit a DBE Utilization Plan that is accepted and approved by the Department; and if, after award by the Department, the PRINCIPAL shall enter into a contract in accordance with the terms of the bidding and contract documents including evidence of the required insurance coverages and providing such bond as specified with good and sufficient surety for the faithful performance of such contract and for the prompt payment of labor and material furnished in the prosecution thereof; or if, in the event of the failure of the PRINCIPAL to make the required DBE submission or to enter into such contract and to give the specified bond, the PRINCIPAL pays to the Department the difference not to exceed the penalty hereof between the amount specified in the bid proposal and such larger amount for which the Department may contract with another party to perform the work covered by said bid proposal, then this obligation shall be null and void, otherwise, it shall remain in full force and effect.

IN THE EVENT the Department determines the PRINCIPAL has failed to comply with any requirement as set forth in the preceding paragraph, then Surety shall pay the penal sum to the Department within fifteen (15) days of written demand therefor. If Surety does not make full payment within such period of time, the Department may bring an action to collect the amount owed. Surety is liable to the Department for all its expenses, including attorney's fees, incurred in any litigation in which it prevails either in whole or in part.

In TESTIMONY WHEREOF, the said PRINCIPAL and the said SURETY have caused this instrument to be signed by

their respective officers this	day of		A.D.,	·
PRINCIPAL				
(Company Na	ame)		(Company N	lame)
By:		By:		
(Signatu	re & Title)		(Signature of Att	orney-in-Fact)
Notary Certification for Principal and STATE OF ILLINOIS,	l Surety			
County of				
l,		, a Notary Put	blic in and for said County,	do hereby certify that
		and		
	(Insert names of individuals	signing on behalf of PRI	NCIPAL & SURETY)	
who are each personally known to n and SURETY, appeared before me and voluntary act for the uses and p	ne to be the same persons withis day in person and acknown	vhose names are subscr	ibed to the foregoing instru	ment on behalf of PRINCIPAL
Given under my hand and not	arial seal this	day of		A.D.
My commission expires				
			Notar	y Public
In lieu of completing the above sec marking the check box next to the s and the Principal and Surety are firm	Signature and Title line beld	w, the Principal is ensur	ing the identified electronic	c bid bond has been executed
Electronic Bid Bond ID#	Company / Bidder	Name	Sigr	nature and Title
				PDE 256P (Pov 10/24/07)

BDE 356B (Rev. 10/24/07)

# **PROPOSAL ENVELOPE**



# PROPOSALS

for construction work advertised for bids by the Illinois Department of Transportation

Item No.	Item No.
-	Item No.

Submitted By:

ame:	
ddress:	
hone No.	

Bidders should use an IDOT proposal envelope or affix this form to the front of a 10" x 13" envelope for the submittal of bids. If proposals are mailed, they should be enclosed in a second or outer envelope addressed to:

Engineer of Design and Environment - Room 326 Illinois Department of Transportation 2300 South Dirksen Parkway Springfield, Illinois 62764

# NOTICE

Individual bids, including Bid Bond and/or supplemental information if required, should be securely stapled.

# **CONTRACTOR OFFICE COPY OF CONTRACT SPECIFICATIONS**

# NOTICE

None of the following material needs to be returned with the bid package unless the special provisions require documentation and/or other information to be submitted.

Contract No. 78052 JEFFERSON County Section 16I-1 Route FAP 821 District 9 Construction Funds





# **NOTICE TO BIDDERS**

- 1. TIME AND PLACE OF OPENING BIDS. Sealed proposals for the improvement described herein will be received by the Department of Transportation at the Harry R. Hanley Building, 2300 South Dirksen Parkway, in Springfield, Illinois until 10:00 o'clock a.m., April 25, 2008. All bids will be gathered, sorted, publicly opened and read in the auditorium at the Department of Transportation's Harry R. Hanley Building shortly after the 10:00 a.m. cut off time.
- 2. DESCRIPTION OF WORK. The proposed improvement is identified and advertised for bids in the Invitation for Bids as:

Contract No. 78052 JEFFERSON County Section 16I-1 Route FAP 821 District 9 Construction Funds

Reinforced concrete overlay on the existing structure carrying IL Route 15 over Bear Creek (SN 041-0028) located 1 mile west of Markham City.

- 3. INSTRUCTIONS TO BIDDERS. (a) This Notice, the invitation for bids, proposal and letter of award shall, together with all other documents in accordance with Article 101.09 of the Standard Specifications for Road and Bridge Construction, become part of the contract. Bidders are cautioned to read and examine carefully all documents, to make all required inspections, and to inquire or seek explanation of the same prior to submission of a bid.
  - (b) State law, and, if the work is to be paid wholly or in part with Federal-aid funds, Federal law requires the bidder to make various certifications as a part of the proposal and contract. By execution and submission of the proposal, the bidder makes the certification contained therein. A false or fraudulent certification shall, in addition to all other remedies provided by law, be a breach of contract and may result in termination of the contract.
- 4. AWARD CRITERIA AND REJECTION OF BIDS. This contract will be awarded to the lowest responsive and responsible bidder considering conformity with the terms and conditions established by the Department in the rules, Invitation for Bids and contract documents. The issuance of plans and proposal forms for bidding based upon a prequalification rating shall not be the sole determinant of responsibility. The Department reserves the right to determine responsibility at the time of award, to reject any or all proposals, to readvertise the proposed improvement, and to waive technicalities.

By Order of the Illinois Department of Transportation

Milton R. Sees, Secretary

BD 351 (Rev. 01/2003)

# INDEX

# FOR SUPPLEMENTAL SPECIFICATIONS AND RECURRING SPECIAL PROVISIONS

#### Adopted January 1, 2008

This index contains a listing of SUPPLEMENTAL SPECIFICATIONS and frequently used RECURRING SPECIAL PROVISIONS.

# ERRATA Standard Specifications for Road and Bridge Construction (Adopted 1-1-07) (Revised 1-1-08)

#### SUPPLEMENTAL SPECIFICATIONS

Std. Sp		ge No.
205	Embankment	1
251	Mulch	2
253	Planting Woody Plants	3
280	Temporary Erosion Control	
443	Reflective Crack Control Treatment	6
502	Excavation for Structures	9
503	Concrete Structures	10
505	Steel Structures	11
540	Box Culverts	12
633	Removing and Reerecting Guardrail and Terminals	13
672	Sealing Abandoned Water Wells	
701	Work Zone Traffic Control and Protection	15
838	Breakaway Devices	
1004	Coarse Aggregates	17
1020	Portland Cement Concrete	18
1022	Concrete Curing Materials	20
1042	Precast Concrete Products	21
1062	Reflective Crack Control System	22
1069	Pole and Tower	24
1081	Materials for Planting	27
1083	Elastomeric Bearings	
1102	Hot-Mix Asphalt Equipment	

# RECURRING SPECIAL PROVISIONS

The following RECURRING SPECIAL PROVISIONS indicated by an "X" are applicable to this contract and are included by reference:

CHE	CK	SHEET # PAGE	NO.
1		Additional State Requirements For Federal-Aid Construction Contracts	
		(Eff. 2-1-69) (Rev. 1-1-07)	31
2		Subletting of Contracts (Federal-Aid Contracts) (Eff. 1-1-88) (Rev. 5-1-93)	33
3	Х	EEO (Eff. 7-21-78) (Rev. 11-18-80)	34
4	Х	Specific Equal Employment Opportunity Responsibilities	
		Non Federal-Aid Contracts (Eff. 3-20-69) (Rev. 1-1-94)	44
5	Х	Required Provisions - State Contracts (Eff. 4-1-65) (Rev. 1-1-07)	49
6		Reserved	54
7		Reserved	55
8		Haul Road Stream Crossings, Other Temporary Stream Crossings, and	
		In-Stream Work Pads (Eff. 1-2-92) (Rev. 1-1-98)	56
9		Construction Layout Stakes Except for Bridges (Eff. 1-1-99) (Rev. 1-1-07)	57
10		Construction Layout Stakes (Eff. 5-1-93) (Rev. 1-1-07)	60
11		Use of Geotextile Fabric for Railroad Crossing (Eff. 1-1-95) (Rev. 1-1-07)	
12		Subsealing of Concrete Pavements (Eff. 11-1-84) (Rev. 1-1-07)	65
13		Hot-Mix Asphalt Surface Removal (Cold Milling) (Eff. 11-1-87) (Rev. 1-1-07)	69
14		Pavement and Shoulder Resurfacing (Eff. 2-1-00) (Rev. 1-1-07)	71
15		PCC Partial Depth Hot-Mix Asphalt Patching (Eff. 1-1-98) (Rev. 1-1-07)	72
16		Patching with Hot-Mix Asphalt Overlay Removal (Eff. 10-1-95) (Rev. 1-1-07)	74
17		Polymer Concrete (Eff. 8-1-95) (Rev. 1-1-08)	75
18		PVC Pipeliner (Eff. 4-1-04) (Rev. 1-1-07)	77
19		Pipe Underdrains (Eff. 9-9-87) (Rev. 1-1-07)	78
20		Guardrail and Barrier Wall Delineation (Eff. 12-15-93) (Rev. 1-1-97)	79
21		Bicycle Racks (Eff. 4-1-94) (Rev. 1-1-07)	83
22		Temporary Modular Glare Screen System (Eff. 1-1-00) (Rev. 1-1-07)	85
23	Х	Temporary Portable Bridge Traffic Signals (Eff. 8-1-03) (Rev. 1-1-07)	87
24		Work Zone Public Information Signs (Eff. 9-1-02) (Rev. 1-1-07)	89
25		Night Time Inspection of Roadway Lighting (Eff. 5-1-96)	90
26		English Substitution of Metric Bolts (Eff. 7-1-96)	91
27		English Substitution of Metric Reinforcement Bars (Eff. 4-1-96) (Rev. 1-1-03)	92
28		Calcium Chloride Accelerator for Portland Cement Concrete (Eff. 1-1-01)	93
29		Quality Control of Concrete Mixtures at the Plant-Single A	
		(Eff. 8-1-00) (Rev. 1-1-04)	94
30		Quality Control of Concrete Mixtures at the Plant-Double A	
		(Éff. 8-1-00) (Rev. 1-1-04)	100
31		Quality Control/Quality Assurance of Concrete Mixtures	
		(Eff. 4-1-92) (Rev. 1-1-07)	108

# TABLE OF CONTENTS

LOCATION OF PROJECT	1
DESCRIPTION OF PROJECT	1
UTILITIES	1
TRAFFIC CONTROL PLAN	1
PORTABLE CHANGEABLE MESSAGE SIGNS	2
TWO WEEK NOTIFICATION PRIOR TO STARTING WORK	3
PARTIAL DEPTH PAVEMENT PATCHING	3
PROTECTION OF TRAFFIC DURING HYDRO-SCARIFICATION	4
BRIDGE DECK HYDRO-SCARIFICATION	4
CONCRETE WEARING SURFACE ON SLAB	5
POLYMER MODIFIED PORTLAND CEMENT MORTAR	12
DECK SLAB REPAIR	16
AUTOMATED FLAGGER ASSISTANCE DEVICES (BDE)	21
CEMENT (BDE)	22
ENGINEER'S FIELD OFFICE (LONG DISTANCE BILL) (BDE)	25
EQUIPMENT RENTAL RATES (BDE)	25
PAYMENTS TO SUBCONTRACTORS (BDE)	26
REFLECTIVE SHEETING ON CHANNELIZING DEVICES (BDE)	27
REINFORCEMENT BARS (BDE)	28
SUBCONTRACTOR MOBILIZATION PAYMENTS (BDE)	29
WORKING DAYS (BDE)	30

# STATE OF ILLINOIS

# SPECIAL PROVISIONS

The following Special Provisions supplement the "Standard Specifications for Road and Bridge Construction," adopted January 1, 2007, the latest edition of the "Manual on Uniform Traffic Control Devices for Streets and Highways," and the "Manual of Test Procedures for Materials" in effect on the date of invitation for bids, and the Supplemental Specifications and Recurring Special Provisions indicated on the Check Sheet included herein which apply to and govern the construction of FAP Route 821 (IL 15); Section 16I-1; in Jefferson County; Contract 78052 and in case of conflict with any part or parts of said Specifications, the said Special Provisions shall take precedence and shall govern.

# LOCATION OF PROJECT

Structure 041-0028 carries IL 15 over Bear Creek at 1 mile west of Markam City in Jefferson County.

# DESCRIPTION OF PROJECT

The work consists of construction of a reinforced concrete overlay on the structure, with a partial depth pavement patch at each end of the structure.

# UTILITIES

No utilities are attached to the structure.

Additional utility information may be obtained by calling the "Joint Utility Location Information for Excavators" phone number, 800-892-0123.

The project is located in Webber Township, Section 15, T 2 S, R 4 E.

# TRAFFIC CONTROL PLAN

Effective 1985 Revised 2/17/99

Traffic control shall be in accordance with the applicable sections of the Standard Specifications for Road and Bridge Construction, the guidelines contained in the National Manual on Uniform Traffic Control Devices for Streets and Highways, the Supplemental Specifications, these Special Provisions, and any special details and highway standards contained herein and in the plans. Special attention is called to Articles 107.09 and 107.14 of the Standard Specifications for Road and Bridge Construction and the following traffic control related (1) Highway Standards; (2) Special Provisions, (3) Supplemental and Recurring Special Provisions.

FAP 821 (IL 15) Section 16I-1 Jefferson County Contract 78052

- 1. Standards: 701201 701311 701316 701901
- 2. Special Provisions: Automated Flagger Assistance Device Portable Changeable Message Signs
- 3. Supplemental and Recurring Special Provisions: Temporary Portable Bridge Traffic Signals

Traffic control standards shall be applied as directed by the Engineer. Suggested applications for each standard are as follow:

- <u>701201</u> This standard should be applied during mobilization or other miscellaneous operations which require encroachment of any equipment, vehicles, or men within 2' of the edge of pavement.
- <u>701311</u> This standard should be used for pavement marking or other continuous or intermittent moving operations where the average speed is greater than 3 mph.
- <u>701316</u> This standard should be used when the road is limited to one-lane traffic for staged bridge repairs.

During the entire construction period, the road shall be kept open to traffic as follows:

(a) The roadway shall be kept open to at least one lane of traffic at all times, and to two lanes of traffic to the greatest extent possible.

(b) Access to all public roads and private entrances shall be maintained during all stages of the work.

If at any time the signs are in place but not applicable, they shall be turned from the view of motorists or covered as directed by the Engineer.

# PORTABLE CHANGEABLE MESSAGE SIGNS

This work consists of furnishing, placing, and maintaining changeable message signs according to Standard Specifications and the following:

Two changeable message signs shall be required. Message signs must be in place and operational for a minimum of 14 calendar days prior to a lane closure. The sign shall state the day work will begin and delays are possible. The exact message shall be approved by the Engineer.

The Contractor may be required to relocate each sign multiple times during the contract at his or her expense. The exact location of the placement of signs shall be determined in the field by the Engineer.

The furnishing, placing, and maintaining of the portable changeable message signs shall be paid for per calendar month as CHANGEABLE MESSAGE SIGN.

#### TWO WEEK NOTIFICATION PRIOR TO STARTING WORK

Effective December 2005

Revise the first sentence of Article 107.09 Public Convenience and Safety to the following "The Contractor shall notify the Engineer at least 14 days in advance of starting any construction work.

This additional notification is required so that the public can be notified of the pending construction.

#### PARTIAL DEPTH PAVEMENT PATCHING

Description. This work shall consist of partial depth removal of the existing pavement structure, and replacement with hot-mix asphalt or concrete at the locations shown in the plans, or as directed by the Engineer. This work does not include partial depth patching on bridge decks.

<u>Materials.</u> The bituminous prime coat and hot-mix asphalt shall be according to Section 406 of the Standard Specifications. The mixture for the hot-mix asphalt for partial depth patches shall be binder of the same type as the proposed resurfacing. Portland cement concrete shall be according to Section 1020.

Equipment. The machine used for milling shall be a self-propelled milling machine capable of milling to the specified depth without damaging the adjacent pavement that is to remain in place. A wheel saw according to Article 442.03 (e) of the Standard Specifications may also be used for partial depth pavement removal. When required, the concrete saw shall be according to Article 442.03 (d) of the Standard Specifications, except it shall be equipped with a blade of sufficient diameter to saw the pavement to the thickness required in the plans. Rollers used to compact the hot-mix asphalt shall be according to Article 442.03 of the Standard Specifications. Cleaning equipment shall be a mechanical sweeper according to Article 1101.03 of the Standard Specifications or air equipment capable of applying compressed air, at a minimum 690 kPa (100 psi), and shall have sufficient flow rate to remove all disturbed pavement debris. Air equipment shall meet the requirements of ASTM D 4285.

#### **Construction Requirements**

<u>General</u>. Disposal of waste materials shall be according to Article 202.03 of the Standard Specifications.

Partial depth removal of the pavement shall be accomplished by the use of a milling machine and/or the wheel saw. The minimum patch dimension shall be 2 feet X 2 feet. Debris from the milling or wheel saw operation shall be removed from the patch area by air equipment or mechanical sweeper and shall remove all disturbed pavement debris and any loose and/or unsound concrete. Exposed reinforcement shall be removed back to the point where the steel is in contact with sound PCC concrete. Where high steel is encountered, the depth of milling may be reduced as directed by the Engineer.

When the Engineer determines the exposed pavement will be suitable for a partial depth patch and hot-mix asphalt will be used, a bituminous prime coat shall be applied according to Article 406.05(b) of the Standard Specifications.

The prepared patch shall be filled with hot-mix asphalt with a maximum lift thickness of 3 inches. Where more than one lift is needed, the top lift shall be a minimum of 2 inches thick. The hot-mix asphalt shall be compacted to the satisfaction of the Engineer.

Hot-mix asphalt patches opened to traffic which are high or become rough by rutting, shoving, or heaving shall be corrected by trimming off high areas and/or filling depressions. Filled areas shall be rolled again. Trimming high patches or filling in depressions on rough patches shall be at the Contractor's expense.

When the Engineer determines the exposed pavement will not be suitable for a partial depth patch, or removal is one half or more of the pavement thickness, the Contractor shall remove the remaining portion of the pavement and place a full depth patch according to Section 442 of the Standard Specifications. Full depth patches will be paid for according to Article 109.04 of the Standard Specifications. The partial removal shall be included in the cost of the full depth patch.

<u>Method of Measurement.</u> Partial depth patches will be measured in place and the area computed in square yards.

<u>Basis of Payment.</u> Partial depth patching will be paid for at the contract unit price per square yard for PAVEMENT PATCHING (PARTIAL DEPTH) which price shall include pavement removal, hot-mix asphalt or concrete, and all other materials and work necessary to complete the patch.

#### PROTECTION OF TRAFFIC DURING HYDRO-SCARIFICATION

The Contractor shall protect the traffic from flying objects and/or materials. The Contractor's method of protection shall be subject to the approval of the Engineer and the cost shall be included in BRIDGE DECK HYDRO-SCARIFICATION, 1".

#### BRIDGE DECK HYDRO-SCARIFICATION

Any additional work required to assure that all deteriorated or de-bonded concrete for partial depth repairs is removed, as determined by the Engineer, will be included in the cost of BRIDGE DECK HYDROSCARIFICATION, 1".

There shall be no traffic allowed on the scarified surface.

#### CONCRETE WEARING SURFACE ON SLAB

<u>Description</u>. This work shall consist of the preparation of the existing concrete bridge deck and the construction of a concrete overlay to the specified thickness. The minimum thickness of the overlay shall be 5 in.

<u>Materials</u>. The concrete wearing surface shall meet the requirements for class BS concrete according to Section 1020 of the Standard Specifications except the 14 day mix design shall be replaced by a 28 day mix design with a compressive strength of 5000 psi (34,500 kPa) and a design flexural strength of 800 psi (5,500 kPa).

<u>Equipment:</u> The equipment used shall be subject to the approval of the Engineer and shall meet the following requirements:

- (a) Surface Preparation Equipment. Surface preparation equipment shall be according to the applicable portions of Section 1100 and the following:
  - (1) Sawing Equipment. Sawing equipment shall be a concrete saw capable of sawing concrete to the specified depth.
  - (2) Mechanical Blast Cleaning Equipment. Mechanical blast cleaning may be performed by high-pressure waterblasting or shotblasting. Mechanical blast cleaning equipment shall be capable of removing weak concrete at the surface, including the microfractured concrete surface layer remaining as a result of mechanical scarification, and shall have oil traps.

Mechanical high-pressure waterblasting equipment shall be mounted on a wheeled carriage and shall include multiple nozzles mounted on a rotating assembly. The distance between the nozzles and the deck surface shall be kept constant and the wheels shall maintain contact with the deck surface during operation.

(3) Hand-Held Blast Cleaning Equipment. Blast cleaning using hand-held equipment may be performed by high-pressure waterblasting or abrasive blasting. Hand-held blast cleaning equipment shall have oil traps.

Hand-held high-pressure waterblasting equipment that is used in areas inaccessible to mechanical blast cleaning equipment shall have a minimum pressure of 7,000 psi (48 MPa).

(4) Hydro-Scarification Equipment. The hydro-scarification equipment shall consist of filtering and pumping units operating with a computerized, self-propelled robotic machine with gauges and settings that can be easily verified. The equipment shall use potable water according to Section 1002. Operation of the equipment shall be performed and supervised by qualified personnel certified by the equipment manufacturer. Evidence of certification shall be presented to the Engineer. The equipment shall be capable of removing concrete to the specified depth and be capable of removing rust and old concrete particles from exposed reinforcement bars. The hydro-scarification equipment shall be calibrated before being used and shall operate at a uniform pressure sufficient to remove the specified depth of concrete in a timely manner.

- (5) Vacuum Cleanup Equipment. The equipment shall be equipped with fugitive dust control devices capable of removing wet debris and water all in the same pass. Vacuum equipment shall also be capable of washing the deck with pressurized water prior to the vacuum operation to dislodge all debris and slurry from the deck surface.
- (6) Power-Driven Hand Tools. Power-driven hand tools will be permitted including jackhammers lighter than the nominal 45 lb. (20 kg) class. Jackhammers or chipping hammers shall not be operated at an angle in excess of 45 degrees measured from the surface of the slab.
- (b) Pull-off Test Equipment. Equipment used to perform pull-off testing shall be either approved by the Engineer, or obtained from one of the following approved sources:

James Equipment 007 Bond Tester 800-426-6500 Germann Instruments, Inc. BOND-TEST Pull-off System 847-329-9999

SDS Company DYNA Pull-off Tester 805-238-3229

Pull-off test equipment shall include all miscellaneous equipment and materials to perform the test and clean the equipment, as indicated in the Illinois Test Procedures 304 and 305 "Pull-off Test (Surface or Overlay Method)". Prior to the start of testing, the Contractor shall submit to the Engineer a technical data sheet and material safety data sheet for the epoxy used to perform the testing. For solvents used to clean the equipment, a material safety data sheet shall be submitted.

- (c) Concrete Equipment. Equipment for proportioning and mixing the concrete shall be according to Article 1020.03.
- (d) Finishing Equipment. Finishing equipment shall be according to Article 503.03.
- (e) Mechanical Fogging Equipment. Mechanical fogging equipment shall be according to 1103.17 (k)

<u>Construction Requirements:</u> Sidewalks, curbs, drains, reinforcement and/or existing transverse and longitudinal joints which are to remain in place shall be protected from damage during scarification and cleaning operations. All damage caused by the Contractor shall be corrected, at the Contractor's expense, to the satisfaction of the Engineer.

The Contractor shall control the runoff water generated by the various construction activities in such a manner as to minimize, to the maximum extent practicable, the discharge of construction debris into adjacent waters, and shall properly dispose of the solids generated according to Article 202.03. Runoff water will not be allowed to constitute a hazard on adjacent or underlying roadways, waterways, drainage areas or railroads nor be allowed to erode existing slopes.

- (a) Deck Preparation:
  - (1) Bridge Deck Scarification. The scarification work shall consist of removing the designated concrete deck surface using mechanical or hydro-scarifying equipment as specified. The areas designated shall be scarified uniformly to the depth as specified on the plans. In areas of the deck not accessible to the scarifying equipment, power-driven hand tools will be permitted. Power driven hand tools shall be used for removal around areas to remain in place.

A trial section on the existing deck surface will be designated by the Engineer to demonstrate that the equipment, personnel and methods of operation are capable of producing results satisfactory to the Engineer. The trial section will consist of approximately 30 sq. ft. (3 sq. m).

Once the settings for the equipment are established, they shall not be changed without the permission of the Engineer. The removal shall be verified, as necessary, at least every 16 ft. (5 m) along the cutting path. If sound concrete is being removed below the desired depth, the equipment shall be reset or recalibrated.

If the use of hydro-scarification equipment is specified, the Contractor may use mechanical scarification equipment to remove an initial depth of concrete provided that the last 1/4 in. (6 mm) of removal is accomplished with hydro-scarification equipment. If the Contractor's use of mechanical scarifying equipment results in exposing, snagging, or dislodging the top mat of reinforcing steel, the scarifying shall be stopped immediately and the remaining removal shall be accomplished using the hydro-scarification equipment. All damage to the existing reinforcement resulting from the Contractor's operation shall be repaired or replaced at the Contractor's expense as directed by the Engineer. Replacement shall include the removal of any additional concrete required to position or splice the new reinforcing steel. Undercutting of exposed reinforcement bars shall only be as required to replace or repair damaged or corroded reinforcement. Repairs to existing reinforcement shall be according to the Special Provision for "Deck Slab Repair".

After hydro-scarification the deck shall be vacuum cleaned in a timely manner before the water and debris are allowed to dry and re-solidify to the deck. The uses of alternative cleaning and debris removal methods to minimize driving heavy vacuum equipment over exposed deck reinforcement may be used subject to the approval of the Engineer.

(2) Deck Patching. After bridge deck scarification, all designated patching, except as note below, shall be completed according to the Special Provision for "Deck Slab Repair". All full depth patching shall be completed prior to final surface preparation.

When mechanical scarification is specified, partial depth patches may be fill with overlay material at the time of overlay placement.

All patches placed prior to overlay placement shall be struck off and then roughened with a suitable stiff bristled broom or wire brush to provide a rough texture designed to promote bonding of the overlay. Hand finishing of the patch surface shall be kept to a minimum to prevent overworking of the surface.

After scarification, the deck shall be thoroughly cleaned of broken concrete and other debris. The Engineer will sound the scarified deck and all remaining unsound areas will be marked for additional removal and/or repairs as applicable. If the bottom mat of reinforcement is exposed, that area shall be defined as a full depth repair.

In areas where hydro-scarification is specified, No separate payment for partial depth patching will be made regardless of whether it was detailed in the plans or not. Just prior to performing hydro-scarification, the deck shall be sounded, with unsound areas marked on the deck to assist the hydro-scarification process in performing the partial depth removal simultaneously with the hydro-scarification operation. If in the opinion of the Engineer additional removal is required after the hydro-scarification process, which could not have been anticipated or accounted for by normal modifications to the scarification process, such removal shall be paid for according to Article 109.04. Any removal required or made below the specified depth for scarification of the bridge deck, which does not result in full depth patching, shall be filled with the overlay material at the time of the overlay placement.

(3) Final Surface Preparation. Final surface preparation shall consist of the operation of mechanical blast cleaning equipment to remove any weak concrete at the surface, including the microfractured concrete surface layer remaining as a result of mechanical scarification. Any areas determined by the Engineer to be inaccessible to mechanical equipment shall be thoroughly blast cleaned with hand-held equipment. When hydro-scarification equipment is used for concrete removal, the deck surface need not be blast cleaned with mechanical equipment unless the spoils from the scarification operation are allowed to dry and re-solidify on the deck surface.

Final surface preparation shall also include the cleaning of all dust, debris, and concrete fines from the deck surface including vertical faces of curbs, previously placed adjacent overlays, barrier walls up to a height of 1 in. (25 mm) above the overlay, depressions, and beneath reinforcement bars. Hand-held high-pressure waterblasting equipment shall be used for this operation.

If mechanical scarification is used to produce the final deck surface texture, surface pull-off testing will be required. After the final surface preparation has been completed and before placement of the overlay, the prepared deck surface will be tested by the Engineer according to the Illinois Test Procedure 304 "Pull-off Test (Surface Method)". The Contractor shall provide the test equipment.

a. Start-up Testing. Prior to the first overlay placement, the Engineer will evaluate the blast cleaning method. The start-up area shall be a minimum of 600 sq. ft. (56 sq. m). After the area has been prepared, six random test locations will be determined by the Engineer, and tested according to the Illinois Test Procedure 304 "Pull-off Test (Surface Method)".

The average of the six tests shall be a minimum of 175 psi (1,207 kPa) and each individual test shall have a minimum strength of 160 psi (1,103 kPa). If the criteria are not met, the Contractor shall adjust the blast cleaning method. Start-up testing will be repeated until satisfactory results are attained.

Once an acceptable surface preparation method is established, it shall be continued for the balance of the work. The Contractor may, with the permission of the Engineer, change the surface preparation method, in which case, additional start-up testing will be required.

b. Lot Testing. After start-up testing has been completed, the following testing frequency will be used. For each structure, each stage will be divided into lots of not more than 4500 sq. ft. (420 sq. m). Three random test locations will be determined by the Engineer for each lot, and tested according to the Illinois Test procedure 304 "Pull-off Test (Surface Method)".

The average of the three tests shall be a minimum of 175 psi (1,207 kPa) and each individual test shall have a minimum strength of 160 psi (1,103 kPa). In the case of a failing individual test or a failing average of three tests, the Engineer will determine the area that requires additional surface preparation by the Contractor. Additional test locations will be determined by the Engineer.

In addition to start-up and lot testing, the Department may require surface pull-off testing of areas inaccessible to mechanical blast cleaning equipment and blast cleaned with hand-held equipment. The Engineer shall determine each test location, and each individual test shall have a minimum strength of 175 psi (1,207 kPa).

Exposed reinforcement bars shall be free of dirt, detrimental scale, paint, oil, and other foreign substances which may reduce bond with the concrete. A tight non-scaling coating of rust is not considered objectionable. Loose, scaling rust shall be removed by rubbing with burlap, wire brushing, blast cleaning or other methods approved by the Engineer. All loose reinforcement bars, as determined by the Engineer, shall be retied at the Contractor's expense.

All dust, concrete fines, debris, including water, resulting from the surface preparation shall be confined and shall be immediately and thoroughly removed from all areas of accumulation. If concrete placement does not follow immediately after the final surface preparation, the area shall be carefully protected with well-anchored white polyethylene sheeting.

(b) Pre-placement Procedure. Prior to placing the overlay, the Engineer will inspect the deck surface. All contaminated areas shall be blast cleaned again at the Contractor's expense.

Before placing the overlay, the finishing machine shall be operated over the full length of bridge segment to be overlaid to check support rails for deflection and confirm the minimum overlay thickness. All necessary adjustments shall be made and another check performed, unless otherwise directed by the Engineer.

- (c) Placement Procedure. Concrete placement shall be according to Article 503.07 and the following:
  - (1) Bonding Methods. The Contractor shall prepare the deck prior to overlay placement by the following method unless restricted as specified on the plans:

Direct Bond Method. The deck shall be cleaned to the satisfaction of the Engineer and shall be thoroughly wetted and maintained in a dampened condition for at least 12 hours before placement of the overlay. Any excess water shall be removed by compressed air or by vacuuming prior to beginning overlay placement. Water shall not be applied to the deck surface within one hour before or at any time during placement of the overlay.

(2) Overlay Placement. Placement of the concrete shall be a continuous operation throughout the pour. The overlay shall be placed as close to its final position as possible and then mechanically consolidated and screeded to final grade. All fogging, finishing, and texturing shall be according to Article 503.16.

Internal vibration shall be performed along edges, adjacent to bulkheads, and where the overlay thickness exceeds 3 in. (75 mm). Internal vibration along the longitudinal edges of a pour shall be performed with a minimum of 2 hand-held vibrators, one on each edge of the pour. Hand finishing shall be performed along the edges of the pour and shall be done from sidewalks, curbs or work bridges.

A construction dam or bulkhead shall be installed in case of a delay of 30 minutes or more in the concrete placement operation.

All construction joints shall be formed. When required by the Engineer the previously placed overlay shall be sawed full-depth to a straight and vertical edge before fresh concrete is placed. The Engineer will determine the extent of the removal. When longitudinal joints are not shown on the plans, the locations shall be subject to approval by the Engineer and shall not be located in the wheel paths.

The Contractor shall stencil the date of construction (month and year) and the appropriate letters MS, or MSFA when fly ash is used in the mix design, into the overlay before it takes its final set. The stencil shall be located in a conspicuous location, as determined by the Engineer, for each stage of construction. This location shall be outside of the grooving where possible and within 3 ft. (1 m) of an abutment joint. The characters shall be 3 to 4 in. (75 mm to 100 mm) in height, 1/4 in. (5 mm) in depth and face the centerline of the roadway.

(3) Limitations of Operations: Weather limitations. Temperature control for concrete placement shall be according to 1020.14(b). The concrete protection from low air temperatures during the curing period shall be according to Article 1020.13(d). Concrete shall not be placed when rain is expected during the working period. If night placement is required, illumination and placement procedures will be subject to approval of the Engineer. No additional compensation will be allowed if night work is required.

Truck mixers, concrete pumps, or other heavy equipment will not be permitted on any portion of the deck where the top reinforcing mat has been exposed. Conveyors, buggy ramps and pump piping shall be installed in a way that will not displace undercut reinforcement bars. Air compressors may be operated on the deck only if located directly over a pier and supported off undercut reinforcement bars. Compressors will not be allowed to travel over undercut reinforcement bars.

Concrete removal may proceed during final cleaning and concrete placement on adjacent portions of the deck, provided the removal does not interfere in any way with the cleaning or placement operations.

If water or contaminants from the hydro-scarification flow into the area of final cleaning or concrete placement, hydro-scarification shall be suspended until the concrete has been placed and has cured a minimum of 24 hours. No concrete shall be removed within 6 ft. (1.8 m) of a newly-placed overlay until the concrete has obtained a minimum compressive strength of 3000 psi (20,700 kPa) or flexural strength of 600 psi (4,150 kPa).

- (4) Curing Procedure. The concrete shall be continuously wet cured for at least 14 days according to Article 1020.13(a)(5) Wetted Cotton Mat Method. However, if the minimum specified compressive strength or flexural strength is obtained prior to 14 days, the cure time may be reduced, but at no time shall the wet cure be less than 7 days. The concrete shall be protected from low air temperatures according to Article1020.13(d)(1)(2), except the protection method shall remain in place for the entire curing period.
- (5) Opening to Traffic. No traffic or construction equipment will be permitted on the overlay until after the specified cure period and the concrete has obtained a minimum compressive strength of 5000 psi (34,500 kPa) or flexural strength of 800 psi (5500 kPa) unless permitted by the Engineer.

<u>Method of Measurement</u>. The areas of mechanical and/or hydro scarification on the bridge deck will be measured for payment in square yards (square meters). No additional payment will be made for multiple passes of the equipment required to achieve the specified scarification depth.

The concrete overlay will be measured for payment in square yards (square meters).

When Bridge Deck Hydro-Scarification is specified, the additional concrete placed with the overlay, required to fill all depressions below the specified thickness will be measured for payment in cubic yards (cubic meters). The volume will be determined by subtracting the theoretical volume of the overlay from the ticketed volume of overlay delivered minus the volume estimated by the Engineer left in the last truck at the end of the overlay placement. The theoretical cubic yard (cubic meter) quantity for the overlay will be determined by multiplying the plan surface area of the overlay times the specified thickness of the overlay.

<u>Basis of Payment</u>. Concrete scarification of the bridge deck using hydro-scarification equipment will be paid for at the contract unit price per square yard (square meter) for BRIDGE DECK HYDRO-SCARIFICATION of the depth specified.

Concrete overlay will be paid for at the contract unit price per square yard (square meter) for CONCRETE WEARING SURFACE, of the thickness specified. When hydro-scarification equipment is used, the additional volume of overlay required to fill all depressions below the specified thickness will be paid for at the Contractor's actual material cost for the microsilica concrete per cubic yard (cubic meter) plus 15 percent.

When specified, the Contractor has the option of choosing the type of overlay. The options will be limited to those specified in the plans and will be paid for at the contract unit price per square yard (square meter) for BRIDGE DECK CONCRETE OVERLAY OPTION, of the thickness specified.

Overlay material placed off the deck in abutment backwalls, and/or other locations will not be measured for payment but will be included in the pay item involved.

#### POLYMER MODIFIED PORTLAND CEMENT MORTAR

Effective: June 7, 1994

Revised: June 1, 2007

<u>Description</u> This work shall consist of furnishing all materials and labor required to remove and dispose of deteriorated concrete, and replace it with a polymer modified portland cement mortar at those locations shown on the plans or designated by the Engineer. The use of this mortar is intended to repair spalls between 3/8 in. (10 mm) and 2 in. (50 mm) deep on horizontal, vertical, and overhead surfaces.

<u>Materials</u> Materials shall be according to the following.

Item	Article/Section	
(a) Polymer Modified Portland Cement Concrete (Note 1)		
(b) Reinforcement Bars	1006.10	
(c) Water	1002	
(d) Cotton Mats	1022.02	
(e) Protective Coat	1023.01	
(f) Epoxy (Note2)	1025.01	
(g) Mechanical Bar Splicers (Note 3)		

Note 1 Polymer modified portland cement mortar shall be a packaged product consisting of portland cement, fine aggregate, and a polymer modifier.

(1) The portland cement shall be according to Article 1001.01

(2) The fine aggregate shall be an FA 1 or FA 2, according to Articles 1003.01 and 1003.02.

(3) The polymer modified portland cement mortar shall meet the following physical requirements:

a. The mortar shall be a workable mix capable of bonding and holding its own plastic weight, when mixed and placed according to manufacturer instructions, on vertical and overhead surfaces. Acceptability shall be determined by the Engineer.

b. The mortar shall have a minimum compressive strength of 1,500 psi (10,300 kPa) at 24 hours, 3,000 psi (20,700 kPa) at 3 days, and 5,000 psi (34,500 kPa) at 28 days; according to ASTM C 109.

c. The mortar shall have a minimum bond strength of 2,000 psi (13,800 kPa) at 28 days, according to the Illinois Test Method "Evaluation of Bond Strength by Slant Shear".

The Department will maintain an Approved List of Polymer Modified Portland Cement Mortar.

Note 2 In addition ASTM C 881, Type IV, Grade 2 or 3, Class A, B, or C may be used.

Note 3 Mechanical bar splicers shall be from the approved list of Mechanical Reinforcing Bar Splicers / Coupler Systems, and shall be capable of developing in tension at least 125 percent of the yield strength of the existing reinforcement bar.

Equipment Equipment shall be according to Article 503.03 and the following:

(a) Chipping Hammer – The chipping hammer for removing concrete shall be a light-duty pneumatic or electric tool with a 15 lb (7 kg) class or less.

(b) Blast Cleaning Equipment – Blast Cleaning equipment for concrete surface preparation shall be the abrasive type, and the equipment shall have oil traps..

(c) Hydrodemolition Equipment – Hydrodemolition equipment for removing concrete shall be calibrated, and shall use water according to Section 1002.

<u>Concrete Removal</u> The Contractor shall provide ladders or other appropriate equipment for the Engineer to mark the removal areas. Repair configurations will be kept simple, and squared corners will be preferred. The repair perimeter shall be sawed a depth of 3/8 in. (10 mm) or less, as required to avoid cutting the reinforcement. If the concrete is broken or removed beyond the limits of the initial saw cut, the new repair perimeter shall be recut. The areas to be repaired shall have all loose, unsound concrete removed completely by the use of chipping hammers, hydrodemolition equipment, or other methods approved by the Engineer. The concrete removal shall extend along the reinforcement bar until the reinforcement is free of

bond inhibiting corrosion. The outermost layer of reinforcement bar within the repair area shall be undercut to a depth of 3/4 in. (19 mm) or the diameter of the reinforcement bar, whichever value is larger. The underlying transverse reinforcement bar shall also be undercut as previously described, unless the reinforcement is not corroded, and the reinforcement bar is encased and well bonded to the surrounding concrete.

If sound concrete is encountered before existing reinforcement bars are exposed, further removal of concrete shall not be performed unless the minimum repair depth is not met.

The repair depth shall be a minimum of 3/8 in. (10 mm) and a maximum of 2 in. (50 mm). The substrate profile shall be  $\pm 1/16$  in. ( $\pm 1.5$  mm). The perimeter of the repair area shall have a vertical face.

If a repair is located at the ground line, any excavation required below the ground line to complete the repair shall be included in this work.

The Contractor shall have a maximum of 14 calendar days to complete each repair location with mortar, once concrete removal has started for the repair.

<u>Surface Preparation</u> Prior to placing the mortar, the Contractor shall prepare the repair area and exposed reinforcement by blast cleaning. The blast cleaning shall provide a surface that is free of oil, dirt, and loose material.

The repair area and perimeter vertical face shall have a rough surface. Care shall be taken to ensure the perimeter sawcut is roughened. Just prior to mortar placement, saturate the repair area with water to a saturated surface-dry condition. Any standing water shall be removed.

Mortar placement shall be done within 3 calendar days of the surface preparation or the repair area shall be prepared again.

<u>Reinforcement</u> Exposed reinforcement bars shall be cleaned of concrete and corrosion by blast cleaning. After cleaning, all exposed reinforcement shall be carefully evaluated to determine if replacement or additional reinforcement bars are required.

Reinforcing bars that have been cut or have lost 25 percent or more of their original cross sectional area shall be supplemented by new in kind reinforcement bars. New bars shall be lapped a minimum of 32 bar diameters to existing bars. A mechanical bar splicer shall be used when it is not feasible to provide the minimum bar lap. No welding of bars shall be performed.

Intersecting reinforcement bars shall be tightly secured to each other using 0.006 in. (1.6 mm) or heavier gauge tie wire, and shall be adequately supported to minimize movement during mortar placement.

For reinforcement bar locations with less than 0.75 in. (19 mm) of cover, protective coat shall be applied to the completed repair. The application of the protective coat shall be according to Article 503.19.

<u>Placement</u> Mix and place the polymer modified portland cement mortar according to the manufacturer's instructions. The mortar shall be placed and finished to the contours of the member, as originally constructed.

The mortar shall not be placed when the air temperature is below 45 °F (7 °C) and falling or below 40 °F (4 °C). Mortar shall not be placed when the air temperature is greater than 90 °F (32 °C). The mortar shall have a minimum temperature of 50 °F (10 °C) and a maximum temperature of 90 °F (32 °C). The mortar shall not be applied during periods of rain unless protective covers or enclosures are installed. The mortar shall not be applied when frost is present on the surface of the repair area, or the surface temperature of the repair area is less than 40 °F (4 °C).

<u>Curing</u> Cotton mats shall be applied, according to Article 1020.13(a)(5), to the exposed layer of mortar within 10 minutes after finishing, and wet curing shall begin immediately. Curing shall be for a minimum of 3 days.

If temperatures below 45° F (7° C) are forecast during the curing period, protection methods shall be used. Protection Method I according to Article 1020.13(d)(1), or Protection Method II according to Article 1020.13(d)(2) shall be used during the curing period.

<u>Inspection of Completed Work</u> The Contractor shall provide ladders or other appropriate equipment for the Engineer to inspect the repaired areas. After curing but no sooner than 28 days after placement of the mortar, the repair shall be examined for conformance with original dimensions, cracks, and delaminations. Sounding for delaminations will be done with a hammer or by other methods determined by the Engineer.

The repaired area shall be removed and replaced, as determined by the Engineer, for nonconformance with original dimensions, surface cracks greater than 0.01 in. (0.25 mm) in width, map cracking with a crack spacing in any direction of 18 in. (450 mm) or less, or delaminations.

If the repair is allowed to remain in place, cracks 0.01 in. (0.25 mm) or less shall be repaired with epoxy according to Section 590. For cracks less than 0.007 in. (2 mm), the epoxy may be applied to the surface of the crack.

<u>Method of Measurement</u> Polymer modified portland cement mortar shall be measured for payment in place, and the area computed in square feet (square meters).

<u>Basis of Payment</u> This work will be paid for at the contract unit price, per square foot (square meter) for POLYMER MODIFIED PORTLAND CEMENT MORTAR.

The furnishing and installation of supplemental reinforcement bars, mechanical bar splicers, and protective coat will be paid according to Article 109.04.

## DECK SLAB REPAIR

Effective: May 15, 1995

### Revised: February 2, 2007

This work shall consist of hot-mix asphalt surface removal, when required, the removal and disposal of all loose and deteriorated concrete from bridge deck and the replacement with new concrete to the original top of deck. The work shall be done according to the applicable requirements of Sections 501, 503 and 1020 of the Standard Specifications and this Special Provision.

Deck slab repairs will be classified as follows:

- (a) Partial-Depth. Partial-depth repairs shall consist of removing the loose and unsound deck concrete, disposing of the concrete removed and replacing with new concrete. The removal may be performed by chipping with power driven hand tools or by hydroscarification equipment. The depth shall be measured from the top of the concrete deck surface, at least 3/4 in. (20 mm) but not more than 1/2 the concrete deck thickness.
- (b) Full-Depth. Full-depth repairs shall consist of removing concrete full-depth of the deck, disposing of the concrete removed, and replacing with new concrete to the original concrete deck surface. The removal may be performed with power driven hand tools or by hydro-scarification equipment. Full-depth repairs shall be classified for payment as Full-Depth, Type I and Full-Depth, Type II according to the following:
  - Type I Full-depth patches less than or equal to 5 sq. ft. (0.5 sq m) in area. The minimum dimensions for a patch shall be 1 ft. x 1 ft. (300 mm x 300 mm).
  - Type II Full-depth patches greater than 5 sq. ft. (0.5 sq. m) in area.

## Materials

Materials shall be according to Article 1020.02.

Portland cement concrete for partial and full-depth repairs shall be according to Section 1020. Class PP-1, PP-2, PP-3, PP-4, or BS concrete shall be used at the Contractor's option. For Class BS concrete, a CA 13, 14, or 16 shall be used. If the Class PP or BS concrete mixture is used only for full depth repairs, A CA-11 may be used.

Grout The grout for bonding new concrete to old concrete shall be proportioned by weight (mass) and mixed at the job site, or it may be ready-mixed if agitated while at the job site. The bonding grout shall consist of one part portland cement and one part sand, mixed with sufficient water to form a slurry. The bonding grout shall have a consistency allowing it to be scrubbed onto the prepared surface with a stiff brush or broom leaving a thin, uniform coating that will not run or puddle in low spots. Grout that can not be easily and evenly applied or has lost its consistency may be rejected by the Engineer. Grout that is more than two hours old shall not be used.

#### Equipment:

The equipment used shall be subject to the approval of the Engineer and shall meet the following requirements:

- (a) Surface Preparation Equipment. Surface preparation and concrete removal equipment shall be according to the applicable portions of Section 1100 and the following:
  - (1) Sawing Equipment. Sawing equipment shall be a concrete saw capable of sawing concrete to the specified depth.
  - (2) Blast Cleaning Equipment. The blast cleaning may be performed by wet sandblasting, high-pressure waterblasting, shotblasting or abrasive blasting. Blast cleaning equipment shall be capable of removing rust and old concrete from exposed reinforcement bars, and shall have oil traps.
  - (3) Power-Driven Hand Tools. Power-driven hand tools will be permitted including jackhammers lighter than the nominal 45 lb. (20 kg) class. Chipping hammers heavier than a nominal 15 lb. (6.8 kg) class shall not be used for removing concrete from below any reinforcing bar for partial depth repairs or final removal at the boundary of full-depth repairs. Jackhammers or chipping hammers shall not be operated at an angle in excess of 45 degrees measured from the surface of the slab.
  - (4) Hydro-Scarification Equipment. The hydro-scarification equipment shall consist of filtering and pumping units operating with a remote-controlled robotic device. The equipment may use river, stream or lake water. Operation of the equipment shall be performed and supervised by qualified personnel certified by the equipment manufacturer. Evidence of certification shall be presented to the Engineer. The equipment shall be capable of removing concrete to the specified depth and removing rust and concrete particles from exposed reinforcing bars. Hydroscarification equipment shall be calibrated before being used and shall operate at a minimum of 18,000 psi (124 MPa).
- (b) Concrete Equipment: Equipment for proportioning and mixing the concrete shall be according to Article 1020.03.
- (c) Finishing Equipment: Finishing equipment shall be according to Article 1103.17. Adequate hand tools will be permitted for placing and consolidating concrete in the patch areas and for finishing small patches.

<u>Construction Requirements:</u> Sidewalks, curbs, drains, reinforcement and/or existing transverse and longitudinal joints which are to remain in place shall be protected from damage during removal and cleaning operations. All damage caused by the Contractor shall be corrected, at the Contractor's expense, to the satisfaction of the Engineer.

The Contractor shall control the runoff water generated by the various construction activities in such a manner as to minimize, to the maximum extent practicable, the discharge of construction

debris into adjacent waters, and shall properly dispose of the solids generated according to Article 202.03. Runoff water will not be allowed to constitute a hazard on adjacent or underlying roadways, waterways, drainage areas or railroads nor be allowed to erode existing slopes.

(a) Hot-Mix Asphalt Surface Removal.

The hot-mix asphalt surface course and all waterproofing membrane shall be removed and disposed of according to applicable portions of Articles 440.04 and 440.06, except milling equipment will not be allowed if the deck is to receive a waterproofing membrane system. If the overlay or waterproofing membrane contains asbestos fibers, removal shall be in accordance with the Special Provision for "Asbestos Waterproofing Membrane or Asbestos Hot-mix Asphalt Surface Removal". Removal of the hot-mix asphalt surface by the use of radiant or direct heat will not be permitted.

(b) Surface Preparation:

All loose, disintegrated and unsound concrete shall be removed from portions of the deck slab shown on the plans or as designated by the Engineer. The Engineer will determine the limits of removal as the work progresses.

The Contractor shall take care not to damage reinforcement bars or expansion joints which are to remain in place. Any damage to reinforcement bars or expansion joints shall be corrected at the Contractor's expense. All loose reinforcement bars, as determined by the Engineer, shall be retied at the Contractor's expense.

(1) Partial-Depth. Areas to be repaired will be determined and marked by the Engineer. A concrete saw shall be used to provide vertical edges approximately 3/4 in. (20 mm) deep around the perimeter of the area to be patched when an overlay is not specified. Where high steel is present, the depth may be reduced as directed by the Engineer. A saw cut will not be required on those boundaries along the face of the curb, parapet or joint or when sharp vertical edges are provided by hydroscarification.

The loose and unsound concrete shall be removed by chipping, with power driven hand tools or by hydro-scarification equipment. All exposed reinforcing bars and newly exposed concrete shall be thoroughly blast cleaned. Where, in the judgment of the Engineer, the bond between existing concrete and reinforcement steel within the patch area has been destroyed, the concrete adjacent to the bar shall be removed to a depth that will permit new concrete to bond to the entire periphery of the exposed bar. A minimum of 1 in. (25 mm) clearance will be required. The Engineer may require enlarging a designated removal area should inspection indicate deterioration beyond the limits previously designated. In this event, a new saw cut shall be made around the extended area before additional removal is begun. The removal area shall not be enlarged solely to correct debonded reinforcement or deficient lap lengths.

(2) Full-Depth. Concrete shall be removed as determined by the Engineer within all areas designated for full-depth repair and in all designated areas of partial depth repair in which unsound concrete is found to extend below half the concrete deck thickness. Full depth removal shall be performed according to Article 501.05. Saw cuts shall be made on the top of the deck, except those boundaries along the face of curbs, parapets and joints or where hydro-scarification provided sharp vertical edges. The top saw cut may be omitted if the deck is to receive an overlay.

Forms for full-depth repair may be supported by hangers with adjustable bolts or by blocking from the beams below. When approved by the Engineer, forms for Type 1 patches may be supported by No. 9 wires or other devices attached to the reinforcement bars.

All form work shall be removed after the curing sequence is complete and prior to opening to traffic.

- (3) Reinforcement Treatment. Care shall be exercised during concrete removal to protect the reinforcement bars and structural steel from damage. Any damage to the reinforcement bars or structural steel to remain in place shall be repaired or replaced to the satisfaction of the Engineer at the Contractor's expense. All existing reinforcement bars shall remain in place except as herein provided for corroded bars. Tying of loose bars will be required. Reinforcing bars which have been cut or have lost 25 percent or more of their original cross sectional area shall be supplemented by new in kind reinforcement bars. New bars shall be lapped a minimum of 32 bar diameters to existing bars. An approved mechanical bar splice capable of developing in tension at least 125 percent of the yield strength of the existing bars will be used when it is not feasible to provide the minimum bar lap. No welding of bars will be permitted.
- (4) Cleaning. Immediately after completion of the concrete removal and reinforcement repairs, the repair areas shall be cleaned of dust and debris. Once the initial cleaning is completed, the repair areas shall be thoroughly blast cleaned to a roughened appearance free from all foreign matter. Particular attention shall be given to removal of concrete fines. Any method of cleaning which does not consistently produce satisfactory results shall be discontinued and replaced by an acceptable method. All debris, including water, resulting from the blast cleaning shall be confined and shall be immediately and thoroughly removed from all areas of accumulation. If concrete placement does not follow immediately after the final cleaning, the area shall be carefully protected with well-anchored polyethylene sheeting.

Exposed reinforcement bars shall be free of dirt, detrimental scale, paint, oil, or other foreign substances which may reduce bond with the concrete. A tight non-scaling coating of rust is not considered objectionable. Loose, scaling rust shall be removed by rubbing with burlap, wire brushing, blast cleaning or other methods approved by the Engineer.

- (c) Placement & Finishing of Concrete Repair:
  - (1) Grout Placement. After the repair areas have been cleaned and immediately prior to concrete placement, the grout shall be applied to a dampened surface. A thin layer of grout shall be thoroughly scrubbed into the deck surface. All vertical as well as horizontal surfaces shall receive a thorough, even coating. The rate of grout placement shall be limited so the brushed grout does not dry out before it is covered with concrete. Grout that has become dry and chalky shall be blast cleaned and replaced at the Contractor's expense. No concrete shall be placed over dry grout.
  - (2) Concrete Placement.

The concrete shall be placed and consolidated according to Article 503.07 and as herein specified. Article 1020.14 shall apply.

When an overlay system is not specified, the patches shall be finished according to Article 503.16 (a), followed by a light brooming.

(d) Curing and Protection.

Concrete patches shall be cured by the Wetted Burlap or Wetted Cotton Mat Method according to Article 1020.13 (a)(3) or Article 1020.13 (a)(5). The curing period shall be 3 days for Class PP-1, PP-2, PP-3, and PP-4 concrete. The curing period shall be 7 days for Class BS concrete. In addition to Article 1020.13, when the air temperature is less than 55° F (13° C), the Contractor shall cover the patch according to Article 1020.13 (d)(1) with minimum R12 insulation. Insulation is optional when the air temperature is  $55^{\circ}$  F. -  $90^{\circ}$  F (13° C -  $32^{\circ}$  C). Insulation shall not be placed when the air temperature is greater than  $90^{\circ}$  F ( $32^{\circ}$  C). A 72-hour minimum drying period shall be required before placing waterproofing or hot-mix asphalt surfacing.

(e) Opening to Traffic.

No traffic will be permitted on a patch until after the specified cure period, and the concrete has obtained a minimum compressive strength of 4000 psi (27.6 MPa) or flexural strength of 675 psi (4.65 MPa).

Construction equipment will be permitted on a patch during the cure period if the concrete has obtained the minimum required strength. In this instance, the strength specimens shall be cured with the patch.

#### Method of Measurement

When specified, hot-mix asphalt surface removal and full or partial depth repairs will be measured for payment and computed in square yards (square meters).

#### Basis of Payment

The hot-mix asphalt surface removal will be paid for at the contract unit price per square yard (square meter) for HOT-MIX ASPHALT SURFACE REMOVAL (DECK). Areas removed and replaced up to and including a depth of half the concrete deck thickness will be paid for at the contract unit price per square yard (square meter) for DECK SLAB REPAIR (PARTIAL). Areas requiring removal greater than a depth of half the concrete deck thickness shall be removed and replaced full depth and will be paid for at the contract unit price per square yard (square meter) for DECK SLAB REPAIR (FULL DEPTH, TYPE I) and/or DECK SLAB REPAIR (FULL DEPTH, TYPE II).

When corroded reinforcement bars are encountered in the performance of this work and replacement is required, the Contractor will be paid according to Article 109.04.

No payment will be allowed for removal and replacement of reinforcement bars damaged by the Contractor in the performance of his/her work or for any increases in dimensions needed to provide splices for these replacement bars.

Removal and disposal of asbestos waterproofing and/or asbestos bituminous concrete will be paid for as specified in the Special Provision for "Asbestos Waterproofing Membrane or Asbestos Hot-Mix Asphalt Surface Removal".

#### AUTOMATED FLAGGER ASSISTANCE DEVICES (BDE)

Effective: January 1, 2008

<u>Description</u>. This work shall consist of furnishing and operating automated flagger assistance devices (AFADs) as part of the work zone traffic control and protection for two-lane highways where two-way traffic is maintained over one lane of pavement. Use of these devices shall be at the option of the Contractor.

<u>Equipment</u>. AFADs shall be according to the FHWA memorandum, "MUTCD - Revised Interim Approval for the use of Automated Flagger Assistance Devices in Temporary Traffic Control Zones (IA-4R)", dated January 28, 2005. The devices shall be mounted on a trailer or a moveable cart and shall meet the requirements of NCHRP 350, Category 4.

The AFAD shall be the Stop/Slow type. This device uses remotely controlled "STOP" and "SLOW" signs to alternately control right-of-way.

Signs for the AFAD shall be according to Article 701.03 of the Standard Specifications and the MUTCD. The signs shall be  $24 \times 24$  in. (600 x 600 mm) having an octagon shaped "STOP" sign on one side and a diamond shaped "SLOW" sign on the opposite side. The letters on the signs shall be 8 in. (200 mm) high. If the "STOP" sign has louvers, the full sign face shall be visible at a distance of 50 ft (15 m) and greater.

The signs shall be supplemented with one of the following types of lights.

- (a) Flashing Lights. When flashing lights are used, white or red flashing lights shall be mounted within the "STOP" sign face and white or yellow flashing lights within the "SLOW" sign face.
- (b) Stop and Warning Beacons. When beacons are used, a stop beacon shall be mounted 24 in. (600 mm) or less above the "STOP" sign face and a warning beacon mounted 24 in. (600 mm) or less above, below, or to the side of the "SLOW" sign face. As an option, a Type B warning light may be used in lieu of the warning beacon.

A "WAIT ON STOP" sign shall be placed on the right hand side of the roadway at a point where drivers are expected to stop. The sign shall be  $24 \times 30$  in. (600 x 750 mm) with a black legend and border on a white background. The letters shall be at least 6 in. (150 mm) high.

This device may include a gate arm or mast arm that descends to a horizontal position when the "STOP" sign is displayed and rises to a vertical position when the "SLOW" sign is displayed. When included, the end of the arm shall reach at least to the center of the lane being controlled. The arm shall have alternating red and white retroreflective stripes, on both sides, sloping downward at 45 degrees toward the side on which traffic will pass. The stripes shall be 6 in. (150 mm) in width and at least 2 in. (50 mm) in height.

<u>Flagging Requirements</u>. Flaggers and flagging requirements shall be according to Article 701.13 of the Standard Specifications and the following.

AFADs shall be placed at each end of the traffic control, where a flagger is shown on the plans. The flaggers shall be able to view the face of the AFAD and approaching traffic during operation.

To stop traffic, the "STOP" sign shall be displayed, the corresponding lights/beacon shall flash, and when included, the gate arm shall descend to a horizontal position. To permit traffic to move, the "SLOW" sign shall be displayed, the corresponding lights/beacon shall flash, and when included, the gate arm shall rise to a vertical position.

If used at night, the AFAD location shall be illuminated according to Section 701 of the Standard Specifications.

When not in use, AFADs will be considered nonoperating equipment and shall be stored according to Article 701.11 of the Standard Specifications.

<u>Basis of Payment</u>. This work will not be paid for separately but shall be considered as included in the cost of the various traffic control items included in the contract.

#### CEMENT (BDE)

Effective: January 1, 2007

Revised: November 1, 2007

Revise Section 1001 of the Standard Specifications to read:

#### **"SECTION 1001. CEMENT**

#### **1001.01** Cement Types. Cement shall be according to the following.

(a) Portland Cement. Acceptance of portland cement shall be according to the current Bureau of Materials and Physical Research's Policy Memorandum, "Portland or Blended Cement Acceptance Procedure for Qualified and Non-Qualified Plants".

Portland cement shall be according to ASTM C 150, and shall meet the standard physical and chemical requirements. Type I or Type II may be used for cast-in-place, precast, and precast prestressed concrete. Type III may be used according to Article 1020.04, or when approved by the Engineer. All other cements referenced in ASTM C 150 may be used when approved by the Engineer.

The total of all organic processing additions shall be a maximum of 1.0 percent by weight (mass) of the cement and the total of all inorganic processing additions shall be a maximum of 4.0 percent by weight (mass) of the cement. Organic processing additions shall be limited to grinding aids that improve the flowability of cement, reduce pack set, and improve grinding efficiency. Inorganic processing additions shall be limited to granulated blast-furnace slag according to the chemical requirements of AASHTO M 302 and Class C fly ash according to the chemical requirements of AASHTO M 295.

(b) Portland-Pozzolan Cement. Acceptance of portland-pozzolan cement shall be according to the current Bureau of Materials and Physical Research's Policy Memorandum, "Portland or Blended Cement Acceptance Procedure for Qualified and Non-Qualified Plants".

Portland-pozzolan cement shall be according to ASTM C 595 and shall meet the standard physical and chemical requirements. Type IP or I(PM) may be used for cast-in-place, precast, and precast prestressed concrete, except when Class PP concrete is used. The pozzolan constituent for Type IP shall be a maximum of 21 percent of the weight (mass) of the portland-pozzolan cement. All other cements referenced in ASTM C 595 may be used when approved by the Engineer.

For cast-in-place construction, portland-pozzolan cements shall not be used in concrete mixtures when the air temperature is below 40 °F (4 °C) without permission of the Engineer. If permission is given, the mix design strength requirement may require the Contractor to increase the cement or eliminate the cement factor reduction for a water-reducing or high range water-reducing admixture which is permitted according to Article 1020.05(b).

The total of all organic processing additions shall be a maximum of 1.0 percent by weight (mass) of the cement. Organic processing additions shall be limited to grinding aids as defined in (a) above. Inorganic processing additions shall not be used.

(c) Portland Blast-Furnace Slag Cement. Acceptance of portland blast-furnace slag cement shall be according to the current Bureau of Materials and Physical Research's Policy Memorandum, "Portland or Blended Cement Acceptance Procedure for Qualified and Non-Qualified Plants". Portland blast-furnace slag cement shall be according to ASTM C 595 and shall meet the standard physical and chemical requirements. Type I(SM) slag-modified portland cement may be used for cast-in-place, precast, and precast prestressed concrete, except when Class PP concrete is used. All other cements referenced in ASTM C 595 may be used when approved by the Engineer.

For cast-in-place construction, portland blast-furnace slag cements shall not be used in concrete mixtures when the air temperature is below 40 °F (4 °C) without permission of the Engineer. If permission is given, the mix design strength requirement may require the Contractor to increase the cement or eliminate the cement factor reduction for a water-reducing or high range water-reducing admixture which is permitted according to Article 1020.05(b).

The total of all organic processing additions shall be a maximum of 1.0 percent by weight (mass) of the cement. Organic processing additions shall be limited to grinding aids as defined in (a) above. Inorganic processing additions shall not be used.

- (d) Rapid Hardening Cement. Rapid hardening cement shall be used according to Article 1020.04 or when approved by the Engineer. The cement shall be on the Department's current "Approved List of Packaged, Dry, Rapid Hardening Cementitious Materials for Concrete Repairs", and shall be according to the following.
  - (1) The cement shall have a maximum final set of 25 minutes, according to Illinois Modified ASTM C 191.
  - (2) The cement shall have a minimum compressive strength of 2000 psi (13,800 kPa) at 3.0 hours, and 4000 psi (27,600 kPa) at 24.0 hours, according to Illinois Modified ASTM C 109.
  - (3) The cement shall have a maximum drying shrinkage of 0.050 percent at seven days, according to Illinois Modified ASTM C 596.
  - (4) The cement shall have a maximum expansion of 0.020 percent at 14 days, according to Illinois Modified ASTM C 1038.
  - (5) The cement shall have a minimum 80 percent relative dynamic modulus of elasticity; and shall not have a weight (mass) gain in excess of 0.15 percent or a weight (mass) loss in excess of 1.0 percent, after 100 cycles, according to Illinois Modified AASHTO T 161, Procedure B. At 100 cycles, the specimens are measured and weighed at 73 °F (23 °C).
- (e) Calcium Aluminate Cement. Calcium aluminate cement shall be used when specified by the Engineer. The cement shall meet the standard physical requirements for Type I cement according to ASTM C 150, except the time of setting shall not apply. The chemical requirements shall be determined according to ASTM C 114 and shall be as follows: minimum 38 percent aluminum oxide (Al₂O₃), maximum 42 percent calcium oxide (CaO), maximum 1 percent magnesium oxide (MgO), maximum 0.4 percent sulfur trioxide (SO₃), maximum 1 percent loss on ignition, and maximum 3.5 percent insoluble residue.

**1001.02** Uniformity of Color. Cement contained in single loads or in shipments of several loads to the same project shall not have visible differences in color.

**1001.03 Mixing Brands and Types.** Different brands or different types of cement from the same manufacturing plant, or the same brand or type from different plants shall not be mixed or used alternately in the same item of construction unless approved by the Engineer.

**1001.04 Storage.** Cement shall be stored and protected against damage, such as dampness which may cause partial set or hardened lumps. Different brands or different types of cement from the same manufacturing plant, or the same brand or type from different plants shall be kept separate."

#### ENGINEER'S FIELD OFFICE (LONG DISTANCE BILL) (BDE)

Effective: November 1, 2007

Revise the last sentence of the first paragraph of Article 670.07 of the Standard Specifications to read:

"This price shall include all utility costs and shall reflect the salvage value of the building or buildings, equipment, and furniture which become the property of the Contractor after release by the Engineer, except the Department will pay that portion of the monthly long distance phone bills that, when combined, exceed \$150."

#### EQUIPMENT RENTAL RATES (BDE)

Effective: August 2, 2007

Revised: January 2, 2008

Replace the second and third paragraphs of Article 105.07(b)(4)a. of the Standard Specifications with the following:

"Equipment idled which cannot be used on other work, and which is authorized to standby on the project site by the Engineer, will be paid for according to Article 109.04(b)(4)."

Replace Article 109.04(b)(4) of the Standard Specifications with the following:

- "(4) Equipment. Equipment used for extra work shall be authorized by the Engineer. The equipment shall be specifically described, be of suitable size and capacity for the work to be performed, and be in good operating condition. For such equipment, the Contractor will be paid as follows.
  - a. Contractor Owned Equipment. Contractor owned equipment will be paid for by the hour using the applicable FHWA hourly rate from the "Equipment Watch Rental Rate Blue Book" (Blue Book) in effect when the force account work begins. The FHWA hourly rate is calculated as follows.

FHWA hourly rate = (monthly rate/176) x (model year adj.) x (Illinois adj.) + EOC

Where: EOC = Estimated Operating Costs per hour (from the Blue Book)

The time allowed will be the actual time the equipment is operating on the extra work. For the time required to move the equipment to and from the site of the extra work and any authorized idle (standby) time, payment will be made at the following hourly rate:  $0.5 \times (FHWA$  hourly rate - EOC).

All time allowed shall fall within the working hours authorized for the extra work.

The rates above include the cost of fuel, oil, lubrication, supplies, small tools, necessary attachments, repairs, overhaul and maintenance of any kind, depreciation, storage, overhead, profits, insurance, and all incidentals. The rates do not include labor.

The Contractor shall submit to the Engineer sufficient information for each piece of equipment and its attachments to enable the Engineer to determine the proper equipment category. If a rate is not established in the Blue Book for a particular piece of equipment, the Engineer will establish a rate for that piece of equipment that is consistent with its cost and use in the industry.

b. Rented Equipment. Whenever it is necessary for the Contractor to rent equipment to perform extra work, the rental and transportation costs of the equipment plus five percent for overhead will be paid. In no case shall the rental rates exceed those of established distributors or equipment rental agencies.

All prices shall be agreed to in writing before the equipment is used."

#### PAYMENTS TO SUBCONTRACTORS (BDE)

Effective: June 1, 2000

Revised: January 1, 2006

Federal regulations found at 49 CFR §26.29 mandate the Department to establish a contract clause to require Contractors to pay subcontractors for satisfactory performance of their subcontracts and to set the time for such payments.

State law also addresses the timing of payments to be made to subcontractors and material suppliers. Section 7 of the Prompt Payment Act, 30 ILCS 540/7, requires that when a Contractor receives any payment from the Department, the Contractor shall make corresponding, proportional payments to each subcontractor and material supplier performing work or supplying material within 15 calendar days after receipt of the Department payment. Section 7 of the Act further provides that interest in the amount of two percent per month, in addition to the payment due, shall be paid to any subcontractor or material supplier by the Contractor if the payment required by the Act is withheld or delayed without reasonable cause. The Act also provides that the time for payment required and the calculation of any interest due applies to transactions between subcontractors and lower-tier subcontractors and material suppliers throughout the contracting chain.

This Special Provision establishes the required federal contract clause, and adopts the 15 calendar day requirement of the State Prompt Payment Act for purposes of compliance with the federal regulation regarding payments to subcontractors. This contract is subject to the following payment obligations.

When progress payments are made to the Contractor according to Article 109.07 of the Standard Specifications, the Contractor shall make a corresponding payment to each subcontractor and material supplier in proportion to the work satisfactorily completed by each subcontractor and for the material supplied to perform any work of the contract. The proportionate amount of partial payment due to each subcontractor and material supplier throughout the contracting chain shall be determined by the quantities measured or otherwise determined as eligible for payment by the Department and included in the progress payment to the Contractor. Subcontractors and material suppliers shall be paid by the Contractor within 15 calendar days after the receipt of payment from the Department. The Contractor shall not hold retainage from the subcontractors. These obligations shall also apply to any payments made by subcontractors and material suppliers to their subcontractors and material suppliers; and to all payments made to lower tier subcontractors and material suppliers throughout the contracting chain. Any payment or portion of a payment subject to this provision may only be withheld from the subcontractor or material supplier to whom it is due for reasonable cause.

This Special Provision does not create any rights in favor of any subcontractor or material supplier against the State or authorize any cause of action against the State on account of any payment, nonpayment, delayed payment, or interest claimed by application of the State Prompt Payment Act. The Department will not approve any delay or postponement of the 15 day requirement except for reasonable cause shown after notice and hearing pursuant to Section 7(b) of the State Prompt Payment Act. State law creates other and additional remedies available to any subcontractor or material supplier, regardless of tier, who has not been paid for work properly performed or material furnished. These remedies are a lien against public funds set forth in Section 23(c) of the Mechanics Lien Act, 770 ILCS 60/23(c), and a recovery on the Contractor's payment bond according to the Public Construction Bond Act, 30 ILCS 550.

#### **REFLECTIVE SHEETING ON CHANNELIZING DEVICES (BDE)**

Effective: April 1, 2007

Revise the seventh paragraph of Article 1106.02 of the Standard Specifications to read:

"At the time of manufacturing, the retroreflective prismatic sheeting used on channelizing devices shall meet or exceed the initial minimum coefficient of retroreflection as specified in the following table. Measurements shall be conducted according to ASTM E 810, without averaging. Sheeting used on cones, drums and flexible delineators shall be reboundable as tested according to ASTM D 4956. Prestriped sheeting for rigid substrates on barricades shall be white and orange.

Initial Minimum Coefficient of Retroreflection candelas/foot candle/sq ft (candelas/lux/sq m) of material						
Observation	Entrance Angle			Fluorescent		
Angle (deg.)	(deg.)	White	Orange	Orange		
0.2	-4	365	160	150		
0.2	+30	175	80	70		
0.5	-4	245	100	95		
0.5	+30	100	50	40"		

Revise the first sentence of the first paragraph of Article 1106.02(c) of the Standard Specifications to read:

"Barricades and vertical panels shall have alternating white and orange stripes sloping downward at 45 degrees toward the side on which traffic will pass."

Revise the third sentence of the first paragraph of Article 1106.02(d) of the Standard Specifications to read:

"The bottom panels shall be 8 x 24 in. (200 x 600 mm) with alternating white and orange stripes sloping downward at 45 degrees toward the side on which traffic will pass."

#### **REINFORCEMENT BARS (BDE)**

Effective: November 1, 2005

Revised: January 2, 2008

Revise Article 1006.10(a) of the Standard Specifications to read:

- " (a) Reinforcement Bars. Reinforcement bars will be accepted according to the current Bureau of Materials and Physical Research Policy Memorandum, "Reinforcement Bar and/or Dowel Bar Plant Certification Procedure". The Department will maintain an approved list of producers.
  - (1) Reinforcement Bars (Non-Coated). Reinforcement bars shall be according to ASTM A 706 (A 706M), Grade 60 (420) for deformed bars and the following.
    - a. For straight bars furnished in cut lengths and with a well-defined yield point, the yield point shall be determined as the elastic peak load, identified by a halt or arrest of the load indicator before plastic flow is sustained by the bar and dividing it by the nominal cross-sectional area of the bar.
    - b. For bars without a well-defined yield point, including bars straightened from coils, the yield strength shall be determined by taking the corresponding load at 0.005 strain as measured by an extensometer (0.5% elongation under load) and dividing it by the nominal cross-sectional area of the bar.

- c. For bars straightened from coils or bars bent from fabrication, there shall be no upper limit on yield strength; and for bar designation Nos. 3 6 (10 19), the elongation after rupture shall be at least 9%.
- d. Heat Numbers. Bundles or bars at the construction site shall be marked or tagged with heat identification numbers of the bar producer.
- e. Guided Bend Test. Bars may be subject to a guided bend test across two pins which are free to rotate, where the bending force shall be centrally applied with a fixed or rotating pin of a certain diameter as specified in Table 3 of ASTM A 706 (A 706M). The dimensions and clearances of this guided bend test shall be according to ASTM E 190.
- f. Spiral Reinforcement. Spiral reinforcement shall be deformed or plain bars conforming to the above requirements or cold-drawn steel wire conforming to AASHTO M 32.
- (2) Epoxy Coated Reinforcement Bars. Epoxy coated reinforcement bars shall be according to Article 1006.10(a)(1) and shall be epoxy coated according to AASHTO M 284 (M 284M) and the following.
  - a. Certification. The epoxy coating applicator shall be certified according to the current Bureau of Materials and Physical Research Policy Memorandum, "Epoxy Coating Plant Certification Procedure". The Department will maintain an approved list.
  - b. Coating Thickness. The thickness of the epoxy coating shall be 7 to 12 mils (0.18 to 0.30 mm). When spiral reinforcement is coated after fabrication, the thickness of the epoxy coating shall be 7 to 20 mils (0.18 to 0.50 mm).
  - c. Cutting Reinforcement. Reinforcement bars may be sheared or sawn to length after coating, providing the end damage to the coating does not extend more than 0.5 in. (13 mm) back and the cut is patched before any visible rusting appears. Flame cutting will not be permitted."

#### SUBCONTRACTOR MOBILIZATION PAYMENTS (BDE)

Effective: April 2, 2005

To account for the preparatory work and operations necessary for the movement of subcontractor personnel, equipment, supplies, and incidentals to the project site and for all other work or operations that must be performed or costs incurred when beginning work approved for subcontracting in accordance with Article 108.01 of the Standard Specifications, the Contractor shall make a mobilization payment to each subcontractor.

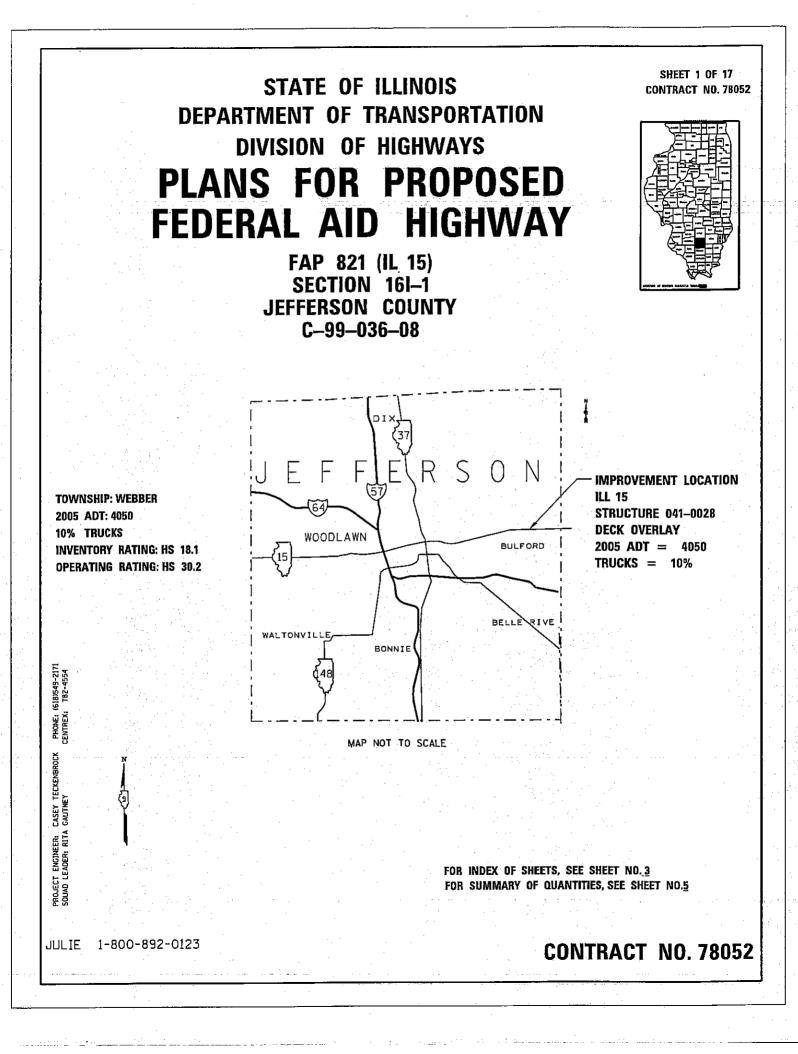
This mobilization payment shall be made at least 14 days prior to the subcontractor starting work. The amount paid shall be equal to 3 percent of the amount of the subcontract reported on form BC 260A submitted for the approval of the subcontractor's work.

This provision shall be incorporated directly or by reference into each subcontract approved by the Department.

# WORKING DAYS (BDE)

Effective: January 1, 2002

The Contractor shall complete the work within <u>30</u> working days.



SHEET 2 OF 17 CONTRACT NO. 78052 SIGNATURE SHEET STATE OF ILLINOIS DEPARTMENT OF TRANSPORTATION DIVISION OF HIGHWAYS SUBMITTED FEBT 20 OF MIA CRAMM REGION 5 ENC Prepared By: amm OPERATIONS ENGINEER DISTRICT Examined By: Examined By: DISTRICT LAND ACQUISITION ENGINEER Examined By: Cance MLam DIST Examined By: DISTRICT STUDIOS AND PLANS ENGLI Examined By: CONSTRUCTION ENGINEER DESTRICT Examined By: DIST ENGINEER Examined By PROJECT IMPLEMENTATION ENGINEER 

SHEET <u>3</u> OF <u>17</u> CONTRACT NO. 78052

# INDEX OF SHEETS

# PAGE NO. DESCRIPTION

· 1	COVER SHEET
2	SIGNATURES
3	INDEX OF SHEETS, STANDARDS
4	GENERAL NOTES
5	SUMMARY OF QUANTITIES
6	GENERAL ELEVATION, GENERAL PLAN
7	DECK CROSS SECTION
8	CONCRETE OVERLAY PLAN VIEW
9	TYPICAL SECTION CONCRETE OVERLAY
10	SECTIONS THRU ABUTMENT
11	STEEL PLATE DETAIL
12	POLYMER MODIFIED PORTLAND CEMENT MORTAR
13	STAGE CONSTRUCTION
14	PAINT PAVEMENT MARKING - LINE 4"
15-17	BAR SPLICER ASSEMBLY DETAILS
a tan sa	

# STANDARDS

701316-03 701201-02 701311-02 701901 LANE CLOSURE, 2L, 2W, BRIDGE REPAIR, FOR SPEEDS > 45 MPH LANE CLOSURE, 2L, 2W, DAY ONLY, FOR SPEEDS > 45 MPH LANE CLOSURE, 2L, 2W, MOVING, DAY ONLY TRAFFIC CONTROL DEVICES

SHEET <u>4</u> DF <u>17</u> CONTRACT NO. 78052

### GENERAL NOTES

The seasonal requirements of Article 420.18 do not apply to application of protective coat on concrete wearing surface.

Plan dimensions and details relative to existing plans are subject to routine variations. The Contractor shall field verify existing dimensions and details affecting new construction and make necessary approved adjustments prior to construction or ordering of materials. Such variations shall not be cause for additional compensation for a change in the scope of the work, however, the Contractor will be paid for the quantity actually furnished based upon the unit price bid for the work.

The advance detector loops are typically located 275 feet in advance of the stop bar. The bureau of operations must approve the loop locations prior to installation.

The dimensions between signs may be modified slightly so as to avoid conflicts with the existing side roads, commercial entrances, and private entrances. The bureau of operations should approve final placement of traffic control signing.

While signal heads are mounted in place, but not yet in operation, they shall be securely covered in white plastic.

Reinforcement bars shall conform to the requirements of ASTM A706 Grade 60 (IL-Modified).

No full depth bridge deck repair is anticipated. However, if hydro-scarification removes concrete to expose the bottom layer of reinforcement, this area shall be repaired as full depth bridge deck repair. Full depth repair will be paid coording to Article 109.04 of the Standard Specifications.

SHEET <u>5</u> OF <u>17</u> Contract No. 78052

# SUMMARY OF QUANTITIES

•

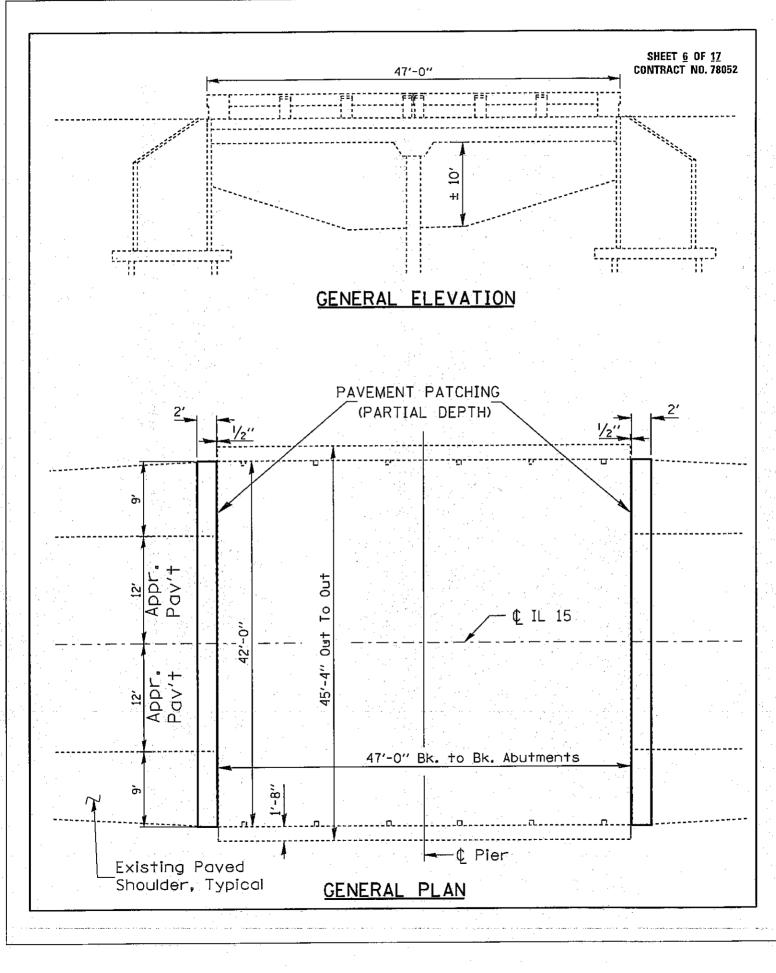
SFTY-2A 100% STATE

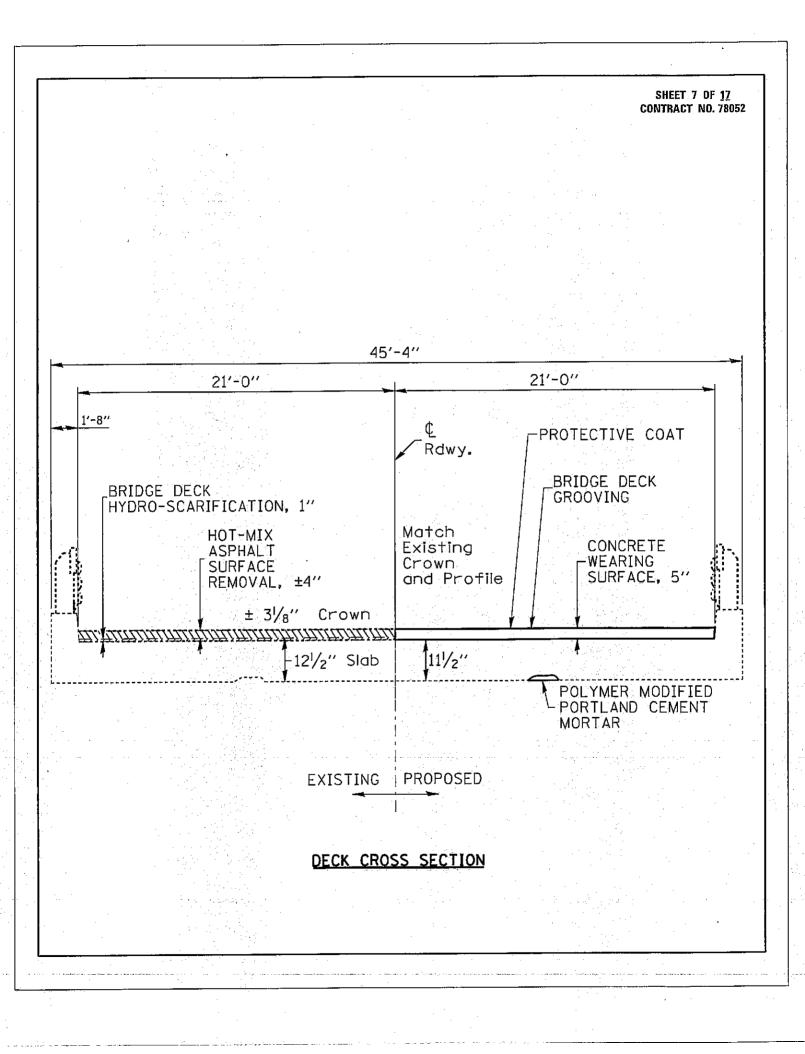
CODE NO.	ITEM DESCRIPTION	UNIT	QUANTIT
42001300	PROTECTIVE COAT	SQ. / YD -	219.3
44001005	HOT-MIX ASPHALT SURFACE REMOVAL	SQ / YD	219.3
44212900	PAVEMENT PATCHING (PARTIAL DEPTH)	SO YD	20
50300260	BRIDGE DECK GROOVING	SQ_YD;	207.4
50301200	CONCRETE WEARING SURFACE	SQ / YD	219.3
50800205	REINFORCEMENT BARS, EPOXY COATED	POUND	2660
50800515	BAR SPLICERS	EACH	47
57000400	ENGINEER'S FIELD OFFICE, TYPE A	CAL MO	2
67100100	MOBILIZATION	L 🖯 SUM	1
70100100	TRAFFIC CONTROL AND PROTECTION, STANDARD 701316	EACH	1
70106500	TEMPORARY BRIDGE TRAFFIC SIGNALS	EACH	1
70106800	CHANGEABLE MESSAGE SIGN	CAL ; MO	2
70301000	WORK ZONE PAVEMENT MARKING REMOVAL	SO FT	27
78001110	PAINT PAVEMENT MARKING-LINE 4"	FOOT	195
X0322194	POLYMER MODIFIED PORTLAND CEMENT MORTAR	SO FT	89.5
Z0006201	BRIDGE DECK HYDRO-SCARIFICATION 1"	SO YD	219.3

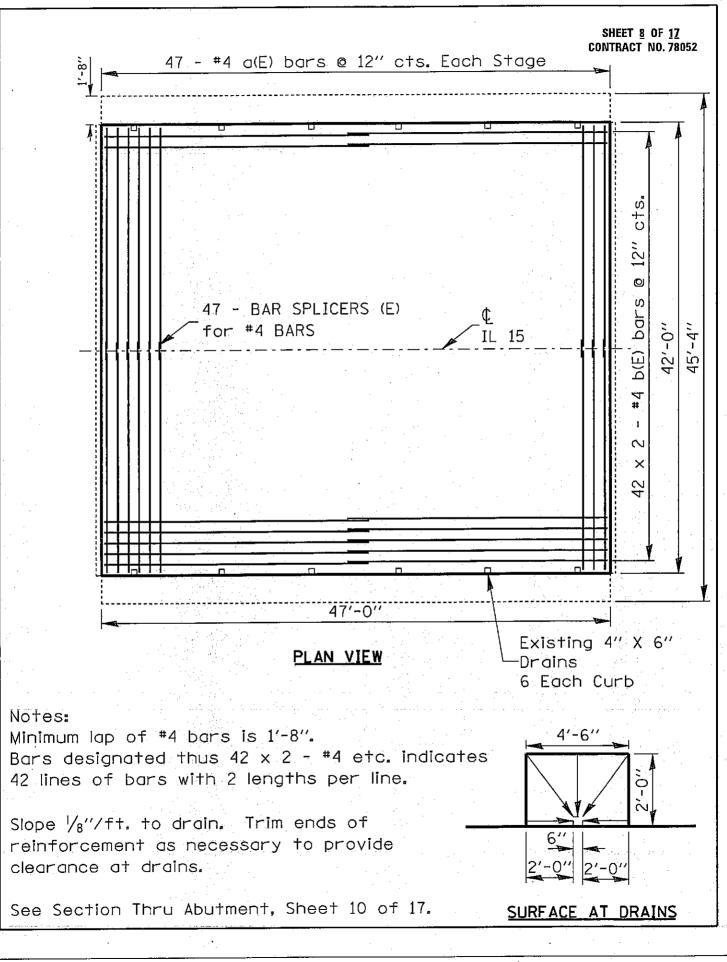
_____

* SPECIALTY ITEMS

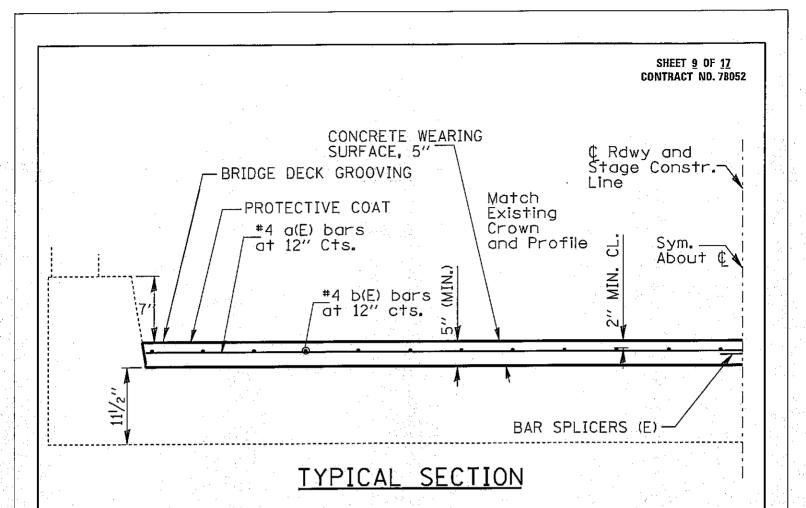
-----







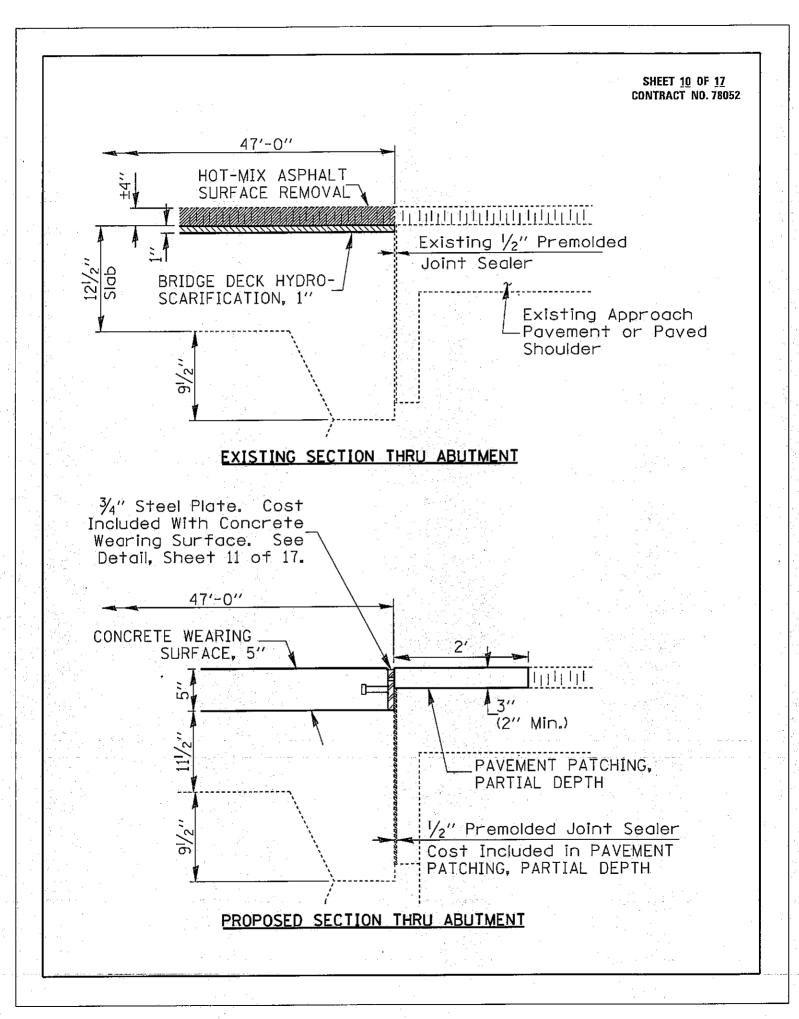
.

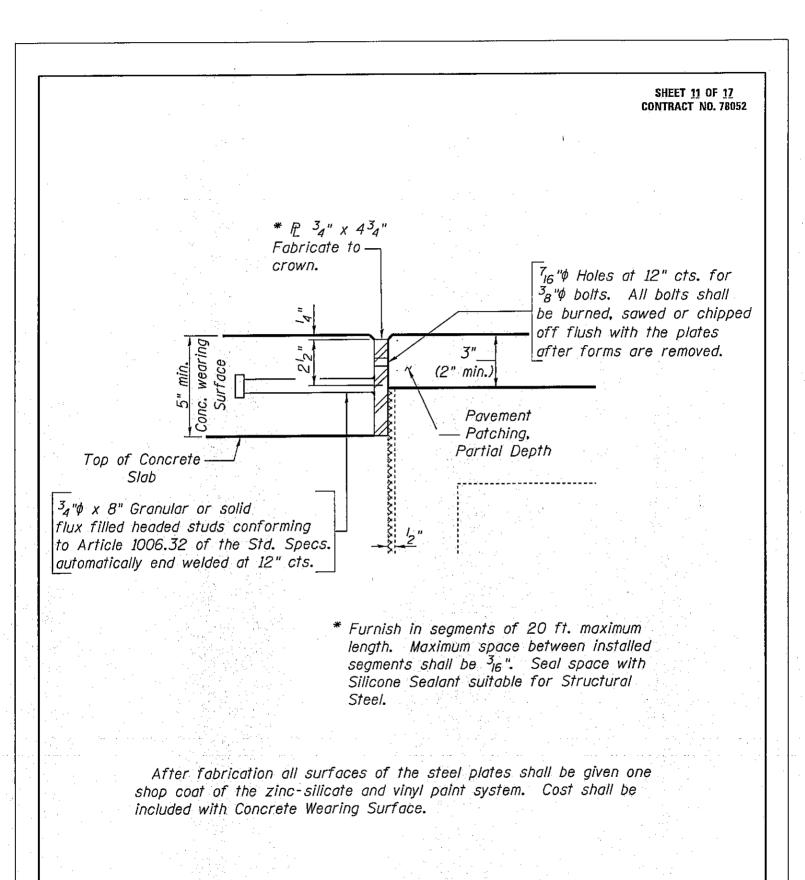


# BILL OF REINFORCEMENT

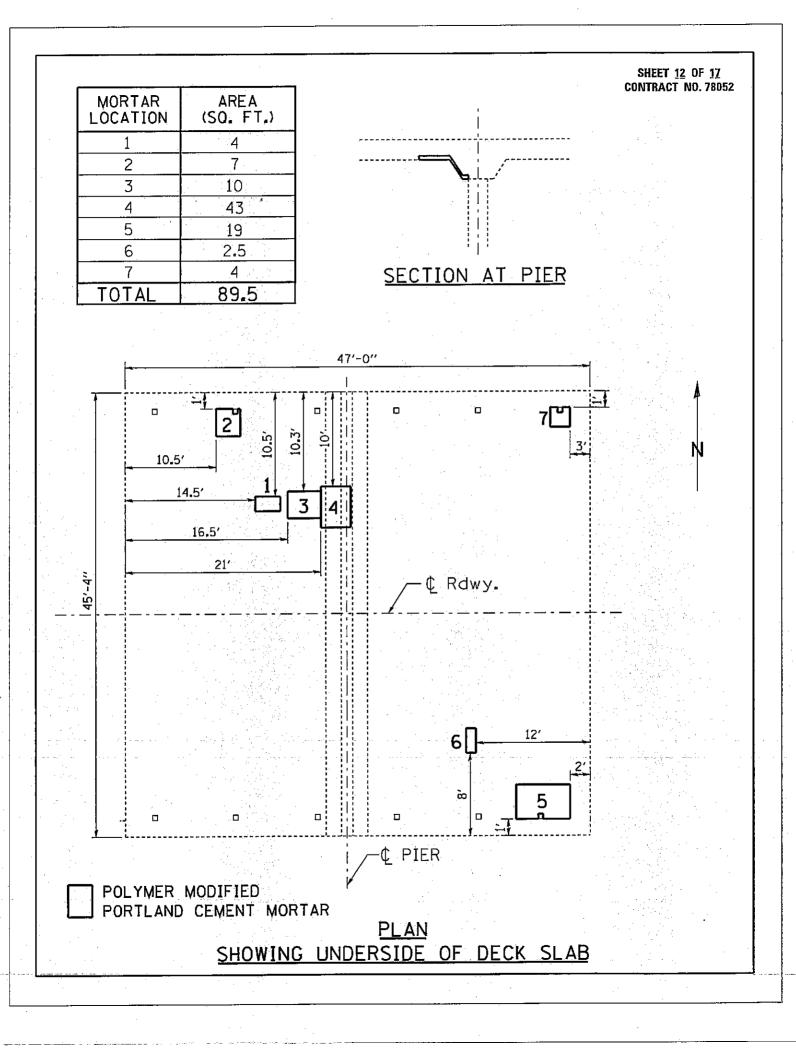
BAR	NUMBER	SIZE	LENGTH	SHAPE
a(E)	94	#4	20'-9''	
b(E)	84	#4	24'-3''	
		TOTAL	POUND	2660

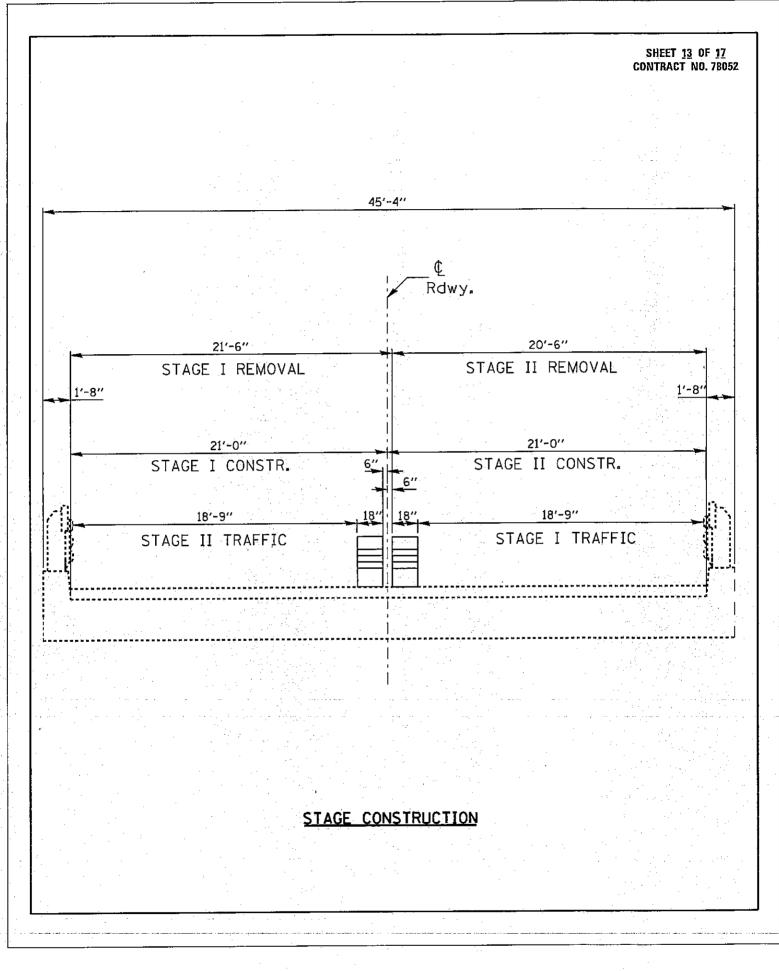
Reinforcement bars designated (E) shall be epoxy coated.





### STEEL PLATE DETAIL





.

## PAINT PAVEMENT MARKING - LINE 4"

	FC	ОТ
YELLOW	1	WHITE
93		102

SHEET 15 OF 17 **CONTRACT NO. 78052** The diameter of this part is equal or larger than the diameter of bar spliced. ППП The diameter of this part is the same as the diameter. of the bar spliced. ROLLED THREAD DOWEL BAR <u>Manana an</u> ** ONE PIECE -Wire Connector mmm 1700 The WELDED SECTIONS BAR SPLICER ASSEMBLY ALTERNATIVES ** Heavy Hex Nuts conforming to ASTM A 563, Grade C, D or DH may be used. - Stage Construction Line Template Bolt F जनननम् Π "A " Threaded or Coll Forms . Foam Plugs Splicer Rods (E) गतनम् Washer Face "B" INSTALLATION AND SETTING METHODS "A" Set bar splicer assembly by means of a template bolt. "B" Set bar splicer assembly by nailing to wood forms or cementing to steel forms. (E) : Indicates epoxy coating.

			SHEET <u>16</u> OF <u>17</u> CONTRACT NO. 78052
·			
	Stage I Construction	Stage Construction Line	7
	Sidy 1 Colon denon		
Reinforcement Bars	Threaded or Coil Loop Couplers (E)	Threaded or Coil Splicer Rods (E)	Reinforcement Bars
	<u>1/2</u> cl.		
	C/.		
	S	TANDARD	
	Bar No. Size	Assemblies Required	
	#4	47 Stage Constr. Line	
n an an Araba an Araba an Araba an Araba. An Araba an Araba an Araba an Araba an Arab		BAR SPLICER ASSEMBLY DE	TAILS
	$ \frac{1}{2} \left( \frac{1}{2} + $		
<u>L.                                    </u>			

# NOTES

Bar splicer assemblies shall be of an approved type and shall develop in tension at least 125 percent of the yield strength of the lapped reinforcement bars.

Splicer rods shall be of minimum 60 ksi yield strength, threaded or coiled full length. All reinforcement bars shall be lapped and tied to the splicer rods or dowel bars. Bar splicer assemblies shall be epoxy coated according to the requirements for reinforcement bars.

Other systems of similar design may be submitted to the Engineer for approval. Approval shall be based on certified test results from an approved testing laboratory that the proposed bar splicer assembly satisfies the following requirements:

- (1)
- Minimum Capacity (Tension in kips) =  $1.25 \times fy \times A_{t}$

Minimum *Pull-out Strength = 0.66 x fy  $x A_t$ 

2 (Tension in kips)

Where fy = Yield strength of lapped reinforcement bars in ksi.

- $A_t$  = Tensile stress area of lapped reinforcement bars.
- = 28 day concrete

1. 1. 1. 1. 1. 1. 1. 1. 1. 1. 1. 1. 1. 1							
BAR SPLIC	ER ASSEMBLI	ES					
	Strength Requirements						
Splicer Rod or Dowel Bar Length		Min. Pull-Out Strengt kips - tension					
1'-8''	14.7	7.9					
2'-0''	23.0	12.3					
2'-7"	33.1	17.4					
3'-5''	45.1	23.8					
4'-6''	58.9	<u> </u>					
5'-9''	75.0	39.6					
7'-3''	95.0	50.3					
9'-0''	117.4	61.8					
	Splicer Rod or Dowel Bar Length 1'-8'' 2'-0'' 2'-7'' 3'-5'' 4'-6'' 5'-9'' 7'-3''	Splicer Rod or Dowel Bar Length         Min. Capacity kips - tension           1'-8''         14.7           2'-0''         23.0           2'-7''         33.1           3'-5''         45.1           4'-6''         58.9           5'-9''         75.0           7'-3''         95.0					

### ILLINOIS DEPARTMENT OF LABOR

## PREVAILING WAGES FOR JEFFERSON COUNTY EFFECTIVE APRIL 2008

The Prevailing rates of wages are included in the Contract proposals which are subject to Check Sheet #5 of the Supplemental Specifications and Recurring Special Provisions. The rates have been ascertained and certified by the Illinois Department of Labor for the locality in which the work is to be performed and for each craft or type of work or mechanic needed to execute the work of the Contract. As required by Prevailing Wage Act (820 ILCS 130/0.01, et seq.) and Check Sheet #5 of the Contract, not less than the rates of wages ascertained by the Illinois Department of Labor and as revised during the performance of a Contract shall be paid to all laborers, workers and mechanics performing work under the Contract. Post the scale of wages in a prominent and easily accessible place at the site of work.

If the Illinois Department of Labor revises the prevailing rates of wages to be paid as listed in the specification of rates, the contractor shall post the revised rates of wages and shall pay not less than the revised rates of wages. Current wage rate information shall be obtained by visiting the Illinois Department of Labor web site at <a href="http://www.state.il.us/agency/idol/">http://www.state.il.us/agency/idol/</a> or by calling 312-793-2814. It is the responsibility of the contractor to review the rates applicable to the work of the contract at regular intervals in order to insure the timely payment of current rates. Provision of this information to the contractor by means of the Illinois Department of Labor web site satisfies the notification of revisions by the Department to the contractor pursuant to the Act, and the contractor agrees that no additional notice is required. The contractor shall notify each of its subcontractors of the revised rates of wages.

# Jefferson County Prevailing Wage for April 2008

ABSESTOS ABT-GEN         ALL         21.000         21.450         1.5         2.0         5.500         6.500         0.000         0.700           ASBESTOS ABT-MEC         BLD         25.690         26.690         1.5         1.5         2.0         5.500         3.000         0.300         0.300           CARPENTER         BLD         26.010         2.001         1.5         1.5         2.0         6.400         5.700         0.000         0.350           CARPENTER         HUY         28.400         30.301         1.5         2.0         5.300         4.000         0.000         1.5           CEMENT MASON         HLD         24.400         25.000         1.5         1.5         2.0         5.300         3.700         0.000         0.200           CEMENT MASON         HLD         24.400         25.001         1.5         1.5         2.0         6.400         5.700         0.000         0.200           CEMENT MASON         HLD         24.740         24.810         1.5         1.5         2.0         5.300         3.700         0.000         0.200           CLARTER         BLD         24.740         24.810         1.5         1.5         2.0 <t< th=""><th></th><th></th><th></th><th></th><th>Base</th><th>FRMAN</th><th></th><th></th><th></th><th></th><th>Pensn</th><th>Vac</th><th>Trng</th></t<>					Base	FRMAN					Pensn	Vac	Trng
ASBERTOS ART-MCC         BLD         25.690         26.90         1.5         1.5         2.0         5.0         0.000         0.000         0.000         0.000         0.000         0.000         0.000         0.000         0.000         0.000         0.000         0.000         0.000         0.000         0.000         0.000         0.000         0.000         0.000         0.000         0.000         0.000         0.000         0.000         0.000         0.000         0.000         0.000         0.000         0.000         0.000         0.000         0.000         0.000         0.000         0.000         0.000         0.000         0.000         0.000         0.000         0.000         0.000         0.000         0.000         0.000         0.000         0.000         0.000         0.000         0.000         0.000         0.000         0.000         0.000         0.000         0.000         0.000         0.000         0.000         0.000         0.000         0.000         0.000         0.000         0.000         0.000         0.000         0.000         0.000         0.000         0.000         0.000         0.000         0.000         0.000         0.000         0.000         0.000         0.000         <		==		=									
BOLLERMAKER         BLD         28.500         31.000         1.5         1.5         2.0         6.400         5.700         0.000         0.300           CARPENTER         BLD         28.530         30.030         1.5         1.5         2.0         5.300         4.000         0.000         0.330           CARPENTER         BMY         28.480         30.230         1.5         1.5         2.0         5.300         4.000         0.000         0.200           CEMENT MASON         BLD         24.000         25.000         1.5         1.5         2.0         5.300         4.000         0.000         0.200           CERAMIC TLLE FNSHER         BLD         24.900         0.000         1.5         1.5         2.0         5.150         7.070         0.000         0.250           FLOOR LAYER         BLD         27.680         28.40         1.5         1.5         2.0         5.300         8.860         0.000         0.250           FLOOR LAYER         BLD         23.02         2.0         5.30         5.300         8.860         0.000         0.430           LABORR         BLD         23.00         2.0         1.5         2.0         5.300         0.000 </td <td></td>													
BELC         26.010         27.510         1.5         2.0         6.400         5.700         0.000         0.000         0.350           CARPENTER         BLD         28.530         30.030         1.5         1.5         2.0         5.300         4.000         0.000         0.350           CEMENT         MASON         BLD         24.000         25.000         1.5         1.5         2.0         5.300         4.000         0.000         0.350           CEMENT         MASON         HWY         23.500         25.000         1.5         1.5         2.0         5.150         3.00         0.000         0.200           CERNERT         BLD         24.990         0.000         1.5         1.5         2.0         5.150         3.070         0.000         0.000         0.000         0.000         0.000         0.000         0.000         0.000         0.000         0.000         0.000         0.000         0.000         0.000         0.000         0.000         0.000         0.000         0.000         0.000         0.000         0.000         0.000         0.000         0.000         0.000         0.000         0.000         0.000         0.000         0.000         0.000													
CARPENTER         BLD         28.530         30.030         1.5         1.5         2.0         5.300         4.000         0.000         0.350           CEMENT MASON         BLD         24.000         25.000         1.5         1.5         2.0         5.300         4.000         0.000         0.200           CERMENT MASON         BLD         24.000         25.000         1.5         1.5         2.0         5.300         4.000         0.000         0.200           CERMENT TILE FINHER         BLD         24.990         0.000         1.5         1.5         2.0         5.100         3.470         0.000         0.500           ELCCTRONICS YS TECH         BLD         27.680         28.430         1.5         1.5         2.0         5.300         4.000         0.000         0.450           ITOM WORKER         BLD         21.000         21.450         1.5         1.5         2.0         5.300         4.000         0.000         4.250           LABORER         BLD         21.000         21.450         1.5         1.5         2.0         6.300         9.000         0.420           LABORER         BLD         24.990         0.000         1.5         1.5													
CARPENTER         HW         28.480         30.230         1.5         1.5         2.0         5.300         4.000         0.000         0.200           CEMENT MASON         HW         23.500         25.000         1.5         1.5         2.0         5.300         4.050         0.000         0.200           CERENT MASON         HW         23.500         25.000         1.5         1.5         2.0         5.300         4.050         0.000         0.500           CERENTCATILE FISHER         BLD         24.900         0.000         1.5         1.5         2.0         5.150         7.070         0.000         0.500           FLAOR LAVER         BLD         27.680         28.430         1.5         1.5         2.0         5.300         8.00         0.000         0.500           TAVER         BLD         23.930         24.930         1.5         1.5         2.0         6.300         9.000         0.400           LABORR         BLD         21.000         21.450         1.5         1.5         2.0         6.300         0.000         0.500           MARLE FINISHERS         BLD         24.990         0.001         1.5         1.5         2.0         6.000 <td></td>													
CEMENT MASON         BLD         24.000         25.000         1.5         1.5         2.0         5.300         3.700         0.000         0.200           CERMENT MASON         HW         23.500         25.000         1.5         1.5         2.0         5.300         3.700         0.000         0.200           CERMENT TLE         FINHER         BLD         24.990         0.000         1.5         1.5         2.0         6.100         0.000         0.500           ELCTRONC SYS TECH         BLD         27.680         28.430         1.5         1.5         2.0         5.300         8.000         0.000         0.250           GLAZIRR         BLD         31.240         32.240         1.5         1.5         2.0         5.300         8.60         0.000         0.420           LABORER         BLD         21.000         21.450         1.5         1.5         2.0         5.300         4.000         0.000         0.420           LABORER         BLD         24.990         0.001         1.5         1.5         2.0         6.300         0.000         0.430           LABORER         BLD         24.990         0.000         1.5         1.5         2.0													
CEMENT MASON         HYZ         23.500         25.000         1.5         1.5         2.0         5.300         3.700         0.000         0.200           CERAMIC TILE FISHER         BLD         24.990         0.000         1.5         1.5         2.0         5.100         7.070         0.000         0.530           FLOOR LATER         BLD         26.740         28.240         1.5         1.5         2.0         5.150         3.700         0.000         0.350           GLAZIRE         BLD         23.930         24.930         1.5         1.5         2.0         6.300         0.000         0.420           LABORER         BLD         23.930         24.931         1.5         1.5         2.0         5.300         8.60         0.000         0.420           LABORER         BLD         21.000         21.450         1.5         1.5         2.0         6.300         6.500         0.000         0.420           LABORER         BLD         28.303         0.303         1.5         1.5         2.0         6.300         0.000         0.420           LABORER         BLD         28.303         0.303         1.5         1.5         2.0         6.700													
CERAMIC TILE FISHER         BLD         24.990         0.000         1.5         1.5         2.0         6.400         0.000         0.430           ELECTRICIAN         BLD         26.740         28.240         1.5         2.0         5.150         7.070         0.000         0.250           FLOOR LAYER         BLD         26.740         28.430         1.5         1.5         2.0         5.150         3.470         0.000         0.250           CLAZER         BLD         23.930         24.930         1.5         1.5         2.0         4.550         3.800         0.000         0.420           LABORER         BLD         21.000         21.450         1.5         1.5         2.0         6.350         0.000         0.400           MACHINIST         BLD         24.990         0.000         1.5         1.5         2.0         6.400         5.000         0.000         0.430           MARLE         MASON         BLD         28.530         30.030         1.5         1.5         2.0         6.700         1.2.35         0.000         0.000         0.300           MARLE         MASON         BLD         28.530         30.030         1.5         1.5													
LLECTRICIAN         ALL         33.680         35.930         1.5         1.5         2.0         5.150         3.07         0.000         0.500           FLOCR LAYER         BLD         26.740         28.240         1.5         2.0         5.150         3.07         0.000         0.250           GLAZIER         BLD         23.740         22.240         1.5         2.0         5.300         4.000         0.000         0.450           IABORER         BLD         21.000         21.450         1.5         2.0         5.350         6.500         0.000         0.420           MARELE         FINISHERS         BLD         21.000         21.450         1.5         2.0         5.300         4.000         0.000         0.425           MARLE         FINISHERS         BLD         26.100         27.510         1.5         2.0         6.300         4.000         0.000         0.425           MARLE         MASON         BLD         28.530         0.030         1.5         2.0         6.300         4.000         0.000         0.400         0.000         0.400         0.000         0.400         0.000         0.000         0.000         0.000         0.000         0.000 <td></td>													
LLECTRONIT SYS TECH         BLD         26,740         28,240         1.5         1.5         2.0         5,150         3,470         0.000         0.250           FLOOR LAYER         BLD         23,930         24,930         1.5         2.0         5,150         3,470         0.000         0.250           HT/FROST INSULATOR         BLD         23,930         24,930         1.5         1.5         2.0         6,350         8.60         0.000         0.420           LABORER         BLD         21,000         21.450         1.5         1.5         2.0         6,350         0.000         0.420           LABORER         HW         21.000         21.450         1.5         1.5         2.0         6,300         0.000         0.420           MAREL         FINISHERS         BLD         24.990         0.001         1.5         1.5         2.0         6,400         0.000         0.430           MILLWRIGHT         HW         28.403         0.303         1.5         1.5         2.0         6,700         1.235         0.000         1.000           OPERATING ENGINEER         ALL         2.1200         1.5         1.5         2.0         6,700         1.235         <													
GLAZIER         BLD         23.930         24.930         1.5         1.5         2.0         4.550         3.800         0.000         0.250           HT/PROST         INSULATOR         BLD         31.240         32.240         1.5         1.5         2.0         8.360         0.000         0.420           LABORER         BLD         21.000         21.450         1.5         1.5         2.0         6.360         9.150         0.000         0.600           MACHINIST         BLD         21.000         21.450         1.5         1.5         2.0         5.350         6.500         0.000         0.600           MARELE MASON         BLD         24.990         0.000         1.5         1.5         2.0         6.400         5.700         0.000         0.420           MARELE MASON         BLD         28.530         30.301         1.5         1.5         2.0         6.400         5.000         0.000         0.350           OPERATING ENGINEER         ALL         2         2.900         1.5         1.5         2.0         6.700         12.35         0.000         1.000           OPERATING ENGINEER         ALL         2         2.900         1.5         1.5 <td>ELECTRONIC SYS TECH</td> <td></td>	ELECTRONIC SYS TECH												
HT/FROST INSULATOR       BLD       31.240       32.240       1.5       1.5       2.0       6.300       8.60       0.000       0.420         LABORER       BLD       21.000       21.450       1.5       1.5       2.0       6.350       6.500       0.000       0.420         LABORER       HWY       21.000       21.450       1.5       2.0       5.350       6.500       0.000       0.600         MACHINIST       BLD       38.390       40.330       2.0       2.0       4.880       0.500       0.000       0.430         MARLIMRIGHT       BLD       26.010       27.510       1.5       1.5       2.0       5.300       4.000       0.000       0.430         MILLWRIGHT       BLD       26.010       27.510       1.5       1.5       2.0       6.700       12.35       0.000       1.50         OPERATING ENGINEER       ALL       2       2.5870       29.000       1.5       1.5       2.0       6.700       12.35       0.000       1.000         OPERATING ENGINEER       ALL       2       1.50       2.0       6.700       12.35       0.000       1.000         OPERATING ENGINEER       ALL       2       2.1	FLOOR LAYER		BLD		27.680	28.430	1.5	1.5	2.0	5.300	4.000	0.000	0.350
IRON WORKER       ALL       27.350       28.850       1.5       1.5       2.0       6.360       9.150       0.000       0.420         LABORER       BLD       21.000       21.450       1.5       2.0       5.350       6.500       0.000       0.600         MARELE       FINISHERS       BLD       24.990       0.001       1.5       1.5       2.0       6.480       6.550       2.650       0.000       0.423         MARELE       MARDIE       FINISHERS       BLD       24.990       0.001       1.5       1.5       2.0       6.400       5.700       0.000       0.435         MILLWRIGHT       BLD       28.530       30.030       1.5       1.5       2.0       6.700       1.235       0.000       1.000       0.350         OPERATING ENGINEER       ALL       2       2.5.870       29.000       1.5       1.5       2.0       6.700       1.235       0.000       1.000       0.000       0.000       1.000       0.001       1.000       0.001       1.000       0.001       0.000       1.000       0.001       1.000       0.001       1.000       0.001       1.000       0.001       1.000       0.001       1.000       0.001	GLAZIER		BLD		23.930	24.930	1.5	1.5	2.0	4.550	3.800	0.000	0.250
LABORER         ELD         21.000         21.450         1.5         2.0         5.350         6.500         0.000         0.600           MACHINIST         ELD         38.390         40.390         2.0         2.0         2.0         4.800         0.000         0.600           MARELE FINISHERS         ELD         24.990         0.000         1.5         1.5         2.0         6.000         5.400         0.000         0.425           MARELE MASON         ELD         28.530         30.030         1.5         1.5         2.0         6.000         6.400         0.000         0.425           MARELE MASON         ELD         28.530         30.030         1.5         1.5         2.0         6.700         1.235         0.000         0.000         0.350           OPERATING ENGINEER         ALL         2.25.870         2.000         1.5         1.5         2.0         6.700         1.235         0.000         1.000           OPERATING ENGINEER         ALL         2.1.30         2.000         1.5         1.5         2.0         6.700         1.2.35         0.000         1.000           OPERATING ENGINEER         ALL         2.1.30         2.000         1.5	HT/FROST INSULATOR		BLD		31.240	32.240	1.5	1.5	2.0	5.300	8.860	0.000	0.450
LABORER       HWY       21.000       21.450       1.5       2.0       5.350       6.150       0.000       0.600         MARLLE FINTSHERS       BLD       28.390       0.030       2.0       2.0       2.0       4.800       6.550       2.600       0.000       0.4330         MARBLE FINTSHERS       BLD       24.990       0.000       1.5       1.5       2.0       6.000       5.700       0.000       0.433         MILLWRIGHT       BLD       28.530       30.030       1.5       1.5       2.0       6.700       1.235       0.000       0.000       0.350         OPERATING ENGINEER       ALL       1       27.000       29.000       1.5       1.5       2.0       6.700       12.35       0.000       1.000         OPERATING ENGINEER       ALL       2       2.120       2.00       1.5       1.5       2.0       6.700       1.235       0.000       1.000       0.000       0.000       1.000       0.000       1.000       0.000       1.000       0.000       1.000       0.000       1.000       0.000       1.000       0.000       1.000       0.000       1.000       0.000       1.000       0.000       1.000       0.000	IRON WORKER		ALL		27.350	28.850	1.5	1.5	2.0	6.360	9.150	0.000	0.420
MACHINIST         BLD         38.390         40.390         2.0         2.0         2.0         4.880         6.550         2.650         0.000           MARBLE FINISHERS         BLD         24.990         0.000         1.5         1.5         2.0         6.400         5.700         0.000         0.433           MARDLE MASON         BLD         28.530         30.030         1.5         1.5         2.0         6.400         5.700         0.000         0.433           MILLWRIGHT         BLD         28.530         30.030         1.5         1.5         2.0         6.700         12.35         0.000         0.350           OPERATING ENGINEER         ALL         27.000         1.55         1.5         2.0         6.700         12.35         0.000         1.000           OPERATING ENGINEER         ALL         21.120         29.000         1.5         1.5         2.0         6.700         12.35         0.000         1.000           OPERATING ENGINEER         ALL         21.120         29.000         1.5         1.5         2.0         6.700         12.35         0.000         1.000           OPERATING ENGINEER         ALL         21.320         21.20         1.5	LABORER		BLD		21.000	21.450	1.5	1.5	2.0	5.350	6.500	0.000	0.600
MARBLE FINISHERS         BLD         24.990         0.000         1.5         1.5         2.0         6.000         5.400         0.000         0.425           MARBLE MASON         BLD         26.010         27.510         1.5         1.5         2.0         6.400         5.700         0.000         0.435           MILLWRIGHT         HWY         28.480         30.230         1.5         1.5         2.0         5.300         4.000         0.000         0.350           OPERATING ENGINEER         ALL         27.000         29.000         1.5         1.5         2.0         6.700         12.35         0.000         1.000           OPERATING ENGINEER         ALL         21.390         29.000         1.5         1.5         2.0         6.700         12.35         0.000         1.000           OPERATING ENGINEER         ALL         21.310         29.000         1.5         1.5         2.0         6.700         12.35         0.000         1.000           OPERATING ENGINEER         ALL         21.510         29.000         1.5         1.5         2.0         6.700         12.35         0.000         1.000           PAINTER         ALL         21.320         21.820	LABORER		HWY		21.000	21.450	1.5	1.5					
MARELE MASONBLD26.01027.5101.51.52.06.4005.7000.0000.430MILLWRIGHTBLD28.53030.0301.51.52.05.3004.0000.0000.350OPERATING ENGINEERALL127.00029.0001.51.52.06.70012.350.0001.000OPERATING ENGINEERALL221.30029.0001.51.52.06.70012.350.0001.000OPERATING ENGINEERALL221.45029.0001.51.52.06.70012.350.0001.000OPERATING ENGINEERALL221.75029.0001.51.52.06.70012.350.0001.000OPERATING ENGINEERALL227.55029.0001.51.52.06.70012.350.0001.000OPERATING ENGINEERALL221.32021.8201.51.52.06.70012.350.0001.000OPERATING ENGINEERALL221.32021.8201.51.52.06.70012.350.0001.000OPERATING ENGINEERALL24.42024.9201.51.52.06.70012.350.0001.000OPERATING ENGINEERALL24.42024.9201.51.52.06.70012.350.0001.000PAINTERVERALL24.42024.9201.51.52.0 <t< td=""><td>MACHINIST</td><td></td><td>BLD</td><td></td><td>38.390</td><td>40.390</td><td>2.0</td><td></td><td></td><td></td><td></td><td></td><td></td></t<>	MACHINIST		BLD		38.390	40.390	2.0						
MILLWRIGHTBLD28.53030.0301.51.52.05.3004.0000.0000.350MILLWRIGHTHWY28.48030.2301.51.52.05.3004.0000.0000.350OPERATING ENGINEERALL225.87029.0001.51.52.06.70012.350.0001.000OPERATING ENGINEERALL321.39029.0001.51.52.06.70012.350.0001.000OPERATING ENGINEERALL421.45029.0001.51.52.06.70012.350.0001.000OPERATING ENGINEERALL521.12029.0001.51.52.06.70012.350.0001.000OPERATING ENGINEERALL627.55029.0001.51.52.06.70012.350.0001.000OPERATING ENGINEERALL828.13029.0001.51.52.06.70012.350.0001.000PAINTERALL21.32021.8201.51.52.06.70012.350.0000.230PAINTER VVER 30FTALL24.42024.9201.51.52.04.7004.6500.0000.230PILEDRIVERBLD28.53030.301.51.52.05.3004.0000.0000.350PILEDRIVERBLD29.50032.4501.51.51.52.05.000.0000													
MILLWRIGHTHWY28.48030.2301.51.52.05.3004.0000.0000.350OPERATING ENGINEERALL127.00029.0001.51.52.06.70012.350.0001.000OPERATING ENGINEERALL225.87029.0001.51.52.06.70012.350.0001.000OPERATING ENGINEERALL221.45029.0001.51.52.06.70012.350.0001.000OPERATING ENGINEERALL521.12029.0001.51.52.06.70012.350.0001.000OPERATING ENGINEERALL627.55029.0001.51.52.06.70012.350.0001.000OPERATING ENGINEERALL828.13029.0001.51.52.06.70012.350.0001.000OPERATING ENGINEERALL24.42024.9201.51.52.06.70012.350.0000.230PAINTERALL24.42024.9201.51.52.04.7004.6500.0000.230PAINTERBLD24.42024.9201.51.52.04.0000.0000.350PILEDRIVERBLD29.50032.4501.51.52.05.3004.0000.0000.750PLASTERERBLD29.50032.4501.51.52.06.5001.6000.2000.200 <td></td>													
OPERATING ENGINEERALL 1 27.000 29.000 1.51.5 2.0 6.700 12.35 0.000 1.000OPERATING ENGINEERALL 2 25.870 29.000 1.51.5 2.0 6.700 12.35 0.000 1.000OPERATING ENGINEERALL 4 21.450 29.000 1.51.5 2.0 6.700 12.35 0.000 1.000OPERATING ENGINEERALL 4 21.450 29.000 1.51.5 2.0 6.700 12.35 0.000 1.000OPERATING ENGINEERALL 6 27.550 29.000 1.51.5 2.0 6.700 12.35 0.000 1.000OPERATING ENGINEERALL 6 27.550 29.000 1.51.5 2.0 6.700 12.35 0.000 1.000OPERATING ENGINEERALL 7 27.850 29.000 1.51.5 2.0 6.700 12.35 0.000 1.000OPERATING ENGINEERALL 8 28.130 29.000 1.51.5 2.0 6.700 12.35 0.000 1.000OPERATING ENGINEERALL 21.320 21.820 1.51.5 2.0 4.700 4.650 0.000 0.230PAINTERPMR EQMTALL 24.420 24.920 1.51.5 2.0 4.700 4.650 0.000 0.230PAINTER FWR EQMTALL 24.420 24.920 1.51.5 2.0 5.300 4.000 0.000 0.350PILEDRIVERBLD 28.530 30.030 1.51.5 2.0 7.350 7.500 0.000 0.750PLASTERERBLD 29.500 32.450 1.51.5 2.0 7.350 7.500 0.000 0.750PLASTERERBLD 29.500 32.450 1.51.5 2.0 6.300 4.000 0.000 0.750PLASTERERBLD 29.500 32.450 1.51.5 2.0 6.300 5.650 1.690 0.260SPINKLER FITTERBLD 20.450 21.450 1.51.5 2.0 7.350 7.500 0.000 0.250STONE MASONBLD 26.010 27.510 1.51.5 2.0 6.400 5.700 0.000 0.250STONE MASONBLD 26.000 28.800 1.51.5 2.0 7.900 3.662 0.000 0.000TURCK DRIVERALL 27.642 0.000 1.51.5 2.0 7.900 3.662 0.000 0.000TURCK DRIVERALL 27.642 0.000 1.51.5 2													
OPERATING ENGINEER         ALL 2 25.870 29.000 1.5         1.5 2.0 6.700 12.35 0.000 1.000           OPERATING ENGINEER         ALL 3 21.390 29.000 1.5         1.5 2.0 6.700 12.35 0.000 1.000           OPERATING ENGINEER         ALL 4 21.450 29.000 1.5         1.5 2.0 6.700 12.35 0.000 1.000           OPERATING ENGINEER         ALL 5 21.120 29.000 1.5         1.5 2.0 6.700 12.35 0.000 1.000           OPERATING ENGINEER         ALL 6 27.550 29.000 1.5         1.5 2.0 6.700 12.35 0.000 1.000           OPERATING ENGINEER         ALL 8 28.130 29.000 1.5         1.5 2.0 6.700 12.35 0.000 1.000           OPERATING ENGINEER         ALL 21.320 21.820 1.5         1.5 2.0 4.700 4.650 0.000 0.230           PAINTER OVER 30FT         ALL 24.420 24.920 1.5         1.5 2.0 4.700 4.650 0.000 0.230           PAINTER FWR EQMT         ALL 24.420 24.920 1.5         1.5 2.0 5.300 4.000 0.000 0.350           PILEDRIVER         BLD 28.530 30.030 1.5         1.5 2.0 5.300 4.000 0.000 0.350           PILEPRIVER         BLD 29.500 32.450 1.5         1.5 2.0 7.350 7.500 0.000 0.750           POOFER         BLD 20.450 21.450 1.5         1.5 2.0 6.300 4.000 0.000 0.750           PLASTERER         BLD 20.450 21.450 1.5         1.5 2.0 6.300 5.650 1.600 0.260           SPRINKLER FITTER         BLD 26.010 27.510 1.5         1.5 2.0 6.300 5.650 1.600 0.260           SPRINKLER FITTER         BLD 26.010 27.510				_									
OPERATING ENGINEERALL 3 21.390 29.000 1.51.5 2.0 6.700 12.35 0.000 1.000OPERATING ENGINEERALL 4 21.450 29.000 1.51.5 2.0 6.700 12.35 0.000 1.000OPERATING ENGINEERALL 5 21.120 29.000 1.51.5 2.0 6.700 12.35 0.000 1.000OPERATING ENGINEERALL 6 27.550 29.000 1.51.5 2.0 6.700 12.35 0.000 1.000OPERATING ENGINEERALL 7 27.850 29.000 1.51.5 2.0 6.700 12.35 0.000 1.000OPERATING ENGINEERALL 8 20.130 29.000 1.51.5 2.0 6.700 12.35 0.000 1.000PAINTERALL 24.420 24.920 1.51.5 2.0 4.700 4.650 0.000 0.230PAINTER OVER 30FTALL 24.420 24.920 1.51.5 2.0 4.700 4.650 0.000 0.230PAINTER PWR EQMTALL 24.420 24.920 1.51.5 2.0 5.300 4.000 0.000 0.350PILEDRIVERBLD 28.530 30.030 1.51.5 2.0 5.300 4.000 0.000 0.350PILEDRIVERBLD 29.500 32.450 1.51.5 2.0 5.300 4.000 0.000 0.750PLASTERERBLD 29.500 32.450 1.51.5 2.0 5.300 4.000 0.000 0.750PLUBRTBLD 29.500 32.450 1.51.5 2.0 7.350 7.500 0.000 0.750PLUBRERBLD 29.500 32.450 1.51.5 2.0 6.200 3.850 0.000 0.100PLUMBERBLD 29.500 32.450 1.51.5 2.0 6.200 3.650 1.690 0.260SPRINKLER FITTERBLD 29.500 24.500 1.51.5 2.0 7.000 6.200 0.000 0.430TERRAZZO FINISHERBLD 24.990 0.000 1.51.5 2.0 7.900 3.662 0.000 0.430TERRAZZO FINISHERBLD 24.990 0.000 1.51.5 2.0 7.900 3.662 0.000 0.000TRUCK DRIVERALL 27.192 0.000 1.51.5 2.0 7.900 3.662 0.000 0.000TRUCK DRIVERALL 27.192 0.000 1.51.5 2.0 7.900 3.662 0.000 0.000 <td></td>													
OPERATING ENGINEERALL 4 21.450 29.000 1.51.5 2.0 6.700 12.35 0.000 1.000OPERATING ENGINEERALL 5 21.120 29.000 1.51.5 2.0 6.700 12.35 0.000 1.000OPERATING ENGINEERALL 6 27.550 29.000 1.51.5 2.0 6.700 12.35 0.000 1.000OPERATING ENGINEERALL 6 27.550 29.000 1.51.5 2.0 6.700 12.35 0.000 1.000OPERATING ENGINEERALL 8 28.130 29.000 1.51.5 2.0 6.700 12.35 0.000 1.000PAINTERALL 21.320 21.820 1.51.5 2.0 4.700 4.650 0.000 0.230PAINTER OVER 30FTALL 24.420 24.920 1.51.5 2.0 4.700 4.650 0.000 0.230PILEDRIVERBLD 28.530 30.030 1.51.5 2.0 5.300 4.000 0.000 0.350PILEDRIVERBLD 28.530 30.030 1.51.5 2.0 5.300 4.000 0.000 0.350PIPEFITTERBLD 29.500 32.450 1.51.5 2.0 7.350 7.500 0.000 0.750PLASTERERBLD 29.500 32.450 1.51.5 2.0 7.350 7.500 0.000 0.750ROOFERBLD 20.450 21.450 1.51.5 2.0 6.200 3.850 0.000 0.280STONE MASONBLD 26.010 27.510 1.51.5 2.0 6.400 5.700 0.000 0.250STONE MASONBLD 26.010 27.510 1.51.5 2.0 6.000 5.400 0.000 0.430TERRAZZO FINISHERBLD 24.990 0.000 1.51.5 2.0 6.000 5.400 0.000 0.430TERRAZZO MASONBLD 24.990 0.000 1.51.5 2.0 7.900 3.662 0.000 0.000TRUCK DRIVERALL 3 27.392 0.000 1.51.5 2.0 7.900 3.662 0.000 0.000TRUCK DRIVERALL 4 27.642 0.000 1.51.5 2.0 7.900 3.662 0.000 0.000TRUCK DRIVERALL 2 21.143 0.000 1.51.5 2.0 7.900 3.662 0.000 0.000TRUCK DRIVERALL 2 21.719 0.000 1.51.5 2.0 7.900 3.662 0.000 0.000 <t< td=""><td></td><td></td><td></td><td></td><td></td><td></td><td></td><td></td><td></td><td></td><td></td><td></td><td></td></t<>													
OPERATING ENGINEERALL 521.12029.0001.51.52.06.70012.350.0001.000OPERATING ENGINEERALL 627.55029.0001.51.52.06.70012.350.0001.000OPERATING ENGINEERALL 727.85029.0001.51.52.06.70012.350.0001.000PAINTERMLL 828.13029.0001.51.52.06.70012.350.0001.000PAINTEROVER 30FTALL 24.42024.9201.51.52.04.7004.6500.0000.230PAINTER OVER 30FTALL 24.42024.9201.51.52.04.7004.6500.0000.230PAINTER PWR EQMTALL 24.42024.9201.51.52.04.7004.6500.0000.350PILEDRIVERBLD 28.53030.0301.51.52.05.3004.0000.0000.350PILEDRIVERBLD 29.50032.4501.51.52.07.3507.5000.0000.750PLOBERBLD 29.50032.4501.51.52.07.3507.5000.0000.750PLOTHERBLD 20.45021.4501.51.52.06.2003.8000.0000.750ROOFERBLD 20.45021.4501.51.52.06.2003.8000.0000.260STINKLER FITTERBLD 26.01027.5101.51.52.06.400													
OPERATING ENGINEERALL 627.55029.0001.51.52.06.70012.350.0001.000OPERATING ENGINEERALL 727.85029.0001.51.52.06.70012.350.0001.000OPERATING ENGINEERALL 828.13029.0001.51.52.06.70012.350.0001.000PAINTERALL 1.32021.8201.51.52.04.7004.6500.0000.230PAINTER OVER 30FTALL 24.42024.9201.51.52.04.7004.6500.0000.230PILEDRIVERBLD 28.53030.0301.51.52.05.3004.0000.0000.350PILEDRIVERBLD 29.50032.4501.51.52.05.3004.0000.0000.750PLASTERERBLD 29.50032.4501.51.52.07.3507.5000.0000.750PLOMBERBLD 20.45021.4501.51.52.06.2003.8000.0000.750SCOFERBLD 20.50032.4501.51.52.06.2003.8000.0000.250STONE MASONBLD 26.01027.5101.51.52.06.4005.7000.0000.430TRUCK DRIVERALL26.7920.0001.51.52.06.4005.7000.0000.430TRUCK DRIVERALL27.1920.0001.51.52.07.9003.662<													
OPERATING ENGINEERALL 7 27.850 29.000 1.51.5 2.0 6.700 12.35 0.000 1.000OPERATING ENGINEERALL 8 28.130 29.000 1.51.5 2.0 6.700 12.35 0.000 0.230PAINTERALL 21.320 21.820 1.51.5 2.0 4.700 4.650 0.000 0.230PAINTER OVER 30FTALL 24.420 24.920 1.51.5 2.0 4.700 4.650 0.000 0.230PAINTER PWR EQMTALL 24.420 24.920 1.51.5 2.0 4.700 4.650 0.000 0.230PILEDRIVERBLD 28.530 30.030 1.51.5 2.0 5.300 4.000 0.000 0.350PILEDRIVERBLD 29.500 32.450 1.51.5 2.0 5.300 4.000 0.000 0.350PLASTERERBLD 29.500 32.450 1.51.5 2.0 5.200 3.550 0.000 0.750PLOMBERBLD 29.500 32.450 1.51.5 2.0 5.300 4.000 0.000 0.750ROOFERBLD 29.500 32.450 1.51.5 2.0 6.300 5.650 1.690 0.200SHETMETAL WORKERBLD 29.500 32.450 1.51.5 2.0 6.200 3.800 0.000 0.750SOFTERERBLD 20.450 21.450 1.51.5 2.0 6.305 5.650 1.690 0.260SPINKLER FITTERBLD 35.140 37.690 1.51.5 2.0 6.400 5.700 0.000 0.430STERAZZO FINISHERBLD 26.010 27.510 1.51.5 2.0 6.400 5.700 0.000 0.430TERRAZZO FINISHERBLD 24.990 0.000 1.51.5 2.0 7.900 3.662 0.000 0.430TRUCK DRIVERALL 1 26.792 0.000 1.51.5 2.0 7.900 3.662 0.000 0.000TRUCK DRIVERALL 3 27.392 0.000 1.51.5 2.0 7.900 3.662 0.000 0.000TRUCK DRIVERALL 4 27.642 0.000 1.51.5 2.0 7.900 3.662 0.000 0.000TRUCK DRIVERALL 5 28.392 0.000 1.51.5 2.0 7.900 3.662 0.000 0.000TRUCK DRIVERQ&C 1 21.430 0.000 1.51.5 2.0 7.900 3.662 0.000 0.000TRUCK DRIVE													
OPERATING ENGINEERALL 8 28.130 29.000 1.51.5 2.0 6.700 12.35 0.000 1.000PAINTERALL 21.320 21.820 1.51.5 2.0 4.700 4.650 0.000 0.230PAINTER OVER 30FTALL 24.420 24.920 1.51.5 2.0 4.700 4.650 0.000 0.230PAINTER PWR EQMTALL 24.420 24.920 1.51.5 2.0 4.700 4.650 0.000 0.230PILEDRIVERBLD 28.530 30.03 1.51.5 2.0 5.300 4.000 0.000 0.350PILEDRIVERHWY 28.480 30.230 1.51.5 2.0 5.300 4.000 0.000 0.350PILEDRIVERBLD 29.500 32.450 1.51.5 2.0 5.200 3.550 0.000 0.750PLASTERERBLD 29.500 32.450 1.51.5 2.0 7.350 7.500 0.000 0.750PLASTERERBLD 20.450 21.450 1.51.5 2.0 6.200 3.800 0.000 0.000PLUMBERBLD 20.450 21.450 1.51.5 2.0 6.200 3.800 0.000 0.250SPRINKLER FITTERBLD 20.450 21.450 1.51.5 2.0 6.200 3.800 0.000 0.250SPRINKLER FITTERBLD 20.450 21.450 1.51.5 2.0 6.200 3.800 0.000 0.250SPRINKLER FITTERBLD 26.010 27.510 1.51.5 2.0 6.400 5.700 0.000 0.250STONE MASONBLD 24.990 0.000 1.51.5 2.0 6.400 5.700 0.000 0.430TRUCK DRIVERALL 1 26.792 0.000 1.51.5 2.0 7.900 3.662 0.000 0.430TRUCK DRIVERALL 2 27.192 0.000 1.51.5 2.0 7.900 3.662 0.000 0.000TRUCK DRIVERALL 2 27.422 0.000 1.51.5 2.0 7.900 3.662 0.000 0.000TRUCK DRIVERALL 2 27.422 0.000 1.51.5 2.0 7.900 3.662 0.000 0.000TRUCK DRIVERALL 2 21.430 0.000 1.51.5 2.0 7.900 3.662 0.000 0.000TRUCK DRIVERALL 2 21.750 0.000 1.51.5 2.0 7.900 3.662 0.000 0.000TRUCK DRIVER <td< td=""><td></td><td></td><td></td><td></td><td></td><td></td><td></td><td></td><td></td><td></td><td></td><td></td><td></td></td<>													
PAINTERALL21.32021.8201.51.52.04.7004.6500.0000.230PAINTER OVER 30FTALL24.42024.9201.51.52.04.7004.6500.0000.230PAINTER PWR EQMTALL24.42024.9201.51.52.04.7004.6500.0000.230PILEDRIVERBLD28.53030.0301.51.52.05.3004.0000.0000.350PIEFITTERBLD29.50032.4501.51.52.07.3507.5000.0000.750PLASTERERBLD29.50032.4501.51.52.05.2003.5500.0000.750PLUMBERBLD29.50032.4501.51.52.06.2003.8000.0000.750ROOFERBLD20.45021.4501.51.52.06.2003.8000.0000.250STONE MASONBLD26.01027.5101.51.52.06.4005.7000.0000.430TERRAZZO FINISHERBLD24.9900.0001.51.52.06.4005.7000.0000.430TRUCK DRIVERALL27.1920.0001.51.52.07.9003.6620.0000.430TERRAZZO MASONBLD28.50028.8001.51.52.07.9003.6620.0000.000TRUCK DRIVERALL27.1920.0001.5 <td< td=""><td></td><td></td><td></td><td></td><td></td><td></td><td></td><td></td><td></td><td></td><td></td><td></td><td></td></td<>													
PAINTER OVER 30FTALL24.42024.9201.51.52.04.7004.6500.0000.230PAINTER PWR EQMTALL24.42024.9201.51.52.04.7004.6500.0000.230PILEDRIVERBLD28.53030.0301.51.52.05.3004.0000.0000.350PILEDRIVERHWY28.48030.2301.51.52.07.3507.5000.0000.750PLASTERERBLD29.50032.4501.51.52.07.3507.5000.0000.750PLOMERBLD29.50032.4501.51.52.06.2003.8000.0000.750ROOFERBLD20.45021.4501.51.52.06.2003.8000.0000.260STONE MASONBLD26.01027.5101.51.52.06.4005.7000.0000.430TERRAZZO FINISHERBLD24.9900.0001.51.52.06.4005.7000.0000.430TRUCK DRIVERALL27.1920.0001.51.52.07.9003.6620.0000.430TRUCK DRIVERALL27.6420.0001.51.52.07.9003.6620.0000.000TRUCK DRIVERALL27.6420.0001.51.52.07.9003.6620.0000.000TRUCK DRIVERALL27.6420.0001.5 <t< td=""><td></td><td></td><td></td><td>Ŭ</td><td></td><td></td><td></td><td></td><td></td><td></td><td></td><td></td><td></td></t<>				Ŭ									
PILEDRIVER         BLD         28.530         30.030         1.5         2.0         5.300         4.000         0.000         0.350           PILEDRIVER         HWY         28.480         30.230         1.5         1.5         2.0         5.300         4.000         0.000         0.350           PILEDRIVER         HWY         28.480         30.230         1.5         1.5         2.0         7.350         7.500         0.000         0.750           PLASTERER         BLD         23.500         24.500         1.5         1.5         2.0         7.350         7.500         0.000         0.750           PLASTERER         BLD         29.500         32.450         1.5         1.5         2.0         7.350         7.500         0.000         0.750           PLASTERER         BLD         29.500         32.450         1.5         1.5         2.0         6.350         5.650         1.690         0.260           SHETMETAL WORKER         BLD         26.010         27.510         1.5         1.5         2.0         6.400         5.700         0.000         0.430           TERRAZZO FINISHER         BLD         28.500         28.800         1.5         1.5 <t< td=""><td></td><td></td><td></td><td></td><td></td><td></td><td></td><td></td><td></td><td></td><td></td><td></td><td></td></t<>													
PILEDRIVERHWY28.48030.2301.51.52.05.3004.0000.0000.350PIPEFITTERBLD29.50032.4501.51.52.07.3507.5000.0000.750PLASTERERBLD23.50024.5001.51.52.07.3507.5000.0000.750PLUMBERBLD29.50032.4501.51.52.07.3507.5000.0000.750ROOFERBLD20.45021.4501.51.52.06.2003.8000.0000.000SHEETMETAL WORKERALL28.08029.5801.51.52.06.3505.6501.6900.260SPRINKLER FITTERBLD35.14037.6901.51.52.06.4005.7000.0000.430TERRAZZO FINISHERBLD24.9900.0001.51.52.06.4005.7000.430TRUCK DRIVERALL26.7920.0001.51.52.07.9003.6620.0000.400TRUCK DRIVERALL2.7.3920.0001.51.52.07.9003.6620.0000.000TRUCK DRIVERALL2.7.3920.0001.51.52.07.9003.6620.0000.000TRUCK DRIVERALL2.7.3920.0001.51.52.07.9003.6620.0000.000TRUCK DRIVERALL2.7.4920.0001.51.5 <td>PAINTER PWR EQMT</td> <td></td> <td>ALL</td> <td></td> <td>24.420</td> <td>24.920</td> <td>1.5</td> <td>1.5</td> <td>2.0</td> <td>4.700</td> <td>4.650</td> <td>0.000</td> <td>0.230</td>	PAINTER PWR EQMT		ALL		24.420	24.920	1.5	1.5	2.0	4.700	4.650	0.000	0.230
PIPEFITTERBLD29.50032.4501.51.52.07.3507.5000.0000.750PLASTERERBLD23.50024.5001.51.52.05.2003.5500.0000.100PLUMBERBLD29.50032.4501.51.52.07.3507.5000.0000.750ROOFERBLD20.45021.4501.51.52.06.2003.8000.0000.260SHEETMETAL WORKERALL28.08029.5801.51.52.06.4005.7000.0000.250STONE MASONBLD26.01027.5101.51.52.06.4005.7000.0000.430TERRAZZO FINISHERBLD24.9900.0001.51.52.06.4005.7000.0000.430TERRAZZO MASONBLD28.50028.8001.51.52.06.4005.7000.0000.430TRUCK DRIVERALL227.1920.0001.51.52.07.9003.6620.0000.430TRUCK DRIVERALL227.1920.0001.51.52.07.9003.6620.0000.000TRUCK DRIVERALL327.3920.0001.51.52.07.9003.6620.0000.000TRUCK DRIVERALL28.3920.0001.51.52.07.9003.6620.0000.000TRUCK DRIVERQC1	PILEDRIVER		BLD		28.530	30.030	1.5	1.5	2.0	5.300	4.000	0.000	0.350
PLASTERERBLD23.50024.5001.51.52.05.2003.5500.0000.100PLUMBERBLD29.50032.4501.51.52.07.3507.5000.0000.750ROOFERBLD20.45021.4501.51.52.06.2003.8000.0000.000SHEETMETAL WORKERALL28.08029.5801.51.52.06.3505.6501.6900.260SPRINKLER FITTERBLD35.14037.6901.51.52.06.4005.7000.0000.430TERRAZZO FINISHERBLD24.9900.0001.51.52.06.4005.7000.0000.430TERRAZZO MASONBLD28.50028.8001.51.52.06.4005.7000.0000.430TRUCK DRIVERALL26.7920.0001.51.52.06.4005.7000.0000.430TRUCK DRIVERALL27.1920.0001.51.52.07.9003.6620.0000.430TRUCK DRIVERALL27.1920.0001.51.52.07.9003.6620.0000.000TRUCK DRIVERALL27.3920.0001.51.52.07.9003.6620.0000.000TRUCK DRIVERALL528.3920.0001.51.52.07.9003.6620.0000.000TRUCK DRIVERQ&C21.4300.000 <td>PILEDRIVER</td> <td></td> <td>HWY</td> <td></td> <td>28.480</td> <td>30.230</td> <td>1.5</td> <td>1.5</td> <td>2.0</td> <td>5.300</td> <td>4.000</td> <td>0.000</td> <td>0.350</td>	PILEDRIVER		HWY		28.480	30.230	1.5	1.5	2.0	5.300	4.000	0.000	0.350
PLUMBERBLD29.50032.4501.51.52.07.3507.5000.0000.750ROOFERBLD20.45021.4501.51.52.06.2003.8000.0000.000SHEETMETAL WORKERALL28.08029.5801.51.52.06.3505.6501.6900.260SPRINKLER FITTERBLD35.14037.6901.51.52.06.4005.7000.0000.430TERRAZZO FINISHERBLD24.9900.0001.51.52.06.4005.7000.0000.425TERRAZZO MASONBLD28.50028.8001.51.52.06.4005.7000.0000.430TRUCK DRIVERALL227.1920.0001.51.52.07.9003.6620.0000.430TRUCK DRIVERALL227.1920.0001.51.52.07.9003.6620.0000.000TRUCK DRIVERALL227.3920.0001.51.52.07.9003.6620.0000.000TRUCK DRIVERALL528.3920.0001.51.52.07.9003.6620.0000.000TRUCK DRIVERALL528.3920.0001.51.52.07.9003.6620.0000.000TRUCK DRIVERQ&C221.7500.0001.51.52.07.9003.6620.0000.000 <tr< td=""><td>PIPEFITTER</td><td></td><td>BLD</td><td></td><td>29.500</td><td>32.450</td><td>1.5</td><td>1.5</td><td>2.0</td><td>7.350</td><td>7.500</td><td>0.000</td><td>0.750</td></tr<>	PIPEFITTER		BLD		29.500	32.450	1.5	1.5	2.0	7.350	7.500	0.000	0.750
ROOFERBLD20.45021.4501.51.52.06.2003.8000.0000.000SHEETMETAL WORKERALL28.08029.5801.51.52.06.3505.6501.6900.260SPRINKLER FITTERBLD35.14037.6901.51.52.06.4005.7000.0000.430TERRAZZO FINISHERBLD24.9900.0001.51.52.06.4005.7000.0000.425TERRAZZO MASONBLD28.50028.8001.51.52.06.4005.7000.0000.430TRUCK DRIVERALL26.7920.0001.51.52.06.4005.7000.0000.430TRUCK DRIVERALL27.1920.0001.51.52.07.9003.6620.0000.000TRUCK DRIVERALL327.3920.0001.51.52.07.9003.6620.0000.000TRUCK DRIVERALL528.3920.0001.51.52.07.9003.6620.0000.000TRUCK DRIVERO&C121.4300.0001.51.52.07.9003.6620.0000.000TRUCK DRIVERO&C221.7500.0001.51.52.07.9003.6620.0000.000TRUCK DRIVERO&C321.9100.0001.51.52.07.9003.6620.0000.000TRUCK DRIV	PLASTERER		BLD		23.500	24.500	1.5						
SHEETMETAL WORKERALL28.08029.5801.51.52.06.3505.6501.6900.260SPRINKLER FITTERBLD35.14037.6901.51.52.07.0006.2000.0000.430TERRAZZO FINISHERBLD24.9900.0001.51.52.06.4005.7000.0000.425TERRAZZO MASONBLD28.50028.8001.51.52.06.4005.7000.0000.430TRUCK DRIVERALL126.7920.0001.51.52.06.4005.7000.0000.430TRUCK DRIVERALL227.1920.0001.51.52.07.9003.6620.0000.000TRUCK DRIVERALL227.3920.0001.51.52.07.9003.6620.0000.000TRUCK DRIVERALL427.6420.0001.51.52.07.9003.6620.0000.000TRUCK DRIVERALL528.3920.0001.51.52.07.9003.6620.0000.000TRUCK DRIVERO&C121.4300.0001.51.52.07.9003.6620.0000.000TRUCK DRIVERO&C221.7500.0001.51.52.07.9003.6620.0000.000TRUCK DRIVERO&C221.7500.0001.51.52.07.9003.6620.000 <t< td=""><td>PLUMBER</td><td></td><td></td><td></td><td></td><td></td><td></td><td></td><td></td><td></td><td></td><td></td><td></td></t<>	PLUMBER												
SPRINKLER FITTERBLD35.14037.6901.51.52.07.0006.2000.0000.250STONE MASONBLD26.01027.5101.51.52.06.4005.7000.0000.430TERRAZZO FINISHERBLD24.9900.0001.51.52.06.4005.7000.0000.425TERRAZZO MASONBLD28.50028.8001.51.52.06.4005.7000.0000.430TRUCK DRIVERALL126.7920.0001.51.52.06.4005.7000.0000.430TRUCK DRIVERALL227.1920.0001.51.52.07.9003.6620.0000.000TRUCK DRIVERALL327.3920.0001.51.52.07.9003.6620.0000.000TRUCK DRIVERALL427.6420.0001.51.52.07.9003.6620.0000.000TRUCK DRIVERALL528.3920.0001.51.52.07.9003.6620.0000.000TRUCK DRIVERO&C121.4300.0001.51.52.07.9003.6620.0000.000TRUCK DRIVERO&C321.9100.0001.51.52.07.9003.6620.0000.000TRUCK DRIVERO&C321.9100.0001.51.52.07.9003.6620.0000.00													
STONE MASONBLD26.01027.5101.51.52.06.4005.7000.0000.430TERRAZZO FINISHERBLD24.9900.0001.51.52.06.0005.4000.0000.425TERRAZZO MASONBLD28.50028.8001.51.52.06.4005.7000.0000.430TRUCK DRIVERALL126.7920.0001.51.52.06.4005.7000.0000.430TRUCK DRIVERALL227.1920.0001.51.52.07.9003.6620.0000.000TRUCK DRIVERALL327.3920.0001.51.52.07.9003.6620.0000.000TRUCK DRIVERALL427.6420.0001.51.52.07.9003.6620.0000.000TRUCK DRIVERALL528.3920.0001.51.52.07.9003.6620.0000.000TRUCK DRIVERO&C121.4300.0001.51.52.07.9003.6620.0000.000TRUCK DRIVERO&C221.7500.0001.51.52.07.9003.6620.0000.000TRUCK DRIVERO&C321.9100.0001.51.52.07.9003.6620.0000.000TRUCK DRIVERO&C321.9100.0001.51.52.07.9003.6620.000 <td< td=""><td></td><td></td><td></td><td></td><td></td><td></td><td></td><td></td><td></td><td></td><td></td><td></td><td></td></td<>													
TERRAZZO FINISHERBLD24.9900.0001.51.52.06.0005.4000.0000.425TERRAZZO MASONBLD28.50028.8001.51.52.06.4005.7000.0000.430TRUCK DRIVERALL126.7920.0001.51.52.07.9003.6620.0000.000TRUCK DRIVERALL227.1920.0001.51.52.07.9003.6620.0000.000TRUCK DRIVERALL327.3920.0001.51.52.07.9003.6620.0000.000TRUCK DRIVERALL427.6420.0001.51.52.07.9003.6620.0000.000TRUCK DRIVERALL528.3920.0001.51.52.07.9003.6620.0000.000TRUCK DRIVERO&C121.4300.0001.51.52.07.9003.6620.0000.000TRUCK DRIVERO&C221.7500.0001.51.52.07.9003.6620.0000.000TRUCK DRIVERO&C321.9100.0001.51.52.07.9003.6620.0000.000TRUCK DRIVERO&C422.1100.0001.51.52.07.9003.6620.0000.000TRUCK DRIVERO&C522.7100.0001.51.52.07.9003.6620.0													
TERRAZZO MASONBLD28.50028.8001.51.52.06.4005.7000.0000.430TRUCK DRIVERALL126.7920.0001.51.52.07.9003.6620.0000.000TRUCK DRIVERALL227.1920.0001.51.52.07.9003.6620.0000.000TRUCK DRIVERALL327.3920.0001.51.52.07.9003.6620.0000.000TRUCK DRIVERALL427.6420.0001.51.52.07.9003.6620.0000.000TRUCK DRIVERALL528.3920.0001.51.52.07.9003.6620.0000.000TRUCK DRIVERO&C121.4300.0001.51.52.07.9003.6620.0000.000TRUCK DRIVERO&C221.7500.0001.51.52.07.9003.6620.0000.000TRUCK DRIVERO&C321.9100.0001.51.52.07.9003.6620.0000.000TRUCK DRIVERO&C321.9100.0001.51.52.07.9003.6620.0000.000TRUCK DRIVERO&C321.9100.0001.51.52.07.9003.6620.0000.000TRUCK DRIVERO&C522.7100.0001.51.52.07.9003.662 <t< td=""><td></td><td></td><td></td><td></td><td></td><td></td><td></td><td></td><td></td><td></td><td></td><td></td><td></td></t<>													
TRUCK DRIVERALL 1 26.7920.000 1.51.5 2.0 7.9003.662 0.000 0.000TRUCK DRIVERALL 2 27.1920.000 1.51.5 2.0 7.9003.662 0.000 0.000TRUCK DRIVERALL 3 27.3920.000 1.51.5 2.0 7.9003.662 0.000 0.000TRUCK DRIVERALL 4 27.6420.000 1.51.5 2.0 7.9003.662 0.000 0.000TRUCK DRIVERALL 5 28.3920.000 1.51.5 2.0 7.9003.662 0.000 0.000TRUCK DRIVERO&C 1 21.4300.000 1.51.5 2.0 7.9003.662 0.000 0.000TRUCK DRIVERO&C 2 21.7500.000 1.51.5 2.0 7.9003.662 0.000 0.000TRUCK DRIVERO&C 3 21.9100.000 1.51.5 2.0 7.9003.662 0.000 0.000TRUCK DRIVERO&C 4 22.1100.000 1.51.5 2.0 7.9003.662 0.000 0.000TRUCK DRIVERO&C 5 22.7100.000 1.51.5 2.0 7.9003.662 0.000 0.000													
TRUCK DRIVERALL 2 27.1920.000 1.51.5 2.07.9003.6620.0000.000TRUCK DRIVERALL 3 27.3920.000 1.51.5 2.07.9003.6620.0000.000TRUCK DRIVERALL 4 27.6420.000 1.51.5 2.07.9003.6620.0000.000TRUCK DRIVERALL 5 28.3920.000 1.51.5 2.07.9003.6620.0000.000TRUCK DRIVERO&C 1 21.4300.000 1.51.5 2.07.9003.6620.0000.000TRUCK DRIVERO&C 2 21.7500.000 1.51.5 2.07.9003.6620.0000.000TRUCK DRIVERO&C 3 21.9100.000 1.51.5 2.07.9003.6620.0000.000TRUCK DRIVERO&C 4 22.1100.000 1.51.5 2.07.9003.6620.0000.000TRUCK DRIVERO&C 5 22.7100.000 1.51.5 2.07.9003.6620.0000.000				1									
TRUCK DRIVERALL 3 27.3920.000 1.51.5 2.0 7.9003.662 0.000 0.000TRUCK DRIVERALL 4 27.6420.000 1.51.5 2.0 7.9003.662 0.000 0.000TRUCK DRIVERALL 5 28.3920.000 1.51.5 2.0 7.9003.662 0.000 0.000TRUCK DRIVERO&C 1 21.4300.000 1.51.5 2.0 7.9003.662 0.000 0.000TRUCK DRIVERO&C 2 21.7500.000 1.51.5 2.0 7.9003.662 0.000 0.000TRUCK DRIVERO&C 3 21.9100.000 1.51.5 2.0 7.9003.662 0.000 0.000TRUCK DRIVERO&C 4 22.1100.000 1.51.5 2.0 7.9003.662 0.000 0.000TRUCK DRIVERO&C 5 22.7100.000 1.51.5 2.0 7.9003.662 0.000 0.000													
TRUCK DRIVERALL 4 27.6420.000 1.51.5 2.07.9003.6620.0000.000TRUCK DRIVERALL 5 28.3920.000 1.51.5 2.07.9003.6620.0000.000TRUCK DRIVERO&C 1 21.4300.000 1.51.5 2.07.9003.6620.0000.000TRUCK DRIVERO&C 2 21.7500.000 1.51.5 2.07.9003.6620.0000.000TRUCK DRIVERO&C 3 21.9100.000 1.51.5 2.07.9003.6620.0000.000TRUCK DRIVERO&C 4 22.1100.000 1.51.5 2.07.9003.6620.0000.000TRUCK DRIVERO&C 5 22.7100.000 1.51.5 2.07.9003.6620.0000.000													
TRUCK DRIVERALL 5 28.3920.000 1.51.5 2.0 7.9003.6620.000 0.000TRUCK DRIVERO&C 1 21.4300.000 1.51.5 2.0 7.9003.662 0.000 0.000TRUCK DRIVERO&C 2 21.7500.000 1.51.5 2.0 7.9003.662 0.000 0.000TRUCK DRIVERO&C 3 21.9100.000 1.51.5 2.0 7.9003.662 0.000 0.000TRUCK DRIVERO&C 4 22.1100.000 1.51.5 2.0 7.9003.662 0.000 0.000TRUCK DRIVERO&C 5 22.7100.000 1.51.5 2.0 7.9003.662 0.000 0.000													
TRUCK DRIVERO&C 1 21.4300.000 1.51.5 2.07.9003.6620.0000.000TRUCK DRIVERO&C 2 21.7500.000 1.51.5 2.07.9003.6620.0000.000TRUCK DRIVERO&C 3 21.9100.000 1.51.5 2.07.9003.6620.0000.000TRUCK DRIVERO&C 4 22.1100.000 1.51.5 2.07.9003.6620.0000.000TRUCK DRIVERO&C 5 22.7100.000 1.51.5 2.07.9003.6620.0000.000													
TRUCK DRIVERO&C 2 21.7500.000 1.51.5 2.0 7.9003.662 0.000 0.000TRUCK DRIVERO&C 3 21.9100.000 1.51.5 2.0 7.9003.662 0.000 0.000TRUCK DRIVERO&C 4 22.1100.000 1.51.5 2.0 7.9003.662 0.000 0.000TRUCK DRIVERO&C 5 22.7100.000 1.51.5 2.0 7.9003.662 0.000 0.000													
TRUCK DRIVERO&C 3 21.9100.000 1.51.5 2.0 7.9003.662 0.000 0.000TRUCK DRIVERO&C 4 22.1100.000 1.51.5 2.0 7.9003.662 0.000 0.000TRUCK DRIVERO&C 5 22.7100.000 1.51.5 2.0 7.9003.662 0.000 0.000													
TRUCK DRIVERO&C 4 22.1100.000 1.51.5 2.0 7.9003.662 0.0000.000TRUCK DRIVERO&C 5 22.7100.000 1.51.5 2.0 7.9003.662 0.0000.000													
TRUCK DRIVER 0&C 5 22.710 0.000 1.5 1.5 2.0 7.900 3.662 0.000 0.000													
	TUCKPOINTER		BLD		26.010	27.510	1.5	1.5	2.0	6.400	5.700	0.000	0.430

Legend:

M-F>8 (Overtime is required for any hour greater than 8 worked each day, Monday through Friday.

OSA (Overtime is required for every hour worked on Saturday)

OSH (Overtime is required for every hour worked on Sunday and Holidays)

H/W (Health & Welfare Insurance)

Pensn (Pension)

Vac (Vacation)

Trng (Training)

## **Explanations**

JEFFERSON COUNTY

The following list is considered as those days for which holiday rates of wages for work performed apply: New Years Day, Memorial/Decoration Day, Fourth of July, Labor Day, Veterans Day, Thanksgiving Day, Christmas Day. Generally, any of these holidays which fall on a Sunday is celebrated on the following Monday. This then makes work performed on that Monday payable at the appropriate overtime rate for holiday pay. Common practice in a given local may alter certain days of celebration such as the day after Thanksgiving for Veterans Day. If in doubt, please check with IDOL.

Oil and chip resealing (O&C) means the application of road oils and liquid asphalt to coat an existing road surface, followed by application of aggregate chips or gravel to coated surface, and subsequent rolling of material to seal the surface.

### EXPLANATION OF CLASSES

ASBESTOS - GENERAL - removal of asbestos material/mold and hazardous materials from any place in a building, including mechanical systems where those mechanical systems are to be removed. This includes the removal of asbestos materials/mold and hazardous materials from ductwork or pipes in a building when the building is to be demolished at the time or at some close future date.

ASBESTOS - MECHANICAL - removal of asbestos material from mechanical systems, such as pipes, ducts, and boilers, where the mechanical systems are to remain.

CERAMIC TILE FINISHER, MARBLE FINISHER, TERRAZZO FINISHER

Assisting, helping or supporting the tile, marble and terrazzo mechanic by performing their historic and traditional work assignments required to complete the proper installation of the work covered by said crafts. The term "Ceramic" is used for naming the classification only, and is in no a limitation of the product handled. Ceramic takes into consideration most hard tiles.

### ELECTRONIC SYSTEMS TECHNICIAN

Installation, service and maintenance of low-voltage systems which

utilizes the transmission and/or transference of voice, sound, vision, or digital for commercial, education, security and entertainment purposes for the following: TV monitoring and surveillance, background/foreground music, intercom and telephone interconnect, field programming, inventory control systems, microwave transmission, multi-media, multiplex, radio page, school, intercom and sound burglar alarms and low voltage master clock systems.

Excluded from this classification are energy management systems, life safety systems, supervisory controls and data acquisition systems not intrinsic with the above listed systems, fire alarm systems, nurse call systems and raceways exceeding fifteen feet in length.

TRUCK DRIVER - BUILDING, HEAVY AND HIGHWAY CONSTRUCTION Class 1. Drivers on 2 axle trucks hauling less than 9 ton. Air compressor and welding machines and brooms, including those pulled by separate units, truck driver helpers, warehouse employees, mechanic helpers, greasers and tiremen, pickup trucks when hauling materials, tools, or workers to and from and on-the-job site, and fork lifts up to 6,000 lb. capacity.

Class 2. Two or three axle trucks hauling more than 9 ton but hauling less than 16 ton. A-frame winch trucks, hydrolift trucks, vactor trucks or similar equipment when used for transportation purposes. Fork lifts over 6,000 lb. capacity, winch trucks, four axle combination units, and ticket writers.

Class 3. Two, three or four axle trucks hauling 16 ton or more. Drivers on water pulls, articulated dump trucks, mechanics and working forepersons, and dispatchers. Five axle or more combination units.

Class 4. Low Boy and Oil Distributors.

Class 5. Drivers who require special protective clothing while employed on hazardous waste work. TRUCK DRIVER - OIL AND CHIP RESEALING ONLY.

This shall encompass laborers, workers and mechanics who drive contractor or subcontractor owned, leased, or hired pickup, dump, service, or oil distributor trucks. The work includes transporting materials and equipment (including but not limited to, oils, aggregate supplies, parts, machinery and tools) to or from the job site; distributing oil or liquid asphalt and aggregate; stock piling material when in connection with the actual oil and chip contract. The Truck Driver (Oil & Chip Resealing) wage classification does not include supplier delivered materials.

#### OPERATING ENGINEERS

GROUP I. Cranes, Dragline, Shovels, Skimmer Scoops, Clamshells or Derrick Boats, Pile Drivers, Crane-Type Backhoes, Asphalt Plant Operators, Concrete Plant Operators, Dredges, Asphalt Spreading Machines, All Locomotives, Cable Ways, or Tower Machines, Hoists, Hydraulic Backhoes, Ditching Machines or Backfiller, Cherrypickers, Overhead Cranes, Roller, Steam or Gas, Concrete Pavers, Excavators, Concrete Breakers, Concrete Pumps, Bulk Cement Plants, Cement Pumps, Derrick-Type Drills, Boat Operators, Motor Graders or Pushcats, Scoops or Tournapulls, Bulldozers, Endloaders or Fork Lifts, Power Blade or Elevating Graders, Winch Cats, Boom or Winch Trucks or Boom Tractors, Pipe Wrapping or Painting Machines, Asphalt Plant Engineer, Journeyman Lubricating Engineer, Drills (other than Derrick Type), Mud Jacks, or Well Drilling Machines, Boring Machines or Track Jacks, Mixers, Conveyors (Two), Air Compressors (Two), Water Pumps regardless of size (Two), Welding Machines (Two), Siphons or Jets (Two), Winch Heads or Apparatuses (Two), Light Plants (Two), Waterblasters (two), All Tractors regardless of size (straight tractor only), Fireman on Stationary Boilers, Automatic Elevators, Form Grading Machines, Finishing Machines, Power Sub-Grader or Ribbon Machines, Longitudinal Floats, Distributor Operators on Trucks, Winch Heads or Apparatuses (One), Mobil Track air and heaters (two to five), Heavy Equipment Greaser, Relief Operator, Assistant Master Mechanic and Heavy Duty Mechanic, all Operators (except those listed below).

GROUP II. Assistant Operators.

GROUP III. Air Compressors (One), Water Pumps, regardless of Size (One), Waterblasters (one), Welding Machine (One), Mixers (One Bag), Conveyor (One), Siphon or Jet (One), Light Plant (One), Heater (One), Immobile Track Air (One), and Self Propelled Walk-Behind Rollers. GROUP IV. Asphalt Spreader Oilers, Fireman on Whirlies and Heavy Equipment Oilers, Truck Cranes, Dredges, Monigans, Large Cranes -(Over 65-ton rated capacity) Concrete Plant Oiler, Blacktop Plant Oiler, and Creter Crane Oiler (when required).

GROUP V. Oiler.

GROUP VI. Master Mechanics, Operators on equipment with Booms, including jibs, 100 feet and over, and less than 150 feet long.

GROUP VII. Operators on equipment with Booms, including jibs, 150 feet and over, and less than 200 feet long.

GROUP VIII. Operators on Equipment with Booms, including jibs, 200 feet and over; Tower Cranes; Whirlie Cranes; and Operator Foreman.

Other Classifications of Work:

For definitions of classifications not otherwise set out, the Department generally has on file such definitions which are available. If a task to be performed is not subject to one of the classification of pay set out, the Department will upon being contacted state which neighboring county has such a classification and provide such rate, such rate being deemed to exist by reference in this document. If no neighboring county rate applies to the task, the Department shall undertake a special determination, such special determination being then deemed to have existed under this determination. If a project requires these, or any classification not listed, please contact IDOL at 618/993-7271 for wage rates or clarifications.

#### LANDSCAPING

Landscaping work falls under the existing classifications for laborer, operating engineer and truck driver. The work performed by landscape plantsman and landscape laborer is covered by the existing classification of laborer. The work performed by landscape operators (regardless of equipment used or its size) is covered by the classifications of operating engineer. The work performed by landscape truck drivers (regardless of size of truck driven) is covered by the classifications of truck driver.