If you plan to submit a bid directly to the Department of Transportation

PREQUALIFICATION

Any contractor who desires to become pre-qualified to bid on work advertised by IDOT must submit the properly completed pre-qualification forms to the Bureau of Construction no later that 4:30 p.m. prevailing time twenty-one days prior to the letting of interest. This pre-qualification requirement applies to first time contractors, contractors renewing expired ratings, contractors maintaining continuous pre-qualification or contractors requesting revised ratings. To be eligible to bid, existing pre-qualification ratings must be effective through the date of letting.

REQUESTS FOR AUTHORIZATION TO BID

Contractors downloading and/or ordering CD-ROM's and are wanting to bid on items included in a particular letting must submit the properly completed "Request for Authorization to Bid/or Not For Bid Status" (BDE 124INT) and the ORIGINAL, signed and notarized, "Affidavit of Availability" (BC 57) to the proper office no later than 4:30 p.m. prevailing time, three (3) days prior to the letting date.

WHO CAN BID?

Bids will be accepted from only those companies that request and receive written **Authorization to Bid** from IDOT's Central Bureau of Construction.

WHAT CONSTITUTES WRITTEN AUTHORIZATION TO BID? When a prospective prime bidder submits a "Request for Authorization to Bid/or Not For Bid Status" (BDE 124INT) he/she must indicate at that time which items are being requested For Bidding purposes. Only those items requested For Bidding will be analyzed. After the request has been analyzed, the bidder will be issued a Proposal Denial and/or Authorization Form, approved by the Central Bureau of Construction, that indicates which items have been approved For Bidding. If Authorization to Bid cannot be approved, the Proposal Denial and/or Authorization Form will indicate the reason for denial.

ABOUT AUTHORIZATION TO BID: Firms that have not received an authorization form within a reasonable time of complete and correct original document submittal should contact the department as to status. This is critical in the week before the letting. These documents must be received three days before the letting date. Firms unsure as to authorization status should call the Prequalification Section of the Bureau of Construction at the number listed at the end of these instructions.

ADDENDA AND REVISIONS: It is the contractor's responsibility to determine which, if any, addenda or revisions pertain to any project they may be bidding. Failure to incorporate all relevant addenda or revisions may cause the bid to be declared unacceptable.

Each addendum will be placed with the contract number. Addenda and revisions will also be placed on the Addendum/Revision Checklist and each subscription service subscriber will be notified by e-mail of each addendum and revision issued.

The Internet is the Department's primary way of doing business. The subscription server e-mails are an added courtesy the Department provides. It is suggested that bidder check IDOT's website http://www.dot.il.gov/desenv/delett.html before submitting final bid information.

IDOT is not responsible for any e-mail related failures.

Addenda Questions may be directed to the Contracts Office at (217)782-7806 or D&Econtracts@dot.il.gov

Technical Questions about downloading these files may be directed to Tim Garman (217)524-1642 or garmantr@dot.il.gov.

WHAT MUST BE INCLUDED WHEN BIDS ARE SUBMITTED?: Bidders need not return the entire proposal when bids are submitted. That portion of the proposal that must be returned includes the following:

- 1. All documents from the Proposal Cover Sheet through the Proposal Bid Bond
- 2. Other special documentation and/or information that may be required by the contract special provisions

All proposal documents, including Proposal Guaranty Checks or Proposal Bid Bonds, should be stapled together to prevent loss when bids are processed by IDOT personnel.

ABOUT SUBMITTING BIDS: It is recommended that bidders deliver bids in person to insure they arrive at the proper location prior to the time specified for the receipt of bids. Any bid received at the place of letting after the time specified will not be accepted.

WHO SHOULD BE CALLED IF ASSISTANCE IS NEEDED?

Questions Regarding	Call
Prequalification and/or Authorization to Bid	(217)782-3413
Preparation and submittal of bids	(217)782-7806
Mailing of plans and proposals	(217)782-7806
Electronic plans and proposals	(217)524-1642

ADDENDUMS AND REVISIONS TO THE PROPOSAL FORMS

Planholders should verify that they have received and incorporated the addendum and/or revision prior to submitting their bid. Failure by the bidder to include an addendum could result in a bid being rejected as irregular.

14

ILE I OKIN WITH BIB
Proposal Submitted By
Name
Address
City

Letting June 17, 2005

NOTICE TO PROSPECTIVE BIDDERS

This proposal can be used for bidding purposes by only those companies that request and receive written AUTHORIZATION TO BID from IDOT's Central Bureau of Construction. (SEE INSTRUCTIONS ON THE INSIDE OF COVER)

Notice To Bidders, Specifications, Proposal, Contract and Contract Bond



Springfield, Illinois 62764

Contract No. 64A18
WINNEBAGO County
Section (4,5)RS
Route FAP 738
Project ACF-738(21)
District 2 Construction Funds

PLEASE MARK THE APPROPRIATE BOX BELOW:
☐ A <u>Bid</u> <u>Bond</u> is included.
☐ A <u>Cashier's Check</u> or a <u>Certified Check</u> is included

Plans Included Herein

Prepared by

N/

Checked by (Printed by authority of the State of Illinois)

BIDDERS NEED NOT RETURN THE ENTIRE PROPOSAL (See instructions inside front cover)

INSTRUCTIONS

ABOUT IDOT PROPOSALS: All proposals issued by IDOT are potential bidding proposals. Each proposal contains all Certifications and Affidavits, a Proposal Signature Sheet and a Proposal Bid Bond required for Prime Contractors to submit a bid after written **Authorization to Bid** has been issued by IDOT's Central Bureau of Construction.

WHO CAN BID?: Bids will be accepted from only those companies that request and receive written Authorization to Bid from IDOT's Central Bureau of Construction. To request authorization, a potential bidder <u>must complete and submit Part B of the Request for Authorization to Bid/or Not For Bid Status form (BDE 124 INT) and submit an original Affidavit of Availability (BC 57).</u>

WHAT CONSTITUTES WRITTEN AUTHORIZATION TO BID?: When a prospective prime bidder submits a "Request for Proposal Forms and Plans" he/she must indicate at that time which items are being requested For Bidding purposes. Only those items requested For Bidding will be analyzed. After the request has been analyzed, the bidder will be issued a Proposal Denial and/or Authorization Form, approved by the Central Bureau of Construction, that indicates which items have been approved For Bidding. If Authorization to Bid cannot be approved, the Proposal Denial and/or Authorization Form will indicate the reason for denial. If a contractor has requested to bid but has not received a Proposal Denial and/or Authorization Form, they should contact the Central Bureau of Construction in advance of the letting date.

WHAT MUST BE INCLUDED WHEN BIDS ARE SUBMITTED?: Bidders need not return the entire proposal when bids are submitted. That portion of the proposal that must be returned includes the following:

- 1. All documents from the Proposal Cover Sheet through the Proposal Bid Bond
- 2. Other special documentation and/or information that may be required by the contract special provisions

All proposal documents, including Proposal Guaranty Checks or Proposal Bid Bonds, should be stapled together to prevent loss when bids are processed by IDOT personnel.

ABOUT SUBMITTING BIDS: It is recommended that bidders deliver bids in person to insure they arrive at the proper location prior to the time specified for the receipt of bids. Any bid received at the place of letting after the time specified will not be accepted.

Call

WHO SHOULD BE CALLED IF ASSISTANCE IS NEEDED?

Questions Regarding

217/782-3413
217/782-7806
217/782-7806



PROPOSAL

TO THE DEPARTMENT OF TRANSPORTATION

1.	Proposal of

for the improvement identified and advertised for bids in the Invitation for Bids as:

Contract No. 64A18
WINNEBAGO County
Section (4,5)RS
Project ACF-738(21)
Route FAP 738
District 2 Construction Funds

- 8.2 miles of 36 to 84 ft width bituminous resurfacing on IL Route 251 from IL Route 75 in South Beloit to IL Route 173 in Machesney Park.
- 2. The undersigned bidder will furnish all labor, material and equipment to complete the above described project in a good and workmanlike manner as provided in the contract documents provided by the Department of Transportation. This proposal will become part of the contract and the terms and conditions contained in the contract documents shall govern performance and payments.

BD 353A (Rev. 11/2001)

- 3. **ASSURANCE OF EXAMINATION AND INSPECTION/WAIVER.** The undersigned further declares that he/she has carefully examined the proposal, plans, specifications, form of contract and contract bond, and special provisions, and that he/she has inspected in detail the site of the proposed work, and that he/she has familiarized themselves with all of the local conditions affecting the contract and the detailed requirements of construction, and understands that in making this proposal he/she waives all right to plead any misunderstanding regarding the same.
- 4. **EXECUTION OF CONTRACT AND CONTRACT BOND.** The undersigned further agrees to execute a contract for this work and present the same to the department within fifteen (15) days after the contract has been mailed to him/her. The undersigned further agrees that he/she and his/her surety will execute and present within fifteen (15) days after the contract has been mailed to him/her contract bond satisfactory to and in the form prescribed by the Department of Transportation, in the penal sum of the full amount of the contract, guaranteeing the faithful performance of the work in accordance with the terms of the contract.
- 5. **PROPOSAL GUARANTY.** Accompanying this proposal is either a bid bond on the department form, executed by a corporate surety company satisfactory to the department, or a proposal guaranty check consisting of a bank cashier's check or a properly certified check for not less than 5 per cent of the amount bid or for the amount specified in the following schedule:

<u>A</u>	mount o		roposal <u>uaranty</u>	A	mount o	f Bid	Proposal <u>Guaranty</u>
Up to		\$5,000	. \$150	\$2,000,000	to	\$3,000,000	\$100,000
\$5,000	to	\$10,000	. \$300	\$3,000,000	to	\$5,000,000	\$150,000
\$10,000	to	\$50,000	\$1,000	\$5,000,000	to	\$7,500,000	\$250,000
\$50,000	to	\$100,000	3,000	\$7,500,000	to	\$10,000,000	\$400,000
\$100,000	to	\$150,000	55,000	\$10,000,000	to	\$15,000,000	\$500,000
\$150,000	to	\$250,000	67,500	\$15,000,000	to	\$20,000,000	\$600,000
\$250,000	to	\$500,000 \$1	12,500	\$20,000,000	to	\$25,000,000	\$700,000
\$500,000	to	\$1,000,000 \$2	25,000	\$25,000,000	to	\$30,000,000	\$800,000
\$1,000,000	to	\$1,500,000 \$5	50,000	\$30,000,000	to	\$35,000,000	\$900,000
\$1,500,000	to	\$2,000,000 \$7	75,000	over		\$35,000,000	. \$1,000,000

Bank cashier's checks or properly certified checks accompanying proposals shall be made payable to the Treasurer, State of Illinois, when the state is awarding authority; the county treasurer, when a county is the awarding authority; or the city, village, or town treasurer, when a city, village, or town is the awarding authority.

If a combination bid is submitted, the proposal guaranties which accompany the individual proposals making up the combination will be considered as also covering the combination bid.

The amount of the proposal guaranty check is	\$(). If this proposal is accepted
and the undersigned shall fail to execute a contract bond as required herein, it is he	reby agreed that the amount	of the proposal guaranty shall become
the property of the State of Illinois, and shall be considered as payment of damages	due to delay and other cause	es suffered by the State because of the
failure to execute said contract and contract bond; otherwise, the bid bond shall be	ecome void or the proposal g	uaranty check shall be returned to the
undersigned.		•

Mark the proposal cover sheet as to the type of proposal guaranty submitted.

BD 354 (Rev. 11/2001)

6. **COMBINATION BIDS.** The undersigned further agrees that if awarded the contract for the sections contained in the following combination, he/she will perform the work in accordance with the requirements of each individual proposal comprising the combination bid specified in the schedule below, and that the combination bid shall be prorated against each section in proportion to the bid submitted for the same. If an error is found to exist in the gross sum bid for one or more of the individual sections included in a combination, the combination bid shall be corrected as provided in the specifications.

When a combination bid is submitted, the schedule below must be completed in each proposal comprising the combination.

If alternate bids are submitted for one or more of the sections comprising the combination, a combination bid must be submitted for each alternate.

Schedule of Combination Bids

Combination		Combination Bi	Combination Bid				
No.	Sections Included in Combination	Dollars	Cents				

- 7. SCHEDULE OF PRICES. The undersigned bidder submits herewith, in accordance with the rules and instructions, a schedule of prices for the items of work for which bids are sought. The unit prices bid are in U.S. dollars and cents, and all extensions and summations have been made. The bidder understands that the quantities appearing in the bid schedule are approximate and are provided for the purpose of obtaining a gross sum for the comparison of bids. If there is an error in the extension of the unit prices, the unit prices shall govern. Payment to the contractor awarded the contract will be made only for actual quantities of work performed and accepted or materials furnished according to the contract. The scheduled quantities of work to be done and materials to be furnished may be increased, decreased or omitted as provided elsewhere in the contract.
- 8. **CERTIFICATE OF AUTHORITY.** The undersigned bidder, if a business organized under the laws of another State, assures the Department that it will furnish a copy of its certificate of authority to do business in the State of Illinois with the return of the executed contract and bond. Failure to furnish the certificate within the time provided for execution of an awarded contract may be cause for cancellation of the award and forfeiture of the proposal guaranty to the State.

State Job # - C-92-104-04 PPS NBR - 2-16750-0000

County Name - WINNEBAGO- -

 Code 201 -

 District 2 -

 Section Number (4,5)RS

Project Number	Route
ACF-0738/021/000	FAP 738

Item Number	Pay Item Description	Unit of Measure	Quantity	x	Unit Price	=	Total Price
X4066414	BC SC SUPER "C" N50	TON	23,376.000				
X4066526	P BCSC SUPER "D" N70	TON	12,660.000				
X4066536	P BCSC SUPER "E" N70	TON	10,980.000				
X4066910	POL LB MM SUPER N70	TON	15,760.000				
X4409410	BIT SURF REM 2 1/4	SQ YD	18,136.000				
Z0013798	CONSTRUCTION LAYOUT	L SUM	1.000				
Z0017100	DOWEL BARS	EACH	1,428.000				
Z0028415	GEOTECHNICAL REINF	SQ YD	294.000				
Z0028700	GRAN SUBGRADE REPL	CU YD	50.000				
Z0075300	TIE BARS	EACH	263.000				
20400800	FURNISHED EXCAV	CU YD	97.000				
40600200	BIT MATLS PR CT	TON	133.600				
40600300	AGG PR CT	TON	700.000				
40600610	LEV BIND HM T1	TON	4.000				
40600895	CONSTRUC TEST STRIP	EACH	2.000				

State Job # - C-92-104-04
PPS NBR - 2-16750-0000
County Name - WINNEBAGO - -

Project Number
ACF-0738/021/000

Route FAP 738

Code - 201 - - District - 2 - -

Section Number - (4,5)RS

Item Number	Pay Item Description	Unit of Measure	Quantity	X	Unit Price	=	Total Price
40600980	BIT SURF REM BUTT JT	SQ YD	5,017.000				
40600985	PCC SURF REM BUTT JT	SQ YD	124.000				
40600990	TEMPORARY RAMP	SQ YD	1,028.000				
40601000	BIT REPL OVER PATCH	TON	428.000				
42001200	PAVEMENT FABRIC	SQ YD	542.000				
44000118	BIT RM OV PATCH 4 1/2	SQ YD	1,569.000				
44200276	PAVT PATCH T2	SQ YD	48.000				
44200278	PAVT PATCH T3	SQ YD	41.000				
44200280	PAVT PATCH T4	SQ YD	117.000				
44200934	CL B PATCH T2 8	SQ YD	254.000				
44200942	CL B PATCH T3 8	SQ YD	172.000				
44200944	CL B PATCH T4 8	SQ YD	542.000				
44213200	SAW CUTS	FOOT	3,809.000				
44300200	STRIP REF CR CON TR	FOOT	160.000				
48101200	AGGREGATE SHLDS B	TON	2,376.000				

State Job # - C-92-104-04
PPS NBR - 2-16750-0000
County Name - WINNEBAGO - -

Project Number
ACF-0738/021/000

Route FAP 738

Code - 201 - - District - 2 - -

Section Number - (4,5)RS

Item Number	Pay Item Description	Unit of Measure	Quantity	X	Unit Price	=	Total Price
60603500	COMB CC&G TB6.06	FOOT	232.000				
63000000	SPBGR TY A	FOOT	3,050.000				
63100087	TRAF BAR TERM T6A	EACH	24.000				
63100169	TR BAR TRM T1 SPL FLR	EACH	16.000				
63200305	SPBGR REM	FOOT	4,419.000				
63500105	DELINEATORS	EACH	16.000				
64200105	SHOULDER RUMBLE STRIP	FOOT	66,110.000				
67000400	ENGR FIELD OFFICE A	CAL MO	4.000				
67100100	MOBILIZATION	L SUM	1.000				
70100310	TRAF CONT-PROT 701421	L SUM	1.000				
70100420	TRAF CONT-PROT 701411	EACH	4.000				
70102635	TR CONT & PROT 701701	L SUM	1.000				
70300100	SHORT-TERM PAVT MKING	FOOT	16,120.000				
70301000	WORK ZONE PAVT MK REM	SQ FT	5,373.000				
78000100	THPL PVT MK LTR & SYM	SQ FT	1,810.000				

State Job # - C-92-104-04
PPS NBR - 2-16750-0000
County Name - WINNEBAGO - -

Project Number
ACF-0738/021/000

Route FAP 738

Code - 201 - - District - 2 - -

Section Number - (4,5)RS

ltem Number	Pay Item Description	Unit of Measure	Quantity	X	Unit Price	=	Total Price
78000500	THPL PVT MK LINE 8	FOOT	3,611.000				
78000600	THPL PVT MK LINE 12	FOOT	2,696.000				
78000620	THPL PVT MK LINE 18	FOOT	72.000				
78000650	THPL PVT MK LINE 24	FOOT	753.000				
78008210	POLYUREA PM T1 LN 4	FOOT	172,560.000				
78008230	POLYUREA PM T1 LN 6	FOOT	21,570.000				
78008240	POLYUREA PM T1 LN 8	FOOT	7,854.000				
78100100	RAISED REFL PAVT MKR	EACH	950.000				
78200410	GUARDRAIL MKR TYPE A	EACH	38.000				
78201000	TERMINAL MARKER - DA	EACH	16.000				
78300200	RAISED REF PVT MK REM	EACH	940.000				
81400200	HD HANDHOLE	EACH	2.000				
88600400	DET LOOP SPL	FOOT	1,200.000				
89502380	REMOV EX HANDHOLE	EACH	2.000				

THIS IS THE TOTAL BID \$	

NOTES:

- 1. Each PAY ITEM should have a UNIT PRICE and a TOTAL PRICE.
- 2. The UNIT PRICE shall govern if no TOTAL PRICE is shown or if there is a discrepancy between the product of the UNIT PRICE multiplied by the QUANTITY.
- 3. If a UNIT PRICE is omitted, the TOTAL PRICE will be divided by the QUANTITY in order to establish a UNIT PRICE.
- 4. A bid may be declared UNACCEPTABLE if neither a unit price nor a total price is shown.

STATE REQUIRED ETHICAL STANDARDS GOVERNING CONTRACT PROCUREMENT: ASSURANCES, CERTIFICATIONS AND DISCLOSURES

I. GENERAL

- **A.** Article 50 of the Illinois Procurement Code establishes the duty of all State chief procurement officers, State purchasing officers, and their designees to maximize the value of the expenditure of public moneys in procuring goods, services, and contracts for the State of Illinois and to act in a manner that maintains the integrity and public trust of State government. In discharging this duty, they are charged by law to use all available information, reasonable efforts, and reasonable actions to protect, safeguard, and maintain the procurement process of the State of Illinois.
- **B.** In order to comply with the provisions of Article 50 and to carry out the duty established therein, all bidders are to adhere to ethical standards established for the procurement process, and to make such assurances, disclosures and certifications required by law. By execution of the Proposal Signature Sheet, the bidder indicates that each of the mandated assurances has been read and understood, that each certification is made and understood, and that each disclosure requirement has been understood and completed.
- **C.** In addition to all other remedies provided by law, failure to comply with any assurance, failure to make any disclosure or the making of a false certification shall be grounds for termination of the contract and the suspension or debarment of the bidder.

II. ASSURANCES

A. The assurances hereinafter made by the bidder are each a material representation of fact upon which reliance is placed should the Department enter into the contract with the bidder. The Department may terminate the contract if it is later determined that the bidder rendered a false or erroneous assurance, and the surety providing the performance bond shall be responsible for the completion of the contract.

B. Felons

1. The Illinois Procurement Code provides:

Section 50-10. Felons. Unless otherwise provided, no person or business convicted of a felony shall do business with the State of Illinois or any state agency from the date of conviction until 5 years after the date of completion of the sentence for that felony, unless no person held responsible by a prosecutorial office for the facts upon which the conviction was based continues to have any involvement with the business.

2. The bidder assures the Department that the award and execution of the contract would not cause a violation of Section 50-10.

C. Conflicts of Interest

1. The Illinois Procurement Code provides in pertinent part:

Section 50-13. Conflicts of Interest.

- (a) Prohibition. It is unlawful for any person holding an elective office in this State, holding a seat in the General Assembly, or appointed to or employed in any of the offices or agencies of state government and who receives compensation for such employment in excess of 60% of the salary of the Governor of the State of Illinois, or who is an officer or employee of the Capital Development Board or the Illinois Toll Highway Authority, or who is the spouse or minor child of any such person to have or acquire any contract, or any direct pecuniary interest in any contract therein, whether for stationery, printing, paper, or any services, materials, or supplies, that will be wholly or partially satisfied by the payment of funds appropriated by the General Assembly of the State of Illinois or in any contract of the Capital Development Board or the Illinois Toll Highway authority.
- (b) Interests. It is unlawful for any firm, partnership, association or corporation, in which any person listed in subsection (a) is entitled to receive (i) more than 7 1/2% of the total distributable income or (ii) an amount in excess of the salary of the Governor, to have or acquire any such contract or direct pecuniary interest therein.
- (c) Combined interests. It is unlawful for any firm, partnership, association, or corporation, in which any person listed in subsection (a) together with his or her spouse or minor children is entitled to receive (i) more than 15%, in the aggregate, of the total distributable income or (ii) an amount in excess of 2 times the salary of the Governor, to have or acquire any such contract or direct pecuniary interest therein.
- (d) Securities. Nothing in this Section invalidates the provisions of any bond or other security previously offered or to be offered for sale or sold by or for the State of Illinois.
- (e) Prior interests. This Section does not affect the validity of any contract made between the State and an officer or employee of the State or member of the General Assembly, his or her spouse, minor child or any combination of those persons if that contract was in existence before his or her election or employment as an officer, member, or employee. The contract is voidable, however, if it cannot be completed within 365 days after the officer, member, or employee takes office or is employed.

The current salary of the Governor is \$150,700.00. Sixty percent of the salary is \$90,420.00.

2. The bidder assures the Department that the award and execution of the contract would not cause a violation of Section 50-13, or that an effective exemption has been issued by the Board of Ethics to any individual subject to the Section 50-13 prohibitions pursuant to the provisions of Section 50-20 of the Code and Executive Order Number 3 (1998). Information concerning the exemption process is available from the Department upon request.

D. Negotiations

1. The Illinois Procurement Code provides in pertinent part:

Section 50-15. Negotiations.

- (a) It is unlawful for any person employed in or on a continual contractual relationship with any of the offices or agencies of State government to participate in contract negotiations on behalf of that office or agency with any firm, partnership, association, or corporation with whom that person has a contract for future employment or is negotiating concerning possible future employment.
- 2. The bidder assures the Department that the award and execution of the contract would not cause a violation of Section 50-15, and that the bidder has no knowledge of any facts relevant to the kinds of acts prohibited therein.

E. Inducements

1. The Illinois Procurement Code provides:

Section 50-25. Inducement. Any person who offers or pays any money or other valuable thing to any person to induce him or her not to bid for a State contract or as recompense for not having bid on a State contract is guilty of a Class 4 felony. Any person who accepts any money or other valuable thing for not bidding for a State contract or who withholds a bid in consideration of the promise for the payment of money or other valuable thing is guilty of a Class 4 felony.

2. The bidder assures the Department that the award and execution of the contract would not cause a violation of Section 50-25, and that the bidder has no knowledge of any facts relevant to the kinds of acts prohibited therein.

F. Revolving Door Prohibition

1. The Illinois Procurement Code provides:

Section 50-30. Revolving door prohibition. Chief procurement officers, associate procurement officers, State purchasing officers, their designees whose principal duties are directly related to State procurement, and executive officers confirmed by the Senate are expressly prohibited for a period of 2 years after terminating an affected position from engaging in any procurement activity relating to the State agency most recently employing them in an affected position for a period of at least 6 months. The prohibition includes, but is not limited to: lobbying the procurement process; specifying; bidding; proposing bid, proposal, or contract documents; on their own behalf or on behalf of any firm, partnership, association, or corporation. This Section applies only to persons who terminate an affected position on or after January 15, 1999.

2. The bidder assures the Department that the award and execution of the contract would not cause a violation of Section 50-30, and that the bidder has no knowledge of any facts relevant to the kinds of acts prohibited therein.

G. Reporting Anticompetitive Practices

1. The Illinois Procurement Code provides:

Section 50-40. Reporting anticompetitive practices. When, for any reason, any vendor, bidder, contractor, chief procurement officer, State purchasing officer, designee, elected official, or State employee suspects collusion or other anticompetitive practice among any bidders, offerors, contractors, proposers, or employees of the State, a notice of the relevant facts shall be transmitted to the Attorney General and the chief procurement officer.

2. The bidder assures the Department that it has not failed to report any relevant facts concerning the practices addressed in Section 50-40 which may involve the contract for which the bid is submitted.

H. Confidentiality

1. The Illinois Procurement Code provides:

Section 50-45. Confidentiality. Any chief procurement officer, State purchasing officer, designee, or executive officer who willfully uses or allows the use of specifications, competitive bid documents, proprietary competitive information, proposals, contracts, or selection information to compromise the fairness or integrity of the procurement, bidding, or contract process shall be subject to immediate dismissal, regardless of the Personnel code, any contract, or any collective bargaining agreement, and may in addition be subject to criminal prosecution.

2. The bidder assures the Department that it has no knowledge of any fact relevant to the practices addressed in Section 50-45 which may involve the contract for which the bid is submitted.

I. Insider Information

1. The Illinois Procurement Act provides:

Section 50-50. Insider information. It is unlawful for any current or former elected or appointed State official or State employee to knowingly use confidential information available only by virtue of that office or employment for actual or anticipated gain for themselves or another person.

2. The bidder assures the Department that it has no knowledge of any facts relevant to the practices addressed in Section 50-50 which may involve the contract for which the bid is submitted.

III. CERTIFICATIONS

A. The certifications hereinafter made by the bidder are each a material representation of fact upon which reliance is placed should the Department enter into the contract with the bidder. The Department may terminate the contract if it is later determined that the bidder rendered a false or erroneous certification, and the surety providing the performance bond shall be responsible for completion of the contract.

B. Bribery

1. The Illinois Procurement Code provides:

Section 50-5. Bribery.

- (a) Prohibition. No person or business shall be awarded a contract or subcontract under this Code who:
 - (1) has been convicted under the laws of Illinois or any other state of bribery or attempting to bribe an officer or employee of the State of Illinois or any other state in that officer's or employee's official capacity; or
 - (2) has made an admission of guilt of that conduct that is a matter of record but has not been prosecuted for that conduct.
- (b) Businesses. No business shall be barred from contracting with any unit of State or local government as a result of a conviction under this Section of any employee or agent of the business if the employee or agent is no longer employed by the business and:
 - (1) the business has been finally adjudicated not guilty; or
 - (2) the business demonstrates to the governmental entity with which it seeks to contract, and that entity finds that the commission of the offense was not authorized, requested, commanded, or performed by a director, officer, or high managerial agent on behalf of the business as provided in paragraph (2) of subsection (a) of Section 5-4 of the Criminal Code of 1961.
- (c) Conduct on behalf of business. For purposes of this Section, when an official, agent, or employee of a business committed the bribery or attempted bribery on behalf of the business and in accordance with the direction or authorization of a responsible official of the business, the business shall be chargeable with the conduct.
- (d) Certification. Every bid submitted to and contract executed by the State shall contain a certification by the contractor that the contractor is not barred from being awarded a contract or subcontract under this Section. A contractor who makes a false statement, material to the certification, commits a Class 3 felony.
- 2. The bidder certifies that it is not barred from being awarded a contract under Section 50.5.

C. Educational Loan

- 1. Section 3 of the Educational Loan Default Act provides:
- § 3. No State agency shall contract with an individual for goods or services if that individual is in default, as defined in Section 2 of this Act, on an educational loan. Any contract used by any State agency shall include a statement certifying that the individual is not in default on an educational loan as provided in this Section.
- 2. The bidder, if an individual as opposed to a corporation, partnership or other form of business organization, certifies that the bidder is not in default on an educational loan as provided in Section 3 of the Act.

D. Bid-Rigging/Bid Rotating

- 1. Section 33E-11 of the Criminal Code of 1961 provides:
- § 33E-11. (a) Every bid submitted to and public contract executed pursuant to such bid by the State or a unit of local government shall contain a certification by the prime contractor that the prime contractor is not barred from contracting with any unit of State or local government as a result of a violation of either Section 33E-3 or 33E-4 of this Article. The State and units of local government shall provide the appropriate forms for such certification.

(b) A contractor who makes a false statement, material to the certification, commits a Class 3 felony.

A violation of Section 33E-3 would be represented by a conviction of the crime of bid-rigging which, in addition to Class 3 felony sentencing, provides that any person convicted of this offense or any similar offense of any state or the United States which contains the same elements as this offense shall be barred for 5 years from the date of conviction from contracting with any unit of State or local government. No corporation shall be barred from contracting with any unit of State or local government as a result of a conviction under this Section of any employee or agent of such corporation if the employee so convicted is no longer employed by the corporation and: (1) it has been finally adjudicated not guilty or (2) if it demonstrates to the governmental entity with which it seeks to contract and that entity finds that the commission of the offense was neither authorized, requested, commanded, nor performed by a director, officer or a high managerial agent in behalf of the corporation.

A violation of Section 33E-4 would be represented by a conviction of the crime of bid-rotating which, in addition to Class 2 felony sentencing, provides that any person convicted of this offense or any similar offense of any state or the United States which contains the same elements as this offense shall be permanently barred from contracting with any unit of State or local government. No corporation shall be barred from contracting with any unit of State or local government as a result of a conviction under this Section of any employee or agent of such corporation if the employee so convicted is no longer employed by the corporation and: (1) it has been finally adjudicated not guilty or (2) if it demonstrates to the governmental entity with which it seeks to contract and that entity finds that the commission of the offense was neither authorized, requested, commanded, nor performed by a director, officer or a high managerial agent in behalf of the corporation.

2. The bidder certifies that it is not barred from contracting with the Department by reason of a violation of either Section 33E-3 or Section 33E-4

E. International Anti-Boycott

- 1. Section 5 of the International Anti-Boycott Certification Act provides:
- § 5. State contracts. Every contract entered into by the State of Illinois for the manufacture, furnishing, or purchasing of supplies, material, or equipment or for the furnishing of work, labor, or services, in an amount exceeding the threshold for small purchases according to the purchasing laws of this State or \$10,000.00, whichever is less, shall contain certification, as a material condition of the contract, by which the contractor agrees that neither the contractor nor any substantially-owned affiliated company is participating or shall participate in an international boycott in violation of the provisions of the U.S. Export Administration Act of 1979 or the regulations of the U.S. Department of Commerce promulgated under that Act.
- 2. The bidder makes the certification set forth in Section 5 of the Act.

F. Drug Free Workplace

- 1. The Illinois "Drug Free Workplace Act" applies to this contract and it is necessary to comply with the provisions of the "Act" if the contractor is a corporation, partnership, or other entity (including a sole proprietorship) which has 25 or more employees.
- 2. The bidder certifies that if awarded a contract in excess of \$5,000 it will provide a drug free workplace by:
- (a) Publishing a statement notifying employees that the unlawful manufacture, distribution, dispensation, possession or use of a controlled substance, including cannabis, is prohibited in the contractor's workplace; specifying the actions that will be taken against employees for violations of such prohibition; and notifying the employee that, as a condition of employment on such contract, the employee shall abide by the terms of the statement, and notify the employer of any criminal drug statute conviction for a violation occurring in the workplace no later than five (5) days after such conviction.
- (b) Establishing a drug free awareness program to inform employees about the dangers of drug abuse in the workplace; the contractor's policy of maintaining a drug free workplace; any available drug counseling, rehabilitation, and employee assistance programs; and the penalties that may be imposed upon employees for drug violations.
- (c) Providing a copy of the statement required by subparagraph (1) to each employee engaged in the performance of the contract and to post the statement in a prominent place in the workplace.
- (d) Notifying the Department within ten (10) days after receiving notice from an employee or otherwise receiving actual notice of the conviction of an employee for a violation of any criminal drug statute occurring in the workplace.
- (e) Imposing or requiring, within 30 days after receiving notice from an employee of a conviction or actual notice of such a conviction, an appropriate personnel action, up to and including termination, or the satisfactory participation in a drug abuse assistance or rehabilitation program approved by a federal, state or local health, law enforcement or other appropriate agency.
- (f) Assisting employees in selecting a course of action in the event drug counseling, treatment, and rehabilitation is required and indicating that a trained referral team is in place.
- (g) Making a good faith effort to continue to maintain a drug free workplace through implementation of the actions and efforts stated in this certification.

G. Debt Delinquency

1. The Illinois Procurement Code provides:

Section 50-11 and 50-12. Debt Delinquency.

The contractor or bidder certifies that it, or any affiliate, is not barred from being awarded a contract under 30 ILCS 500. Section 50-11 prohibits a person from entering into a contract with a State agency if it knows or should know that it, or any affiliate, is delinquent in the payment of any debt to the State as defined by the Debt Collection Board. Section 50-12 prohibits a person from entering into a contract with a State agency if it, or any affiliate, has failed to collect and remit Illinois Use Tax on all sales of tangible personal property into the State of Illinois in accordance with the provisions of the Illinois Use Tax Act. The contractor further acknowledges that the contracting State agency may declare the contract void if this certification is false or if the contractor, or any affiliate, is determined to be delinquent in the payment of any debt to the State during the term of the contract.

H. Sarbanes-Oxley Act of 2002

1. The Illinois Procurement Code provides:

Section 50-60(c).

The contractor certifies in accordance with 30 ILCS 500/50-10.5 that no officer, director, partner or other managerial agent of the contracting business has been convicted of a felony under the Sarbanes-Oxley Act of 2002 or a Class 3 or Class 2 felony under the Illinois Securities Law of 1953 for a period of five years prior to the date of the bid or contract. The contractor acknowledges that the contracting agency shall declare the contract void if this certification is false.

I. ADDENDA

The contractor or bidder certifies that all relevant addenda have been incorporated in to this contract. Failure to do so may cause the bid to be declared unacceptable.

J. Section 42 of the Environmental Protection Act

The contractor certifies in accordance with 30 ILCS 500/50-12 that the bidder or contractor is not barred from being awarded a contract under this Section which prohibits the bidding on or entering into contracts with the State of Illinois or a State agency by a person or business found by a court or the Pollution Control Board to have committed a willful or knowing violation of Section 42 of the Environmental Protection Act for a period of five years from the date of the order. The contractor acknowledges that the contracting agency may declare the contract void if this certification is false.

K. Apprenticeship and Training Certification (Does not apply to federal aid projects)

In accordance with the provisions of Section 30-22 (6) of the Illinois Procurement Code, the bidder certifies that it is a participant, either as an individual or as part of a group program, in the approved apprenticeship and training programs applicable to each type of work or craft that the bidder will perform with its own forces. The bidder further certifies for work that will be performed by subcontract that each of its subcontractors submitted for approval either (a) is, at the time of such bid, participating in an approved, applicable apprenticeship and training program; or (b) will, prior to commencement of performance of work pursuant to this contract, begin participation in an approved apprenticeship and training program applicable to the work of the subcontract. The Department, at any time before or after award, may require the production of a copy of each applicable Certificate of Registration issued by the United States Department of Labor evidencing such participation by the contractor and any or all of its subcontractors. Applicable apprenticeship and training programs are those that have been approved and registered with the United States Department of Labor. The bidder shall list in the space below, the official name of the program sponsor holding the Certificate of Registration for all of the types of work or crafts in which the bidder is a participant and that will be performed with the bidder's forces. Types of work or craft work that will be subcontracted shall be included and listed as subcontract work. The list shall also indicate any type of work or craft job category that does not have an applicable apprenticeship or training program. The bidder is responsible for making a complete report and shall make certain that each type of work or craft job category that will be utilized on the project as reported on the Construction Employee Workforce Projection (Form BC-1256) and returned with the bid is accounted for and listed.

The requirements of this certification and disclosure are a material part of the contract, and the contractor shall require this certification provision to be included in all approved subcontracts. In order to fulfill this requirement, it shall not be necessary that an applicable program sponsor be currently taking or that it will take applications for apprenticeship, training or employment during the performance of the work of this contract.

TO BE RETURNED WITH BID

IV. DISCLOSURES

A. The disclosures hereinafter made by the bidder are each a material representation of fact upon which reliance is placed should the Department enter into the contract with the bidder. The Department may terminate the contract if it is later determined that the bidder rendered a false or erroneous disclosure, and the surety providing the performance bond shall be responsible for completion of the contract.

B. Financial Interests and Conflicts of Interest

1. Section 50-35 of the Illinois Procurement Code provides that all bids of more than \$10,000 shall be accompanied by disclosure of the financial interests of the bidder. This disclosed information for the successful bidder, will be maintained as public information subject to release by request pursuant to the Freedom of Information Act.

The financial interests to be disclosed shall include ownership or distributive income share that is in excess of 5%, or an amount greater than 60% of the annual salary of the Governor, of the bidding entity or its parent entity, whichever is less, unless the contractor or bidder is a publicly traded entity subject to Federal 10K reporting, in which case it may submit its 10K disclosure in place of the prescribed disclosure. If a bidder is a privately held entity that is exempt from Federal 10K reporting, but has more than 400 shareholders, it may submit the information that Federal 10K companies are required to report, and list the names of any person or entity holding any ownership share that is in excess of 5%. The disclosure shall include the names, addresses, and dollar or proportionate share of ownership of each person making the disclosure, their instrument of ownership or beneficial relationship, and notice of any potential conflict of interest resulting from the current ownership or beneficial interest of each person making the disclosure having any of the relationships identified in Section 50-35 and on the disclosure form.

In addition, all disclosures shall indicate any other current or pending contracts, proposals, leases, or other ongoing procurement relationships the bidding entity has with any other unit of state government and shall clearly identify the unit and the contract, proposal, lease, or other relationship.

2. <u>Disclosure Forms</u>. Disclosure Form A is attached for use concerning the individuals meeting the above ownership or distributive share requirements. Subject individuals should be covered each by one form. In addition, a second form (Disclosure Form B) provides for the disclosure of current or pending procurement relationships with other (non-IDOT) state agencies. **The forms must be included with each bid or incorporated by reference.**

C. Disclosure Form Instructions

Form A: For bidders that have previously submitted the information requested in Form A

The Department has retained the Form A disclosures submitted by all bidders responding to these requirements for the April 24, 1998 or any subsequent letting conducted by the Department. The bidder has the option of submitting the information again or the bidder may sign the following certification statement indicating that the information previously submitted by the bidder is, as of the date of signature, current and accurate. The Certification must be signed and dated by a person who is authorized to execute contracts for the bidding company. Before signing this certification, the bidder should carefully review its prior submissions to ensure the Certification is correct. If the Bidder signs the Certification, the Bidder should proceed to Form B instructions.

CERTIFICATION STATEMENT

I have determined that the Form A discloss accurate, and all forms are hereby incorp forms or amendments to previously subn	orated by reference in this bid. Any	necessary additional
	(Bidding Company)	
Name of Authorized Representative (type or print	Title of Authorized Represe	ntative (type or print)
Signati	Date	

Form A: For bidders who have NOT previously submitted the information requested in Form A

If the bidder is a publicly traded entity subject to Federal 10K reporting, the 10K Report may be submitted to meet the requirements of Form A. If a bidder is a privately held entity that is exempt from Federal 10K reporting, but has more than 400 shareholders, it may submit the information that Federal 10K companies are required to report, and list the names of any person or entity holding any ownership share that is in excess of 5%. If a bidder is not subject to Federal 10K reporting, the bidder must determine if any individuals are required by law to complete a financial disclosure form. To do this, the bidder should answer each of the following questions. A "YES" answer indicates Form A must be completed. If the answer to each of the following questions is "NO", then the NOT APPLICABLE STATEMENT on the second page of Form A must be signed and dated by a person that is authorized to execute contracts for the bidding company. Note: These questions are for assistance only and are not required to be completed.

1.	Does anyone in your organization have a direct or beneficial ownership share of greater than 5% of the bidding entity or parent entity? YES NO
2.	Does anyone in your organization have a direct or beneficial ownership share of less than 5%, but which has a value greater than \$90,420.00? YES NO
3.	Does anyone in your organization receive more than \$90,420.00 of the bidding entity's or parent entity's distributive income? (Note: Distributive income is, for these purposes, any type of distribution of profits. An annual salary is not distributive income.) YES NO
4.	Does anyone in your organization receive greater than 5% of the bidding entity's or parent entity's total distributive income, but which is less than \$90,420.00? YES NO
	(Note: Only one set of forms needs to be completed <u>per person per bid</u> even if a specific individual would require a yes answer to more than one question.)
bidding authoriz	answer to any of these questions requires the completion of Form A. The bidder must determine each individual in the bidding entity or the entity's parent company that would cause the questions to be answered "Yes". Each form must be signed and dated by a person that is ed to execute contracts for your organization. Photocopied or stamped signatures are not acceptable . The person signing can be, but have to be, the person for which the form is being completed. The bidder is responsible for the accuracy of any information provided.
	swer to each of the above questions is "NO", then the <u>NOT APPLICABLE STATEMENT</u> on page 2 of Form A must be signed and dated by a hat is authorized to execute contracts for your company.
bidding of STATEM	Identifying Other Contracts & Procurement Related Information Disclosure Form B must be completed for each bid submitted by the entity. It must be signed by an individual who is authorized to execute contracts for the bidding entity. Note: Signing the NOT APPLICABLE OF MENT OF FORM A does not allow the bidder to ignore Form B. Form B must be completed, signed and dated or the bidder may be not red nonresponsive and the bid will not be accepted.
ongoing	der shall identify, by checking Yes or No on Form B, whether it has any pending contracts (including leases), bids, proposals, or other procurement relationship with any other (non-IDOT) State of Illinois agency. If "No" is checked, the bidder only needs to complete the box on the bottom of Form B. If "Yes" is checked, the bidder must do one of the following:
agency attached	If the bidder did not submit an Affidavit of Availability to obtain authorization to bid, the bidder must list all non-IDOT State of Illinois pending contracts, leases, bids, proposals, and other ongoing procurement relationships. These items may be listed on Form B or on an I sheet(s). Do not include IDOT contracts. Contracts with cities, counties, villages, etc. are not considered State of Illinois agency contracts not to be included. Contracts with other State of Illinois agencies such as the Department of Natural Resources or the Capital Development ust be included. Bidders who submit Affidavits of Availability are suggested to use Option II.
"See Aff agency	: If the bidder is required and has submitted an Affidavit of Availability in order to obtain authorization to bid, the bidder may write or type idavit of Availability" which indicates that the Affidavit of Availability is incorporated by reference and includes all non-IDOT State of Illinois bending contracts, leases, bids, proposals, and other ongoing procurement relationships. For any contracts that are not covered by the of Availability, the bidder must identify them on Form B or on an attached sheet(s). These might be such things as leases.
Bidders	Submitting More Than One Bid
	submitting multiple bids may submit one set of forms consisting of all required Form A disclosures and one Form B for use with all bids. Indicate in the space provided below the bid item that contains the original disclosure forms and the bid items which incorporate the forms by e.
	ne bid submitted for letting item contains the Form A disclosures or Certification Statement and the Form B sclosures. The following letting items incorporate the said forms by reference:

ILLINOIS DEPARTMENT OF TRANSPORTATION

Form A **Financial Information & Potential Conflicts of Interest Disclosure**

Contractor Name			
Legal Address			
City, State, Zip			
Telephone Number		Email Address	Fax Number (if available)
LCS 500). Vendors de potential conflict of inte publicly available contre contracts. A publicly	esiring to enter into a erest information as a act file. This Form a traded company ma	a contract with the State of Illinois specified in this Disclosure Form. A must be completed for bids in	50-35 of the Illinois Procurement Code (3 must disclose the financial information ar This information shall become part of the excess of \$10,000, and for all open-endequivalent if applicable) in satisfaction
	DISCLO	OSURE OF FINANCIAL INFORM	<u>MATION</u>
of ownership or distrib	utive income share in ry as of 7/1/01). (Mak meeting these requ	excess of 5%, or an interest which te copies of this form as necessatirements)	interest in the BIDDER (or its parent) in term has a value of more than \$90,420.00 (60% ry and attach a separate Disclosure For
NAME:			
ADDRESS _			
Type of owners	hip/distributable incor	ne share:	
stock % or \$ value of c	sole proprietorship wnership/distributable i		other: (explain on separate sheet):
			ndicate which, if any, of the following s "Yes", please attach additional pages and
(a) State employ	ment, currently or in t	he previous 3 years, including cont	ractual employment of services. Yes No
If your answe	r is yes, please answ	er each of the following questions.	103100
	ou currently an office way Authority?	r or employee of either the Capitol	Development Board or the Illinois Toll YesNo
curre exce	ntly appointed to or eleds \$90,420.00, (609	ed to or employed by any agency mployed by any agency of the State of the Governor's salary as of 7/employed and your annual salary.	e of Illinois, and your annual salary 1/01) provide the name the State

3.	If you are currently appointed to or employed by any agency of t salary exceeds \$90,420.00, (60% of the Governor's salary as o (i) more than 7 1/2% of the total distributable income of your corporation, or (ii) an amount in excess of the salary of the Gove	of 7/1/01) are you entitled to receive ir firm, partnership, association or
4.	If you are currently appointed to or employed by any agency of t salary exceeds \$90,420.00, (60% of the Governor's salary as o or minor children entitled to receive (i) more than 15% in aggreg of your firm, partnership, association or corporation, or (ii) an a salary of the Governor?	of 7/1/01) are you and your spouse gate of the total distributable income
` '	employment of spouse, father, mother, son, or daughter, including previous 2 years.	contractual employment for services
If your	answer is yes, please answer each of the following questions.	YesNo
1.	Is your spouse or any minor children currently an officer or emplo Board or the Illinois Toll Highway Authority?	oyee of the Capitol Development YesNo
2.	Is your spouse or any minor children currently appointed to or em of Illinois? If your spouse or minor children is/are currently appo agency of the State of Illinois, and his/her annual salary exceed Governor's salary as of 7/1/01) provide the name of the spouse of the State agency for which he/she is employed and his/her annual salary exceeds the state agency for which he/she is employed and his/her annual salary exceeds the state agency for which he/she is employed and his/her annual salary exceeds the salary exceeds t	ointed to or employed by any ds \$90,420.00, (60% of the and/or minor children, the name
3.	If your spouse or any minor children is/are currently appointed to State of Illinois, and his/her annual salary exceeds \$90,420.00, as of 7/1/01) are you entitled to receive (i) more than 71/2% of the firm, partnership, association or corporation, or (ii) an amount Governor?	(60% of the salary of the Governor ne total distributable income of your
4.	If your spouse or any minor children are currently appointed to of State of Illinois, and his/her annual salary exceeds \$90,420.00, (6 7/1/01) are you and your spouse or any minor children entitled to aggregate of the total distributable income from your firm, partners (ii) an amount in excess of 2 times the salary of the Governor?	60% of the Governor's salary as of preceive (i) more than 15% in the
		Yes No
unit of	e status; the holding of elective office of the State of Illinois, the go local government authorized by the Constitution of the State of Il currently or in the previous 3 years.	
` '	onship to anyone holding elective office currently or in the previous daughter.	s 2 years; spouse, father, mother, YesNo
Americ of the S	ntive office; the holding of any appointive government office of the sea, or any unit of local government authorized by the Constitution of State of Illinois, which office entitles the holder to compensation in charge of that office currently or in the previous 3 years.	of the State of Illinois or the statues
` '	nship to anyone holding appointive office currently or in the previoudaughter.	us 2 years; spouse, father, mother, YesNo
(g) Employ	yment, currently or in the previous 3 years, as or by any registered	d lobbyist of the State government. YesNo

(h) Relationship to a son, or daughter.	nyone who is or was a registered lobbyist in the previous 2 years; s Yes _	spouse, father, mother, No
committee registe	red with the Secretary of State or any county clerk of the State of I registered with either the Secretary of State or the Federal Board or Yes _	llinois, or any political
last 2 years by any county clerk of the	nyone; spouse, father, mother, son, or daughter; who was a compet y registered election or re-election committee registered with the Se e State of Illinois, or any political action committee registered with ral Board of Elections. Yes _	ecretary of State or any
	APPLICABLE STATEMENT	
This Disclosure Fo	rm A is submitted on behalf of the INDIVIDUAL named on prev	ious page.
Completed by:		
	Name of Authorized Representative (type or print)	
Completed by:		
•	Title of Authorized Representative (type or print)	
Completed by:		
•	Signature of Individual or Authorized Representative	Date
	NOT APPLICABLE STATEMENT	
	hat no individuals associated with this organization meet the cition of this Form A.	criteria that would
This Disclosure Fo	rm A is submitted on behalf of the CONTRACTOR listed on the	previous page.
	Name of Authorized Representative (type or print)	
	Title of Authorized Representative (type or print)	
	Signature of Authorized Representative	Date

ILLINOIS DEPARTMENT OF TRANSPORTATION

Form B Other Contracts & Procurement Related Information Disclosure

Contractor Name		
Legal Address		
City, State, Zip		
Telephone Number	Email Address	Fax Number (if available)
,		, ,
Disclosure of the information contained in th	· · ·	
Act (30 ILCS 500). This information shall be	come part of the publicly available of	contract file. This Form B must
be completed for bids in excess of \$10,000,	and for all open-ended contracts.	
DISCLOSURE OF OTHER	CONTRACTS AND PROCUREME	NT RELATED INFORMATION
1. Identifying Other Contracts & Procur has any pending contracts (including lease any other State of Illinois agency: Yes_If "No" is checked, the bidder only needs	s), bids, proposals, or other ongoingNo	g procurement relationship with
2. If "Yes" is checked. Identify each such information such as bid or project number (INSTRUCTIONS:		
THE FO	DLLOWING STATEMENT MUST B	E SIGNED
Na	ame of Authorized Representative (type or pr	rint)
	itle of Authorized Department in the second	-0
'	itle of Authorized Representative (type or pri	nu)
	Signature of Authorized Representative	Date
	3	2 22

SPECIAL NOTICE TO CONTRACTORS

The following requirements of the Illinois Department of Human Rights' Rules and Regulations are applicable to bidders on all construction contracts advertised by the Illinois Department of Transportation:

CONSTRUCTION EMPLOYEE UTILIZATION PROJECTION

- (a) All bidders on construction contracts shall complete and submit, along with and as part of their bids, a Bidder's Employee Utilization Form (Form BC-1256) setting forth a projection and breakdown of the total workforce intended to be hired and/or allocated to such contract work by the bidder including a projection of minority and female employee utilization in all job classifications on the contract project.
- (b) The Department of Transportation shall review the Employee Utilization Form, and workforce projections contained therein, of the contract awardee to determine if such projections reflect an underutilization of minority persons and/or women in any job classification in accordance with the Equal Employment Opportunity Clause and Section 7.2 of the Illinois Department of Human Rights' Rules and Regulations for Public Contracts adopted as amended on September 17, 1980. If it is determined that the contract awardee's projections reflect an underutilization of minority persons and/or women in any job classification, it shall be advised in writing of the manner in which it is underutilizing and such awardee shall be considered to be in breach of the contract unless, prior to commencement of work on the contract project, it submits revised satisfactory projections or an acceptable written affirmative action plan to correct such underutilization including a specific timetable geared to the completion stages of the contract.
- (c) The Department of Transportation shall provide to the Department of Human Rights a copy of the contract awardee's Employee Utilization Form, a copy of any required written affirmative action plan, and any written correspondence related thereto. The Department of Human Rights may review and revise any action taken by the Department of Transportation with respect to these requirements.



Contract No. 64A18
WINNEBAGO County
Section (4,5)RS
Project ACF-738(21)
Route FAP 738
District 2 Construction Funds

PART I. IDENTIFICATION	
Dept. Human Rights #	Duration of Project:
Name of Bidder:	

PART II. WORKFORCE PROJECTION

A. The undersigned bidder has analyzed minority group and female populations, unemployment rates and availability of workers for the location in which this contract work is to be performed, and for the locations from which the bidder recruits employees, and hereby submits the following workforce projection including a projection for minority and female employee utilization in all job categories in the workforce to be allocated to this contract:

TABLE A

TABLE B

		TOT	AL Wo	rkforce	Projec	tion fo	r Conti	act]	(CURRENT	ΓEN	/PLOYE	ES .
				MINORITY EMPLOYEES TRAINEES								TO BE ASSIGNED TO CONTRACT						
JOB	TO	TAL		IVIIIN	OKITT	LIVIFL		THER	ΔPP	REN-		HE JOB		TOTAL		OIVI	MINORITY	
CATEGORIES		OYEES	BL	ACK	HISP	ANIC		NOR.		ES		AINEES			OYEES			OYEES
	М	F	М	F	М	F	М	F	М	F	М	F		М	F		М	F
OFFICIALS (MANAGERS)																		
SUPERVISORS																		
FOREMEN																		
CLERICAL																		
EQUIPMENT OPERATORS																		
MECHANICS																		
TRUCK DRIVERS																		
IRONWORKERS																		
CARPENTERS																		
CEMENT MASONS																		
ELECTRICIANS																		
PIPEFITTERS, PLUMBERS																		
PAINTERS																		
LABORERS, SEMI-SKILLED																		
LABORERS, UNSKILLED																		
TOTAL																		

TABLE C										
Т	TOTAL Training Projection for Contract									
EMPLOYEES IN	_	TAL OYEES	BLACK HISPANIC				*OTHER MINOR.			
TRAINING	М	F	М	F	М	F	M	F		
APPRENTICES								·		
ON THE JOB TRAINEES										

^{*}Other minorities are defined as Asians (A) or Native Americans (N).

Please specify race of each employee shown in Other Minorities column.

Note: See instructions on the next page

FOR DEPARTMENT USE ONLY

BC 1256 - Pg 1 (Rev. 3/98) IL 494-0454

Contract No. 64A18
WINNEBAGO County
Section (4,5)RS
Project ACF-738(21)
Route FAP 738
District 2 Construction Funds

PART II. WORKFORCE PROJECTION - continued

B.	Included in "Total Employees the undersigned bidder is aw		I number of new hire	s that would be employed in the event
		new hires woul		new hires would be is located; and/or (number) ne area in which the bidder's principal
	office or base of operation is	located.		
C.	Included in "Total Employees undersigned bidder as well a			ersons to be employed directly by the oyed by subcontractors.
	The undersigned bidder estill be directly employed by the employed by subcontractors.	mates that (number) prime contractor and that	(number)	persons will persons will be
PART I	II. AFFIRMATIVE ACTION P	LAN		
A.	utilization projection included in any job category, and in commencement of work, de (geared to the completion	d under PART II is determing the event that the unders evelop and submit a write stages of the contract) we lich Affirmative Action Plan	ned to be an underuti igned bidder is award ten Affirmative Actior vhereby deficiencies	egoing minority and female employee lization of minority persons or women ded this contract, he/she will, prior to a Plan including a specific timetable in minority and/or female employee proval by the contracting agency and
B.		als and timetable included		emale employee utilization projection Action Plan if required, are deemed to
Compa	any		Telephone Nu	ımber
Addre	ss			
		NOTICE REGA	RDING SIGNATURE	
	The Bidder's signature on the Fineeds to be completed only if re		constitute the signing o	this form. The following signature block
	Signature:		Title:	Date:
Instructi	ons: All tables must include sub	contractor personnel in addition to	o prime contractor personn	∍ l.
Table A	(Table B) that will be allocated	ated to contract work, and includ	e all apprentices and on-th	work and the total number currently employed e-job trainees. The "Total Employees" column is to be employed on the contract work.
Table B	 Include all employees curre currently employed. 	ently employed that will be alloca	ted to the contract work inc	cluding any apprentices and on-the-job trainees
Table C	- Indicate the racial breakdow	wn of the total apprentices and or	-the-job trainees shown in	Table A. BC-1256-Pg. 2 (Rev. 3/98)

ADDITIONAL FEDERAL REQUIREMENTS

In addition to the Required Contract Provisions for Federal-Aid Construction Contracts (FHWA 1273), all bidders make the following certifications.

A. By the execution of this proposal, the signing bidder certifies that the bidding entity has not, either directly or indirectly, entered into any agreement, participated in any collusion, or otherwise taken any action, in restraint of free competitive bidding in connection with the submitted bid. This statement made by the undersigned bidder is true and correct under penalty of perjury under the laws of the United States.

B.	CERTIFICATION, EQUAL EMPLOYMENT OPPORTUNITY:			
	1.	Have you participated in any previous contracts or subcontracts subject to the equal opportunity clause. YES NO		
	2.	If answer to #1 is yes, have you filed with the Joint Reporting Committee, the Director of OFCC, any Federal agency, or the former President's Committee on Equal Employment Opportunity, all reports due under the applicable filing requirements of those organizations?		

YES _____ NO ____

Contract No. 64A18
WINNEBAGO County
Section (4,5)RS
Project ACF-738(21)
Route FAP 738
District 2 Construction Funds

PROPOSAL SIGNATURE SHEET

The undersigned bidder hereby makes and submits this bid on the subject Proposal, thereby assuring the Department that all requirements of the Invitation for Bids and rules of the Department have been met, that there is no misunderstanding of the requirements of paragraph 3 of this Proposal, and that the contract will be executed in accordance with the rules of the Department if an award is made on this bid.

	Firm Name	
(IF AN INDIVIDUAL)	Signature of Owner	
	Firm Name	
	Ву	
(IF A CO-PARTNERSHIP)		
		Name and Address of All Members of the Firm:
_		
	Corporate Name	
,,,,,,,,,,,,,,,,,,,,,,,,,,,,,,,,,,,,,,	Ву	Signature of Authorized Representative
(IF A CORPORATION)		
		Typed or printed name and title of Authorized Representative
	Attest	
(IF A JOINT VENTURE, USE THIS SECTION	,os.	Signature
FOR THE MANAGING PARTY AND THE	Business Address	
SECOND PARTY SHOULD SIGN BELOW)		
	Corporate Name	
(IF A JOINT VENTURE)	Ву	Signature of Authorized Representative
(ii /tooiitt vzittottz)		Organical of Addition 200 Representative
		Typed or printed name and title of Authorized Representative
	Attest	Signature
	Business Address	
If more than two parties are in the joint venture, p	olease attach an additi	onal signature sheet.



Electronic Bid Bond ID#

Company/Bidder Name

Division of Highways Proposal Bid Bond

(Effective November 1, 1992)

		Item No.	
		Letting Date	_
KNOW ALL MEN BY THESE PRESENTS, That We			
			_
as PRINCIPAL, and			_
		as SURETY, are	
Article 102.09 of the "Standard Specifications for Road a	nd Bridge Construction" in effect on	5 percent of the total bid price, or for the amount specified in on the date of invitation for bids, whichever is the lesser sum, ves, our heirs, executors, administrators, successors and assigns.	
		the PRINCIPAL has submitted a bid proposal to the STATE Of d by the Transportation Bulletin Item Number and Letting Date	
the bidding and contract documents, submit a DBE Utilizz PRINCIPAL shall enter into a contract in accordance with coverages and providing such bond as specified with good labor and material furnished in the prosecution thereof; or such contract and to give the specified bond, the PRINCII	ation Plan that is accepted and appronute terms of the bidding and contract d and sufficient surety for the faithfurif, in the event of the failure of the PAL pays to the Department the differ which the Department may contract w	AL; and if the PRINCIPAL shall, within the time and as specification of the Department; and if, after award by the Department ract documents including evidence of the required insurance ful performance of such contract and for the prompt payment of PRINCIPAL to make the required DBE submission or to enterference not to exceed the penalty hereof between the amount with another party to perform the work covered by said bid and effect.	nt, the
Surety shall pay the penal sum to the Department within f	ifteen (15) days of written demand the lect the amount owed. Surety is liab	h any requirement as set forth in the preceding paragraph, then therefor. If Surety does not make full payment within such able to the Department for all its expenses, including attorney's	
In TESTIMONY WHEREOF, the said PRINCIPAL day of		d this instrument to be signed by their respective officers this	
PRINCIPAL	SURETY		
(Company Name)	(Company Name	me)	
By: (Signature & Title)	By:	(Signature of Attorney-in-Fact)	
STATE OF ILLINOIS, COUNTY OF	Notary Certification for Princip	ipal and Surety	
I.	, a Notary Public in	n and for said County, do hereby certify that	
	and		
	individuals signing on behalf of PRI	RINCIPAL & SURETY)	
who are each personally known to me to be the same personally known to me to be the same personal surgery, appeared before me this day in person and acknown the uses and purposes therein set forth.		o the foregoing instrument on behalf of PRINCIPAL and igned and delivered said instrument as their free and voluntary	v act
Given under my hand and notarial seal this	day of	, A.D	
My commission expires			
	Notary Po	Public	
		Electronic Bid Bond. By signing below the Principal is ensuring bound unto the State of Illinois under the conditions of the bid	

Signature and Title

PROPOSAL ENVELOPE



PROPOSALS

for construction work advertised for bids by the Illinois Department of Transportation

Item No.	Item No.	Item No.

Submitted By:

Name:	
Address:	
Phone No.	

Bidders should use an IDOT proposal envelope or affix this form to the front of a 10" x 13" envelope for the submittal of bids. If proposals are mailed, they should be enclosed in a second or outer envelope addressed to:

Engineer of Design and Environment - Room 323 Illinois Department of Transportation 2300 South Dirksen Parkway Springfield, Illinois 62764

NOTICE

Individual bids, including Bid Bond and/or supplemental information if required, should be securely stapled.

CONTRACTOR OFFICE COPY OF CONTRACT SPECIFICATIONS

NOTICE

None of the following material needs to be returned with the bid package unless the special provisions require documentation and/or other information to be submitted.

Contract No. 64A18
WINNEBAGO County
Section (4,5)RS
Project ACF-738(21)
Route FAP 738
District 2 Construction Funds



Illinois Department of Transportation

NOTICE TO BIDDERS

- 1. TIME AND PLACE OF OPENING BIDS. Sealed proposals for the improvement described herein will be received by the Department of Transportation at the Harry R. Hanley Building, 2300 South Dirksen Parkway, in Springfield, Illinois until 10:00 o'clock a.m., June 17, 2005. All bids will be gathered, sorted, publicly opened and read in the auditorium at the Department of Transportation's Harry R. Hanley Building shortly after the 10:00 a.m. cut off time.
- **2. DESCRIPTION OF WORK**. The proposed improvement is identified and advertised for bids in the Invitation for Bids as:

Contract No. 64A18
WINNEBAGO County
Section (4,5)RS
Project ACF-738(21)
Route FAP 738
District 2 Construction Funds

8.2 miles of 36 to 84 ft width bituminous resurfacing on IL Route 251 from IL Route 75 in South Beloit to IL Route 173 in Machesney Park.

- 3. INSTRUCTIONS TO BIDDERS. (a) This Notice, the invitation for bids, proposal and letter of award shall, together with all other documents in accordance with Article 101.09 of the Standard Specifications for Road and Bridge Construction, become part of the contract. Bidders are cautioned to read and examine carefully all documents, to make all required inspections, and to inquire or seek explanation of the same prior to submission of a bid.
 - (b) State law, and, if the work is to be paid wholly or in part with Federal-aid funds, Federal law requires the bidder to make various certifications as a part of the proposal and contract. By execution and submission of the proposal, the bidder makes the certification contained therein. A false or fraudulent certification shall, in addition to all other remedies provided by law, be a breach of contract and may result in termination of the contract.
- 4. AWARD CRITERIA AND REJECTION OF BIDS. This contract will be awarded to the lowest responsive and responsible bidder considering conformity with the terms and conditions established by the Department in the rules, Invitation for Bids and contract documents. The issuance of plans and proposal forms for bidding based upon a prequalification rating shall not be the sole determinant of responsibility. The Department reserves the right to determine responsibility at the time of award, to reject any or all proposals, to readvertise the proposed improvement, and to waive technicalities.

By Order of the Illinois Department of Transportation

Timothy W. Martin, Secretary

BD 351 (Rev. 01/2003)

INDEX FOR SUPPLEMENTAL SPECIFICATIONS AND RECURRING SPECIAL PROVISIONS

Adopted March 1, 2005

This index contains a listing of SUPPLEMENTAL SPECIFICATIONS and frequently used RECURRING SPECIAL PROVISIONS.

ERRATA Standard Specifications for Road and Bridge Construction (Adopted 1-1-02) (Revised 3-1-05)

SUPPLEMENTAL SPECIFICATIONS

Std. S	pec. Sec.	Page No.
101	Definition of Terms	
105	Control of Work	2
205	Embankment	3
251	Mulch	4
281	Riprap	5
282	Filter Fabric for Use With Riprap	8
285	Concrete Revetment Mats	
311	Granular Subbase	14
351	Aggregate Base Course	15
440	Removal of Existing Pavement and Appurtenances	
442	Pavement Patching	17
449	Removal and Replacement of Preformed Elastomeric Compression Joint Seal	
481	Aggregate Shoulders	
501	Removal of Existing Structures	
503	Concrete Structures	
505	Steel Structures	
506	Cleaning and Painting Metal Structures	
508	Reinforcement Bars	
512	Piling	
540	Box Culverts	
589	Elastic Joint Sealer	
602	Catch Basin, Manhole, Inlet, Drainage Structures and Valve Vault	
002	Construction, Adjustment and Reconstruction	31
603	Adjusting Frames and Grates of Drainage and Utility Structures	
610	Shoulder Inlets with Curb	
665	Woven Wire Fence	
669	Removal and Disposal of Regulated Substances	
671	Mobilization	
702	Work Zone Traffic Control Devices	37
1003	Fine Aggregates	
1004	Coarse Aggregate	
1005	Stone, Concrete Blocks and Broken Concrete for Erosion Protection,	
1000	Sediment Control and Rockfill	42
1006	Metals	
1007	Timber and Preservative Treatment	
1012	Hydrated Lime	
1020	Portland Cement Concrete	
1021	Concrete Admixtures	
1021	Concrete Curing Materials	
1024	Nonshrink Grout	61
1041	Brick	
1043	Precast Reinforced Concrete Manhole Sections and Adjusting Rings	
1056	Preformed Flexible Gaskets and Mastic Joint Sealer for Sewer and Culvert Pipe	
1059	Elastic Joint Sealers	
1060	Waterproofing Materials	
1069	Pole and Tower	
1009	Foundation and Breakaway Devices	
1070	Post and Foundation	
1077	Fabric Materials	
1080		
1081	Materials For Planting	
	Elastomeric Bearings	
1094 1103	Overhead Sign Structures Portland Cement Concrete Equipment	
1103	I UIIIANU OTINTII OUNGELE EYUIPINTII	19

RECURRING SPECIAL PROVISIONS

The following RECURRING SPECIAL PROVISIONS indicated by an "X" are applicable to this contract and are included by reference:

<u>СН</u>	<u>EC</u>	<u>K SHEET #</u> PAG	<u> </u>
1	Χ	State Required Contract Provisions All Federal-aid Construction Contracts (Eff. 2-1-69) (Rev. 10-1-83)	. 49
2	Χ	Subletting of Contracts (Federal-aid Contracts) (Eff. 1-1-88) (Rev. 5-1-93)	. 51
3	Χ	EEO (Eff. 7-21-78) (Rev. 11-18-80)	. 52
4		Specific Equal Employment Opportunity Responsibilities NonFederal-aid Contracts	
		(Eff. 3-20-69) (Rev. 1-1-94)	63
5		Required Provisions - State Contracts (Eff. 4-1-65) (Rev. 4-1-93)	. 69
6		Reserved	. 74
7	Χ	Asphalt Quantities and Cost Reviews (Eff. 7-1-88)	. 75
8		National Pollutant Discharge Elimination System Permit (Eff. 7-1-94) (Rev. 1-1-03)	. 76
9		Haul Road Stream Crossings, Other Temporary Stream Crossings and In-Stream Work Pads	
		(Eff. 1-2-92) (Rev. 1-1-98)	. 77
10		Construction Layout Stakes Except for Bridges (Eff. 1-1-99) (Rev. 1-1-02)	. 78
11	Χ	Construction Layout Stakes (Eff. 5-1-93) (Rev. 1-1-02)	
12		Use of Geotextile Fabric for Railroad Crossing (Eff. 1-1-95) (Rev. 1-1-97)	. 84
13		Asphaltic Emulsion Slurry Seal and Fibrated Asphaltic Emulsion Slurry Seal (Eff. 8-1-89) (Rev. 2-1-97)	. 86
14		Bituminous Surface Treatments Half-Smart (Eff. 7-1-93) (Rev. 1-1-97)	
15	Χ	Quality Control/Quality Assurance of Bituminous Concrete Mixtures (Eff. 1-1-00) (Rev. 1-1-04)	
16		Subsealing of Concrete Pavements (Eff. 11-1-84) (Rev. 2-1-95)	
17		Bituminous Surface Removal (Cold Milling) (Eff. 11-1-87) (Rev. 10-15-97)	
18		Resurfacing of Milled Surfaces (Eff. 10-1-95)	
19		PCC Partial Depth Bituminous Patching (Eff. 1-1-98)	
20	Χ	Patching with Bituminous Overlay Removal (Eff. 10-1-95) (Rev. 7-1-99)	
21		Reserved	
22		Protective Shield System (Eff. 4-1-95) (Rev. 1-1-03)	
23		Polymer Concrete (Eff. 8-1-95) (Rev.1-1-04)	
24		Controlled Low-Strength Material (CLSM) (Eff. 1-1-90) (Rev. 1-1-00)	. 133
25		Pipe Underdrains (Eff. 9-9-87) (Rev. 1-1-98)	. 138
26	Χ	Guardrail and Barrier Wall Delineation (Eff. 12-15-93) (Rev. 1-1-97)	
27		Bicycle Racks (Eff. 4-1-94) (Rev. 1-1-97)	
28		Give em a Brake Sign (Eff. 8-1-89) (Rev. 8-1-91)	. 146
29		Portable Changeable Message Signs (Eff. 11-1-93) (Rev. 2-1-96)	. 147
30		Reserved	
31		Night Time Inspection of Roadway Lighting (Eff. 5-1-96)	
32		Reserved	
33		English Substitution of Metric Bolts (Eff. 7-1-96)	
34		English Substitution of Metric Reinforcement Bars (Eff. 4-1-96) (Rev. 1-1-03)	. 152
35		Polymer Modified Emulsified Asphalt (Eff. 5-15-89) (Rev. 1-1-04)	
36		Corrosion Inhibitor (Eff. 3-1-80) (Rev. 7-1-99)	. 156
37		Quality Control of Concrete Mixtures at the Plant-Single A (Eff. 8-1-00) (Rev. 1-1-04)	
38		Quality Control of Concrete Mixtures at the Plant-Double A (Eff. 8-1-00) (Rev. 1-1-04)	
39		Quality Control/Quality Assurance of Concrete Mixtures (Eff. 4-1-92) (Rev. 1-1-04)	
	Χ	Traffic Barrier Terminal Type 1, Special (Eff. 8-1-94) (Rev. 1-1-03)	
41		Reserved	
	Χ	Segregation Control of Bituminous Concrete (Eff. 7-15-97)	
43		Reserved	

TABLE OF CONTENTS

LOCATION OF PROJECT	
DESCRIPTION OF PROJECT	1
TRAFFIC CONTROL PLAN	1
BITUMINOUS CONCRETE SURFACE COURSE, CUT OFF DATE	3
COMPACTION OF POLYMERIZED BITUMINOUS CONCRETE	3
DETECTOR LOOP, SPECIAL	3
ENGINEER'S FIELD OFFICE TYPE A	3
STEEL PLATE BEAM GUARDRAIL REMOVAL	4
BITUMINOUS SURFACE REMOVAL (VARIABLE DEPTH)	4
SEEDING, CLASS 1 (MODIFIED)	4
SEEDING, CLASS 6 (MODIFIED)	5
COMPLETION DATE	5
MOWING	5
GEOTECHNICAL REINFORCEMENT	5
BITUMINOUS CONCRETE SURFACE COURSE (BDE)	8
BITUMINOUS EQUIPMENT, SPREADING AND FINISHING MACHINE (BDE)	9
BUTT JOINTS (BDE)	9
CONCRETE ADMIXTURES (BDE)	10
CURING AND PROTECTION OF CONCRETE CONSTRUCTION (BDE)	14
DISADVANTAGED BUSINESS ENTERPRISE PARTICIPATION (BDE)	21
EPOXY COATING ON REINFORCEMENT (BDE)	28
FLAGGER VESTS (BDE)	28
FREEZE-THAW RATING (BDE)	28
FURNISHED EXCAVATION (BDE)	29
HAND VIBRATOR (BDE)	30
MULCHING SEEDED AREAS (BDE)	30
PARTIAL PAYMENTS (BDE)	31
PAVEMENT AND SHOULDER RESURFACING (BDE)	32
PAYMENTS TO SUBCONTRACTORS (BDE)	33
PERSONAL PROTECTIVE EQUIPMENT (BDE)	34
PLASTIC BLOCKOUTS FOR GUARDRAIL (BDE)	34
POLYUREA PAVEMENT MARKING (BDE)	34
PORTLAND CEMENT (BDE)	41
PORTLAND CEMENT CONCRETE (BDE)	41
PORTLAND CEMENT CONCRETE PATCHING (BDE)	42
PUBLIC CONVENIENCE AND SAFETY (BDE)	45
RAP FOR USE IN BITUMINOUS CONCRETE MIXTURES (BDE)	46

SEEDING AND SODDING (BDE)	49
SHOULDER RUMBLE STRIPS (BDE)	51
SHOULDER STABILIZATION AT GUARDRAIL (BDE)	52
SUPERPAVE BITUMINOUS CONCRETE MIXTURES (BDE)	53
TRAFFIC CONTROL DEFICIENCY DEDUCTION (BDE)	59
TRUCK BED RELEASE AGENT (BDE)	60
WEIGHT CONTROL DEFICIENCY DEDUCTION	60
WORK ZONE TRAFFIC CONTROL DEVICES (BDE)	61
SUBCONTRACTOR MOBILIZATION PAYMENTS (BDE)	63
MULTILANE PAVEMENT PATCHING (BDE)	63
STEEL COST ADJUSTMENT (BDE)	64

STATE OF ILLINOIS

SPECIAL PROVISIONS

The following Special Provisions supplement the "Standard Specifications for Road and Bridge Construction," adopted January 1, 2002, the latest edition of the "Manual on Uniform Traffic Control Devices for Streets and Highways," and the "Manual of Test Procedures for Materials" in effect on the date of invitation for bids, and the Supplemental Specifications and Recurring Special Provisions indicated on the Check Sheet included herein which apply to and govern the construction of FAP Route 738 (IL 251), Project ACF-0738(021), Section (4,5)RS, Winnebago County, Contract #64A18, and in case of conflict with any part or parts of said Specifications, the said Special Provisions shall take precedence and shall govern.

LOCATION OF PROJECT

IL 251 from IL 75 to IL 173.

DESCRIPTION OF PROJECT

Bituminous resurfacing of IL 251 for approximately 9 miles, from IL 75 in South Beloit to IL 173 in Machesney Park.

TRAFFIC CONTROL PLAN

Effective January 14, 1999

Traffic Control shall be according to the applicable sections of the Standard Specifications for Road and Bridge Construction, the applicable guidelines contained in the National Manual on Uniform Traffic Control Devices for Streets and Highways, Illinois Supplement to the National Manual on Uniform Traffic Control Devices, these special provisions, and any special details and Highway Standards contained herein and in the plans.

Special attention is called to Articles 107.09 and 107.14 of the Standard Specifications for Road and Bridge Construction and the following Highway Standards relating to traffic control.

Standards:

701101 701421 701411 701426 701701 702001

Details:

Traffic Control and Protection at Turn Bays – District Standard 94.2 Traffic Control at Ramps – District Standard 95.2

Arrowboards used shall be solar powered with engine generator back-up in case of power failure.

The "WORKERS" (W21-1a(O)-48) signs shall be replaced with symbol "Right or Left Lane Closed Ahead" (W4-2R or L(O)-48) signs.

A minimum of 3 drums spaced at 1.2 meters (4 feet) shall be placed at each return when the sideroad is open.

Direction Indicator Barricades shall exclusively be used in lane closure tapers. They shall be used only when traffic is being merged with an adjacent through lane or shifted onto a median crossover.

Where construction activities involve sidewalks on both sides of the street, the work shall be staged so that both sidewalks are not out of service at the same time.

<u>Uneven Pavement Signs</u>: "UNEVEN LANES" W8-11(O)48 signs shall be installed as directed by the Engineer.

The cost of furnishing, erecting, maintaining, covering and removing the signs shall be included in the cost of TRAFFIC CONTROL AND PROTECTION STANDARD 701421-01.

<u>Low Shoulder Signs</u>: "LOW SHOULDER" W8-9(O)48 signs shall be installed as directed by the Engineer.

The cost of furnishing, erecting, maintaining, covering and removing the signs shall be included in the cost of TRAFFIC CONTROL AND PROTECTION STANDARD 701421-01.

<u>Maintenance of Traffic</u>: The mainline shall be kept open to one-way traffic at all times during working hours and two-way traffic during non-working hours.

The Contractor shall be required to notify the Winnebago County Highway Department, the corresponding Township Commissioner, emergency response agencies (i.e.: fire, ambulance, police), school bus companies and the Department of Transportation (Bureau of Project Implementation) regarding any changes in traffic control.

The Contractor shall be required to notify the Winnebago County Highway Department and/or corresponding Township Commissioner for any sideroad closure or opening.

The pavement patch removal and replacement shall be completed using Traffic Control and Protection Standard 701421, 701701 and District Standard 94.2. The resurfacing and placing of shoulder aggregate shall be completed using Traffic Control and Protection Standard 701421, 701701 and District Standard 94.2. Traffic control at ramps shall be completed using Traffic Control and Protection Standard 701101, 701411 and District Standard 95.2. Pavement striping shall be completed using Traffic Control and Protection Standard 701426.

The Contractor shall have all lanes open on weekends, unless prior approval is obtained from the Resident Engineer.

BITUMINOUS CONCRETE SURFACE COURSE, CUT OFF DATE

Effective December 8, 1998

Placement of Bituminous Concrete Surface Course will not be permitted after October 15 unless approved, in writing, by the Resident Engineer.

COMPACTION OF POLYMERIZED BITUMINOUS CONCRETE

Effective January 16, 2002

This work shall consist of furnishing a pneumatic tired roller as specified in Article 406, in addition to all other rollers specified in the Standard Specifications. The spray system shall be in good working order. The tires shall be in good condition and be constructed heavy enough to withstand 90 to 110 psi inflation pressures on a continual basis. An approved water based release agent shall be utilized on the tires similar to, but not limited to, Tech Shield that effectively prevents mix adhesion. The dilution rate shall be as per manufacturer's recommendations. The mixture compaction temperature will be the maximum possible without experiencing surface damage to the mix caused by adhesion to the tires. The recommended range is from 200° to 260° Fahrenheit. This work shall be included in the cost of the polymerized bituminous concrete of the type and size specified.

DETECTOR LOOP, SPECIAL

This item shall consist of replacing detector loops, furnishing, installing, and testing in accordance with Section 886 of the "Standards Specifications for Road Bridge Construction."

This item shall include replacing any conduit stubs damaged during the surface grinding process.

For appropriate layout of Detector Loops the Illinois DOT Bureau of Operator, Scott Kullerstrand 815/284-5468, shall be contacted prior to reinstallation to mark the Detector Loop locations.

This work will be paid for at the Contract Unit Price per Foot for DETECTOR LOOP, SPECIAL, which price shall include furnishing, installing all required components, and testing inductance to assure satisfactory operation.

ENGINEER'S FIELD OFFICE TYPE A

Revise Article 670.02 (I) of the Standard Specifications to read:

(i) Provide a minimum of three (3) communications paths to each field office. The configuration would include (1) a land based, touch-tone telephone line with answering machine and fax capabilities (2) a wireless phone connection with a minimum of 500 anytime calling minutes per month and (3) a connection using a broadband service with Internet access, all to be used exclusively by the Engineer. All connection costs shall be contracted at the lowest costs available for the region of service. Any deviation from the desired configurations shall be subject to the approval of the District Construction Engineer.

Revise the last line of the first paragraph of Article 670.07 of the Standard Specifications to read:

This price shall include all utility costs and shall reflect the salvage value of the building or buildings, equipment, and furniture which becomes the property of the Contractor after release by the Engineer, except the Department will pay that portion of each monthly long distance telephone bill in excess of \$50.00 for the land based telephone line.

STEEL PLATE BEAM GUARDRAIL REMOVAL

Effective August 20, 1990

Revised August 26, 1997

This work shall be done in accordance with Section 632 of the Standard Specifications except that all removed guardrail will become the property of the Contractor.

This work will be paid for at the contract unit price per foot for STEEL PLATE BEAM GUARDRAIL REMOVAL, measured from center-to-center of end post.

BITUMINOUS SURFACE REMOVAL (VARIABLE DEPTH)

Effective February 10, 1995

This work shall consist of removing, by roto milling, with a machine and automatic grade control, according to Article 440.03 of the Standard Specifications, the necessary existing bituminous material from the existing surface at locations indicated in the plans. The purpose of grinding is to remove the rutting in the existing bituminous surface. The Contractor shall mill 12 mm (½ inch) at the centerline, except when the milling at the outer edge of the surface exceeds 38 mm (1½ inches); then the Contractor shall reduce the cut at the centerline to provide a maximum cut at the outer edge of the pavement of 38 mm (1½ inches). If the outer edge cut still exceeds 38 mm (1½ inches), the 1.5% (3/16 inch per foot crown) slope may be reduced 1% to (1/8 of an inch per foot) so as to maintain a maximum cut at the outer edge of 38 mm (1½ inches). Care shall be exercised in the removal not to gouge or damage the underlying concrete pavement. The grindings shall be used to build up the existing shoulders, as shown on the typical sections and/or as directed by the Engineer. The shoulders shall be compacted as directed by the Engineer. Any large chunks that are not suitable for use in the shoulders or excess grinding shall be disposed of by the Contractor. No grading will be allowed on the foreslopes.

This work will be paid for at the contract unit price per Square Yard for BITUMINOUS SURFACE REMOVAL (VARIABLE DEPTH).

SEEDING, CLASS 1 (MODIFIED)

Effective January 5, 2000

This work shall be done according to Section 250 of the Standard Specifications and the following seeding mixture.

Tollowing cooding mixtures			
TYPE	SEEDS	KG/Hectare (lbs./Acre)	
Lawn Mixture Modified	Kentucky Bluegrass	100 (90)	
	Perennial Ryegrass	55 (50)	
	Creeping Red Fescue	35 (30)	

This work will be paid for at the contract unit price per Acre for FURNISHED EXCAVATION.

SEEDING, CLASS 6 (MODIFIED)

Effective January 5, 2000

This work shall be done according to Section 250 of the Standard Specifications and the following seeding mixture.

TYPE	SEEDS	KG/Hectare ((lbs./Acre)
Conservation Mixture Modified	Smooth Brome Grass	70 (60)
	Vernal Alfalfa 2	25 (20)
	Perennial Ryegrass	45 (40)
	Oats, Spring	55 (48)

This work will be paid for at the contract unit price per Acre for FURNISHED EXCAVATION.

COMPLETION DATE

Effective February 2, 2001

The Contractor shall perform his work in such a manner that the project is open to two-way traffic, on or prior to October 28, 2005. The project shall have all pay items completed before it is open to traffic. If the Contractor fails to complete the project sufficiently such that the road cannot be used for two-way traffic by the above completion date, the Contractor shall be charged liquidated damages by the Department of TWO THOUSAND DOLLARS (\$2,000) a day for each day the project is not opened beyond the opening date. If in the event additional traffic control and protection is required to open the road or after the road is open to traffic, it shall be at the Contractor's expense.

MOWING

This work consists of mowing all Seeding Class 1 (Modified) and Class 6 (Modified) at the completion of the project or before winter shut down. The vegetation must be at least 6" long before mowing. The vegetation shall be mowed to obtain a height of not more than 75mm (3 inches). All debris must be cleared from the right-of-way immediately after the mowing.

This work shall be included in the cost of FURNISHED EXCAVATION.

GEOTECHNICAL REINFORCEMENT

Revised September 1, 2004

Biaxial Geogrid Flat Installation

This work consists of furnishing and installing an integrally-formed polypropylene geotechnical grid reinforcement material. The grid shall have an aperture, rib and junction cross section sufficient to permit significant mechanical interlock with the material being reinforced. There shall be a high continuity of tensile strength through all ribs and junctions of the grid material to reinforce the embankment or subgrade as shown on the plans and specifications.

<u>Materials:</u> Each layer of geogrid shall conform to the property requirements listed below. Multilayer geogrid and multiple layers of lesser strength geogrids will not be accepted.

Reinforcement and Interlock

Pro	perty	Test Method	<u>Value</u>
<u>Ter</u>	sile Modulus:		
•	True Tensile Modulus	ASTMD 6637	17,000 lb./ft. (Min.)
•	True Tensile Strength @ 2% Strain		280 lb./ft. (Min.)
•	True Tensile Strength @5% Strain		580 lb./ft. (Min.)
<u>Ape</u>	ertures:		
•	Aperture Stability	USACE*	2.7 in. – lb./deg. (min.)

* Resistance to in-plane rotational movement measured by applying a 20 kg-cm moment to the central junction of a 9 inch x 9 inch specimen restrained at its perimeter (U.S. Army Corps of Engineers Methodology for measurement of Torsional Rigidity).

70% (Nom.)

COE Method Modified**

** Percent open area measured without magnification by Corps of Engineers method as specified in CW 02215 Civil Works Construction Guide, November, 1977.

Structural Integrity:

Open Area

•	Flexural Stiffness	ASTM D-5732-95 ***	0.2 inlb. (Min.)
•	Junction Efficiency	GRI GG2-87****	90% (Min.)

- *** Resistance to bending force measured via ASTM D-5732-95, using specimens of width two ribs wide, with transverse ribs cut flush with exterior edges of longitudinal ribs (as a "ladder), and of length sufficiently long to enable measurement of the overhang dimension. The overall Flexural Stiffness is calculated as the square root of the product of machine-and cross-machine-direction Flexural Stiffness values.
- Load transfer capability measured via GRI-GG2-87. Expressed as a percentage of ultimate tensile strength.

Material

Polypropylene	ASTM D 1401 Group I/Class 1/Grade 2	98% (Min.)
Carbon Black	ASTM 4218	0.5% (Min.)

The supplier should provide a certification that their product meets the above requirements.

The geotechnical reinforcement shall be placed as described herein or as shown on the cross sections.

Geogrid shall be delivered to the jobsite in such a manner as to facilitate handling and incorporation into the work without damage. Material shall be stored in such a manner as to prevent exposure to direct sunlight and damage by other construction activities.

Prior to the installation of the geogrid, the application surface shall be cleared of debris, sharp objects and trees. Tree stumps shall be cut to the level of the ground surface. If the stumps cannot be cut to the ground level, they shall be completely removed. In the case of subgrades, all wheel tracks or ruts in excess of 75 mm (3 inches) in depth shall be graded smooth or otherwise filled with soil to provide a reasonably smooth surface.

The geotechnical reinforcement shall be placed with the "roll length" parallel to the pavement. Fabric of insufficient width or length to fully cover the specified area shall be lapped a minimum of 600 mm (24 inches).

Installation:

The granular blanket shall be constructed to the width and depth required on the plans. Unless otherwise specified, the material shall be back-dumped on the Geogrid in a sequence of operations beginning at the outer edges of the treatment area with subsequent placement towards the middle.

Placement of material on the Geogrid shall be accomplished by spreading dumped material off of previously placed material with a bulldozer blade or endloader, in such a manner as to prevent tearing or shoving of the Geogrid. Dumping of material directly on the Geogrid will only be permitted to establish an initial working platform. No construction equipment shall be allowed on the Geogrid prior to placement of the granular blanket.

Unless otherwise specified in the plans or Special Provisions, the granular material, shall be placed to the full required thickness and compacted to the satisfaction of the Engineer.

Geogrid which is damaged during installation or subsequent placement of granular material, due to failure of the Contractor to comply with these provisions, shall be repaired or replaced at his expense, including costs of removal and replacement of the granular material.

Torn Geogrid may be patched in-place by cutting and placing a piece of the same Geogrid over the tear. The dimensions of the patch shall be at least 600 mm (2 feet) larger than the largest dimension of the tear and it shall be weighted or otherwise secured to prevent the granular material from causing lap separation.

Method of Measurement:

Geotechnical Reinforcement will be measured in square meters (square yards) for the surface area placed. The excavation, replacement and compaction of the granular layer shall be paid for separately. Each layer of geogrid will be paid for separately.

Basis of Payment:

This work will be measured in place and the area computed in square yards. The work will be paid for at the contract unit price per Square Meter (Square Yard) for GEOTECHNICAL REINFORCEMENT.

BITUMINOUS CONCRETE SURFACE COURSE (BDE)

Effective: April 1, 2001 Revised: April 1, 2003

Replace the fourth paragraph of Article 406.23(b) of the Standard Specifications with the following:

"Mixture for cracks, joints, flangeways, leveling binder (machine method), leveling binder (hand method) and binder course in excess of 103 percent of the quantity specified by the Engineer will not be measured for payment.

Surface course mixture in excess of 103 percent of adjusted plan quantity will not be measured for payment. The adjusted plan quantity for surface course mixtures will be calculated as follows:

Adjusted Plan Quantity = $C \times Q$ quantity shown on the plans or as specified by the Engineer.

$$\text{where C =} \qquad \text{metric:} \quad C = \frac{G_{\rm mb} \times 24.99}{U} \qquad \qquad \text{English:} \quad C = \frac{G_{\rm mb} \times 46.8}{U}$$

and where:

 G_{mb} = average bulk specific gravity from approved mix design.

U = Unit weight of surface course shown on the plans in kg/sq m/25 mm (lb/sq yd/in.), used to estimate plan quantity.

24.99 = metric constant. 46.8 = English constant.

If project circumstances warrant a new surface course mix design, the above equations shall be used to calculate the adjusted plan quantity for each mix design using its respective average bulk specific gravity."

80050

BITUMINOUS EQUIPMENT, SPREADING AND FINISHING MACHINE (BDE)

Effective: January 1, 2005

Revise the fourth paragraph of Article 1102.03 of the Standard Specifications to read:

"The paver shall be equipped with a receiving hopper having sufficient capacity for a uniform spreading operation. The hopper shall be equipped with a districution system to uniformly place a non-segregated mixture in front of the screed. The distribution system shall have chain curtains, deflector plates, and/or other devices designed and built by the paver manufacturer to prevent segregation during distribution of the mixture from the hopper to the paver screed. The Contractor shall submit a written certification that the devices recommended by; the paver manufacturer to prevent segregation have been installed and are operational. Prior to paving, the Contractor, in the presence of the Engineer, shall visually inspect paver parts specifically identified by the manufacturer for excessive wear and the need for replacement. The Contractor shall supply a completed check list to the Engineer noting the condition of the parts. Worn parts shall be replaced. The Engineer may require an additional inspection prior to the placement of a surface course or at other times throughout the work."

80142

BUTT JOINTS (BDE)

Effective: April 1, 2004 Revised: April 1, 2005

Revise Article 406.18 of the Standard Specifications to read:

"406.18 Butt Joints. Butt joints shall be constructed according to the details shown on the plans. The surface removal shall be performed according to Section 440. Construction of butt joints shall not begin prior to beginning general operations on the project.

When butt joints are to be constructed under traffic, temporary ramps shall be constructed and maintained at both the upstream and downstream ends of the surface removal areas immediately upon completion of the surface removal operation. The temporary ramps shall be constructed by the following methods.

- (a) Temporary Bituminous Ramps. Temporary bituminous ramps shall have a minimum taper rate of 1:40 (V:H). The bituminous material used shall meet the approval of the Engineer. Cold-milled bituminous tailings will not be acceptable.
- (b) Temporary Rubber Ramps. Temporary rubber ramps shall only be used on roadways with permanent posted speeds of 55 mph or less. The ramps shall have a minimum taper rate of 1:30 (V:H). The leading edge of the rubber ramp shall have a maximum thickness of 6 mm (1/4 in.) and the trailing edge shall match the height of the adjacent pavement ± 6 mm (1/4 in.).

The rubber material shall conform to the following.

Property	Test Method	Requirement
Durometer Hardness, Shore A	ASTM D 2240	80 ±10
Tensile Strength	ASTM D 412	5500 kPa (800 psi) min.
Elongation, percent	ASTM D 412	100 min.
Specific Gravity	ASTM D 297	1.1-1.3
Brittleness	ASTM D 746	-40 °C (-40 °F)

The rubber ramps shall be installed according to the manufacturer's specifications and fastened with the anchors provided. Rubber ramps that fail to stay in place or create a traffic hazard shall be replaced immediately with temporary bituminous ramps at the Contractor's expense.

The temporary ramps shall be removed just prior to placing the proposed surface course. If work is suspended for the winter season prior to completion of surface course construction, precut but joints shall be filled to the elevation of the existing pavement surface with compacted bituminous concrete surface course or binder course."

CONCRETE ADMIXTURES (BDE)

Effective: January 1, 2003 Revised: July 1, 2004

Revise Article 1020.05(b) of the Standard Specifications to read:

"(b) Admixtures. Except as specified, the use of admixtures to increase the workability or to accelerate the hardening of the concrete will be permitted only when approved in writing by the Engineer. The Department will maintain an Approved List of Concrete Admixtures. When the Department permits the use of a calcium chloride accelerator, it shall be according to Article 442.02, Note 5.

When the atmosphere or concrete temperature is 18 °C (65 °F) or higher, a retarding admixture meeting the requirements of Article 1021.03 shall be used in the Class BD Concrete and portland cement concrete bridge deck overlays. The amount of retarding admixture to be used will be determined by the Engineer. The proportions of the ingredients of the concrete shall be the same as without the retarding admixture except that the amount of mixing water shall be reduced, as may be necessary, in order to maintain the consistency of the concrete as required. In addition, a high range water-reducing admixture shall be used in Class BD Concrete. The amount of high range water-reducing admixture will be determined by the Engineer. At the option of the Contractor, a water-reducing admixture may be used. Type I cement shall be used.

For Class PC and PS Concrete, a retarding admixture may be added to the concrete mixture when the concrete temperature is 18 °C (65 °F) or higher. Other admixtures may be used when approved by the Engineer, or if specified by the contract. If an accelerating admixture is permitted by the Engineer, it shall be the non-chloride type.

At the Contractor's option, admixtures in addition to an air-entraining admixture may be used for Class PP-1 concrete. The accelerator shall be the non-chloride type. If a water-reducing or retarding admixture is used, the cement factor may be reduced a maximum 18 kg/cu m (0.30 hundredweight/cu yd). If a high range water-reducing admixture is used, the cement factor may be reduced a maximum 36 kg/cu m (0.60 hundredweight/cu yd). Cement factor reductions shall not be cumulative when using multiple admixtures. An accelerator shall always be added prior to a high range water-reducing admixture, if both are used.

If Class C fly ash or ground granulated blast-furnace slag is used in Class PP-1 concrete, a water-reducing or high range water-reducing admixture shall be used. However, the cement factor shall not be reduced if a water-reducing, retarding, or high range water-reducing admixture is used. In addition, an accelerator shall not be used.

For Class PP-2 or PP-3 concrete, a non-chloride accelerator followed by a high range water-reducing admixture shall be used, in addition to the air-entraining admixture. For Class PP-3 concrete, the non-chloride accelerator shall be calcium nitrite.

For Class PP-2 or PP-3 concrete, the Contractor has the option to use a water-reducing admixture. A retarding admixture shall not be used unless approved by the Engineer. A water-reducing, retarding, or high range water-reducing admixture shall not be used to reduce the cement factor.

When the air temperature is less than 13 °C (55 °F) for Class PP-1 or PP-2 concrete, the non-chloride accelerator shall be calcium nitrite.

For Class PP-4 concrete, a high range water-reducing admixture shall be used in addition to the air-entraining admixture. The Contractor has the option to use a water-reducing admixture. An accelerator shall not be used. For stationary or truck mixed concrete, a retarding admixture shall be used to allow for haul time. The Contractor has the option to use a mobile portland cement concrete plant according to Article 1103.04, but a retarding admixture shall not be used unless approved by the Engineer. A water-reducing, retarding, or high range water-reducing admixture shall not be used to reduce the cement factor.

If the Department specifies a calcium chloride accelerator for Class PP-1 concrete, the maximum chloride dosage shall be 1.0 L (1.0 quart) of solution per 45 kg (100 lb) of cement. The dosage may be increased to a maximum 2.0 L (2.0 quarts) per 45 kg (100 lb) of cement if approved by the Engineer. If the Department specifies a calcium chloride accelerator for Class PP-2 concrete, the maximum chloride dosage shall be 1.3 L (1.3 quarts) of solution per 45 kg (100 lb) of cement. The dosage may be increased to a maximum 2.6 L (2.6 quarts) per 45 kg (100 lb) of cement if approved by the Engineer.

For Class PV, MS, SI, RR, SC and SH concrete, at the option of the Contractor, or when specified by the Engineer, a water-reducing admixture or a retarding admixture may be used. The amount of water-reducing admixture or retarding admixture permitted will be determined by the Engineer. The air-entraining admixture and other admixtures shall be added to the concrete separately, and shall be permitted to intermingle only after they have separately entered the concrete batch. The sequence, method and equipment for adding the admixtures shall be approved by the Engineer. The water-reducing admixture shall not delay the initial set of the concrete by more than one hour. Type I cement shall be used.

When a water-reducing admixture is added, a cement factor reduction of up to 18 kg/cu m (0.30 hundredweight/cu yd), from the concrete designed for a specific slump without the admixture, will be permitted for Class PV, MS, SI, RR, SC and SH concrete. When an approved high range water-reducing admixture is used, a cement factor reduction of up to 36 kg/cu m (0.60 hundredweight/cu yd), from a specific water cement/ratio without the admixture, will be permitted based on a 14 percent minimum water reduction. This is applicable to Class PV, MS, SI, RR, SC and SH concrete. A cement factor below 320 kg/cu m (5.35 hundredweight/cu yd) will not be permitted for Class PV, MS, SI, RR, SC and SH concrete. A cement factor reduction will not be allowed for concrete placed underwater. Cement factor reductions shall not be cumulative when using multiple admixtures.

For use of admixtures to control concrete temperature, refer to Articles 1020.14(a) and 1020.14(b).

The maximum slumps given in Table 1 may be increased to 175 mm (7 in.) when a high range water-reducing admixture is used for all classes of concrete except Class PV and PP."

Revise Section 1021 of the Standard Specifications to read:

"SECTION 1021. CONCRETE ADMIXTURES"

1021.01 General. Admixtures shall be furnished in liquid form ready for use. The admixtures may be delivered in the manufacturer's original containers, bulk tank trucks or such containers or tanks as are acceptable to the Engineer. Delivery shall be accompanied by a ticket which clearly identifies the manufacturer and trade name of the material. Containers shall be readily identifiable to the satisfaction of the Engineer as to manufacturer and trade name of the material they contain.

Prior to inclusion of a product on the Department's Approved List of Concrete Admixtures, the manufacturer shall submit a report prepared by an independent laboratory accredited by the AASHTO Accreditation Program. The report shall show the results of physical tests conducted no more than five years prior to the time of submittal, according to applicable specifications.

Tests shall be conducted using materials and methods specified on a "test" concrete and a "reference" concrete, together with a certification that no changes have been made in the formulation of the material since the performance of the tests. Per the manufacturer's option, the cement content for all required tests shall either be according to applicable specifications or 335 kg/cu m (5.65 cwt/cu yd). Compressive strength test results for six months and one year will not be required.

In addition to the report, the manufacturer shall submit AASHTO T 197 water content and set time test results on the standard cement used by the Department. The test and reference concrete mixture shall contain a cement content of 335 kg/cu m (5.65 cwt/cu yd). The manufacturer may select their lab or an independent lab to perform this testing. The laboratory is not required to be accredited by the AASHTO Accreditation Program.

Prior to the approval of an admixture, the Engineer may conduct all or part of the applicable tests on a sample that is representative of the material to be furnished. The test and reference concrete mixtures tested by the Engineer will contain a cement content of 335 kg/cu m (5.65 cwt/cu yd). For freeze-thaw testing, the Department will perform the test according to Illinois Modified AASHTO T 161, Procedure B.

The manufacturer shall include in the submittal the following information according to ASTM C 494; the average and manufacturing range of specific gravity, the average and manufacturing range of solids in the solution, and the average and manufacturing range of pH. The submittal shall also include an infrared spectrophotometer trace no more than five years old.

When test results are more than seven years old, the manufacturer shall re-submit the infrared spectrophotometer trace and the report prepared by an independent laboratory accredited by the AASHTO Accreditation Program.

All admixtures, except chloride-based accelerators, shall contain no more than 0.3 percent chloride by mass (weight).

1021.02 Air-Entraining Admixtures. Air-entraining admixtures shall conform to the requirements of AASHTO M 154.

If the manufacturer certifies that the air-entraining admixture is an aqueous solution of Vinsol resin that has been neutralized with sodium hydroxide (caustic soda), testing for compliance with the requirements may be waived by the Engineer. In the certification, the manufacturer shall show complete information with respect to the formulation of the solution, including the number of parts of Vinsol resin to each part of sodium hydroxide. Before the approval of its use is granted, the Engineer will test the solution for its air-entraining quality in comparison with a solution prepared and kept for that purpose.

1021.03 Retarding and Water-Reducing Admixtures. The admixture shall comply with the following requirements:

- (a) The retarding admixture shall comply with the requirements of AASHTO M 194, Type B (retarding) or Type D (water-reducing and retarding).
- (b) The water-reducing admixture shall comply with the requirements of AASHTO M 194, Type A.
- (c) The high range water-reducing admixture shall comply with the requirements of AASHTO M 194, Type F (high range water-reducing) or Type G (high range waterreducing and retarding).

When a Type F or Type G high range water-reducing admixture is used, water-cement ratios shall be a minimum of 0.32.

Type F or Type G admixtures may be used, subject to the following restrictions:

For Class MS, SI, RR, SC and SH concrete, the water-cement ratio shall be a maximum of 0.44.

The Type F or Type G admixture shall be added at the jobsite unless otherwise directed by the Engineer. The initial slump shall be a minimum of 40 mm (1 1/2 in.) prior to addition of the Type F or Type G admixture, except as approved by the Engineer.

When a Type F or Type G admixture is used, retempering with water or with a Type G admixture will not be allowed. An additional dosage of a Type F admixture, not to exceed 40 percent of the original dosage, may be used to retemper concrete once, provided set time is not unduly affected. A second retempering with a Type F admixture may be used for all classes of concrete except Class PP and SC, provided that the dosage does not exceed the dosage used for the first retempering, and provided that the set time is not unduly affected. No further retempering will be allowed.

Air tests shall be performed after the addition of the Type F or Type G admixture.

1021.04 Set Accelerating Admixtures. The admixture shall comply with the requirements of AASHTO M 194, Type C (accelerating) or Type E (water reducing and accelerating)"

80094

CURING AND PROTECTION OF CONCRETE CONSTRUCTION (BDE)

Effective: January 1, 2004

Revise the second and third sentences of the eleventh paragraph of Article 503.06 of the Standard Specifications to read:

"Forms on substructure units shall remain in place at least 24 hours. The method of form removal shall not result in damage to the concrete."

Delete the twentieth paragraph of Article 503.22 of the Standard Specifications.

Revise the "Unit Price Adjustments" table of Article 503.22 of the Standard Specifications to read:

"UNIT PRICE ADJUSTMENTS	
	Percent
Type of Construction	Adjustment
	in Unit Price
For concrete in substructures, culverts (having a waterway	
opening of more than 1 sq m (10 sq ft)), pump houses, and	
retaining walls (except concrete pilings, footings and	
foundation seals):	
When protected by:	
Protection Method II	115%
Protection Method I	110%
For concrete in superstructures:	
When protected by:	
Protection Method II	123%
Protection Method I	115%
For concrete in footings:	
When protected by:	
Protection Method I, II or III	107%
For concrete in slope walls:	
When protected by:	
Protection Method I	107%"

Delete the fourth paragraph of Article 504.05(a) of the Standard Specifications.

Revise the second and third sentences of the fifth paragraph of Article 504.05(a) of the Standard Specifications to read:

"All test specimens shall be cured with the units according to Article 1020.13."

Revise the first paragraph of Article 504.06(c)(6) of the Standard Specifications to read:

"Curing and Low Air Temperature Protection. The curing and protection for precast, prestressed concrete members shall be according to Article 1020.13 and this Article."

Revise the first sentence of the second paragraph of Article 504.06(c)(6) of the Standard Specifications to read:

"For curing, air vents shall be in place, and shall be so arranged that no water can enter the void tubes during the curing of the members."

Revise the first sentence of the third paragraph of Article 504.06(c)(6) of the Standard Specifications to read:

"As soon as each member is finished, the concrete shall be covered with curing material according to Article 1020.13."

Revise the eighth paragraph of Article 504.06(c)(6) of the Standard Specifications to read:

"The prestressing force shall not be transferred to any member before the concrete has attained the compressive strength of 28,000 kPa (4000 psi) or other higher compressive release strength specified on the plans, as determined from tests of 150 mm (6 in.) by 300 mm (12 in.) cylinders cured with the member according to Article 1020.13. Members shall not be shipped until 28-day strengths have been attained and members have a yard age of at least 4 days."

Delete the third paragraph of Article 512.03(a) of the Standard Specifications.

Delete the last sentence of the second paragraph of Article 512.04(d) of the Standard Specifications.

Revise the "Index Table of Curing and Protection of Concrete Construction" table of Article 1020.13 of the Standard Specifications to read:

"INDEX TABLE OF CURING AND PROTECTION OF CONCRETE CONSTRUCTION			
TYPE OF CONSTRUCTION	CURING METHODS	CURING PERIOD DAYS	LOW AIR TEMPERATURE PROTECTION METHODS
Cast-in-Place Concrete: 11/			
Pavement Shoulder	1020.13(a)(1)(2)(3)(4)(5) ^{3/5/}	3	1020.13(c)
Base Course Base Course Widening	1020.13(a)(1)(2)(3)(4)(5) ^{1/2/}	3	1020.13(c)
Driveway Median Curb Gutter Curb and Gutter Sidewalk Slope Wall	1020.13(a)(1)(2)(3)(4)(5) ^{4/5/}	3	1020.13(c) ^{16/}
Paved Ditch Catch Basin Manhole Inlet Valve Vault	1020.13(a)(1)(2)(3)(4)(5) ^{4/}	3	1020.13(c)
Pavement Patching	1020.13(a)(1)(2)(3)(4)(5) ^{2/}	3 ^{12/}	1020.13(c)
Pavement Replacement	1020.13(a)(1)(2)(3)(4)(5) ^{1/2/}	3	442.06(h) and 1020.13(c)
Railroad Crossing	1020.13(a)(3)(5)	1	1020.13(c)
Piles	1020.13(a)(3)(5)	7	1020.13(e)(1)(2)(3)
Footings Foundation Seals	1020.13(a)(1)(2)(3)(4)(5) ^{4/6/}	7	1020.13(e)(1)(2)(3)
Substructure	1020.13(a)(1)(2)(3)(4)(5) ^{1/7/}	7	1020.13(e)(1)(2)(3)
Superstructure (except deck)	1020.13(a)(1)(2)(3)(5) ^{8/}	7	1020.13(e)(1)(2)
Deck	1020.13(a)(5)	7	1020.13(e)(1)(2) ^{17/}
Retaining Walls	1020.13(a)(1)(2)(3)(4)(5) ^{1/7/}	7	1020.13(e)(1)(2)
Pump Houses	1020.13(a)(1)(2)(3)(4)(5) ^{1/}	7	1020.13(e)(1)(2)
Culverts	1020.13(a)(1)(2)(3)(4)(5) ^{4/6/}	7	1020.13(e)(1)(2) ^{18/}
Other Incidental Concrete	1020.13(a)(1)(2)(3)(5)	3	1020.13(c)
Precast Concrete: 11/			
Bridge Beams Piles Bridge Slabs Nelson Type Structural Member	1020.13(a)(3)(5) 9/10/	•	504.06(c)(6), 1020.13(e)(2) ^{19/}
All Other Precast Items	1020.13(a)(3)(4)(5) ^{2/9/10/}	As required. 14/	504.06(c)(6), 1020.13(e)(2) ^{19/}
Precast, Prestressed Concrete: 11/	\	1	
All Items	1020.13(a)(3)(5) ^{9/10/}		d504.06(c)(6), 1020.13(e)(2) ^{19/} s

Notes-General:

- 1/ Type I, membrane curing only
- 2/ Type II, membrane curing only
- 3/ Type III, membrane curing only
- 4/ Type I, II and III membrane curing
- 5/ Membrane curing will not be permitted between November 1 and April 15.
- 6/ The use of water to inundate footings, foundation seals or the bottom slab of culverts is permissible when approved by the Engineer, provided the water temperature can be maintained at 7 °C (45 °F) or higher.
- 7/ Asphalt Emulsion for Waterproofing may be used in lieu of other curing methods when specified and permitted according to Article 503.18.
- 8/ On non-traffic surfaces which receive protective coat according to Article 503.19, a linseed oil emulsion curing compound may be used as a substitute for protective coat and other curing methods. The linseed emulsion curing compound will be permitted between April 16 and October 31 of the same year, provided it is applied with a mechanical sprayer according to Article 1101.09 (b), and meets the material requirements of Article 1022.07.
- 9/ Steam curing (heat and moisture) is acceptable and shall be accomplished by the method specified in Article 504.06(c)(6).
- 10/ A moist room according to AASHTO M 201 is acceptable for curing.
- 11/ If curing is required and interrupted because of form removal for cast-in-place concrete items, precast concrete products, or precast prestressed concrete products, the curing shall be resumed within two hours from the start of the form removal.
- 12/ Curing maintained only until opening strength is attained, with a maximum curing period of three days.
- 13/ The curing period shall end when the concrete has attained the mix design strength. The producer has the option to discontinue curing when the concrete has attained 80 percent of the mix design strength or after seven days. All strength test specimens shall remain with the units and shall be subjected to the same curing method and environmental condition as the units, until the time of testing.
- 14/ The producer shall determine the curing period or may elect to not cure the product. All strength test specimens shall remain with the units and shall be subjected to the same curing method and environmental condition as the units, until the time of testing.
- 15/ The producer has the option to continue curing after strand release.
- 16/ When structural steel or structural concrete is in place above slope wall, Article 1020.13(c) shall not apply. The protection method shall be according to Article 1020.13(e)(1).
- 17/ When Article 1020.13(e)(2) is used to protect the deck, the housing may enclose only the bottom and sides. The top surface shall be protected according to Article 1020.13(e)(1).
- 18/ For culverts having a waterway opening of 1 sq m (10 sq ft) or less, the culverts may be protected according to Article 1020.13(e)(3).
- 19/ The seven day protection period in the first paragraph of Article 1020.13(e)(2) shall not apply. The protection period shall end when curing is finished. For the third paragraph of Article 1020.13(e)(2), the decrease in temperature shall be according to Article 504.06(c)(6)."

Add the following to Article 1020.13(a) of the Standard Specifications:

"(5) Wetted Cotton Mat Method. After the surface of concrete has been textured or finished, it shall be covered immediately with dry cotton mats. The cotton mats shall be placed in a manner which will not mar the concrete surface. A texture resulting from the cotton mat material is acceptable. The cotton mats shall then be wetted immediately and thoroughly soaked with a gentle spray of water. For bridge decks, a foot bridge shall be used to place and wet the cotton mats.

The cotton mats shall be maintained in a wetted condition until the concrete has hardened sufficiently to place soaker hoses without marring the concrete surface. The soaker hoses shall be placed on top of the cotton mats at a maximum 1.2 m (4 ft) spacing. The cotton mats shall be kept wet with a continuous supply of water for the remainder of the curing period. Other continuous wetting systems may be used if approved by the Engineer.

After placement of the soaker hoses, the cotton mats shall be covered with white polyethylene sheeting or burlap-polyethylene blankets.

For construction items other than bridge decks, soaker hoses or a continuous wetting system will not be required if the alternative method keeps the cotton mats wet. Periodic wetting of the cotton mats is acceptable.

For areas inaccessible to the cotton mats on bridge decks, curing shall be according to Article 1020.13(a)(3)."

Revise the first paragraph of Article 1020.13(c) of the Standard Specifications to read:

"Protection of Portland Cement Concrete, Other Than Structures, From Low Air Temperatures. When the official National Weather Service forecast for the construction area predicts a low of 0 °C (32 °F), or lower, or if the actual temperature drops to 0 °C (32 °F), or lower, concrete less than 72 hours old shall be provided at least the following protection:"

Delete Article 1020.13(d) and Articles 1020.13(d)(1),(2),(3),(4) of the Standard Specifications.

Revise the first five paragraphs of Article 1020.13(e) of the Standard Specifications to read:

"Protection of Portland Cement Concrete Structures From Low Air Temperatures. When the official National Weather Service Forecast for the construction area predicts a low below 7 °C (45 °F), or if the actual temperature drops below 7 °C (45 °F), concrete less than 72 hours old shall be provided protection. Concrete shall also be provided protection when placed during the winter period of December 1 through March 15. Concrete shall not be placed until the materials, facilities and equipment for protection are approved by the Engineer.

When directed by the Engineer, the Contractor may be required to place concrete during the winter period. If winter construction is specified, the Contractor shall proceed with the construction, including concrete, excavation, pile driving, steel erection and all appurtenant work required for the complete construction of the item, except at times when weather conditions make such operations impracticable.

Regardless of the precautions taken, the Contractor shall be responsible for protection of the concrete placed and any concrete damaged by cold temperatures shall be removed and replaced by the Contractor at his/her own expense."

Add the following at the end of the third paragraph of Article 1020.13(e)(1) of the Standard Specifications:

"The Contractor shall provide means for checking the temperature of the surface of the concrete during the protection period."

Revise the second sentence of the first paragraph of Article 1020.13(e)(2) of the Standard Specifications to read:

"The Contractor shall provide means for checking the temperature of the surface of the concrete or air temperature within the housing during the protection period."

Delete the last sentence of the first paragraph of Article 1020.13(e)(3) of the Standard Specifications.

Add the following Article to Section 1022 of the Standard Specifications:

"1022.06 Cotton Mats. Cotton mats shall consist of a cotton fill material, minimum 400 g/sq m (11.8 oz/sq yd), covered with unsized cloth or burlap, minimum 200 g/sq m (5.9 oz/sq yd), and be tufted or stitched to maintain stability.

Cotton mats shall be in a condition satisfactory to the Engineer. Any tears or holes in the mats shall be repaired.

Add the following Article to Section 1022 of the Standard Specifications:

"1022.07 Linseed Oil Emulsion Curing Compound. Linseed oil emulsion curing compound shall be composed of a blend of boiled linseed oil and high viscosity, heavy bodied linseed oil emulsified in a water solution. The curing compound shall meet the requirements of a Type I, II, or III according to Article 1022.01, except the drying time requirement will be waived. The oil phase shall be 50 ± 4 percent by volume. The oil phase shall consist of 80 percent by mass (weight) boiled linseed oil and 20 percent by mass (weight) Z-8 viscosity linseed oil. The water phase shall be 50 ± 4 percent by volume."

Revise Article 1020.14 of the Standard Specifications to read:

- "1020.14 Temperature Control for Placement. Temperature control for concrete placement shall conform to the following requirements:
 - (a) Temperature Control other than Structures. The temperature of concrete immediately before placing, shall be not less than 10 °C (50 °F) nor more than 32 °C (90 °F). Aggregates and/or water shall be heated or cooled as necessary to produce concrete within these temperature limits.

When the temperature of the plastic concrete reaches 30 °C (85 °F), an approved retarding admixture shall be used or the approved water reducing admixture in use shall have its dosage increased by 50 percent over the dosage recommended on the Department's Approved List of Concrete Admixtures for the temperature experienced. The amount of retarding admixture to be used will be determined by the Engineer. This requirement may be waived by the Engineer when fly ash compensated mixtures are used.

Plastic concrete temperatures up to 35 °C (96 °F), as placed, may be permitted provided job site conditions permit placement and finishing without excessive use of water on and/or overworking of the surface. The occurrence within 24 hours of unusual surface distress shall be cause to revert to a maximum 32 °C (90 °F) plastic concrete temperature.

Concrete shall not be placed when the air temperature is below 5 °C (40 °F) and falling or below 2 °C (35 °F), without permission of the Engineer. When placing of concrete is authorized during cold weather, the Engineer may require the water and/or the aggregates to be heated to not less than 20 °C (70 °F) nor more than 65 °C (150 °F). The aggregates may be heated by either steam or dry heat prior to being placed in the mixer. The apparatus used shall heat the mass uniformly and shall be so arranged as to preclude the possible occurrence of overheated areas which might damage the materials. No frozen aggregates shall be used in the concrete.

For pavement patching, refer to Article 442.06(e) for additional information on temperature control for placement.

(b) Temperature Control for Structures. The temperature of concrete as placed in the forms shall be not less than 10 °C (50 °F) nor more than 32 °C (90 °F). Aggregates and/or water shall be heated or cooled as necessary to produce concrete within these temperature limits. When insulated forms are used, the temperature of the concrete mixture shall not exceed 25 °C (80 °F). If the Engineer determines that heat of hydration might cause excessive temperatures in the concrete, the concrete shall be placed at a temperature between 10 °C (50 °F) and 15 °C (60 °F), per the Engineer's instructions. When concrete is placed in contact with previously placed concrete, the temperature of the concrete may be increased as required to offset anticipated heat loss.

Concrete shall not be placed when the air temperature is below 7 °C (45 °F) and falling or below 4 °C (40 °F), without permission of the Engineer. When placing of concrete is authorized during cold weather, the Engineer may require the water and/or the aggregates to be heated to not less than 20 °C (70 °F) nor more than 65 °C (150 °F). The aggregates may be heated by either steam or dry heat prior to being placed in the mixer. The apparatus used shall heat the mass uniformly and shall be so arranged as to preclude the possible occurrence of overheated areas which might damage the materials. No frozen aggregates shall be used in the concrete.

When the temperature of the plastic concrete reaches 30 °C (85 °F), an approved retarding admixture shall be used or the approved water reducing admixture in use shall have its dosage increased by 50 percent over the dosage recommended on the Department's Approved List of Concrete Admixtures for the temperature experienced. The amount of retarding admixture to be used will be determined by the Engineer. This requirement may be waived by the Engineer when fly ash compensated mixtures are used.

(c) Temperature. The concrete temperature shall be determined according to ASTM C 1064."

80114

DISADVANTAGED BUSINESS ENTERPRISE PARTICIPATION (BDE)

Effective: September 1, 2000 Revised: June 1, 2004

<u>FEDERAL OBLIGATION</u>. The Department of Transportation, as a recipient of federal financial assistance, is required to take all necessary and reasonable steps to ensure nondiscrimination in the award and administration of contracts. Consequently, the federal regulatory provisions of 49 CFR part 26 apply to this contract concerning the utilization of disadvantaged business enterprises. This Special Provision will also be used by the Department to satisfy the requirements of the Business Enterprise for Minorities, Females, and Persons with Disabilities Act, 30 ILCS 575. For the purposes of this Special Provision, a disadvantaged business enterprise (DBE) means a business certified by the Department in accordance with the requirements of 49 CFR part 26 and listed in the DBE Directory or most recent addendum.

<u>CONTRACTOR ASSURANCE</u>. The Contractor makes the following assurance and agrees to include the assurance in each subcontract that the Contractor signs with a subcontractor:

The contractor, subrecipient or subcontractor shall not discriminate on the basis of race, color, national origin, or sex in the performance of this contract. The contractor shall carry out applicable requirements of 49 CFR part 26 in the award and administration of federally-assisted contracts. Failure by the contractor to carry out these requirements is a material breach of this contract, which may result in the termination of this contract or such other remedy as the recipient deems appropriate.

OVERALL GOAL SET FOR THE DEPARTMENT. As a requirement of compliance with 49 CFR part 26, the Department has set an overall goal for DBE participation in its federally assisted contracts. That goal applies to all federal-aid funds the Department will expend in its federally assisted contracts for the subject reporting fiscal year. The Department is required to make a good faith effort to achieve the overall goal. The dollar amount paid to all approved DBE firms performing work called for in this contract is eligible to be credited toward fulfillment of the Department's overall goal.

CONTRACT GOAL TO BE ACHIEVED BY THE CONTRACTOR. This contract includes a specific DBE utilization goal established by the Department. The goal has been included because the Department has determined that the work of this contract has subcontracting opportunities that may be suitable for performance by DBE companies. This determination is based on an assessment of the type of work, the location of the work, and the availability of DBE companies to do a part of the work. The assessment indicates that, in the absence of unlawful discrimination, and in an arena of fair and open competition, DBE companies can be expected to perform 6.00% of the work. This percentage is set as the DBE participation goal for this contract. Consequently, in addition to the other award criteria established for this contract, the Department will award this contract to a bidder who makes a good faith effort to meet this goal of DBE participation in the performance of the work. A bidder makes a good faith effort for award consideration if either of the following is done in accordance with the procedures set forth in this Special Provision:

- (a) The bidder documents that firmly committed DBE participation has been obtained to meet the goal; or
- (b) The bidder documents that a good faith effort has been made to meet the goal, even though the effort did not succeed in obtaining enough DBE participation to meet the goal.

<u>DBE LOCATOR REFERENCES</u>. Bidders may consult the DBE Directory as a reference source for DBE companies certified by the Department. In addition, the Department maintains a letting and item specific DBE locator information system whereby DBE companies can register their interest in providing quotes on particular bid items advertised for letting. Information concerning DBE companies willing to quote work for particular contracts may be obtained by contacting the Department's Bureau of Small Business Enterprises at telephone number (217)785-4611, or by visiting the Department's web site at www.dot.state.il.us.

<u>BIDDING PROCEDURES</u>. Compliance with the bidding procedures of this Special Provision is required prior to the award of the contract and the failure of the as-read low bidder to comply will render the bid nonresponsive.

(a) In order to assure the timely award of the contract, the as-read low bidder must submit a Disadvantaged Business Utilization Plan on Department form SBE 2026 within seven (7) working days after the date of letting. To meet the seven (7) day requirement, the bidder may send the Plan by certified mail or delivery service within the seven (7) working day period. If a question arises concerning the mailing date of a Plan, the mailing date will be established by the U.S. Postal Service postmark on the original certified mail receipt from the U.S. Postal Service or the receipt issued by a delivery service. It is the responsibility of the as-read low bidder to ensure that the postmark or receipt date is affixed within the seven (7) working days if the bidder intends to rely upon mailing or delivery to satisfy the submission day requirement. The Plan is to be submitted to the Department of Transportation, Bureau of Small Business Enterprises, Contract Compliance Section, 2300 South Dirksen Parkway, Room 319, Springfield, Illinois 62764 (Telefax: (217)785-1524). It is the responsibility of the bidder to obtain confirmation of telefax delivery. The Department will not accept a Utilization Plan if it does not meet the seven (7) day submittal requirement, and the bid will be declared nonresponsive. In the event the bid is declared nonresponsive due to a failure to submit a Plan or failure to comply with the bidding procedures set forth herein, the Department may elect to cause the forfeiture of the penal sum of the bidder's proposal guaranty, and may deny authorization to bid the project if re-advertised for bids. The Department reserves the right to invite any other bidder to submit a Utilization Plan at any time for award consideration or to extend the time for award.

- (b) The Utilization Plan shall indicate that the bidder either has obtained sufficient DBE participation commitments to meet the contract goal or has not obtained enough DBE participation commitments in spite of a good faith effort to meet the goal. The Utilization Plan shall further provide the name, telephone number and telefax number of a responsible official of the bidder designated for purposes of notification of plan approval or disapproval under the procedures of this Special Provision.
- (c) The Utilization Plan shall include a DBE Participation Commitment Statement, Department form SBE 2025, for each DBE proposed for the performance of work to achieve the contract goal. The signatures on these forms must be original signatures. All elements of information indicated on the said form shall be provided, including but not limited to the following:
 - (1) The name and address of each DBE to be used;
 - (2) A description, including pay item numbers, of the commercially useful work to be done by each DBE;
 - (3) The price to be paid to each DBE for the identified work specifically stating the quantity, unit price and total subcontract price for the work to be completed by the DBE. If partial pay items are to be performed by the DBE, indicate the portion of each item, a unit price where appropriate and the subcontract price amount;
 - (4) A commitment statement signed by the bidder and each DBE evidencing availability and intent to perform commercially useful work on the project; and
 - (5) If the bidder is a joint venture comprised of DBE firms and non-DBE firms, the plan must also include a clear identification of the portion of the work to be performed by the DBE partner(s).
- (d) The contract will not be awarded until the Utilization Plan submitted by the bidder is approved. The Utilization Plan will be approved by the Department if the Plan commits sufficient commercially useful DBE work performance to meet the contract goal. The Utilization Plan will not be approved by the Department if the Plan does not commit sufficient DBE performance to meet the contract goal unless the bidder documents that it made a good faith effort to meet the goal. The good faith procedures of Section VIII of this special provision apply. If the Utilization Plan is not approved because it is deficient in a technical matter, unless waived by the Department, the bidder will be notified and will be allowed no less than a five (5) working day period in order to cure the deficiency.

<u>CALCULATING DBE PARTICIPATION</u>. The Utilization Plan values represent work anticipated to be performed and paid for upon satisfactory completion. The Department is only able to count toward the achievement of the overall goal and the contract goal the value of payments made for the work actually performed by DBE companies. In addition, a DBE must perform a commercially useful function on the contract to be counted. A commercially useful function is generally performed when the DBE is responsible for the work and is carrying out its responsibilities by actually performing, managing, and supervising the work involved. The Department and Contractor are governed by the provisions of 49 CFR part 26.55(c) on questions of commercially useful functions as it affects the work. Specific counting guidelines are provided in 49 CFR part 26.55, the provisions of which govern over the summary contained herein.

- (a) DBE as the Contractor: 100% goal credit for that portion of the work performed by the DBE's own forces, including the cost of materials and supplies. Work that a DBE subcontracts to a non-DBE firm does not count toward the DBE goals.
- (b) DBE as a joint venture Contractor: 100% goal credit for that portion of the total dollar value of the contract equal to the distinct, clearly defined portion of the work performed by the DBE's own forces.
- (c) DBE as a subcontractor: 100% goal credit for the work of the subcontract performed by the DBE's own forces, including the cost of materials and supplies, excluding the purchase of materials and supplies or the lease of equipment by the DBE subcontractor from the prime contractor or its affiliates. Work that a DBE subcontractor in turn subcontracts to a non-DBE firm does not count toward the DBE goal.
- (d) DBE as a trucker: 100% goal credit for trucking participation provided the DBE is responsible for the management and supervision of the entire trucking operation for which it is responsible. At least one truck owned, operated, licensed and insured by the DBE must be used on the contact. Credit will be given for the full value of all such DBE trucks operated using DBE employed drivers. Goal credit will be limited to the value of the reasonable fee or commission received by the DBE if trucks are leased from a non-DBE company.
- (e) DBE as a material supplier:
 - (1) 60% goal credit for the cost of the materials or supplies purchased from a DBE regular dealer.
 - (2) 100% goal credit for the cost of materials or supplies obtained from a DBE manufacturer.
 - (3) 100% credit for the value of reasonable fees and commissions for the procurement of materials and supplies if not a regular dealer or manufacturer.

GOOD FAITH EFFORT PROCEDURES. If the bidder cannot obtain sufficient DBE commitments to meet the contract goal, the bidder must document in the Utilization Plan the good faith efforts made in the attempt to meet the goal. This means that the bidder must show that all necessary and reasonable steps were taken to achieve the contract goal. Necessary and reasonable steps are those which could reasonably be expected to obtain sufficient DBE participation. The Department will consider the quality, quantity and intensity of the kinds of efforts that the bidder has made. Mere *pro forma* efforts are not good faith efforts; rather, the bidder is expected to have taken those efforts that would be reasonably expected of a bidder actively and aggressively trying to obtain DBE participation sufficient to meet the contract goal.

(a) The following is a list of types of action that the Department will consider as part of the evaluation of the bidder's good faith efforts to obtain participation. These listed factors are not intended to be a mandatory checklist and are not intended to be exhaustive. Other factors or efforts brought to the attention of the Department may be relevant in appropriate cases, and will be considered by the Department.

- (1) Soliciting through all reasonable and available means (e.g. attendance at pre-bid meetings, advertising and/or written notices) the interest of all certified DBE companies that have the capability to perform the work of the contract. The bidder must solicit this interest within sufficient time to allow the DBE companies to respond to the solicitation. The bidder must determine with certainty if the DBE companies are interested by taking appropriate steps to follow up initial solicitations.
- (2) Selecting portions of the work to be performed by DBE companies in order to increase the likelihood that the DBE goals will be achieved. This includes, where appropriate, breaking out contract work items into economically feasible units to facilitate DBE participation, even when the prime contractor might otherwise prefer to perform these work items with its own forces.
- (3) Providing interested DBE companies with adequate information about the plans, specifications, and requirements of the contract in a timely manner to assist them in responding to a solicitation.
- (4) a. Negotiating in good faith with interested DBE companies. It is the bidder's responsibility to make a portion of the work available to DBE subcontractors and suppliers and to select those portions of the work or material needs consistent with the available DBE subcontractors and suppliers, so as to facilitate DBE participation. Evidence of such negotiation includes the names, addresses, and telephone numbers of DBE companies that were considered; a description of the information provided regarding the plans and specifications for the work selected for subcontracting; and evidence as to why additional agreements could not be reached for DBE companies to perform the work.
 - b. A bidder using good business judgment would consider a number of factors in negotiating with subcontractors, including DBE subcontractors, and would take a firm's price and capabilities as well as contract goals into consideration. However, the fact that there may be some additional costs involved in finding and using DBE companies is not in itself sufficient reason for a bidder's failure to meet the contract DBE goal, as long as such costs are reasonable. Also, the ability or desire of a prime contractor to perform the work of a contract with its own organization does not relieve the bidder of the responsibility to make good faith efforts. Prime contractors are not, however, required to accept higher quotes from DBE companies if the price difference is excessive or unreasonable.
- (5) Not rejecting DBE companies as being unqualified without sound reasons based on a thorough investigation of their capabilities. The contractor's standing within its industry, membership in specific groups, organizations, or associations and political or social affiliations (for example union vs. non-union employee status) are not legitimate causes for the rejection or non-solicitation of bids in the contractor's efforts to meet the project goal.
- (6) Making efforts to assist interested DBE companies in obtaining bonding, lines of credit, or insurance as required by the recipient or contractor.

- (7) Making efforts to assist interested DBE companies in obtaining necessary equipment, supplies, materials, or related assistance or services.
- (8) Effectively using the services of available minority/women community organizations; minority/women contractors' groups; local, state, and Federal minority/women business assistance offices; and other organizations as allowed on a case-by-case basis to provide assistance in the recruitment and placement of DBE companies.
- (b) If the Department determines that the Contractor has made a good faith effort to secure the work commitment of DBE companies to meet the contract goal, the Department will award the contract provided that it is otherwise eligible for award. If the Department determines that a good faith effort has not been made, the Department will notify the bidder of that preliminary determination by contacting the responsible company official designated in the Utilization Plan. The preliminary determination shall include a statement of reasons why good faith efforts have not been found, and may include additional good faith efforts that the bidder could take. The notification will designate a five (5) working day period during which the bidder shall take additional efforts. The bidder is not limited by a statement of additional efforts, but may take other action beyond any stated additional efforts in order to obtain additional DBE commitments. The bidder shall submit an amended Utilization Plan if additional DBE commitments to meet the contract goal are secured. If additional DBE commitments sufficient to meet the contract goal are not secured, the bidder shall report the final good faith efforts made in the time allotted. All additional efforts taken by the bidder will be considered as part of the bidder's good faith efforts. If the bidder is not able to meet the goal after taking additional efforts, the Department will make a pre-final determination of the good faith efforts of the bidder and will notify the designated responsible company official of the reasons for an adverse determination.
- (c) The bidder may request administrative reconsideration of a pre-final determination adverse to the bidder within the five (5) working days after the notification date of the determination by delivering the request to the Department of Transportation, Bureau of Small Business Enterprises, Contract Compliance Section, 2300 South Dirksen Parkway, Room 319, Springfield, Illinois 62764 (Telefax: (217)785-1524). Deposit of the request in the United States mail on or before the fifth business day shall not be deemed delivery. The pre-final determination shall become final if a request is not made and delivered. A request may provide additional written documentation and/or argument concerning the issue of whether an adequate good faith effort was made to meet the contract goal. In addition, the request shall be considered a consent by the bidder to extend the time for award. The request will be forwarded to the Department's Reconsideration Officer. The Reconsideration Officer will extend an opportunity to the bidder to meet in person in order to consider all issues of whether the bidder made a good faith effort to meet the goal. After the review by the Reconsideration Officer, the bidder will be sent a written decision within ten (10) working days after receipt of the request for reconsideration, explaining the basis for finding that the bidder did or did not meet the goal or make adequate good faith efforts to do so. A final decision by the Reconsideration Officer that a good faith effort was made shall approve the Utilization Plan submitted by the bidder and shall clear the contract for award. A final decision that a good faith effort was not made shall render the bid nonresponsive.

- CONTRACT COMPLIANCE. Compliance with this Special Provision is an essential part of the contract. The Department is prohibited by federal regulations from crediting the participation of a DBE included in the Utilization Plan toward either the contract goal or the Department's overall goal until the amount to be applied toward the goals has been paid to the DBE. The following administrative procedures and remedies govern the compliance by the Contractor with the contractual obligations established by the Utilization Plan. After approval of the Plan and award of the contract, the Utilization Plan and individual DBE Participation Statements become part of the contract. If the contractor did not succeed in obtaining enough DBE participation to achieve the advertised contract goal, and the Utilization Plan was approved and contract awarded based upon a determination of good faith, the total dollar value of DBE work calculated in the approved Utilization Plan as a percentage of the awarded contract value shall become the amended contract goal.
- (a) No amendment to the Utilization Plan may be made without prior written approval from the Department's Bureau of Small Business Enterprises. All requests for amendment to the Utilization Plan shall be submitted to the Department of Transportation, Bureau of Small Business Enterprises, Contract Compliance Section, 2300 South Dirksen Parkway, Room 319, Springfield, Illinois 62764. Telephone number (217) 785-4611. Telefax number (217) 785-1524.
- (b) All work indicated for performance by an approved DBE shall be performed, managed and supervised by the DBE executing the Participation Statement. The Contractor shall not terminate for convenience a DBE listed in the Utilization Plan and then perform the work of the terminated DBE with its own forces, those of an affiliate or those of another subcontractor, whether DBE or not, without first obtaining the written consent of the Bureau of Small Business Enterprises to amend the Utilization Plan. If a DBE listed in the Utilization Plan is terminated for reasons other than convenience, or fails to complete its work on the contract for any reason, the Contractor shall make good faith efforts to find another DBE to substitute for the terminated DBE. The good faith efforts shall be directed at finding another DBE to perform at least the same amount of work under the contract as the DBE that was terminated, but only to the extent needed to meet the contract goal or the amended contract goal. The Contractor shall notify the Bureau of Small Business Enterprises of any termination for reasons other than convenience, and shall obtain approval for inclusion of the substitute DBE in the Utilization Plan. If good faith efforts following a termination of a DBE for cause are not successful, the Contractor shall contact the Bureau and provide a full accounting of the efforts undertaken to obtain substitute DBE participation. The Bureau will evaluate the good faith efforts in light of all circumstances surrounding the performance status of the contract, and determine whether the contract goal should be amended.
- (c) The Contractor shall maintain a record of payments for work performed to the DBE participants. The records shall be made available to the Department for inspection upon request. After the performance of the final item of work or delivery of material by a DBE and final payment therefor to the DBE by the Contractor, but not later than thirty (30) calendar days after payment has been made by the Department to the Contractor for such work or material, the Contractor shall submit a DBE Payment Report on Department form SBE 2115 to the District Engineer. If full and final payment has not been made to the DBE, the Report shall indicate whether a disagreement as to the payment required exists between the Contractor and the DBE or if the Contractor believes that the work has not been satisfactorily completed. If the Contractor does not have the full amount of work indicated in the Utilization Plan performed by the DBE companies indicated in the Plan, the Department will deduct from contract payments to the Contractor the amount of the goal not achieved as liquidated and ascertained damages.

(d) The Department reserves the right to withhold payment to the Contractor to enforce the provisions of this Special Provision. Final payment shall not be made on the contract until such time as the Contractor submits sufficient documentation demonstrating achievement of the goal in accordance with this Special Provision or after liquidated damages have been determined and collected.

80029

EPOXY COATING ON REINFORCEMENT (BDE)

Effective: April 1, 1997 Revised: January 1, 2003

For work outside the limits of bridge approach pavement, all references to epoxy coating in the Highway Standards and Standard Specifications for reinforcement, tie bars and chair supports will not apply for pavement, shoulders, curb, gutter, combination curb and gutter and median. 31578

FLAGGER VESTS (BDE)

Effective: April 1, 2003 Revised: April 1, 2005

Revise the first sentence of Article 701.04(c)(1) of the Standard Specifications to read:

"The flagger shall be stationed to the satisfaction of the Engineer and be equipped with a fluorescent orange, fluorescent yellow/green or a combination of fluorescent orange and fluorescent yellow/green vest meeting the requirements of the American National Standards Institute specification ANSI/ISEA 107-1999 for Conspicuity Class 2 garments and approved flagger traffic control signs conforming to Standard 702001 and Article 702.05(e)."

Revise Article 701.04(c)(6) of the Standard Specifications to read:

"(6) Nighttime Flagging. The flagger station shall be lit by additional overhead lighting other than streetlights. The flagger shall be equipped with a fluorescent orange, fluorescent yellow/green, or a combination of fluorescent orange and fluorescent yellow/green garment meeting the requirements of the American National Standards Institute specification ANSI/ISEA 107-1999 for Conspicuity Class 3 garments."

80101

FREEZE-THAW RATING (BDE)

Effective: November 1, 2002

Revise the first sentence of Article 1004.02(f) of the Standard Specifications to read:

"When coarse aggregate is used to produce portland cement concrete for base course, base course widening, pavement, driveway pavement, sidewalk, shoulders, curb, gutter, combination curb and gutter, median, paved ditch or their repair using concrete, the gradation permitted will be determined from the results of the Department's Freeze-Thaw Test."

80079

FURNISHED EXCAVATION (BDE)

Effective: August 1, 2002 Revised: November 1, 2004

Revise Article 204.01 of the Standard Specifications to read:

"**Description.** Borrow excavation and furnished excavation shall consist of excavating suitable materials obtained from locations approved by the Engineer and transporting the materials to various locations throughout the limits of the contract."

Revise Article 204.07(b) of the Standard Specifications to read:

"(b) Measured Quantities. Furnished excavation will be computed for payment in cubic meters (cubic yards) as follows:

Furnished Excavation = Embankment - [Suitable Excavation x (1 - Shrinkage Factor)]

Where:

Embankment = the volume of fill in its final position computed by the method of average end areas and based upon the existing ground line as shown on the plans except as noted in (1) and (2) below;

Suitable Excavation = earth excavation, rock excavation, and other on-site excavation suitable for use in embankments as shown in the Earthwork Schedule on the plans;

Shrinkage Factor = 0.25 unless otherwise shown on the plans.

- (1) If the Contractor so requests, the Engineer will reestablish the existing ground line after the clearing and tree removal have been performed according to Section 201 and the top 150 mm (6 in.) of the existing ground surface has been disked and compacted to the satisfaction of the Engineer.
- (2) If settlement platforms are erected, the Engineer will reestablish the existing ground line after the embankment is complete as specified in Article 204.07(a)(2).

Furnished excavation placed in excess of that required for the execution of the contract will not be measured for payment."

Add the following paragraph to the end of Article 204.07 of the Standard Specifications:

"The quantity for furnished excavation will not be recalculated when surplus, suitable materials are utilized in embankments according to Article 202.03."

80072

HAND VIBRATOR (BDE)

Effective: November 1, 2003

Add the following paragraph to Article 1103.17(a) of the Standard Specifications:

"The vibrator shall have a non-metallic head for areas containing epoxy coated reinforcement. The head shall be coated by the manufacturer. The hardness of the non-metallic head shall be less than the epoxy coated reinforcement, resulting in no damage to the epoxy coating. Slip-on covers will not be allowed."

80054

MULCHING SEEDED AREAS (BDE)

Effective: January 1, 2005

Delete Article 251.02(a) of the Standard Specifications.

Add the following to Article 251.02 of the Standard Specifications:

Delete Article 251.03(b)(1) of the Standard Specifications.

Add the following to Article 251.03 of the Standard Specifications:

"(d) Method 4. This method shall consist of applying compost combined with a performance additive designed to bind/stabilize the compost. The compost/performance additive mixture shall be applied to the surface of the slope using a pneumatic blower at a depth of 50 mm (2 in.)."

Revise the first sentence of the first paragraph of Article 251.06(b) of the Standard Specifications to read:

"Mulch Methods 1, 2, 3, and 4 will be measured for payment in hectares (acres) of surface area mulched."

Revise Article 251.07 of the Standard Specifications to read:

"251.07 Basis of Payment. This work will be paid for at the contract unit price per hectare (acre) for MULCH, METHOD 1; MULCH, METHOD 2; MULCH, METHOD 3; or MULCH, METHOD 4; and at the contract unit price per square meter (square yard) for EROSION CONTROL BLANKET or HEAVY DUTY EROSION CONTROL BLANKET."

Add the following after the second paragraph of Article 1081.05(b) of the Standard Specifications:

"Chemical Compost Binder. Chemical compost binder shall be a commercially available product specifically recommended by the manufacturer for use as a compost stabilizer.

The compost binder shall be nonstaining and nontoxic to vegetation and the environment. It shall disperse evenly and rapidly and remain in suspension when agitated in water.

Prior to use of the compost binder, the Contractor shall submit a notarized certification by the manufacturer stating that it meets these requirements. Chemical compost binder shall be packaged, stored, and shipped according to the manufacturer's recommendations with the net quantity plainly shown on each package or container."

80138

PARTIAL PAYMENTS (BDE)

Effective: September 1, 2003

Revise Article 109.07 of the Standard Specifications to read:

"109.07 Partial Payments. Partial payments will be made as follows:

(a) Progress Payments. At least once each month, the Engineer will make a written estimate of the amount of work performed in accordance with the contract, and the value thereof at the contract unit prices. The amount of the estimate approved as due for payment will be vouchered by the Department and presented to the State Comptroller for payment. No amount less than \$1000.00 will be approved for payment other than the final payment.

The failure to perform any requirement, obligation, or term of the contract by the Contractor shall be reason for withholding any progress payments until the Department determines that compliance has been achieved. Furthermore, progress payments may be reduced by liens filed pursuant to Section 23(c) of the Mechanics Lien Act, 770 ILCS 60/23(c).

(b) Material Allowances. At the discretion of the Department, payment may be made for materials, prior to their use in the work, when satisfactory evidence is presented by the Contractor. Satisfactory evidence includes justification for the allowance (to expedite the work, meet project schedules, regional or national material shortages, etc.), documentation of material and transportation costs, and evidence that such material is properly stored on the project or at a secure location acceptable and accessible to the Department.

Material allowances will be considered only for nonperishable materials when the cost, including transportation, exceeds \$10,000 and such materials are not expected to be utilized within 60 days of the request for the allowance. For contracts valued under \$500,000, the minimum \$10,000 requirement may be met by combining the principal (material) product of no more than two contract items. An exception to this two item limitation may be considered for any contract regardless of value for items in which material (products) are similar except for type and/or size.

Material allowances shall not exceed the value of the contract items in which used and shall not include the cost of installation or related markups. Amounts paid by the Department for material allowances will be deducted from estimates due the Contractor as the material is used. Two-sided copies of the Contractor's cancelled checks for materials and transportation must be furnished to the Department within 60 days of payment of the allowances or the amounts will be reclaimed by the Department."

80116

PAVEMENT AND SHOULDER RESURFACING (BDE)

Effective: February 1, 2000 Revised: July 1, 2004

Revise Article 406.20 of the Standard Specifications to read:

"406.20 Resurfacing Sequence. The resurfacing operations shall satisfy the following requirements:

- (a) Before paving in a lane, the adjacent lane and its shoulder must be at the same elevation.
- (b) Each lift of resurfacing shall be completed, including shoulders, before the next lift is begun.
- (c) Elevation differences between lanes shall be eliminated within twelve calendar days.

Revise the first paragraph of Article 406.23 of the Standard Specifications to read:

"406.23 Method of Measurement. This work will be measured for payment according to the following:"

Revise the first sentence of the ninth paragraph of Article 406.23 of the Standard Specifications to read:

"When a Superpave Binder and Surface Course mixture is used on shoulders and is placed simultaneously with the traffic lane as specified in Section 482, the quantity of bituminous mixture placed on the traffic lane that will paid for will be limited to a calculated tonnage based upon actual mat width and length, plan thickness or a revised thickness authorized by the Engineer, and design mix weight per millimeter (inch) of thickness."

Delete the tenth paragraph of Article 406.23 of the Standard Specifications.

Revise the second paragraph of Article 482.06 of the Standard Specifications to read:

"On pavement and shoulder resurfacing projects, the resurfacing sequence shall be according to Article 406.20. When the Superpave mixture option is used, the shoulders may be placed, at the Contractor's option, simultaneously with the adjacent traffic lane for both the binder and surface courses, provided the specified density, thickness and cross slope of both the pavement and shoulder can be satisfactorily obtained."

80013

PAYMENTS TO SUBCONTRACTORS (BDE)

Effective: June 1, 2000 Revised: September 1, 2003

Federal regulations found at 49 CFR §26.29 mandate the Department to establish a contract clause to require Contractors to pay subcontractors for satisfactory performance of their subcontracts no later than 30 days from the receipt of each payment made to the Contractor.

State law addresses the timing of payments to be made to subcontractors. Section 7 of the Prompt Payment Act, 30 ILCS 540/7, generally requires that when a Contractor receives any payment from the Department, the Contractor is required to make corresponding, proportional payments to each subcontractor performing work within 15 calendar days after receipt of the state payment. Section 7 of the State Prompt Payment Act further provides that interest in the amount of 2% per month, in addition to the payment due, shall be paid to any subcontractor by the Contractor if the payment required by the Act is withheld or delayed without reasonable cause. The Act also provides that the time for payment required and the calculation of any interest due applies to transactions between subcontractors and lower-tier subcontractors throughout the contracting chain.

This Special Provision establishes the required federal contract clause, and adopts the 15 calendar day requirement of the Act for purposes of compliance with the federal regulation regarding payments to subcontractors. This contract is subject to the following payment obligations.

As progress payments are made to the Contractor in accordance with Article 109.07 of the Standard Specifications for Road and Bridge Construction, the Contractor shall make a corresponding partial payment within 15 calendar days to each subcontractor in proportion to the work satisfactorily completed by each subcontractor. The proportionate amount of partial payment due to each subcontractor shall be determined by the quantities measured or otherwise determined as eligible for payment by the Department and included in the progress payment to the Contractor. Subcontractors shall be paid in full within 15 calendar days after the subcontractor's work has been satisfactorily completed. The Contractor shall hold no retainage from the subcontractors.

This Special Provision does not create any rights in favor of any subcontractor against the State of Illinois or authorize any cause of action against the State of Illinois on account of any payment, nonpayment, delayed payment or interest claimed by application of the State Prompt Payment Act. The Department will neither determine the reasonableness of any cause for delay of payment nor enforce any claim to payment, including interest. Moreover, the Department will not approve any delay or postponement of the 15 day requirement. State law creates remedies available to any subcontractor or material supplier, regardless of tier, who has not been paid for work properly performed or material furnished. These remedies are a lien against public funds set forth in Section 23(c) of the Mechanics Lien Act, 770 ILCS 60/23(c), and a recovery on the Contractor's payment bond in accordance with the Public Construction Bond Act, 30 ILCS 550.

80022

PERSONAL PROTECTIVE EQUIPMENT (BDE)

Effective: July 1, 2004

All personnel, excluding flaggers, working outside of a vehicle (car or truck) within 7.6 m (25 ft) of pavement open to traffic shall wear a fluorescent orange, fluorescent yellow/green or a combination of fluorescent orange and fluorescent yellow/.green vest meeting the requirements of the American National Standards Institute specification ANSI/ISEA 107-1999 for Conspicuity Class 2 garments. Other types of garments may be substituted for the vest as long as the garments have manufacturers tags identifying them as meeting the ANSI Class 2 requirement.

80130

PLASTIC BLOCKOUTS FOR GUARDRAIL (BDE)

Effective: November 1, 2004

Add the following to Article 630.02 of the Standard Specifications:

"(h) Plastic Blockouts (Note 1.)

Note 1. Plastic blockouts, 150 mm (6 in.) deep, may be used in lieu of 150 mm (6 in.) deep wood block-outs for steel plate beam guardrail. The plastic blockouts shall be on the Department's approved list."

80134

POLYUREA PAVEMENT MARKING (BDE)

Effective: April 1, 2004

Description. This work shall consist of furnishing and applying pavement marking lines.

The type of polyurea pavement marking applied will be determined by the type of reflective media used. Polyurea Pavement Marking Type I shall use glass beads as a reflective media. Ployurea Pavement Marking Type II shall use a combination of composite reflective elements and glass beads as a reflective media.

Polyurea-based liquid pavement markings shall only be applied by Contractors on the list of Approved Polyurea Contractors maintained by the Engineer of Operations and in effect on the date of advertisement for bids.

Materials. Materials shall meet the following requirements:

(a) Polyurea Pavement Marking. The polyurea pavement marking material shall consist of 100 percent solid two part system formulated and designed to provide a simple volumetric mixing ratio of two components (must be two or three volumes of Part A to one volume of Part B). No volatile or polluting solvents or fillers will be allowed. (b) Pigmentation. The pigment content by weight of component A shall be determined by low temperature ashing according to ASTM D 3723. The pigment content shall not vary more than ± two percent from the pigment content of the original qualified paint.

White Pigment shall be Titanium Dioxide meeting ASTM D 476 Type II, Rutile.

Yellow Pigment shall be an Organic Yellow and contain no heavy metals.

- (c) Environmental. Upon heating to application temperature, the material shall not exude fumes which are toxic or injurious to persons or property.
- (d) Daylight Reflectance. The daylight directional reflectance of the cured polyurea material (without reflective media) shall be a minimum of 80 percent (white) and 50 percent (yellow) relative to magnesium oxide when tested using a color spectrophotometer with a 45 degrees circumferential /zero degrees geometry, illuminant C, and two degrees observer angle. The color instrument shall measure the visible spectrum from 380 to 720 nm with a wavelength measurement interval and spectral bandpass of 10 nm. In addition, the color of the yellow polyurea shall visually match Color Number 33538 of Federal Standard 595a with chromaticity limits as follows:

X 0.490 0.475 0.485 0.539 Y 0.470 0.438 0.425 0.456

(e) Weathering Resistance. The polyurea marking material, when mixed in the proper ratio and applied at 0.35 to 0.41 mm (14 to 16 mils) wet film thickness to an aluminum alloy panel (Federal Test Std. No. 141, Method 2013) and allowed to cure for 72 hours at room temperature, shall be subjected to accelerated weathering for 75 hours. The accelerated weathering shall be completed by using the light and water exposure apparatus (fluorescent UV - condensation type) and tested according to ASTM G 53.

The cycle shall consist of four hours UV exposure at 50 °C (122 °F) and four hours of condensation at 40 °C (104 °F). UVB 313 bulbs shall be used. At the end of the exposure period, the material shall show no substantial change in color or gloss.

- (f) Dry Time. The polyurea pavement marking material, when mixed in the proper ratio and applied at 0.35 to 0.41 mm (14 to 16 mils) wet film thickness and with the proper saturation of reflective media, shall exhibit a no-tracking time of ten minutes or less when tested according to ASTM D 711.
- (g) Adhesion. The catalyzed polyurea pavement marking materials when applied to a 100 x 100 x 50 mm (4 x 4 x 2 in.) concrete block, shall have a degree of adhesion which results in a 100 percent concrete failure in the performance of this test.

The concrete block shall be brushed on one side and have a minimum strength of 24,100 kPa (3500 psi). A 50 mm (2 in.) square film of the mixed polyurea shall be applied to the brushed surface and allowed to cure for 72 hours at room temperature. A 50 mm (2 in.) square cube shall be affixed to the surface of the polyurea by means of an epoxy glue. After the glue has cured for 24 hours, the polyurea specimen shall be placed on a dynamic testing machine in such a fashion so that the specimen block is in a fixed position and the 50 mm (2 in.) cube (glued to the polyurea surface) is attached to the dynamometer head. Direct upward pressure shall be slowly applied until the polyurea system fails. The location of the break and the amount of concrete failure shall be recorded.

- (h) Hardness. The polyurea pavement marking materials when tested according to ASTM D 2240, shall have a shore D hardness of between 70 and 100. Films shall be cast on a rigid substrate at 0.35 to 0.41 mm (14 to 16 mils) in thickness and allowed to cure at room temperature for 72 hours before testing.
- (i) Abrasion. The abrasion resistance shall be evaluated according to ASTM D 4060 using a Taber Abrader with a 1,000 gram load and CS 17 wheels. The duration of the test shall be 1,000 cycles. The loss shall be calculated by difference and be less than 120 mgs. The tests shall be run on cured samples of polyurea material which have been applied at a film thickness of 0.35 to 0.41 mm (14 to 16 mils) to code S-16 stainless steel plates. The films shall be allowed to cure at room temperature for at least 72 hours and not more than 96 hours before testing.
- (j) Reflective Media. The reflective media shall meet the following requirements:
 - (1) Type I The glass beads shall meet the requirements of Article 1095.07 of the Standard Specifications and the following requirements:
 - a. First Drop Glass Beads The first drop glass beads shall be tested by the standard visual method of large glass spheres adopted by the Department. The beads shall have a silane coating and meet the following sieve requirements:

Sieve	U.S. Standard	% Passing
Size	Sieve Number	(By Weight)
1.70 mm	12	95-100
1.40 mm	14	75-95
1.18 mm	16	10-47
1.00 mm	18	0-7
850 µm	20	0-5

- b. Second Drop Glass Beads. The second drop glass beads shall meet the requirements of Article 1095.07 of the Standard Specifications for Type B.
- (2) Type II The combination of microcrystalline ceramic elements and glass beads shall meet the following requirements:
 - a. First Drop Glass Beads. The first drop glass beads shall meet the following requirements:
 - 1. Composition. The elements shall be composed of a titania opacified ceramic core having clear and or yellow tinted microcrystalline ceramic beads embedded to the outer surface.
 - 2. Index of Refraction. All microcrystalline reflective elements embedded to the outer surface shall have an index of refraction of 1.8 when tested by the immersion method.

- 3. Acid Resistance. A sample of microcrystalline ceramic beads supplied by the manufacturer, shall show resistance to corrosion of their surface after exposure to a one percent solution (by weight) of sulfuric acid. Adding 5.7 ml (0.2 oz) of concentrated acid into the water shall make the one percent acid solution. This test shall be performed by taking a 25 x 50 mm (1 x 2 in.) sample and adhering it to the bottom of a glass tray and placing just enough acid solution to completely immerse the sample. The tray shall be covered with a piece of glass to prevent evaporation and allow the sample to be exposed for 24 hours under these conditions. The acid solution shall be decanted (do not rinse, touch, or otherwise disturb the bead surfaces) and the sample dried while adhered to the glass tray in a 66 °C (150 °F) oven for approximately 15 minutes. Microscope examination (20X) shall show no white (corroded) layer on the entire surface.
- b. Second Drop Glass Beads. The second drop glass beads shall meet the requirements of Article 1095.07 of the Standard Specifications for Type B or the following manufacturer's specification:
 - 1. Sieve Analysis. The glass beads shall meet the following sieve requirements:

Sieve Size	U.S. Standard Sieve Number	% Passing (By Weight)
850 μm	20	100
600 μm	30	75-95
300 μm	50	15-35
150 μm	100	0-5

The manufacturer of the glass beads shall certify that the treatment of the glass beads meets the requirements of the polyurea manufacturer.

- 2. Imperfections. The surface of the glass beads shall be free of pits and scratches. The glass beads shall be spherical in shape and shall contain a maximum of 20 percent by weight of irregular shapes when tested by the standard method using a vibratile inclined glass plate as adopted by the Department.
- 3. Index of Refraction. The index of refraction of the glass beads shall be a minimum of 1.50 when tested by the immersion method at 25 °C (77 °F).
- (k) Packaging. Microcrystalline ceramic reflective elements and glass beads shall be delivered in approved moisture proof bags or weather resistant bulk boxes. Each carton shall be legibly marked with the manufacturer, specifications and type, lot number, and the month and year the microcrystalline ceramic reflective elements and/or glass beads were packaged. The letters and numbers used in the stencils shall be a minimum of 12.7 mm (1/2 in.) in height.
 - (1) Moisture Proof Bags. Moisture proof bags shall consist of at least five ply paper construction unless otherwise specified. Each bag shall contain 22.7 kg (50 lb) net.

- (2) Bulk Weather Resistance Boxes. Bulk weather resistance boxes shall conform to Federal Specification PPP-8-640D Class II or latest revision. Boxes are to be weather resistant, triple wall, fluted, corrugated-fiber board. Cartons shall be strapped with two metal straps. Straps shall surround the outside perimeter of the carton. The first strap shall be located approximately 50 mm (2 in.) from the bottom of the carton and the second strap shall be placed approximately in the middle of the carton. All cartons shall be shrink wrapped for protection from moisture. Cartons shall be lined with a minimum 4 mil polyester bag and meet Interstate Commerce Commission requirements. Cartons shall be approximately 1 x 1 m (38 x 38 in.), contain 910 kg (2000 lb) of microcrystalline ceramic reflective elements and/or glass beads and be supported on a wooden pallet with fiber straps.
- (I) Packaging. The material shall be shipped to the job site in substantial containers and shall be plainly marked with the manufacturer's name and address, the name and color of the material, date of manufacture, and batch number.
- (m) Verification. Prior to approval and use of the polyurea pavement marking materials, the manufacturer shall submit a notarized certification of an independent laboratory, together with the results of all tests, stating these materials meet the requirements as set forth herein. The certification test report shall state the lot tested, manufacturer's name, brand name of polyurea and date of manufacture. The certification shall be accompanied by one 1/2 L (1 pt) samples each of Part A and Part B. Samples shall be sent in the appropriate volumes for complete mixing of Part A and Part B.

After approval by the Department, certification by the polyurea manufacturer shall be submitted for each batch used. New independent laboratory certified test results and samples for testing by the Department shall be submitted any time the manufacturing process or paint formulation is changed. All costs of testing (other than tests conducted by the Department) shall be borne by the manufacturer.

- (n) Acceptance samples. Acceptance samples shall consist of one 1/2 L (1 pt) samples of Part A and Part B, of each lot of paint. Samples shall be sent in the appropriate volumes for complete mixing of Part A and Part B. The samples shall be submitted to the Department for testing, together with a manufacturer's certification. The certification shall state the formulation for the lot represented is essentially identical to that used for qualification testing. All, acceptance samples will be taken by a representative of the Department. The polyurea pavement marking materials shall not be used until tests are completed and they have met the requirements as set forth herein.
- (o) Material Retainage. The manufacturer shall retain the test sample for a minimum of 18 months.

Equipment. The polyurea pavement marking compounds shall be applied through equipment specifically designed to apply two component liquid materials, glass beads and/or reflective elements in a continuous and skip-line pattern. The two-component liquid materials shall be applied after being accurately metered and then mixed with a static mix tube or airless The static mixing tube or impingement mixing guns shall impingement mixing guns. accommodate plural component material systems that have a volumetric ratio of 2 to 1 or 3 to 1. This equipment shall produce the required amount of heat at the mixing head and gun tip and maintain those temperatures within the tolerances specified. The guns shall have the capacity to deliver materials from approximately 5.7 to 11.4 L/min (1.5 to 3 gal/min) to compensate for a typical range of application speeds of 10 to 13 km/h (6 to 8 mph). The accessories such as spray tip, mix chamber, and rod diameter shall be selected according to the manufacturer's specifications to achieve proper mixing and an acceptable spray pattern. The application equipment shall be maneuverable to the extent that straight lines can be followed and normal curves can be made in a true arc. This equipment shall also have as an integral part of the gun carriage, a high pressure air spray capable of cleaning the pavement immediately prior to making application.

The equipment shall be capable of spraying both yellow and white polyurea, according to the manufacturer's recommended proportions and be mounted on a truck of sufficient size and stability with an adequate power source to produce lines of uniform dimensions and prevent application failure. The truck shall have at least two polyurea tanks each of 415 L (110 gal) minimum capacity and be equipped with hydraulic systems and agitators. It shall be capable of placing stripes on the left and right sides and placing two lines on a three-line system simultaneously with either line in a solid or intermittent pattern, in yellow or white, and applying the appropriate reflective media according to manufacturer's recommendations. All guns shall be in full view of operations at all times. The equipment shall have a metering device to register the accumulated installed quantities for each gun, each day. Each vehicle shall include at least one operator who shall be a technical expert in equipment operations and polyurea application techniques. Certification of equipment shall be provided at the pre-construction conference.

The mobile applicator shall include the following features:

- (a) Material Reservoirs. The applicator shall provide individual material reservoirs, or space for the storage of Part A and Part B of the resin composition.
- (b) Heating Equipment. The applicator shall be equipped with heating equipment of sufficient capacity to maintain the individual resin components at the manufacturer's recommended temperature of ±2.8 °C (±5 °F) for spray application.
- (c) Dispensing Equipment. The applicator shall be equipped with glass bead and/or reflective element dispensing equipment. The applicator shall be capable of applying the glass beads and/or reflective elements at a rate and combination indicated by the manufacturer.
- (d) Volumetric Usage. The applicator shall be equipped with metering devices or pressure gauges on the proportioning pumps as well as stroke counters to monitor volumetric usage. Metering devices or pressure gauges and stroke counters shall be visible to the Engineer.

(e) Pavement Marking Placement. The applicator shall be equipped with all the necessary spray equipment, mixers, compressors and other appurtenances to allow for the placement of reflectorized pavement markings in a simultaneous sequence of operations.

The Contractor shall provide an accurate temperature-measuring device(s) that shall be capable of measuring the pavement temperature prior to application of the material, the material temperature at the gun tip and the material temperature prior to mixing.

CONSTRUCTION REQUIREMENTS

<u>General</u>. The pavement shall be cleaned by a method approved by the Engineer to remove all dirt, grease, glaze or any other material that would reduce the adhesion of the markings with minimum or no damage to the pavement surface. New PCC pavements shall be air-blast-cleaned to remove all latents.

Widths, lengths, and shapes of the cleaned surface shall be of sufficient size to include the full area of the specified pavement marking to be placed.

The cleaning operation shall be a continuous moving operation process with minimum interruption to traffic.

Markings shall be applied to the cleaned surfaces on the same calendar day. If this cannot be accomplished, the surface shall be re-cleaned prior to applying the markings. No markings shall be applied until the Engineer approves the cleaning.

The pavement markings shall be applied to the cleaned road surface, during conditions of dry weather and subsequently dry pavement surfaces at a minimum uniform wet thickness of 0.4 mm (15 mils) according to the manufacturer's installation instructions. On new bituminous course surfaces the pavement markings shall be applied at a minimum uniform wet thickness of 0.5 mm (20 mils). The application of and combination of reflective media (glass beads and/or reflective elements) shall be applied at a rate specified by the manufacturer. At the time of installation the pavement surface temperature and the ambient temperature shall be above 4 °C (40 °F) and rising. The pavement markings shall not be applied if the pavement shows any visible signs of moisture or it is anticipated that damage causing moisture, such as rain showers, may occur during the installation and set periods. The Engineer will determine the atmospheric conditions and pavement surface conditions that produce satisfactory results.

Using the application equipment, the pavement markings shall be applied in the following manner, as a simultaneous operation:

- (a) The surface shall be air-blasted to remove any dirt and residue.
- (b) The resin shall be mixed and heated according to manufacturer's recommendations and sprayed onto the pavement surface.

The edge of the center line or lane line shall be offset a minimum distance of 50 mm (2 in.) from a longitudinal crack or joint. Edge lines shall be approximately 50 mm (2 in.) from the edge of pavement. The finished center and lane lines shall be straight, with the lateral deviation of any 3 m (10 ft) line not to exceed 25 mm (1 in.).

FAP Route 738 (IL 251) Section (4,5)RS Winnebago County

<u>Notification</u>. The Contractor shall notify the Engineer 72 hours prior to the placement of the markings in order that he/she can be present during the operation. At the time of notification, the Contractor shall provide the Engineer the manufacturer and lot numbers of polyurea and reflective media that will be used.

<u>Inspection</u>. The polyurea pavement markings will be inspected following installation according to Article 780.10 of the Standard Specifications, except, no later than December 15, and inspected following a winter performance period that extends 180 days from December 15.

<u>Method of Measurement</u>. This work will be measured for payment in place, in meters (feet). Double yellow lines will be measured as two separate lines.

<u>Basis of Payment</u>. This work will be paid for at the contract unit price per meter (foot) for POLYUREA PAVEMENT MARKING TYPE I – LINE of the line width specified or for POLYUREA PAVEMENT MARKING TYPE II – LINE of the line width specified.

80119

PORTLAND CEMENT (BDE)

Effective: January 1, 2005

Replace the first sentence of the second paragraph of Article 1001.01 of the Standard Specifications with the following:

"For portland cement according to ASTM C 150, the addition of up to 5.0 percent limestone by mass (weight) to the cement will not be permitted. Also, the total of all organic processing additions shall not exceed 1.0 percent by mass (weight) of the cement and the total of all inorganic processing additions shall not exceed 4.0 percent by mass (weight) of the cement."

80139

PORTLAND CEMENT CONCRETE (BDE)

Effective: November 1, 2002

Add the following paragraph after the fourth paragraph of Article 1103.01(b) of the Standard Specifications:

"The truck mixer shall be approved before use according to the Bureau of Materials and Physical Research's Policy Memorandum, "Approval of Concrete Plants and Delivery Trucks"."

Add the following paragraph after the first paragraph of Article 1103.01(c) of the Standard Specifications:

"The truck agitator shall be approved before use according to the Bureau of Materials and Physical Research's Policy Memorandum, "Approval of Concrete Plants and Delivery Trucks"."

Add the following paragraph after the first paragraph of Article 1103.01(d) of the Standard Specifications:

"The nonagitator truck shall be approved before use according to the Bureau of Materials and Physical Research's Policy Memorandum, "Approval of Concrete Plants and Delivery Trucks"."

Revise the first sentence of the first paragraph of Article 1103.02 of the Standard Specifications to read:

"The plant shall be approved before production begins according to the Bureau of Materials and Physical Research's Policy Memorandum, "Approval of Concrete Plants and Delivery Trucks"."

80083

PORTLAND CEMENT CONCRETE PATCHING (BDE)

Effective: January 1, 2001 Revised: January 1, 2004

Revise Note 1 of Article 442.02 of the Standard Specifications, to read:

"Note 1. When patching ramp pavements and two lane pavements with two way traffic, Class PP-2, PP-3, or PP-4 concrete shall be used for Class A, Class B and Class C patching. For all other pavements, Class PP-1, PP-2, PP-3, or PP-4 concrete shall be used, at the Contractor's option, for Class A, Class B and Class C patching."

Delete Note 2 of Article 442.02 of the Standard Specifications.

Add the following to Article 442.02 of the Standard Specifications:

"(I) Calcium Chloride (Note 5).......1013.01

Note 5. The calcium chloride accelerator, when permitted by the Department, shall be Type L (Liquid) with a minimum of 32.0 percent by mass (weight) of calcium chloride."

Revise the first paragraph of Article 442.06(e) of the Standard Specifications to read:

"(e) Concrete Placement. For Class A, Class B and Class C Patches, concrete shall be placed according to Article 420.07 and governed by the limitations set forth in Article 1020.14, except that the maximum temperature of the mixed concrete immediately before placing shall be 35 °C (96 °F), the required use of an approved retarding admixture when the plastic concrete reaches 30 °C (85 °F) shall not apply."

Revise the first paragraph of Article 442.06(h) of the Standard Specifications to read:

"(h) Curing and Protection. In addition to Article 1020.13, when the air temperature is less than 13 °C (55 °F), the Contractor shall cover the patch with minimum R12 insulation until opening strength is reached. Insulation is optional when the air temperature is 13 °C - 35 °C (55 °F - 96 °F). Insulation shall not be placed when the air temperature is greater than 35 °C (96 °F)."

Revise the second paragraph of Article 701.05(e)(1)d.1. of the Standard Specifications to read:

"No open holes, broken pavement, or partially filled holes shall remain overnight for bituminous patching or when the Department specifies only Class PP-2, PP-3, or PP-4 concrete be used. The only exception is conditions beyond the control of the Contractor."

Revise Article 701.05(e)(2)b. of the Standard Specifications to read:

"b. Strength Tests. For patches constructed with Class PP-1, PP-2, PP-3, or PP-4 concrete, the pavement may be opened to traffic when test specimens cured with the patches have obtained a minimum flexural strength of 4150 kPa (600 psi) or a minimum compressive strength of 22,100 kPa (3200 psi) according to Article 1020.09.

For patches constructed with Class PP-2, PP-3, or PP-4 concrete which can obtain a minimum flexural strength of 4150 kPa (600 psi) or a minimum of compressive strength of 22,100 kPa (3200 psi) in 16 hours, the pavement may be opened to traffic at a lower opening strength. The specimens cured with the patches shall have obtained a minimum flexural strength of 2050 kPa (300 psi) or a minimum compressive strength of 11,000 kPa (1600 psi) according to Article 1020.09, to permit opening pavement to traffic.

With the approval of the Engineer, concrete strength may be determined according to AASHTO T 276. The strength-maturity relationship shall be developed from concrete which has an air content near the upper specification limit. The strength-maturity relationship shall be re-established if the mix design or materials are changed."

Revise Article 701.05(e)(2)c. of the Standard Specifications to read:

"c. Construction Operations. For Class PP-2, PP-3, or PP-4 concrete used on ramp pavements and two lane pavements with two way traffic, or when the Department specifies only Class PP-2, PP-3, or PP-4 concrete be used for other pavements, Contractor construction operations shall be performed in a manner which allows the patches to be opened the same day and before nightfall. If patches are not opened before nightfall, the additional traffic control shall be at the Contractor's expense. Any time patches cannot be opened before nightfall, the Contractor shall change subsequent construction operations or the mix design. The changes shall be at no additional cost to the Department."

Revise Table 1 of Article 1020.04 of the Standard Specifications by replacing Class PP concrete with the following:

"TADLE 4 OLASSES OF DODTLAND CEMENT CONCRETE AND MIX DESIGN CRITERIA					
"TABLE 1. CLASSES OF PORTLAND CEMENT CONCRETE AND MIX DESIGN CRITERIA					
Class of Concrete	Use	Specification Section Reference	Cement Factor kg/cu m (cwt/cu yd)	Max. Water/Cement Ratio kg/kg (lb/lb)	
PP-1	PCC Pavement Patching Bridge Deck Patching	442	Type I Cement 385 to 445 (6.50 to 7.50) Type III Cement 365 to 425 (6.20 to 7.20)	0.44	
PP-2	PCC Pavement Patching Bridge Deck Patching	442	Type I Cement 435 (7.35)	0.38	
PP-3	PCC Pavement Patching Bridge Deck Patching	442	Type III Cement 435 (7.35)	0.35	
PP-4	PCC Pavement Patching Bridge Deck Patching	442	Rapid Hardening Cement 355 to 370 (6.00 to 6.25)	0.50	

For PP-1, the Contractor has the option to replace the Type I Cement with Class C fly ash or ground granulated blast-furnace slag. The amount of cement replaced shall not exceed 15 percent by mass (weight), at a minimum replacement ratio of 1.5:1.

For PP-2, the Contractor has the option to replace the Type I cement with ground granulated blast-furnace slag. The amount of cement replaced shall not exceed 30 percent by mass (weight), at a minimum replacement ratio of 1:1.

For PP-3, in addition to the cement, 60 kg/cu m (100 lb/cu yd) of ground granulated blast-furnace slag and 30 kg/cu m (50 lb/cu yd) of microsilica are required. For an air temperature greater than 30 °C (85 °F), the Contractor has the option to replace the Type III cement with Type I cement.

For PP-4, the cement shall be from the Department's "Approved List of Packaged, Dry, Rapid Hardening Cementitious Materials for Concrete Repairs".

TABLE 1.	TABLE 1. (CONT'D) CLASSES OF PORTLAND CEMENT CONCRETE AND MIX DESIGN CRITERIA					
Class of Concrete	Slump, mm (in.)	Mix Design Compressive Strength, kPa (psi) Hours 48	Mix Design Flexural Strength, kPa (psi) Hours 48	Air Content, %	Coarse Aggregate Gradations Permitted	
PP – 1	100 (4) Max	22,100 (3200)	4150 (600)	4.0 – 7.0	CA-7, CA-11, CA-13, CA14, or CA-16	
PP – 2	150 (6) Max	22,100 (3200)	4150 (600)	4.0 - 6.0	CA-7, CA-11, CA-13, CA14, or CA-16	
PP – 3	100 (4) Max	22,100 (3200)	4150 (600)	4.0 – 6.0	CA-7, CA-11, CA-13, CA14, or CA-16	
PP – 4	150 (6) Max	22,100 (3200)	4150 (600)	4.0 - 6.0	CA-7, CA-11, CA-13, CA14, or CA-16	

For PP-1, PP-2, PP-3 or PP-4; only CA-13, CA-14, or CA-16 may be used for bridge deck patching. In addition, the mix design strength at 48 hours shall be increased to 27,500 kPa (4,000 psi) compressive or 4,650 kPa (675 psi) flexural for bridge deck patching.

For PP-1, the slump may be increased to 150 mm (6 in.) Max if a high range water-reducing admixture is used."

Delete Article 1020.05(g) of the Standard Specifications.

80036

PUBLIC CONVENIENCE AND SAFETY (BDE)

Effective: January 1, 2000

Add the following paragraph after the fourth paragraph of Article 107.09 of the Standard Specifications.

"On weekends, excluding holidays, roadways with Average Daily Traffic of 25,000 or greater, all lanes shall be open to traffic from 3:00 P.M. Friday to midnight Sunday except where structure construction or major rehabilitation makes it impractical."

80015

RAP FOR USE IN BITUMINOUS CONCRETE MIXTURES (BDE)

Effective: January 1, 2000 Revised: April 1, 2002

Revise Article 1004.07 to read:

"1004.07 RAP Materials. RAP is reclaimed asphalt pavement resulting from cold milling or crushing of an existing dense graded hot-mix asphalt pavement. RAP must originate from routes or airfields under federal, state or local agency jurisdiction. The Contractor shall supply documentation that the RAP meets these requirements.

- (a) Stockpiles. The Contractor shall construct individual, sealed RAP stockpiles meeting one of the following definitions. No additional RAP will be allowed on top of the pile after the pile has been sealed.
 - (1) Homogeneous. Homogeneous RAP stockpiles shall consist of RAP from Class I/ Superpave, or equivalent mixtures only and represent the same aggregate quality, but shall be at least C quality or better, the same type of crushed aggregate (either crushed natural aggregate, ACBF slag, or steel slag), similar gradation and similar AC content. If approved by the Engineer, combined single pass surface/binder millings may be considered "homogenous", with a quality rating dictated by the lowest coarse aggregate quality present in the mixture. Homogenous stockpiles shall meet the requirements of Article 1004.07(d). Homogeneous RAP stockpiles not meeting these requirements may be processed (crushing and screening) and retested.
 - (2) Conglomerate. Conglomerate RAP stockpiles shall consist of RAP from Class I/ Superpave, or equivalent mixtures only. The coarse aggregate in this RAP shall be crushed aggregate only and may represent more than one aggregate type and/or quality but shall be at least C quality or better. This RAP may have an inconsistent gradation and/or asphalt cement content prior to processing. All conglomerate RAP shall be processed prior to testing by crushing to where all RAP shall pass the 16 mm (5/8 in.) or smaller screen. Conglomerate RAP stockpiles shall not contain steel slag or other expansive material as determined by the Department. Conglomerate RAP stockpiles shall meet the requirements of Article 1004.07(d).
 - (3) Conglomerate "D" Quality (DQ). Conglomerate DQ RAP stockpiles shall consist of RAP containing coarse aggregate (crushed or round) that is at least D quality or better. This RAP may have an inconsistent gradation and/or asphalt content. Conglomerate DQ RAP stockpiles shall not contain steel slag or other expansive material as determined by the Department. Conglomerate DQ RAP shall meet the requirements of Article 1004.07(d).

Reclaimed Superpave Low ESAL IL-9.5L surface mixtures shall only be placed in conglomerate DQ RAP stockpiles due to the potential for rounded aggregate.

- (4) Other. RAP stockpiles that do not meet the requirements of the stockpile categories listed above shall be classified as "Other". "Other" RAP stockpiles shall not be used in any of the Department's bituminous mixtures.
- (b) Use. The allowable use of a RAP stockpile shall be set by the lowest quality of coarse aggregate in the RAP stockpile. Class I/Superpave surface mixtures are designated as containing Class B quality coarse aggregate only. Superpave Low ESAL IL-19.0L binder and IL-9.5L surface mixtures are designated as Class C quality coarse aggregate only. Class I/Superpave binder mixtures, bituminous base course mixtures, and bituminous base course widening mixtures are designated as containing Class C quality coarse aggregate only. Bituminous stabilized subbase and BAM shoulders are designated as containing Class D quality coarse aggregate only. Any mixture not listed above shall have the designated quality determined by the Department.

RAP containing steel slag or other expansive material, as determined by the Department, shall be homogeneous and will be approved for use in Class I/Superpave (including Low ESAL) surface mixtures only. RAP stockpiles for use in Class I/Superpave mixtures (including Low ESAL), base course, base course widening and Class B mixtures shall be either homogeneous or conglomerate RAP stockpiles except conglomerate RAP stockpiles shall not be used in Superpave surface mixture Ndesign 50 or greater. RAP for use in bituminous aggregate mixtures (BAM) shoulders and BAM stabilized subbase shall be from homogeneous, conglomerate, or conglomerate DQ stockpiles.

Additionally, RAP used in Class I/Superpave surface mixtures shall originate from milled or crushed mixtures only, in which the coarse aggregate is of Class B quality or better. RAP stockpiles for use in Class I/Superpave (including Low ESAL) binder mixes as well as base course, base course widening and Class B mixtures shall originate from milled or processed surface mixture, binder mixture, or a combination of both mixtures uniformly blended to the satisfaction of the Engineer, in which the coarse aggregate is of Class C quality or better.

- (c) Contaminants. RAP containing contaminants, such as earth, brick, sand, concrete, sheet asphalt, bituminous surface treatment (i.e. chip seal), pavement fabric, etc., will be unacceptable unless the contaminants are removed to the satisfaction of the Engineer. Sheet asphalt shall be stockpiled separately.
- (d) Testing. All RAP shall be sampled and tested either during or after stockpiling.

For testing during stockpiling, washed extraction samples shall be run at the minimum frequency of one sample per 450 metric tons (500 tons) for the first 1800 metric tons (2,000 tons) and one sample per 1800 metric tons (2,000 tons) thereafter. A minimum of five tests shall be required for stockpiles less than 3600 metric tons (4,000 tons).

For testing existing stockpiles, the Contractor shall submit a plan for approval to the District proposing a satisfactory method of sampling and testing the RAP pile either insitu or by restockpiling. The sampling plan shall meet the minimum frequency required above and detail the procedure used to extract representative samples throughout the pile for testing.

Before extraction, each field sample shall be split to test sample size. One of the two test samples from the final split shall be labeled and stored for Department use. The Contractor shall extract the other test sample according to Department procedure. The Engineer reserves the right to test any sample (split or Department-taken) to verify Contractor test results.

All of the extraction results shall be compiled and averaged for asphalt content and gradation. Individual extraction test results, when compared to the averages, will be accepted if within the tolerances listed below.

Parameter	Homogeneous / Conglomerate	Conglomerate "D" Quality
25 mm (1 in.)		± 5%
12.5 mm (1/2 in.)	± 8%	± 15%
4.75 mm (No. 4)	± 6%	± 13%
2.36 mm (No. 8)	± 5%	
1.18 mm (No. 16)		± 15%
600 μm (No. 30)	± 5%	
75 μm (No. 200)	± 2.0%	± 4.0%
AC	± 0.4%	± 0.5%

If more than 20 percent of the individual sieves are out of the gradation tolerances, or if more than 20 percent of the asphalt content test results fall outside the appropriate tolerances, the RAP will not be allowed to be used in the Department's bituminous concrete mixtures unless the RAP representing the failing tests is removed from the stockpile to the satisfaction of the Engineer. All test data and acceptance ranges shall be sent to the District for evaluation.

With the approval of the Engineer, the ignition oven may be substituted for extractions according to the Illinois Test Procedure, "Calibration of the Ignition Oven for the Purpose of Characterizing Reclaimed Asphalt Pavement (RAP)".

- (e) Designs. At the Contractor's option, bituminous concrete mixtures may be constructed utilizing RAP material meeting the above detailed requirements. The amount of RAP included in the mixture shall not exceed the percentages specified in the plans.
 - RAP designs shall be submitted for volumetric verification. If additional RAP stockpiles are tested and found that no more than 20 percent of the results, as defined under "Testing" herein, are outside of the control tolerances set for the original RAP stockpile and design, and meets all of the requirements herein, the additional RAP stockpiles may be used in the original mix design at the percent previously verified.
- (f) Production. The coarse aggregate in all RAP used shall be equal to or less than the nominal maximum size requirement for the bituminous mixture being produced.

To remove or reduce agglomerated material, a scalping screen, crushing unit or comparable sizing device approved by the Engineer shall be used in the RAP feed system to remove or reduce oversized material. If material passing the sizing device adversely affects the mix production or quality of the mix, the sizing device shall be set at a size specified by the Engineer.

If the RAP control tolerances or QC/QA test results require corrective action, the Contractor shall cease production of the mixture containing RAP and either switch to the virgin aggregate design or submit a new RAP design.

80011

SEEDING AND SODDING (BDE)

Effective: July 1, 2004 Revised: November 1, 2004

Revise Class 1A and 2A seeding mixtures shown in Table 1 of Article 250.07 of the Standard Specifications to read:

	"Table 1 - SEEDING MIXTURES					
	Class – Type	Seeds	kg/hectare (lb/acre)			
1A	Salt Tolerant	Bluegrass	70 (60)			
	Lawn Mixture 7/	Perennial Ryegrass	20 (20)			
		Audubon Red Fescue	20 (20)			
		Rescue 911 Hard Fescue	20 (20)			
		Fults Salt Grass*	70 (60)			
2A	Salt Tolerant	Alta Fescue or Ky 31	70 (60)			
	Roadside Mixture 7/	Perennial Ryegrass	20 (20)			
		Audubon Red Fescue	20 (30)			
		Rescue 911 Hard Fescue	20 (30)			
		Fults Salt Grass 1/	70 (60)"			

Revise Note 7 of Article 250.07 of the Standard Specifications to read:

"Note 7. In Districts 1 through 6, the planting times shall be April 1 to June 15 and August 1 to November 1. In Districts 7 through 9, the planting times shall be March 1 to June 1 and August 1 to November 15. Seeding may be performed outside these dates provided the Contractor guarantees a minimum of 75 percent coverage over the entire seeded area(s) after one growing season. The guarantee shall be submitted to the Engineer in writing prior to performing the work. After one growing season, areas not sustaining 75 percent growth shall be interseeded or reseeded, as determined by the Engineer, at the Contractor's expense."

Add the following sentence to Article 252.04 of the Standard Specifications:

"Sod shall not be placed during the months of July and August."

Revise the first paragraph of Article 252.08 of the Standard Specifications to read:

"252.08 Sod Watering. Within two hours after the sod has been placed, water shall be applied at a rate of 25 L/sq m (5 gal/sq yd). Additional water shall be applied every other day at a rate of 15 L/sq m (3 gal/sq yd) for a total of 15 additional waterings. During periods exceeding 26 °C (80 °F) or subnormal rainfall, the schedule of additional waterings may be altered with the approval of the Engineer."

Revise Article 252.09 of the Standard Specifications to read:

"252.09 Supplemental Watering. During periods exceeding 26 °C (80 °F) or subnormal rainfall, supplemental watering may be required after the initial and additional waterings. Supplemental watering shall be performed when directed by the Engineer. Water shall be applied at the rate specified by the Engineer within 24 hours of notice."

Revise the first and third paragraphs of Article 252.12 of the Standard Specifications to read:

"252.12 Method of Measurement. Sodding will be measured for payment in place and the area computed in square meters (square yards). To be acceptable for final payment, the sod shall be growing in place for a minimum of 30 days in a live, healthy condition. When directed by the Engineer, any defective or unacceptable sod shall be removed, replaced and watered by the Contractor at his/her own expense."

"Supplemental watering will be measured for payment in units of 1000 L (1000 gal) of water applied on the sodded areas. Waterings performed in addition to those required by Article 252.08 or after the 30 day establishment period will be considered as supplemental watering."

Replace the first paragraph of Article 252.13 of the Standard Specifications with the following:

- "252.13 Basis of Payment. Sodding will be paid for at the contract unit price per square meter (square yard) for SODDING or SODDING, SALT TOLERANT according to the following schedule.
 - (a) Initial Payment. Upon placement of sod, 25 percent of the pay item will be paid.
 - (b) Final Payment. Upon acceptance of sod, the remaining 75 percent of the pay item will be paid."

Revise Article 1081.03(b) of the Standard Specifications to read:

"(b) Salt Tolerant Sod.

Variety	Percent by Weight
Buffalo Grass	30%
Buchloe Dactyloides	
Amigo Fineleaf Tall Fescue	20%
Audubon Red Fescue	15%
Rescue 911 Hard Fescue	15%
Rugby Kentucky Bluegrass	5%
Fults Pucinnellia Distans	15%"

Revise Table II of Article 1081.04(c)(6) of the Standard Specifications to read:

		TA	BLE II			
					Secondary	
	Hard Seed	Purity	Pure, Live	Weed	Noxious Weeds	
	Percent	Percent	Seed Percent	Percent	No. per kg (oz)	
Variety of Seeds	Maximum	Minimum	Minimum	Maximum	Max. Permitted*	Remarks
Alfalfa	20	92	89	0.50	211 (6)	1/
Brome Grass	-	90	75	0.50	175 (5)	-
Clover, Alsike	15	92	87	0.30	211 (6)	2/
Clover, Crimson	15	92	83	0.50	211 (6)	-
Clover, Ladino	15	92	87	0.30	211 (6)	-
Clover, Red	20	92	87	0.30	211 (6)	-
Clover, White Dutch	30	92	87	0.30	211 (6)	3/
Audubon Red Fescue	0	97	82	0.10	105 (3)	-
Fescue, Alta or Ky. 31	-	97	82	1.00	105 (3)	-
Fescue, Creeping Red	-	97	82	1.00	105 (3)	-
Fults Salt Grass	0	98	85	0.10	70 (2)	-
Kentucky Bluegrass	-	97	80	0.30	247 (7)	5/
Lespedeza, Korean	20	92	84	0.50	211 (6)	3/
Oats	-	92	88	0.50	70 (2)	4/
Orchard Grass	-	90	78	1.50	175 (5)	4/
Redtop	-	90	78	1.80	175 (5)	4/
Ryegrass, Perennial, Annual	-	97	85	0.30	175 (5)	4/
Rye, Grain, Winter	-	92	83	0.50	70 (2)	4/
Rescue 911 Hard Fescue	0	97	82	0.10	105 (3)	-
Timothy	-	92	84	0.50	175 (5)	4/
Vetch, Crown	30	92	67	1.00	211 (6)	3/ & 6/
Vetch, Spring	30	92	88	1.00	70 (2)	4/
Vetch, Winter	15	92	83	1.00	105 (3)	4/
Wheat, hard Red Winter	-	92	89	0.50	70 (2)	4/

80131

SHOULDER RUMBLE STRIPS (BDE)

Effective: January 1, 2003

Delete the third paragraph of Article 482.06 of the Standard Specifications.

Delete the last two sentences of the fourth paragraph of Article 483.06 of the Standard Specifications.

Add the following to the Standard Specifications:

"SECTION 642. SHOULDER RUMBLE STRIPS

642.01 Description. This work shall consist of constructing rumble strips in shoulders.

642.02 Equipment. The equipment shall be a self-propelled milling machine with a rotary-type cutting head(s). The cutting head(s) shall be suspended from the machine such that it can align itself with the slope of the shoulder and any irregularities in the shoulder surface. The teeth of the cutting head(s) shall be arranged to provide a smooth cut, with no more than a 3 mm (1/8 in.) difference between peaks and valleys.

Prior to commencement of the work, the Contractor shall demonstrate, to the satisfaction of the Engineer, the ability of the equipment to achieve the desired results without damaging the shoulder.

CONSTRUCTION REQUIREMENTS

642.03 General. The rumble strips shall be cut to the dimensions shown on the plans. Guides shall be used to ensure consistent alignment, spacing and depth. In portland cement concrete shoulders, rumble strips may be formed according to the details shown on the plans immediately after the application of the final finish.

Rumble strips shall be omitted within the limits of structures, entrances, side roads, entrance ramps and exit ramps. In portland cement concrete shoulders, rumble strips shall not be placed within 150 mm (6 in.) of transverse joints.

Cuttings resulting from this operation shall be disposed of according to Article 202.03 of the Standard Specifications and the shoulders shall be swept clean.

642.04 Method of Measurement. This work will be measured for payment in meters (feet) along the edge of pavement. Measurement will include both the cut and uncut (formed and unformed) sections of the shoulder rumble strips with exceptions for bridge decks, approach pavements, turn lanes, entrances and other sections where shoulder rumble strips have been omitted.

642.05 Basis of Payment. This work will be paid for at the contract unit price per meter (foot) for SHOULDER RUMBLE STRIPS."

SHOULDER STABILIZATION AT GUARDRAIL (BDE)

Effective: January 1, 2005

Revise the last sentence of the second paragraph of Article 630.06 of the Standard Specifications to read:

"The void around each post shall be backfilled with earth or aggregate and capped with 75 mm (3 in.) of bituminous mixture or grout."

Replace the last sentence of the third paragraph of Article 630.06 of the Standard Specifications with the following:

"Guardrail posts shall be driven through holes cored in the completed shoulder stabilization. The void around each post shall be backfilled with earth or aggregate and capped with 75 mm (3 in.) of bituminous mixture or grout."

Add the following paragraph to the end of Article 630.06 of the Standard Specifications:

"When driving guardrail posts through existing shoulders, shoulder stabilization, or other paved areas, the posts shall be driven through cored holes. The void around each post shall be backfilled with earth or aggregate and capped with 75 mm (3 in.) of bituminous mixture or grout."

80140

SUPERPAVE BITUMINOUS CONCRETE MIXTURES (BDE)

Effective: January 1, 2000 Revised: April 1, 2004

<u>Description</u>. This work shall consist of designing, producing and constructing Superpave bituminous concrete mixtures using Illinois Modified Strategic Highway Research Program (SHRP) Superpave criteria. This work shall be according to Sections 406 and 407 of the Standard Specifications and the special provision, "Quality Control/Quality Assurance of Bituminous Concrete Mixtures", except as follows.

Materials.

- (a) Fine Aggregate Blend Requirement. The Contractor may be required to provide FA 20 manufactured sand to meet the design requirements. For mixtures with Ndesign ≥ 90, at least 50 percent of the required fine aggregate fraction shall consist of either stone sand, slag sand, or steel slag sand meeting the FA/FM 20 gradation.
- (b) Reclaimed Asphalt Pavement (RAP). If the Contractor is allowed to use more than 15 percent RAP, as specified in the plans, a softer performance-graded binder may be required as determined by the Engineer.

RAP shall meet the requirements of the special provision, "RAP for Use in Bituminous Concrete Mixtures".

RAP will not be permitted in mixtures containing polymer modifiers.

RAP containing steel slag will be permitted for use in top-lift surface mixtures only.

(c) Bituminous Material. The asphalt cement (AC) shall be performance-graded (PG) or polymer modified performance-graded (SBS-PG or SBR-PG) meeting the requirements of Article 1009.05 of the Standard Specifications for the grade specified on the plans.

The following additional guidelines shall be used if a polymer modified asphalt is specified:

- (1) The polymer modified asphalt cement shall be shipped, maintained, and stored at the mix plant according to the manufacturer's requirements. Polymer modified asphalt cement shall be placed in an empty tank and shall not be blended with other asphalt cements.
- (2) The mixture shall be designed using a mixing temperature of 163 ± 3 °C (325 ± 5 °F) and a gyratory compaction temperature of 152 ± 3 °C (305 ± 5 °F).
- (3) Pneumatic-tired rollers will not be allowed unless otherwise specified by the Engineer. A vibratory roller meeting the requirements of Article 406.16 of the Standard Specifications shall be required in the absence of the pneumatic-tired roller.

Laboratory Equipment.

- (a) Superpave Gyratory Compactor. The superpave gyratory compactor (SGC) shall be used for all QC/QA testing.
- (b) Ignition Oven. The ignition oven shall be used to determine the AC content. The ignition oven shall also be used to recover aggregates for all required washed gradations.

The Engineer may waive the ignition oven requirement for AC content if the aggregates to be used are known to have ignition AC content calibration factors which exceed 1.5 percent. If the ignition oven requirement is waived, other Department approved methods shall be used to determine the AC content.

<u>Mixture Design</u>. The Contractor shall submit mix designs, for approval, for each required mixture. Mix designs shall be developed by Level III personnel who have successfully completed the course, "Superpave Mix Design Upgrade". Articles 406.10 and 406.13 of the Standard Specifications shall not apply. The mixtures shall be designed according to the respective Illinois Modified AASHTO references listed below.

AASHTO MP 2	Standard Specification for Superpave Volumetric Mix Design
AASHTO R 30	Standard Practice for Mixture Conditioning of Hot-Mix Asphalt (HMA)
AASHTO PP 28	Standard Practice for Designing Superpave HMA
AASHTO T 209	Theoretical Maximum Specific Gravity and Density of Bituminous Paving Mixtures
AASHTO T 312	Preparing and Determining the Density of Hot Mix Asphalt (HMA) Specimens by Means of the Superpave Gyratory Compactor
AASHTO T 308	Determining the Asphalt Content of Hot Mix Asphalt (HMA) by the Ignition Method

(a) Mixture Composition. The ingredients of the bituminous mixture shall be combined in such proportions as to produce a mixture conforming to the composition limits by weight. The gradation mixture specified on the plans shall produce a mixture falling within the limits specified in Table 1.

TABLE 1. MIXTURE COMPOSITION (% PASSING) ^{1/}								
Sieve	IL-25.	0 mm	IL-19.0 mm		IL-12.	5 mm ^{4/}	IL-9.5	mm ^{4/}
Size	min	max	min	max	Min	max	min	max
37.5 mm (1 1/2 in.)		100						
25 mm (1 in.)	90	100		100				
19 mm (3/4 in.)		90	82	100		100		
12.5 mm (1/2 in.)	45	75	50	85	90	100		100
9.5 mm (3/8 in.)						89	90	100
4.75 mm (#4)	24	42 ^{2/}	24	50 ^{2/}	28	65	28	65
2.36 mm (#8)	16	31	20	36	28	48 ^{3/}	28	48 ^{3/}
1.18 mm (#16)	10	22	10	25	10	32	10	32
600 μm (#30)								
300 μm (#50)	4	12	4	12	4	15	4	15
150 μm (#100)	3	9	3	9	3	10	3	10
75 μm (#200)	3	6	3	6	4	6	4	6

- 1/ Based on percent of total aggregate weight.
- 2/ The mixture composition shall not exceed 40 percent passing the 4.75 mm (#4) sieve for binder courses with Ndesign ≥ 90.
- 3/ The mixture composition shall not exceed 40 percent passing the 2.36 mm (#8) sieve for surface courses with Ndesign ≥ 90.
- 4/ The mixture composition for surface courses shall be according to IL-12.5 mm or IL-9.5 mm, unless otherwise specified by the Engineer.

One of the above gradations shall be used for leveling binder as specified in the plans and according to Article 406.04 of the Standard Specifications.

It is recommended that the selected combined aggregate gradation not pass through the restricted zones specified in Illinois Modified AASHTO MP 2.

- (b) Dust/AC Ratio for Superpave. The ratio of material passing the 75 μ m (#200) sieve to total asphalt cement shall not exceed 1.0 for mixture design (based on total weight of mixture).
- (c) Volumetric Requirements. The target value for the air voids of the hot mix asphalt (HMA) shall be 4.0 percent at the design number of gyrations. The VMA and VFA of the HMA design shall be based on the nominal maximum size of the aggregate in the mix and shall conform to the requirements listed in Table 2.

	TABLE 2. VOLUMETRIC REQUIREMENTS					
	Voids in the Mineral Aggregate Voids Fill (VMA), with Asph % minimum (VFA),					
Ndesign	IL-25.0	IL-19.0	IL-12.5	IL-9.5	%	
50					65 - 78	
70	12.0	13.0	14.0	15		
90	12.0	13.0	14.0	15	65 - 75	
105						

(d) Determination of Need for Anti-Stripping Additive. The mixture designer shall determine if an additive is needed in the mix to prevent stripping. The determination will be made on the basis of tests performed according to Illinois Modified T 283 using 4 in. Marshall bricks. To be considered acceptable by the Department as a mixture not susceptible to stripping, the ratio of conditioned to unconditioned split tensile strengths (TSRs) shall be equal to or greater than 0.75. Mixtures, either with or without an additive, with TSRs less than 0.75 will be considered unacceptable.

If it is determined that an additive is required, the additive may be hydrated lime, slaked quicklime, or a liquid additive, at the Contractor's option. The liquid additive shall be selected from the Department's list of approved additives and may be limited to those which have exhibited satisfactory performance in similar mixes.

Dry hydrated lime shall be added at a rate of 1.0 to 1.5 percent by weight of total dry aggregate. Slurry shall be added in such quantity as to provide the required amount of hydrated lime solids by weight of total dry aggregate. The exact rate of application for all anti-stripping additives will be determined by the Department. The method of application shall be according to Article 406.12 of the Standard Specifications.

<u>Personnel</u>. The QC Manager and Level I Technician shall have successfully completed the Department's "Superpave Field Control Course".

Required Plant Tests. Testing shall be conducted to control the production of the bituminous mixture. The Contractor shall use the test methods identified to perform the following mixture tests at a frequency not less than that indicated in Table 3.

	TABLE 3. REQUIRED PLANT TESTS for SUPERPAVE				
Pa	arameter	Frequency of Tests	Test Method		
Aggregate Gradation Hot bins for batch and continuous plants		dry gradation per day of production (either morning or afternoon sample). And	Illinois Procedure (See Manual of Test Procedures for Materials).		
Individual cold-feeds or combined belt-feed for drier drum plants.		1 washed ignition oven test on the mix per day of production (conduct in afternoon if dry gradation is conducted in the morning or vice versa).			
12.5 mn 4.75 mn 2.36 mn 600 µm	sing sieves: n (1/2 in.), n (No. 4), n (No. 8), (No. 30), No. 200))	NOTE. The order in which the above tests are conducted shall alternate from the previous production day (example: a dry gradation conducted in the morning will be conducted in the afternoon on the next production day and so forth).			
		The dry gradation and washed ignition oven test results shall be plotted on the same control chart.			
Asphalt Oven (I	Content by Ignition Note 1.)	1 per half day of production	Illinois Modified AASHTO T 308		
Air Voids	Bulk Specific Gravity of Gyratory Sample	1 per half day of production for first 2 days and 1 per day thereafter (first sample of the day)	Illinois Modified AASHTO T 312		
	Maximum Specific Gravity of Mixture	, , , , , , , , , , , , , , , , , , , ,	Illinois Modified AASHTO T 209		

Note 1. The Engineer may waive the ignition oven requirement for AC content if the aggregates to be used are known to have ignition AC content calibration factors which exceed 1.5 percent. If the ignition oven requirement is waived, other Department approved methods shall be used to determine the AC content.

During production, the ratio of minus 75 μ m (#200) sieve material to total asphalt cement shall be not less than 0.6 nor more than 1.2 and the moisture content of the mixture at discharge from the mixer shall not exceed 0.5 percent. If at any time the ratio of minus 75 μ m (#200) material to asphalt or moisture content of the mixture falls outside the stated limits, production of the mix shall cease. The cause shall be determined and corrective action satisfactory to the Engineer shall be initiated prior to resuming production.

During production, mixtures containing an anti-stripping additive will be tested by the Department for stripping according to Illinois Modified T 283. If the mixture fails to meet the TSR criteria for acceptance, no further mixture will be accepted until the Contractor takes such action as is necessary to furnish a mixture meeting the criteria.

Construction Requirements

Lift Thickness.

(a) Binder and Surface Courses. The minimum compacted lift thickness for constructing bituminous concrete binder and surface courses shall be according to Table 4:

TABLE 4 – MINIMUM COMPACTED LIFT THICKNESS				
Mixture	Thickness, mm (in.)			
IL-9.5	32 (1 1/4)			
IL-12.5	38 (1 1/2)			
IL-19.0	57 (2 1/4)			
IL-25.0	76 (3)			

(b) Leveling Binder. Mixtures used for leveling binder shall be as follows:

TABLE 5 – LEVELING BINDER			
Nominal, Compacted, Leveling	Mixture		
Binder Thickness, mm (in.)			
≤ 32 (1 1/4)	IL-9.5		
32 (1 1/4) to 50 (2)	IL 9.5 or IL-12.5		

Density requirements shall apply for leveling binder when the nominal, compacted thickness is 32 mm (1 1/4 in.) or greater for IL-9.5 mixtures and 38 mm (1 1/2 in.) or greater for IL-12.5 mixtures.

(c) Full-Depth Pavement. The compacted thickness of the initial lift of binder course shall be 100 mm (4 in.). The compacted thickness of succeeding lifts shall meet the minimums specified in Table 4 but not exceed 100 mm (4 in.).

If a vibratory roller is used for breakdown, the compacted thickness of the binder lifts, excluding the top lift, may be increased to 150 mm (6 in.) provided the required density is obtained.

(d) Bituminous Patching. The minimum compacted lift thickness for constructing bituminous patches shall be according to Table 4.

<u>Control Charts/Limits</u>. Control charts/limits shall be according to QC/QA Class I requirements, except density shall be plotted on the control charts within the following control limits:

TABLE 6. DENSITY CONTROL LIMITS			
Mixture	Parameter	Individual Test	
12.5 mm / 9.5 mm	Ndesign ≥ 90	92.0 – 96.0%	
12.5 mm / 9.5 mm	Ndesign < 90	92.5 – 97.4%	
19.0 mm / 25.0 mm	Ndesign ≥ 90	93.0 - 96.0%	
19.0 mm / 25.0 mm	Ndesign < 90	93.0 – 97.4%	

<u>Basis of Payment</u>. On resurfacing projects, this work will be paid for at the contract unit price per metric ton (ton) for BITUMINOUS CONCRETE SURFACE COURSE, SUPERPAVE, of the friction aggregate mixture and Ndesign specified, LEVELING BINDER (HAND METHOD), SUPERPAVE, of the Ndesign specified, LEVELING BINDER (MACHINE METHOD), SUPERPAVE, of the Ndesign specified, and BITUMINOUS CONCRETE BINDER COURSE, SUPERPAVE, of the mixture composition and Ndesign specified.

On resurfacing projects in which polymer modifiers are required, this work will be paid for at the contract unit price per metric ton (ton) for POLYMERIZED BITUMINOUS CONCRETE SURFACE COURSE, SUPERPAVE, of the friction aggregate mixture and Ndesign specified, POLYMERIZED LEVELING BINDER (HAND METHOD), SUPERPAVE, of the Ndesign specified, POLYMERIZED LEVELING BINDER (MACHINE METHOD), SUPERPAVE, of the Ndesign specified, and POLYMERIZED BITUMINOUS CONCRETE BINDER COURSE, SUPERPAVE, of the mixture composition and Ndesign specified.

On full-depth pavement projects, this work will be paid for at the contract unit price per square meter (square yard) for BITUMINOUS CONCRETE PAVEMENT, (FULL-DEPTH), SUPERPAVE, of the thickness specified.

On projects where widening is constructed and the entire pavement is then resurfaced, the binder for the widening will be paid for at the contract unit price per square meter (square yard) for BITUMINOUS CONCRETE BINDER COURSE, SUPERPAVE, of the mixture composition, Ndesign, and thickness specified. The surface and binder used to resurface the entire pavement will be paid for according to the paragraphs above for resurfacing projects.

80010

TRAFFIC CONTROL DEFICIENCY DEDUCTION (BDE)

Effective: April 1, 1992 Revised: January 1, 2005

To ensure a prompt response to incidents involving the integrity of work zone traffic control, the Contractor shall provide a telephone number where a responsible individual can be contacted 24 hours-a-day.

When the Engineer is notified, or determines a traffic control deficiency exists, he/she will notify and direct the Contractor to correct the deficiency within a specified time. The specified time, which begins upon notification to the Contractor, will be from 1/2 hour to 12 hours based upon the urgency of the situation and the nature of the deficiency. The Engineer shall be the sole judge.

A deficiency may be any lack of repair, maintenance, or non-compliance with the traffic control plan. A deficiency may also be applied to situations where corrective action is not an option such as the use of non-certified flaggers for short term operations; working with lane closures beyond the time allowed in the contract; or failure to perform required contract obligations such as traffic control surveillance.

If the Contractor fails to correct a deficiency within the specified time, a daily monetary deduction will be imposed for each calendar day or fraction thereof the deficiency exists. The calendar day(s) will begin with notification to the Contractor and end with the Engineer's acceptance of the correction. The daily monetary deduction will be either \$1,000 or 0.05 percent of the awarded contract value, whichever is greater. For those deficiencies where corrective action was not an option this monetary deduction will be immediate.

In addition, if the Contractor fails to respond, the Engineer may correct the deficiency and the cost thereof will be deducted from monies due or which may become due the Contractor. This corrective action will in no way relieve the Contractor of his/her contractual requirements or responsibilities.

5729I

TRUCK BED RELEASE AGENT (BDE)

Effective: April 1, 2004

Add the following sentence after the third sentence of the first paragraph of Article 406.14 of the Standard Specifications.

"In addition to the release agent, the Contractor may use a light scatter of manufactured sand (FA 20 or FA 21) evenly distributed over the bed of the vehicle." 80123

WEIGHT CONTROL DEFICIENCY DEDUCTION

Effective: April 1, 2001 Revised: August 1, 2002

The Contractor shall provide accurate weights of materials delivered to the contract for incorporation into the work (whether temporary or permanent) and for which the basis of payment is by weight. These weights shall be documented on delivery tickets which shall identify the source of the material, type of material, the date and time the material was loaded, the contract number, the net weight, the tare weight when applicable and the identification of the transporting vehicle. For aggregates, the Contractor shall have the driver of the vehicle furnish or establish an acceptable alternative to provide the contract number and a copy of the material order to the source for each load. The source is defined as that facility that produces the final material product that is to be incorporated into the contract pay items.

The Department will conduct random, independent vehicle weight checks for material sources according to the procedures outlined in the Documentation Section Policy Statement of the Department's Construction Manual and hereby incorporated by reference. The results of the independent weight checks shall be applicable to all contracts containing this Special Provision. Should the vehicle weight check for a source result in the net weight of material on the vehicle exceeding the net weight of material shown on the delivery ticket by 0.50% (0.70% for aggregates) or more, the Engineer will document the independent vehicle weight check and immediately furnish a copy of the results to the Contractor. No adjustment in pay quantity will be made. Should the vehicle weight check for a source result in the net weight of material shown on the delivery ticket exceeding the net weight of material on the vehicle by 0.50% (0.70% for aggregates) or more, the Engineer will document the independent vehicle weight check and immediately furnish a copy of the results to the Contractor. The Engineer will adjust the net weight shown on the delivery ticket to the checked delivered net weight as determined by the independent vehicle weight check.

The Engineer will also adjust the method of measurement for all contracts for subsequent deliveries of all materials from the source based on the independent weight check. The net weight of all materials delivered to all contracts containing this Special Provision from this source, for which the basis of payment is by weight, will be adjusted by applying a correction factor "A" as determined by the following formula:

$$A=1.0-\left(\frac{B-C}{B}\right); \text{ Where } A\leq 1.0 \; ; \; \left(\frac{B-C}{C}\right)>0.50\% \; \text{ (0.70\% for aggregates)}$$

Where A = Adjustment factor

B = Net weight shown on delivery ticket

C = Net weight determined from independent weight check

The adjustment factor will be applied as follows:

Adjusted Net Weight = A x Delivery Ticket Net Weight

The adjustment factor will be imposed until the cause of the deficient weight is identified and corrected by the Contractor to the satisfaction of the Engineer. If the cause of the deficient weight is not identified and corrected within seven (7) calendar days, the source shall cease delivery of all materials to all contracts containing this Special Provision for which the basis of payment is by weight.

Should the Contractor elect to challenge the results of the independent weight check, the Engineer will continue to document the weight of material for which the adjustment factor would be applied. However, provided the Contractor furnishes the Engineer with written documentation that the source scale has been calibrated within seven (7) calendar days after the date of the independent weight check, adjustments in the weight of material paid for will not be applied unless the scale calibration demonstrates that the source scale was not within the specified Department of Agriculture tolerance.

At the Contractor's option, the vehicle may be weighed on a second independent Department of Agriculture certified scale to verify the accuracy of the scale used for the independent weight check.

80048

WORK ZONE TRAFFIC CONTROL DEVICES (BDE)

Effective: January 1, 2003 Revised: November 1, 2004

Add the following to Article 702.01 of the Standard Specifications:

"All devices and combinations of devices shall meet the requirements of the National Cooperative Highway Research Program (NCHRP) Report 350 for their respective categories. The categories are as follows:

Category 1 includes small, lightweight, channelizing and delineating devices that have been in common use for many years and are known to be crashworthy by crash testing of similar devices or years of demonstrable safe performance. These include cones, tubular markers, flexible delineators and plastic drums with no attachments. Category 1 devices shall be crash tested and accepted or may be self-certified by the manufacturer.

Category 2 includes devices that are not expected to produce significant vehicular velocity change but may otherwise be hazardous. These include drums and vertical panels with lights, barricades and portable sign supports. Category 2 devices shall be crash tested and accepted for Test Level 3.

Category 3 includes devices that are expected to cause significant velocity changes or other potentially harmful reactions to impacting vehicles. These include crash cushions, truck mounted attenuators and other devices not meeting the definitions of Category 1 or 2. Category 3 devices shall be crash tested and accepted for either Test Level 3 or the test level specified.

Category 4 includes portable or trailer-mounted devices such as arrow boards, changeable message signs, temporary traffic signals and area lighting supports. Currently, there is no implementation date set for this category and it is exempt from the NCHRP 350 compliance requirement.

The Contractor shall provide a manufacturer's self-certification letter for each Category 1 device and an FHWA acceptance letter for each Category 2 and Category 3 device used on the contract. The letters shall state the device meets the NCHRP 350 requirements for its respective category and test level, and shall include a detail drawing of the device."

Delete the third, fourth and fifth paragraphs of Article 702.03(b) of the Standard Specifications.

Delete the third sentence of the first paragraph of Article 702.03(c) of the Standard Specifications.

Revise the first sentence of the first paragraph of Article 702.03(e) of the Standard Specifications to read:

"Drums shall be nonmetallic and have alternating reflectorized Type AA or Type AP fluorescent orange and reflectorized white horizontal, circumferential stripes."

Add the following to Article 702.03 of the Standard Specifications:

"(h) Vertical Barricades. Vertical barricades may be used in lieu of cones, drums or Type II barricades to channelize traffic."

Delete the fourth paragraph of Article 702.05(a) of the Standard Specifications.

Revise the sixth paragraph of Article 702.05(a) of the Standard Specifications to read:

"When the work operations exceed four days, all signs shall be post mounted unless the signs are located on the pavement or define a moving or intermittent operation. When approved by the Engineer, a temporary sign stand may be used to support a sign at 1.2 m (5 ft) minimum where posts are impractical. Longitudinal dimensions shown on the plans for the placement of signs may be increased up to 30 m (100 ft) to avoid obstacles, hazards or to improve sight distance, when approved by the Engineer. "ROAD CONSTRUCTION AHEAD" signs will also be required on side roads located within the limits of the mainline "ROAD CONSTRUCTION AHEAD" signs."

Delete all references to "Type 1A barricades" and "wing barricades" throughout Section 702 of the Standard Specifications.

80097

SUBCONTRACTOR MOBILIZATION PAYMENTS (BDE)

Effective: April 2, 2005

To account for the preparatory work and operations necessary for the movement of subcontractor personnel, equipment, supplies, and incidentals to the project site and for all other work or operations that must be performed or costs incurred when beginning work approved for subcontracting in accordance with Article 108.01 of the Standard Specifications, the Contractor shall make a mobilization payment to each subcontractor.

This mobilization payment shall be made at least 14 days prior to the subcontractor starting work. The amount paid shall be equal to 3 percent of the amount of the subcontract reported on form BC 260A submitted for the approval of the subcontractor's work.

This provision shall be incorporated directly or by reference into each subcontract approved by the Department.

80143

MULTILANE PAVEMENT PATCHING (BDE)

Effective: November 1, 2002

Pavement broken and holes opened for patching shall be completed prior to weekend or holiday periods. Should delays of any type or for any reason prevent the completion of the work, temporary patches shall be constructed. Material able to support the average daily traffic and meeting the approval of the Engineer shall be used for the temporary patches. The cost of furnishing, placing, maintaining, removing and disposing of the temporary work, including traffic control, shall be the responsibility of the Contractor.

80082

STEEL COST ADJUSTMENT (BDE)

Effective: April 2, 2004 Revised: July 1, 2004

<u>Description</u>. At the bidder's option, a steel cost adjustment will be made to provide additional compensation to the Contractor or a credit to the Department for fluctuations in steel prices. The bidder must indicate on the attached form whether or not steel cost adjustments will be part of this contract. This attached form shall be submitted with the bid. Failure to submit the form shall make this contract exempt of steel cost adjustments.

<u>Types of Steel Products.</u> An adjustment will be made for fluctuations in the cost of steel used in the manufacture of the following items:

Metal Piling (excluding temporary sheet piling) Structural Steel Reinforcing Steel

Other steel materials such as dowel bars, tie bars, mesh reinforcement, guardrail, steel traffic signal and light poles, towers and mast arms, metal railings (excluding wire fence), frames and grates, and other miscellaneous items will be subject to a steel cost adjustment when the pay item they are used in has a contract value of \$10,000 or greater.

<u>Documentation</u>. Sufficient documentation shall be furnished to the Engineer to verify the following:

- (a) Evidence that increased or decreased steel costs have been passed on to the Contractor.
- (b) The dates and quantity of steel, in kg (lb), shipped from the mill to the fabricator.
- (c) The quantity of steel, in kg (lb), incorporated into the various items of work covered by this special provision. The Department reserves the right to verify submitted quantities.

Method of Adjustment. Steel cost adjustments will be computed as follows:

SCA = Q X D

Where: SCA = steel cost adjustment, in dollars

Q = quantity of steel incorporated into the work, in kg (lb)

D = price factor, in dollars per kg (lb)

 $D = CBP_M - CBP_I$

Where: $CBP_M =$ The average of the Consumer Buying Price indices for Shredded Auto Scrap (Chicago) and No. 1 Heavy Melt (Chicago) as published by the

American Metal Market (AMM) for the day the steel is shipped from the mill. The indices will be converted from dollars per ton to dollars per kg (lb).

CBP_L = The average of the Consumer Buying Price indices for Shredded Auto Scrap (Chicago) and No. 1 Heavy Melt (Chicago) as published by the AMM for the day the contract is let. The indices will be converted from dollars per ton to dollars per kg (lb).

The unit masses (weights) of steel that will be used to calculate the steel cost adjustment for the various items are shown in the attached table.

No steel cost adjustment will be made for any products manufactured from steel having a mill shipping date prior to the letting date.

If the Contractor fails to provide the required documentation, the method of adjustment will be calculated as described above; however, the CBP_M will be based on the date the steel arrives at the job site. In this case, an adjustment will only be made when there is a decrease in steel costs.

<u>Basis of Payment</u>. Steel cost adjustments may be positive or negative but will only be made when there is a difference between the CBP_L and CBP_M in excess of five percent, as calculated by:

Percent Difference = $\{(CBP_L - CBP_M) \div CBP_L\} \times 100$

Steel cost adjustments will be calculated by the Engineer and will be paid or deducted when all other contract requirements for the steel items are satisfied. Adjustments will only be made for fluctuations in the cost of the steel as described herein. No adjustment will be made for changes in the cost of manufacturing, fabrication, shipping, storage, etc.

Attachment

Attachment					
Item	Unit Mass (Weight)				
Metal Piling (excluding temporary sheet piling)					
Furnishing Metal Pile Shells 305 mm (12 in.), 3.80 mm (0.179 in.) wall thickness)	34 kg/m (23 lb/ft)				
Furnishing Metal Pile Shells 305 mm (12 in.), 6.35 mm (0.250 in.) wall thickness)	48 kg/m (32 lb/ft)				
Furnishing Metal Pile Shells 356 mm (14 in.), 6.35 mm (0.250 in.) wall thickness)	55 kg/m (37 lb/ft)				
Other piling	See plans				
Structural Steel	See plans for weights				
Reinforcing Steel	See plans for weights				
Dowel Bars and Tie Bars	3 kg (6 lb) each				
Mesh Reinforcement	310 kg/sq m (63 lb/100 sq ft)				
Guardrail					
Steel Plate Beam Guardrail, Type A w/steel posts	30 kg/m (20 lb/ft)				
Steel Plate Beam Guardrail, Type B w/steel posts	45 kg/m (30 lb/ft)				
Steel Plate Beam Guardrail, Types A and B w/wood posts	12 kg/m (8 lb/ft)				
Steel Plate Beam Guardrail, Type 2	140 kg (305 lb) each				
Steel Plate Beam Guardrail, Type 6	570 kg (1260 lb) each				
Traffic Barrier Terminal, Type 1 Special (Tangent)	330 kg (730 lb) each				
Traffic Barrier Terminal, Type 1 Special (Flared)	185 kg (410 lb) each				
Steel Traffic Signal and Light Poles, Towers and Mast Arms					
Traffic Signal Post	16 kg/m (11 lb/ft)				
Light Pole, Tenon Mount and Twin Mount, 9 m – 12 m (30 - 40 ft)	21 kg/m (14 lb/ft)				
Light Pole, Tenon Mount and Twin Mount, 13.5 m – 16.5 m (45 - 55 ft)	31 kg/m (21 lb/ft)				
Light Pole w/Mast Arm, 9 m - 15.2 m (30 - 50 ft)	19 kg/m (13 lb/ft)				
Light Pole w/Mast Arm, 16.5 m – 18 m (55 - 60 ft)	28 kg/m (19 lb/ft)				
Light Tower w/Luminaire Mount, 24 m – 33.5 m (80 - 110 ft)	46 kg/m (31 lb/ft)				
Light Tower w/Luminaire Mount, 36.5 m – 42.5 m (120 - 140 ft)	97 kg/m (65 lb/ft)				
Light Tower w/Luminaire Mount, 45.5 m – 48.5 m (150 - 160 ft)	119 kg/m (80 lb/ft)				
Metal Railings (excluding wire fence)					
Steel Railing, Type SM	95 kg/m (64 lb/ft)				
Steel Railing, Type S-1	58 kg/m (39 lb/ft)				
Steel Railing, Type T-1	79 kg/m (53 lb/ft)				
Steel Bridge Rail	77 kg/m (52 lb/ft)				
Frames and Grates					
Frame	115 kg (250 lb)				
Lids and Grates	70 kg (150 lb)				

RETURN WITH BID

ILLINOIS DEPARTMENT OF TRANSPORTATION

OPTION FOR STEEL COST ADJUSTMENT

The bidder shall submit this form with his/her bid. Failure to submit the form shall make this contract exempt of steel cost adjustments. After award, this form, when submitted shall become part of the contract.

Contract No.:			
Company Name:_			
Contractor's Opti	on:		
Is your company o	oting to in	clude this special pr	ovision as part of the contract plans?
Yes		No 🗌	
Signature:			Date:

80127

INDEX OF SHEETS STANDARDS

See Sheet No. 2

BRIDGE OMISSIONS

STA 142+45 - 146+71 STA 149+96 - 151+90 STA 187+20 - 188+40 STA 265+03 - 266+63 STA 299+45 - 300+45 STA 394+78 - 403+35

ADT (2001) = 29300

PV =

27500

SV =

700 1100

MU =

:

T 45 N

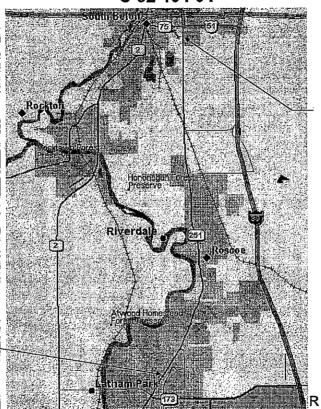
END PROJECT STA. 453+00

TOWNSHIPS (SECTIONS): ROSCOE (45-46) HARLEM (45)

CALL J.U.L.I.E. BEFORE YOU DIG 800-892-0123

STATE OF ILLINOIS DEPARTMENT OF TRANSPORTATION PLANS FOR PROPOSED ROAD WORK

FAP ROUTE 738 (IL 251)
SECTION (4,5) RS
PROJECT NO.ACF- 0738 (021)
WINNEBAGO COUNTY
C-92-104-04




N

BEGIN PROJECT STA. 21+60

SQUAD LEADER: BECKY MARRUFFO (815) 284-5902

PROJECT ENGINEER: BOB WAGNER (815) 284-5358



PRINTED BY THE AUTHORITY OF THE STATE OF ILLINOIS

DISTRICT 2, DIXON, IL

GROSS LENGTH OF SECTION = 43140' = 8.2 MILES NET LENGTH OF SECTION = 41283' = 7.82 MILES

INDEX OF SHEETS

ROUTE NO.				
ROUIE NO.	SEC.	COUNTY	TOTAL	SHEET
E 4 D 700	(4 = 1 = 2		SHEETS	NO.
F.A.P. 738			48	2
CONTRACT	#64A18		<u> </u>	

4	COVER SHEET
-1	
2	INDEX OF SHEETS / STATE STANDARDS
3-5	SUMMARY OF QUANTITIES
6-8	GENERAL NOTES
9-22	TYPICAL SECTIONS
23-29	SCHEDULE OF QUANTITIES
30-32	BITUMINOUS SCHEDULE
33-36	PATCHING SCHEDULE
37	DETAIL OF BITUMINOUS SHOULDER AT GUARD RAIL (DS 23.4)
38	PAVEMENT PATCHING FOR BITUMINOUS SURFACED PAVEMENT (DS 32.4)
39	DELINEATOR AND POST (DS 37.4)
40	AERIAL SPEED CHECK ZONES (DS46.4)
41	TYPICAL MARKING FOR PAINTED ISLANDS (DS 93.4)
42	SUBGRADE REPLACEMENT (DS 97.4)
43	BITUMINOUS APPROACHES AND MAILBOX RETURNS FOR TWO LIFT (3P) RESURFACING
	PROJECTS (DS 47.2)
44	TRAFFIC CONTROL AND PROTECTION AT TURN BAYS (TO REMAIN OPEN TO TRAFFIC) (DS 94.2)
45	TRAFFIC CONTROL AND PROTECTION FOR RAMPS (DS 95.2)
46-47	TYPICAL PAVEMENT MARKINGS (DS 41.1)
48	PAINTING DETAILS (DS 44.1)

STATE STANDARDS

000001-04	STANDARD SYMBOLS, ABBREVIATIONS, AND PATTERNS
001006	DECIMAL OF AN INCH AND A FOOT
420701-01	PAVEMENT FABRIC
442101-05	CLASS B PATCHES
442201-01	CLASS C AND D PATCHES
606001-02	CONCRETE CURB TYPE B AND COMBINATION CONCRETE CURB AND GUTTI
630001-05	STEEL PLATE BEAM GUARDRAIL
630201-03	PCC/BITUMINOUS STABILIZATION AT STEEL PLATE BEAM GUARDRAIL
630301-03	SHOULDER WIDENING FOR TYPE 1, (SPECIAL) GUARDRAIL TERMINALS
631032-01	TRAFFIC BARRIER TERMINAL, TYPE 6A
635001	DELINEATORS
635006-02	REFLECTOR AND TERMINAL MARKER PLACEMENT
635011-01	REFLECTOR MARKER AND MOUNTING DETAILS
642001	SHOULDER RUMBLE STRIPS
701101-01	TYPICAL APPLICATION OF TRAFFIC CONTROL DEVICES
701411-03	TYPICAL APPLICATION OF TRAFFIC CONTROL DEVICES
701421~01	TYPICAL APPLICATION OF TRAFFIC CONTROL DEVICES
701426-02	TYPICAL APPLICATION OF TRAFFIC CONTROL DEVICES
701701-04	TYPICAL APPLICATION OF TRAFFIC CONTROL DEVICES
702001-05	TRAFFIC CONTROL DEVICES
720011 -	METAL POSTS FOR SIGNS, MARKERS AND DELINEATORS
780001-01	TYPICAL PAVEMENT MARKINGS
781001-02	TYPICAL APPLICATIONS RAISED REFLECTIVE PAVEMENT MARKERS
814001	CONCRETE HANDHOLES
886001	DECTOR LOOP INSTALLATIONS
886006	TYPICAL LAYOUT FOR DETECTION LOOPS

			-		
SEC.	COUNTY			SHEET NO.	i
(4.5)700	110000000	~~			
(4,5)KS_	MINNEBA	<u> </u>	48	3	
#64A18		1			Ė
	(4,5)RS	(4,5)RS WINNEBA	(4,5)RS WINNEBAGO	(4,5)RS WINNEBAGO 48	(4,5)RS WINNEBAGO 48 3

SUMMARY OF QUANTITIES

			CONTRACT #64A18		
		SUMMARY OF QUANTITIES	URBAN	1000-2A 80%fed	
CODE NUMBER		PAY ITEMS	UNIT	20% STATE	
20400800	FURNISHED EXCAVATI	ION	CU YD	97	
40600980	BITUMINOUS SURFACE	E REMOVAL - BUTT JOINT	SQ YD	5017	
40600200	BITUMINOUS MATERIA	LS (PRIME COAT)	TON	133.6	
40600300	AGGREGATE (PRIME C	COAT)	TON	700	
40600610	LEVELING BINDER (HA	ND METHOD), TYPE 1	TON	4	
40600895	CONSTRUCTING TEST	STRIP	EACH	2	
40600985	PORTLAND CEMENT C	ONCRETE SURFACE REMOVAL - BUTT JOINT	SQ YD	124	
40600990	TEMPORARY RAMP		SQ YD	1028	
40601000	BITUMINOUS REPLACE	EMENT OVER PATCHES	TON	428	
42001200	PAVEMENT FABRIC		SQ YD	542	
44000118	BITUMINOUS REMOVA	L OVER PATCHES 4 1/2"	SQ YD	1569	
44200276	PAVEMENT PATCHING	S, TYPE II	SQ YD	48	
44200278	PAVEMENT PATCHING	S, TYPE III	SQ YD	41	
44200280	PAVEMENT PATCHING	S, TYPE IV	- SQ YD	117	
44300200	STRIP REFLECTIVE CF	RACK CONTROL TREATMENT	FOOT	160	
44200934	CLASS B PATCHES, TY	/PE II, 8 INCH	SQ YD	254	
44200942	CLASS B PATCHES, TY	PE III, 8 INCH	SQ YD	172	
44200944	CLASS B PATCHES, TY	PEIV, 8 INCH	SQ YD	542	
44213200	SAW CUTS		FOOT	3809	
48101200	AGGREGATE SHOULD	ERS TYPE B	TON	2376	
	 	· · · · · · · · · · · · · · · · · · ·			

ROUTE NO.	SEC.	COUNTY	TOTAL SHEETS	SHEET NO.
F.A.P. 738	(4,5)RS	WINNEBAGO	48	4
CONTRACT	#64A18		I	1

SUMMARY OF QUANTITIES

				CONTRACT #64A18	
			SUMMARY OF QUANTITIES	URBAN	1000-ZA 80%fed
	CODE NUMBER		PAY ITEMS	UNIT	20% STATE
Ì	60603500	COMBINATION CONC	RETE CURB AND GUTTER, TYPE B-6.06	FOOT	232
ı					
*	63000000	STEEL PLATE BEAM	GUARD RAIL, TYPE A	FOOT	3050
ļ	63100087	TRAFFIC BARRIER TI	ERMINAL, TYPE 6A	EACH	24
ļ	63100169	TRAFFIC BARRIER TI	ERMINAL TYPE 1, SPECIAL (FLARED)	EACH	16
	63200305	STEEL PLATE BEAM	GUARD RAIL REMOVAL	FOOT	4419
	63500105	DELINEATORS		EACH	16
ŀ	64200105	SHOULDER RUMBLE	STRIP	FOOT	66110
	67000400	ENGINEER'S FIELD C	FFICE, TYPE A	CAL MO	4
	67100100	MOBILIZATION		L SUM	1
	70100310	TRAFFIC CONTROL	ND PROTECTION, STANDARD 701421	LSÚM	1
	70100420	TRAFFIC CONTROL A	AND PROTECTION, STANDARD 701411	EACH	4
	70102635	TRAFFIC CONTROL	AND PROTECTION, STANDARD 701701	LSUM	1
	70300100	SHORT TERM PAVEN	MENT MARKING	FOOT	16120
	70301000	WORK ZONE PAVEM	ENT MARKING REMOVAL	SQ FT	5373
*	78000100	THERMOPLASTIC PA	VEMENT MARKING-LETTERS AND SYMBOLS	SQ FT	1810
*	78000500	THERMOPLASTIC PA	VEMENT MARKING - LINE 8"	FOOT	3611
*	78000600	THERMOPLASTIC PA	VEMENT MARKING - LINE 12"	FOOT	2696
*	78000620	THERMOPLASTIC PA	VEMENT MARKING - LINE 18" .	. FOOT	. 72
*	78000650	THERMOPLASTIC PA	VEMENT MARKING - LINE 24"	FOOT	753
*	78008210	POLYUREA PAVEME	NT MARKING TYPE I - LINE 4"	FOOT	172560
*	78008230	 POLYUREA PAVEME	NT MARKING TYPE I - LINE 6"	FOOT	21570

I	ROUTE NO.	S€C.	COUNTY		TOTAL SHEETS	SHEET NO.	ĺ
Γ	F.A.P. 738	(4,5)RS	WINNEBAG	30	48	5	ı
K	CONTRACT	#64A18			1		ı

SUMMARY OF QUANTITIES

			<u>[COP</u>	IIRACI #04A16		بلي
			SUMMARY OF QUANTITIES	URBAN	1000-2A 80%fed	
	CODE NUMBER		PAY ITEMS	UNIT	20% STATE	
*	78008240	POLYUREA PAVEMEI	NT MARKING TYPE I - LINE 8"	FOOT	7854	
*	78100100	RAISED REFLECTIVE	PAVEMENT MARKER	EACH	950	
	78200410	GUARDRAIL MARKER	RS, TYPE A	EACH	38	
	78201000	TERMINAL MARKER	DIRECT APPLIED	EACH	16	
*	78300200	RAISED REFLECTIVE	PAVEMENT MARKER REMOVAL	EACH	940	
*	81400200	HEAVY-DUTY HANDI	OLE	EACH	2	
*	88600400	DETECTOR LOOP, SI	PECIAL	FOOT.	1200	
	895 <u>0</u> 2380	REMOVE EXISTING H	ANDHOLE	EACH	2	
	X4066414	BITUMINOUS CONCE	ETE SURFACE COURSE, SUPERPAVE, MIX "C", N50	TON	23376	
	X4066526	POLYMERIZED BITU	MINOUS CONCRETE SURFACE COURSE, SUPERPAVE, MIX "D", N7(TON	12660	
	X4066536	POLYMERIZED BITU	MINOUS CONCRETE SURFACE COURSE, SUPERPAVE, MIX "E", N70	TON	10980	
	X4066910	POLYMERIZED LEVE	LING BINDER (MACHINE METHOD), SUPERPAVE, N70	TON	15760	-
	X4409410	BITUMINOUS SURFA	CE REMOVAL 2 1/4 "	SQYD	18136	
	Z0013798	CONSTRUCTION LAY	OUT	LSUM	1	
	Z0017100	DOWEL BARS		EACH	1428	
	Z0028415	GEOTECHNICAL REII	NFORCEMENT	SQ YD	294	
	Z0028700	GRANULAR SUBGRA	DE REPLACEMENT	CUYD	50	
	Z0075300	TIE BARS * SPECIALTY ITEMS	•	EACH	263]
		C. LOWELL BEING				

64A18.gn

	•				_
ROUTE NO.	SEC.	COUNTY	TOTAL	SHEET	1
			SHEETS		
F.A.P. 738	(4,5)RS	WINNEBAGO	48	6	1
CONTRACT	#64A18				1

FAP Route 738 (IL 251) Section (4,5)RS Winnebago County Contract #64A18

GENERAL NOTES

The final top 100 mm (four inches) of soil in any right-of-way area disturbed by the Contractor must be capable of supporting vegetation. The soil must be from the A horizon (zero to 2' deep) of soil profiles of local soils.

The Contractor shall seed all disturbed areas within the project limits. Seeding Class 4 or 6 (modified) shall be used, except in front of properties where the grass will be mowed, then use Seeding, Class 1 (modified). Class 6 (modified) shall be used on front slopes and ditch bottoms. Class 4 shall be used behind Type A gutter, on all backslopes and areas behind the backslope, and beyond the toe of front slope on fill sections without ditches. This work will be included in the contract unit price per Cubic Meter (Cubic Yard) for FURNISHED EXCAVATION.

Fertilizer shall be applied to all disturbed areas and incorporated into the seedbed prior to seeding or placement of sod at the rate specified in Sections 250 and 252 of the Standard Specifications. This work shall be included in the cost of FURNISHED EXCAVATION.

Mulch Method II shall be applied over all seeded areas. This shall be included in the cost of the FURNISHED EXCAVATION.

Closed expansion joints on jointed pavements shall be re-established during the patching operations. Class B Patches - when the pavement requires patching at the location of the expansion joint, a new joint should be established using a dowelled expansion patch as shown on Highway Standard 442101. When the joint is closed, but does not require patching, an expansion joint may be formed by sawing the pavement and filling the saw cut with a preformed expansion joint filler meeting the requirements of Section 1051 of the Standard Specifications as shown on Standard 420001.

All mandatory joint sealing for Class A, Class B, and Class B (Hinge Jointed) patches as shown on the plans will not be measured for payment. Optional sawing of the joint for the sealant reservoir will not be measured for payment.

The Engineer reserves the right to check all patches for smoothness by the use of a 10' rolling straight edge set to a 3/16" tolerance in the wheel paths. Any patch areas higher than 3/16" must be ground smooth with an approved grinding device consisting of multiple saws. The use of bushhammer or other impact devices will not be permitted. Any patch with depressions greater than 3/16" shall be repaired in a manner approved by the Engineer.

The mandatory saw cuts for pavement patching are:

<u>Class B Patch</u>: Cut two transverse saw cuts outlining the patch and one transverse pressure relief saw cut. The longitudinal edges of the patch shall be cut full depth. When the patch is adjacent to a pcc shoulder, two saw cuts along the shoulder will be required.

The mandatory saw cuts will be paid for at the contract unit price per Meter (Foot) for SAW CUTS.

The minimum patch dimension for full-depth patches will be 1.2 m (four feet) and half-lane width. Half-lane patches shall be confined to the outside edges of the pavement.

64A18.gn

ROUTE NO.	SEC.	COUNTY	TOTAL	SHEET
F.A.P. 738	(4,5)RS	WINNEBAGO	48	7
CONTRACT	#64A18		1	

FAP Route 738 (IL 251) Section (4,5)RS Winnebago County Contract #64A18

Milling machines on this project shall be capable of removing a layer of bituminous a minimum 12' wide and 2-1/4 inches in depth in a single pass, or using a 7' milling machine with electronic grade control.

The following Mixture Requirements are applicable for this project:

Mixture Uses(s):	Surface	Surface	Level Binder	Shoulders (Top Lift)	Binder
PG:	SBS 70-22	SBS 70-22	SBS 70-22	PG 58-22	PG 64-22
RAP%: (Max)	0%	0%	0%	50%	15%
Design Air Voids	4.2% @ N70	4.2% @ N70	4.2% @ N70	3.0% @ N50	4.2% @ N70
Mixture Composition (Gradation Mixture)	IL 9.5 or 12.5	IL 9.5 or 12.5	1L, 9.5	IL 9.5 or 12.5	IL 19.0
Friction Aggregate	D	E ·	N/A	С	N/A
20 Year ESAL	8.5	8.5	N/A	N/A	N/A

The Contractor will be required to furnish 140 mm (5 1/2") high brass stencils as approved by the Engineer and install stationing at 250' intervals. Stationing shall be placed on both lanes of 2-lane highways and on the outside lanes in both directions on 4-lane highways. The stations shall be placed 150 mm (6") inside the pavement marking edge so they can be read from the shoulder. This work will be included in the cost of the final pavement surface.

Reflective Crack Control shall be placed on the existing surface prior to any resurfacing, unless pavement is milled then it will be placed on the binder course.

Install rumble strips in all shoulders in accordance with State Standard 642001. Rumble Strips shall be placed on shoulders on both sides of the pavement.

Temporary tapers shall be constructed on all bridges when the adjacent resurfacing cannot be placed before winter. Quantities have been included in the plans for a 1 to 360 V/H (30' to 1") taper on Interstate and 1 to 240 V/H (20' to 1") taper on all other highways. The taper shall be removed before resurfacing and will be paid for as BITUMINOUS SURFACE REMOVAL (VARIABLE DEPTH).

Embankment quantities for the construction of the Traffic Barrier Terminals as shown in the plans are included in quantities for Furnished Excavation.

The Contractor shall supply the Resident Engineer with the manufacturer's installation requirements for the type of Steel Plate Beam Guardrail Terminal Type 1 Special (Tangent) or Steel Plate Beam Guardrail Terminal Type I Special (Flared).

One 16d galvanized nail shall be used to toe nail the wood block out to the wood post on all Traffic Barrier Terminal Type I Specials.

Delineators shall be installed as shown in Standard 635001, except that the post shall be rotated 180° and only metal-backed delineators shall be permitted.

Delineators shall be placed at the ends of approach guardrail terminal sections, and at each headwall or end section of AR Culverts. This work will be paid for at the contract unit price each for DELINEATORS.

64A18.gn

ROUTE NO.	SEC.	COUNTY		TOTAL SHEETS	
F.A.P. 738	(4,5)RS	WINNEBAGO	١.	48	8
CONTRACT	#64A18	•			

FAP Route 738 (IL 251) Section (4,5)RS Winnebago County Contract #64A18

Pavement Marking shall be done according to Standard 780001, except as follows:

- . 1. All words, such as ONLY, shall be 2.4 m (8 feet) high.
- 2. All non-freeway arrows shall be the large size.
- 3. The distance between yellow no-passing lines shall be 200 mm (8"), not 180 mm (7") as shown in the detail of Typical Lane and Edge Lines.

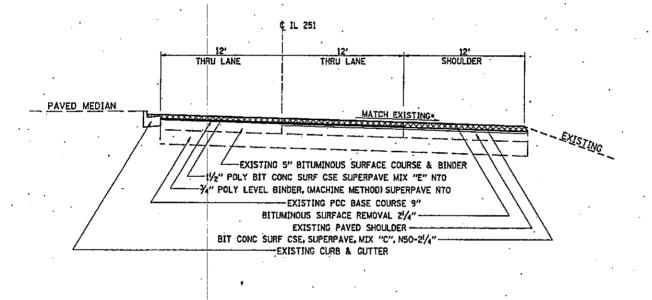
The contractor shall layout stations for the project using stationing on the plans. Also separate stationing shall be staked for the stamping of stationing in the pavement based on new stationing. The horizontal control for new stationing for the pavement stamping will be supplied at the preconstruction meeting. The layout of the stationing can be done with a wheel or tape and shall be adjusted according to the stations at existing culverts or side roads and streets. The cost of stationing shall be included in the cost of the CONSTRUCTION LAYOUT.

The Contractor shall be responsible for protecting utility property during construction operations as outlined in Article 107.31 of the Standard Specifications. A minimum of 48 hours advance notice is required for non-emergency work. The JULIE number is 800-892-0123.

Existing conduits in handholes shall be salvaged and reused. Any conduits damaged by the Contractor shall be replaced at the Contractor's expense. Any conduit necessary to connect existing conduit to the heavy duty handhole shall be incidental to the pay item HEAVY DUTY HANDHOLE.

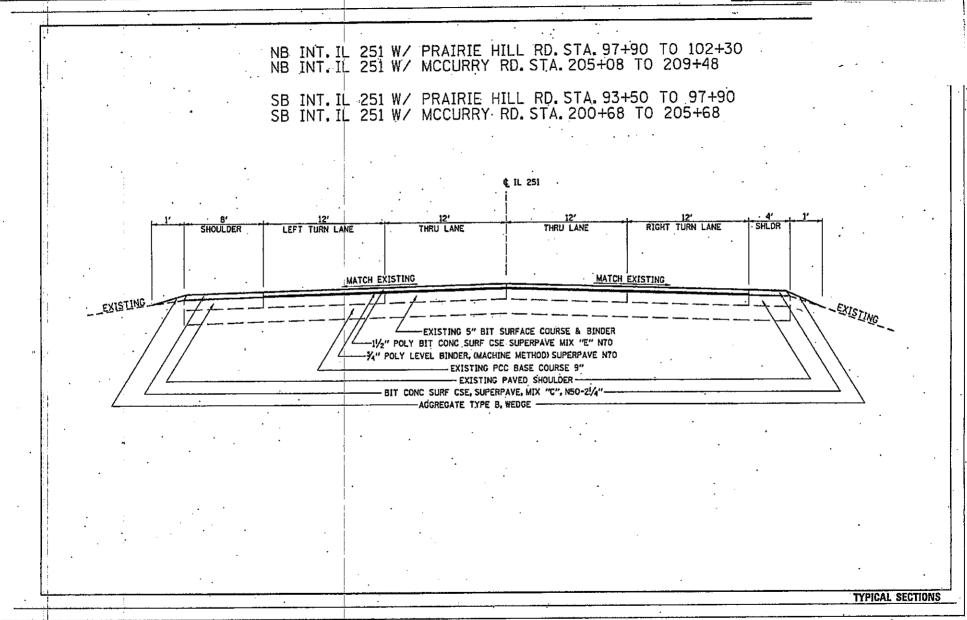
ROUTE NO.	SEC.	COUNTY	TOTAL	SHEET NO.
F.A.P. 738	(4,5)RS	WINNEBAGO	48	9
CONTRACT #64A18				

NB IL 251 STA. 21+60 TO 30+75 SB IL 251 STA. 21+60 TO 30+75



. MIN. /8" PER FOOT CROSS-SLOPE

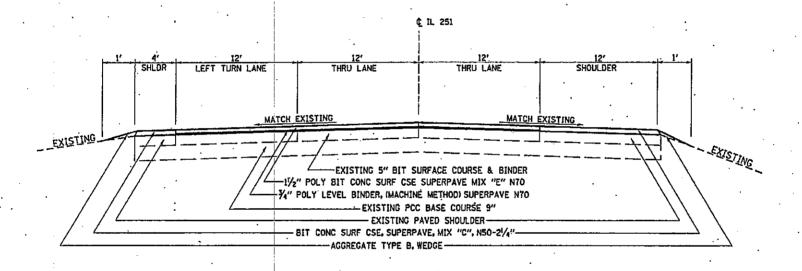
ROUTE NO.	SEC.	COUNTY	TOTAL	SHEET NO.	
F.A.P. 738	(4,5)RS	WINNEBAGO	48	10	
CONTRACT	#64A18]-



ROUTE NO.	SEC.	COUNTY	TOTAL SHEETS	SHEET NO.	
F.A.P. 738	(4,5)RS	WINNEBAGO	48	11	
CONTRACT	#64A18]_

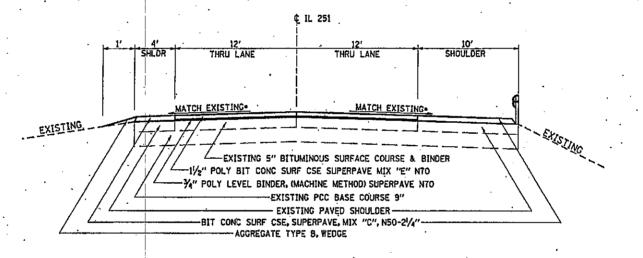
TYPICAL SECTIONS

NB INT. IL 251 W/ PRAIRIE ROSE RD. STA. 226+51 TO 230+91 SB INT. IL 251 W/ PRAIRIE ROSE RD. STA. 222+11 TO 226+51



ROUTE NO.	SEC.	COUNTY	TOTAL SHEETS	SHEET NO.	
F.A.P. 738	(4,5)RS	WINNEBAGO	48	12	
CONTRACT	#64A18				-

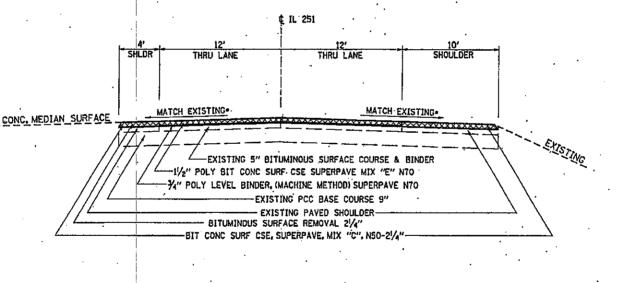
IL 251 NB STA. 354+35 TO 393+56 NB STA. 411+88 TO 429+85 NB STA. 434+25 TO 453+00 IL 251 SB STA. 349+95 TO 389+16 SB STA. 393+56 TO 394+78 SB STA. 429+85 TO 453+00 SB STA. 411+88 TO 425+45



. MIN. 1/8" PER FOOT CROSS SLOPE

ROUTE NO.	SEC.	COUNTY	TOTAL	SHEET NO.
F.A.P. 738	(4,5)RS	WINNEBAGO	48	13
CONTRACT	#84A18			

NB & SB IL 251 403+35 TO 411+88

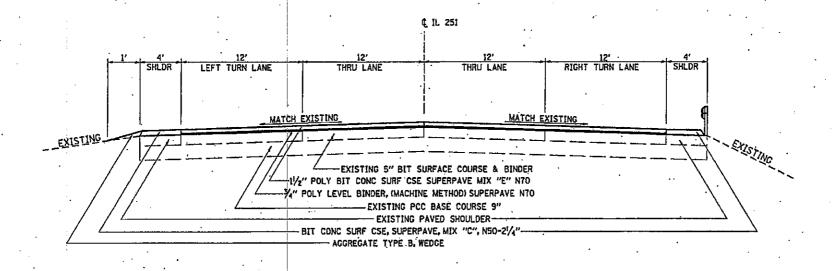


| MIN. 1/8" PER FOOT CROSS SLOPE

ROUTE NO.	·SEC.	COUNTY	TOTAL SHEETS	
F.A.P. 738	(4,5)RS	WINNEBAGO	48	14
CONTRACT	#64A18			

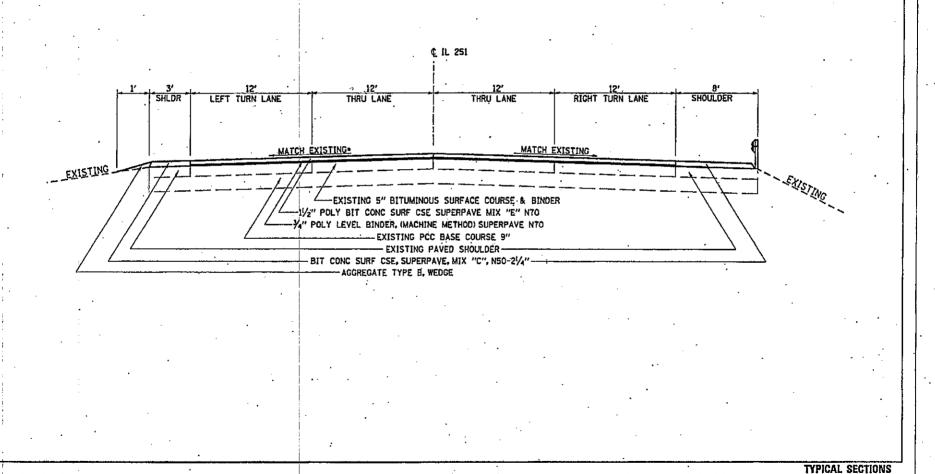
NB INT. IL 251 W/ CHENEY DR. STA. 44+07 TO 48+47 NB INT. IL 251 W/ SWANSON RD STA. 393+56 TO 394+78 NB INT. IL 251 W/ FOREST HILLS STA. 429+85 TO 434+25

SB INT. IL 251 W/ CHENEY DR. STA. 39+67 TO 44+07 SB INT. IL 251 W/ SWANSON RD STA. 389+16 TO 393+56 SB INT. IL 251 W/ FOREST HILLS STA. 425+45 TO 429+85



ROUTE NO.	SEC.	COUNTY		TOTAL SHEETS	SHEET NO.
F.A.P. 738	(4,5)RS	WINNEBAGO)	48	15
CONTRACT	#64A18				

NB INT. IL 251 W/ MCDONALD RD STA. 349+95 TO 354+35 SB INT. IL 251 W/ MCDONALD RD STA. 345+55 TO 349+95

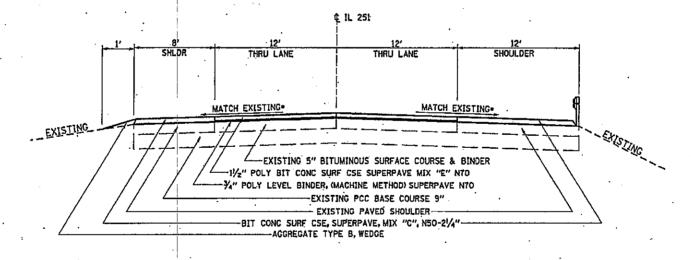


ROUTE NO.	SEC.	COUNTY		TOTAL	SHEET	ŀ
F.A.P. 738				48	16	ĺ
CONTRACT	#64A18		_7			-

TYPICAL SECTIONS

NB IL 251: STA. 30+75 TO 44+07 STA. 48+47 TO 97+90 STA. 102+30 TO 142+45 STA. 146+71 TO 149+96 STA. 151+90 TO 187+20 STA. 188+40 TO 205+08 STA. 209+48 TO 226+51 STA. 230+91 TO 252+56 STA. 256+96 TO 265+03 STA. 266+63 TO 283+60 STA. 288+00 TO 299+45 STA. 300+45 TO 313+65 STA. 318+05 TO 333+14 STA. 337+54 TO 349+95

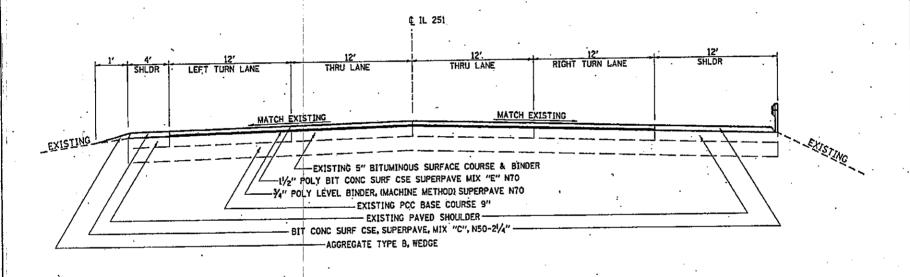
SB IL 251: STA. 30+75 TO 39+67 STA. 44+07 TO 43+50 STA. 97+90 TO 200+68 STA. 205+08 TO 222+11 STA. 226+51 TO 248+16 STA. 252+56 TO 279+20 STA. 283+60 TO 309+25 STA. 313+65 TO 328+74 STA. 333+14 TO 345+55



• MIN. 1/8" PER FOOT CROSS SLOPE

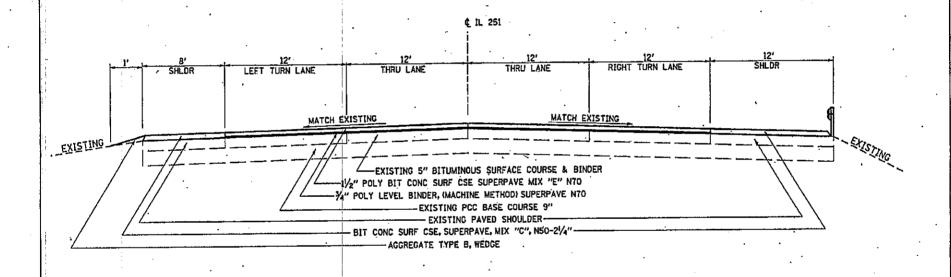
ROUTE NO.	ŞEC.	COUNTY	TOTAL	SHEET NO.
F.A.P. 738	(4,5)RS	WINNEBAGO	48	17
CONTRACT			'	

NB INT.IL 251 W/ SUNSET LANE STA. 333+14 TO 337+54 SB INT.IL 251 W/ SUNSET LANE STA. 328+74 TO 333+14



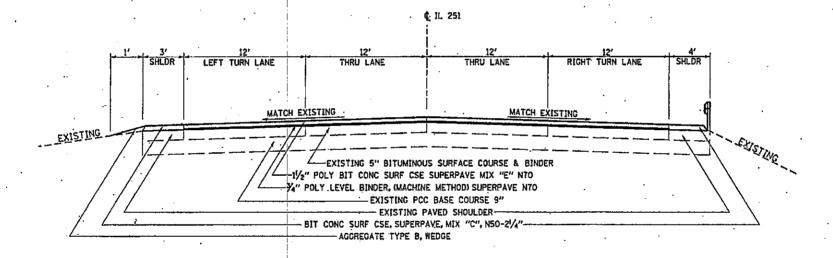
ROUTE NO.	SEC.	COUNTY	TOTAL SHEETS	SHEET NO.	
F.A.P. 738	(4,5)RS	WINNEBAGO	48	18	
CONTRACT	#64A18		L	L	ľ

NB INT. IL 251 W/ BRIDGE STREET STA. 313+65 TO 318+05 SB INT. IL 251 W/ BRIDGE STREET STA. 309+25 TO 313+65



ROUTE NO.	SEC.	COUNTY	TOTAL SHEETS	SHEET NO.
F.A.P. 738	(4,5)RS	WINNEBAGO	48	- 19
CONTRACT	#64A18			

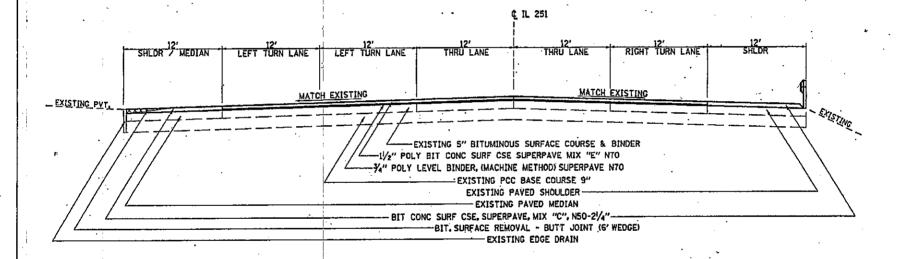
NB INT. IL 251 W/ WILLIAMS DR. STA. 283+60 TO 288+00 SB INT. IL 251 W/ WILLIAMS DR. STA. 279+20 TO 283+60



ROUTE NO.	SEC.	COUNTY		TOTAL SHEETS	SHEET NO.	
F.A.P. 738	(4,5)RS	WINNEBAGO	<u> </u>	48	20 .]
CONTRACT]-

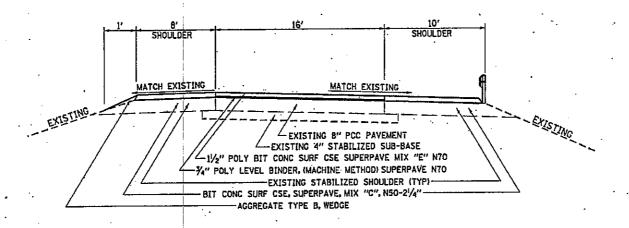
TYPICAL SECTIONS

NB INT. IL 251 W/ HONONEGAH RD. STA. 252+56 TO 256+96 SB INT. IL 251 W/ HONONEGAH RD. STA. 248+16 TO 252+56



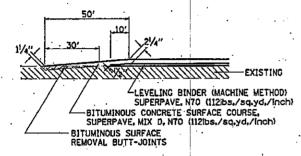
ROUTE NO.	SEC.	COUNTY	TOTAL SHEETS	SHEET NO.
F.A.P. 738	(4,5)RS	WINNEBAGO	48	21
CONTRACT	#64A18		1	

NB & SB RAMPS FROM IL 251 TO ROCKTON ROAD

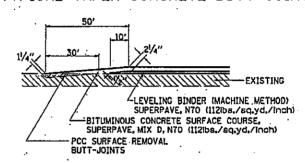


	ROUTE NO.	SEC.	COUNTY		TOTAL SHEETS	SHEET NO.	
	F.A.P. 738	(4,5)RS	WINNEBAGO]	48	22	l
.	CONTRACT	#64A18					Ŀ

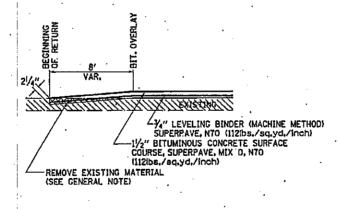
TYPICAL TAPER BITUMINOUS BUTT JOINT



IL 251
TYPICAL TAPER CONCRETE BUTT JOINT



IL 251 TYPICAL TAPER SIDE ROADS



■ MIN. 1/8" PER FOOT CROSS SLOPE

			SCHEDII	LE OF QUA	ANTITES	ROUTE NO.	SEC.	COUNTY
0040000	CIDALISMED :	EVONUATION	COLIEDO			F.A.P. 738	(4,5)RS	WINNEBAGO
20400800	CU. YD.	EXCAVATION LOCATION		OFFSET	REMARKS	CONTRACT	#64A18	
	2001-13-3	IL 251, SB		<u> </u>	I-BULARIA			
	8	STA. 139+82.0	TO 140+32.0	RT	FOR NEW GUARD RAIL	END SECTION	s	
	6	STA. 141+42.0	TO 141+92.0	ĿŤ	FOR NEW GUARD RAIL	END SECTION	IS	
	5	STA. 185+29,0	TO 185+79.0	RT	FOR NEW GUARD RAIL	END SECTION	S	
	8	STA. 184+11.0	TO 184+81.0	LT	FOR NEW GUARD RAIL	END SECTION	IS	
	8	STA. 262+64.0	TO 263+14.0	RT	FOR NEW GUARD RAIL	END SECTION	IS	·
	4	STA. 261+24.0	TO 261+74.0	' LT	FOR NEW GUARD RAIL	END SECTION	S	
	5	STA. 297+59.0	TO 298+09.0	RT	FOR NEW GUARD RAIL	END SECTION	IS	
	5	STA. 296+74.0	TO 297+24.0	LT	FOR NEW GUARD RAIL	END SECTION	S	
		<u>IL 251, NB</u>				,		
	8	STA. 148+91,5	TO 149+41.5	RT	FOR NEW GUARD RAIL	END SECTION	IS	
	5	STA. 148+29.0	TO 148+79.0	LT	FOR NEW GUARD RAIL			
	6 '	STA. 189+60.5	TO 190+10.5	RT	FOR NEW GUARD RAIL	END SECTION	s	
	5	STA. 190+85.5	TO 191+35,5	LT	FOR NEW GUARD RAIL			<i>.</i>
	8	STA. 268+46.0	TO 268+96.0	RT	FOR NEW GUARD RAIL			• .
	4	STA. 269+33.5	TO 269+83.5	LT	FOR NEW GUARD RAIL			·
•	8	STA. 301+65.5	TO 302+15.5	RT	FOR NEW GUARD RAIL			
	4	STA. 302+53,0	TO 303+03,0	L ፓ	FOR NEW GUARD RAIL	. END SECTION	15	
	97	TOTAL						
*******		En Alabin Israile	151		•			
40600610		ER (HAND METHO LOCATION	, , , , , , , , , , , , , , , , , , ,	OFFSET	REMARKS			
	Ton	IL 251		OLLACT .	VENNUTO			
	1	Rockton Rd On h	Zama	NB				
	1	Rockton Rd Off I	=	NB		·	•	
	1	Rockton Rd On I	•	SB				5
	1	Rockton Rd Off I	•	SB				
		TOTAL			-			
44300200	STRIP REFLI	ECTIVE CRACK C	ONTROL TREAT	TMENT	•			•
	FOOT	LOCATION		OFFSET	REMARKS			
		<u>JL 251</u>						•
	160	STA. 252+16		36''RT SB	Cracks - 2' apart x 80' (o	ng .		
	160	TOTAL						
						,		
60603500		ON CONCRETE CI	JRB AND GUTT					
	FOOT	LOCATION		OFFSET	REMARKS			
	400	<u> _251</u>	-	RT	REPLACE C&G AROUN	ים אבמוגאו פמ	ITH CIPE	
	132 90	STA. 313+25.0 STA. 313+25.0		LT	REPLACE C&G AROUN	-		
	10	STA. 313+25.0		LT	REPLACE C&G AROUN			
		TOTAL			THE ENDE OGG THOST	10 MC011 11 11 11 11 11 11 11 11 11 11 11 11	,,,,,,,,,,,	
63000000	STEEL PLAT	E BEAM GUARD	RAIL. TYPE A				•	
	FOOT	LOCATION		OFFSET	REMARKS			•
		IL 251. SB						
	162.5	STA. 140+32.0	TO 141+94.5	RT				
	50	STA. 141+92.0	TO 142+42.0	LT				
	262.5	STA. 147+16.0	TO 149+58.0	RT		·		
	250	STA. 147+91.0	TO 149+58.0	LT	•			
	100	STA. 185+79.0		RT				
	200 1	STA. 184+61.0	TO-188+61.0	LT	÷			
	150	STA. 263+14.0	TO 264+64.0	RT				٠,
	250	STA. 261+74.0	TO 264+24.0	LT				
	87.5	STA. 298+09.0	TO 298+96.5	RT				
	175	STA. 297+24.0	TO 298+99.0	LT				
	#m==	IL 251.NB	TO 440104 7	, pr	•			
	187.5	STA. 147+04.0	TO 148+91.5	RT				
	125.0	STA. 147+04.0	TO 148+29.0 TO 152+35.5	LT BT				
	12.5 97.5	STA. 152+23.0		rt Lt			•	•
	87.5 87.5	STA. 152+23.0 STA. 188+73.0	TO 153+10,5 TO 189+60,5	·RT		•		
	212.5	STA. 188+73.0	TO 109+66.5	LT	•			
	150	STA. 266+96.0	TO 268+46.0	RT		•		
	237.5	STA. 266+96,0	TO 269+33.5	LT				

RT LT

STA, 300+78,0 TO 301+85.5 STA, 300+78,0 TO 302+53,0

87.5 175

3050

TOTAL.

SCHEDULE OF QUANTITES SCHEDULE OF QUANTITES F.A.P. 738 (4,5)RS WINNEBAGO 48 24 CONTRACT #64A18 EACH LOCATION OFFSET REMARKS

			COLIED	LL U. U	DAMIIIEO
63100087	TRAFFIC B	ARRIER TERMINAL	TYPE 6A		
	EACH	LOCATION		OFFSET	REMARKS
		<u>IL 251, SB</u>			
	1	STA. 141+94.5	TO 142+27.5	RT	
	1	STA. 142+42.0	TO 142+75.0	ĻŢ	
	1	STA. 146+83.0	TO 147+16.0	RT	-
	1	STA. 147+58.0	TO 147+91.0	LT	
	1	STA. 149+58.0	TO 149+91.0	RT	
	1	STA. 149+58,0	TO 149+91.0	LT	
	1	STA. 186+79,0	TO 187+12.0	RT '	
	1	STA. 186+61,0	TO 186+94.0	LT	
	1	STA. 264+64.0	TO 264+97.0	RT	
	1	STA. 264+24,0	TO 284+57,0	LT	
	1	STA. 298+96.5	TO 299+29,5	RT	
	1 .	STA. 298+99.0	TO 299+32.0	LT	
		IL 251. NB			
	1	STA, 146+71.0	TO 147+04.0	RT	
	. 1	STA. 146+71.0	TO 147+04.0	LT	•
	1	STA. 151+90,0	TO 152+23.0	RT	
	1	STA. 151+90.0	TO 152+23.0	LT	
	1	STA. 152+35,5	TO 152+68.5	RT	
	1	STA. 153+10.5	TO 153+43.5	LT	
	1	STA. 188+40.0	TO 188+73.0	RT	
	1	STA. 188+40.0	·TO 188+73.0	LT	-
	• 1	STA. 266+63.0	TO 266+98.0	RT	
	1	STA. 266+63.0	TO 268+98.0	LT ·	•
	1	STA, 300+45,0	TO 300+78.0	RT .	
	1	STA. 300+45,0	TO 300+78.0	LT	
	24	TOTAL			

63100169	TRAFFIC BA	ARRIER TERMINAL	TYPE 1. S	PECIAL (FLA	RED)
	EACH	LOCATION		OFFSET	REMARKS
		<u>II. 251. SB</u>			
	1	STA, 139+82.0	TO 140+32.0	RT	
	1	STA. 141+42.0	TO 141+92.0	LT	
	· 1	STA. 185+29.0	TO 185+79.0	RT	
	1	STA, 184+11.0	TO 184+61.0	LT	
,	1	STA. 262+64.0	TO 263+14.0	RT	
	1	STA. 261+24,0	TO 261+74.0	LT	
	1	STA. 297+59.0	TO 298+09.0	RT	
	1	STA. 296+74,0	TO 297+24.0	LT	
		11.251. NB			•
	1	STA. 148+91.5	TO 149+41.5	RT	·
	1	STA. 148+29.0	TO 148+79.0	LT	
	1	STA. 189+60.5	TO 190+10.5	RT	
	1	STA. 190+85.5	TO 191+35.5	LT	
	1	STA. 268+46.0	TO 268+96.0	RT	
	1	STA. 269+33.5	TO 269+83.5	LT	
	1	STA. 301+65.5	TO 302+15.5	RT	
	<u>, 1</u>	STA. 302+53.0	TO 303+03.0	LT	•
	40	TOTAL		•	

STEEL PLATE BEAM GUARD RAIL REMOVAL FOOT LOCATION DFFSET REMARKS L251. SB 237.5 STA 139+90.0 TO 142+27.5 RT 125 STA 141+50.0 TO 142+75.0 LT 325 STA 146+66.0 TO 149+91.0 RT 250 STA 147+41.0 TO 149+91.0 LT 176 STA 165+37.0 TO 187+12.0 RT 225 STA 164+19.0 TO 186+94.0 LT 225 STA 262+72.0 TO 264+97.0 RT 325 STA 261+32.0 TO 294+20.5 RT 162.5 STA 297+67.0 TO 299+20.5 RT 250 STA 296+82.0 TO 299+32.0 LT 176 17						
IL_251_SB	63200 305	STEELPLAT	E BEAM GUARD	RAIL REMOVAL	•	
237.5 STA 130+90.0 TO 142+27.5 RT 125 STA 141+50.0 TO 142+75.0 LT 325 STA 146+66.0 TO 149+91.0 RT 250 STA 147+41.0 TO 149+91.0 LT 176 STA 185+37.0 TO 187+12.0 RT 276 STA 184+19.0 TO 186+94.0 LT 225 STA 262+72.0 TO 264+97.0 RT 325 STA 261+32.0 TO 264+57.0 LT 182.5 STA 297+67.0 TO 299+29.5 RT		FOOT	LOCATION		OFFSET	REMARKS
125 STA 141+50.0 TO 142+75.0 LT 325 STA 146+66.0 TO 149+91.0 RT 250 STA 147+41.0 TO 149+91.0 LT 176 STA 185+37.0 TO 187+12.0 RT 276 STA 184+19.0 TO 186+94.0 LT 225 STA 262+72.0 TO 264+97.0 RT 325 STA 261+32.0 TO 264+57.0 LT 182.5 STA 297+67.0 TO 299+29.5 RT			<u>J., 251, SB</u>			
325 STA 146+66.0 TO 149+91.0 RT 250 STA 147+41.0 TO 149+91.0 LT 176 STA 185+37.0 TO 187+12.0 RT 276 STA 184+19.0 TO 186+94.0 LT 225 STA 262+72.0 TO 264+97.0 RT 325 STA 261+32.0 TO 264+57.0 LT 182.5 STA 297+67.0 TO 299+29.5 RT		237.5	STA 139+90.0	TO 142+27.5	RT	
250 STA 147+41.0 TO 149+91.0 LT 176 STA 185+37.0 TO 187+12.0 RT 276 STA 184+19.0 TO 186+94.0 LT 225 STA 262+72.0 TO 264+97.0 RT 325 STA 261+32.0 TO 264+57.0 LT 182.5 STA 297+67.0 TO 299+29.5 RT		125	STA 141+50.0	TO 142+75.0	LT .	
176 STA 185+37.0 TO 187+12.0 RT 275 STA 184+19.0 TO 186+94.0 LT 225 STA 262+72.0 TO 264+97.0 RT 325 STA 261+32.0 TO 264+57.0 LT 182.5 STA 297+67.0 TO 299+29.5 RT		325	STA 146+66.0	TO 149+91.0	RT	
275 STA 184+19.0 TO 186+84.0 LT 225 STA 262+72.0 TO 264+97.0 RT 325 STA 261+32.0 TO 264+57.0 LT 162.5 STA 297+67.0 TO 299+29.5 RT		250	STA 147+41.0	TO 149+91.0	LT	
225 STA 262+72.0 TO 264+97.0 RT 325 STA 261+32.0 TO 264+57.0 LT 162.5 STA 297+67.0 TO 299+29.5 RT		175	STA 185+37.0	TO 187+12.0	RT	
325 STA 261+32.0 TO 264+57.0 LT 182.5 STA 297+67.0 TO 299+29.5 RT		275	STA 184+19.0	TO 186+94.0	LT	
162.5 STA 297+67.0 TO 299+29.5 RT		225	STA 262+72.0	TO 264+97.0	RT	
		325	STA 261+32.0	TD 264+57.0	LT	
250 STA 206482.0 TO 200492.0 LT		162.5	STA 297+67.0	TO 299+29.5	RT	
LOU OIN AGTORN TO RESTORM ET		250	STA 296+82.0	TO 299+32.0	LT	
<u>JL 251, NB</u>			<u>JL 251, NB</u>			
262.5 STA 148+71.0 TO 149+33.5 RT		262.5	STA 148+71.0	TO 149+33.5	RT	
200 STA 146+71.0 TO 148+71.0 LT	_	200	STA 146+71.0	TO 148+71.0	LT	
82.5 STA 151+90.0 TO 152+52.5 RT	•	62.5	STA 151+90.0	TO 152+52.5	RT	
143.75 STA 151+90.0 TO 153+33.8 LT		143.75	STA 151+90.0	TO 153+33.8	LT	
162.5 STA 188+40.0 TO 190+02.5 RT		162.5	STA 188+40.0	TO 190+02.5	RT	
287.5 STA 188+40.0 TO 191+27.5 LT		287.5	STA 188+40.0	TO 191+27.5	LT	
225 STA 266+63.0 TO 268+88.0 RT		225	STA 266+63.0	TO 268+88.0	RT	
313 STA 266+63.0 TO 269+75.5 LT		313	STA 266+63.0	TO 269+75.5	LT	
163 STA 300+45.0 TD 302+07.5 RT		163	STA 300+45.0	TO 302+07.5	RT	
250 STA 300+45.0 TO 302+95.0 LT		250	STA 300+45.0	TO 302+95.0	LT	

						ROUTE NO.	SEC.	т
	<u>-</u>	•	SCHEDU	ILE OF Q	UANTITES			╀
83500105	DELINEATO	ORS	•			F.A.P. 738 CONTRACT	(4,5)RS	╁
	EACH	LOCATION		OFFSET	REMARKS			_
		IL 251. SB						
	1	STA. 139+82.0	TO 140+32.0	RT				
	1	STA. 141+42.0	TO 141+92.0	LT				
	1	STA. 185+29.0	TO 185+79.0	RT .				
	1	STA. 184+11.0	TO 184+81.0	LT	•	-		
	1	STA. 262+64.0	TO 263+14.0	RT				
	1	STA. 261+24.0	TO 281+74.0	LT				
	1	STA. 297+59.0	TO 298+09.0	RT				
	1	STA. 296+74.0	TO 297+24.0	LT				
		IL 251, NB						
	1	STA. 148+91.5	TO 149+41.5	RT		•		
	1	STA. 148+29.0	TO 148+79.0	LT		•		
	1	STA. 189+60.5	TO 190+10.5	RT				
	1	STA. 190+85.5	TO 191+35.5	LT.				
	1	STA, 268+46.0	TO 268+96.0	RT	•	•		
	1	STA. 269+33.5	TO 209+83.5	LT				
	1	STA. 301+65.5	TO 302+15.5	RT				
	1	STA, 302+53.0	TO 303+03.0	LT				
	16	TOTAL.						
						. •		
64200105	SHOULDER	RUMBLE STRIP						
	FOOT	LOCATION	•	OFFSET	REMARKS .	•		
		<u>JL 251</u>	•					
	33275	STA, 21+60.0	TO 354+35,0	NB	TYPICAL ON 12' SHOUL			٠.
	32835	STA. 21+60.0	TO 349+95.0	SB	TYPICAL ON 12' SHOUL	DER ·		
	66110	TOTAL .	-					
٠.						• .		
70300100		<u>RM PAVEMENT MA</u>	RKING					
	FOOT	LOCATION		OFFSET	REMARKS	•		
		<u>IL 251</u>						
	8080	STA, 21+60.0	TO 453+00.0	NB	CENTERLINE AND SHO			
	8080	STA. 21+60.0	TO 453+00.0	`SB	CENTERLINE AND SHO	BLDERS		
	16120	TOTAL						
			MILLO DENICI	17		•		
70301000		NE PAVEMENT MAI	KING KEMOVA		DEMARKÉ			
	SQ.FI	LOCATION		OFFSET	REMARKS			
	000-	IL 251	TO 450.000	MD	CENTERLINE AND SHO	III nepe		
	2587	STA. 21+80.0	TO 453+00.0	NB SB	CENTERLINE AND SHO			
	2687	_ STA. 21+80.0	TO 453+00.0	9D	CENTERCINE AND SHO	DEDENG		

5373

TOTAL

WINNEBAGO

SCHEDULE OF QUANTITES

ROUTE NO.	SEC.	COUNTY	TOTAL	SHEET NO.
F.A.P. 738		WINNEBAGO	48	26
CONTRACT	#64A18			

SQ. FT.	LASTIC PAVEMENT MARI	OFFSET	REMARKS
	IL-251		
31.2	STA. 22+10	1.T & RT NB	LT & RT Arrow (Int. IL 251 & IL 75)
41.6	STA, 22+90	LT & RT NB	"ONLY" (Int. IL 251 & IL 75)
31.2	STA. 23+B5	LT & RT NB	LT & RT Arrow (Int. 1L 251 & IL 75)
31.2	STA. 35+00	LT & RT SB	LT & RT Arrow (Int. IL. 251 & Chency Drive)
41.6	STA. 36+10	LT & RT SB	"ONLY" (Int. IL 251 & Cheney Drive)
31.2	STA. 37+10	LT & RT SB	LT & RT Arrow (Int. IL 251 & Chency Drive)
31.2	STA. 38+80	LT & RT NB	LT & RT Arrow (Int. IL 251 & Cheney Drive)
41.6	STA, 39+90	LT&RT NB	"ONLY" (int. il. 251 & Cheney Drive)
31.2	STA. 40+90	LT & RT NB	LT & RT Arrow (Int. IL 251 & Cheney Drive)
31.2	STA. 87+50	LT & RT SB	LT & RT Arrow (Int. IL 251 & Prairie Hill Rd)
41.6	STA. 88+40	LT & RT SB	"ONLY" (Int. IL 251 & Prairie Hill Rd)
31.2	STA. 89+35	LT & RT SB	LT & RT Arrow (Int. IL 251 & Prairie Hill Rd)
31.2	STA. 93+25	LT & RT NB	LT & RT Arrow (Int. II. 251 & Prairie Hill Rd)
41.6	STA. 94+10	LT & RT NB	"ONLY" (Int. It. 251 & Prairie Hill Rd)
31.2	STA. 95+00	LT&RT NB	LT & RT Arrow (Int. IL 251 & Prairie HIII Rd)
31.2	STA. 195+80	LT & RT SB	LT & RT Arrow (Int. IL 251 & McCurry Rd)
15.6	STA. 241+15	RT SB	RT Arrow (Int. IL 251 & Hononegah Rd)
15.6	STA. 241+50	LT SB	LT Arrow (Int. IL 251 & Hononegah Rd)
15.6	STA. 242+90	RT SB	LT Arrow (Int. IL 251 & Hononegah Rd)
31.2	STA. 243+50	RT EB	LT Arrow (Int. IL 251 & Hononegah Rd)
20.8	STA. 243+50	RT EB	"ONLY" (Int. IL 251 & Hononegah Rd)
46.8	STA. 243+50	LT WB	LT & RT Arrow (Int. IL 261 & Hononegah Rd)
20.8	STA. 243+50	LT WB	"ONLY" (Int. IL 251 & Hononegah Rd)
15.6	STA. 244+10	LT NB	LT Arrow (Int. II. 251 & Hononegah Rd)
31.2	STA. 245+50	RT NB	LT & RT Arrow (Int. IL 251 & Hononegah Rd)
41.6	STA. 246+50	RT NB	"ONLY" (int. IL 251 & Hononegah Rd)
31.2	STA. 247+50	RT NB	LT & RT Arrow (int. IL 251 & Hononegah Rd)
41.6	STA. 271+50	RT SB	"ONLY" (Int. IL 251 & Williams Drive)
31.2	STA. 272+50	RT SB	LT & RT Arrow (Int. IL 251 & Williams Drive)
15,6	STA. 275+10	LT NB	LT Arrow (Int. II. 251 & Williams Drive)
15.6	STA. 275+90	LT NB	RT Arrow (Int. IL 251 & Williams Drive)
20.8	STA. 276+00	LT NB	"ONLY" (Int. IL 251 & Williams Drive)
20.8	STA. 277+00	LT NB	"ONLY" (Int. IL 251 & Williams Drive)
15.6	STA. 277+20	LT NB	LT Arrow (Int. IL 251 & Williams Drive)
15.6	STA. 320+40	RT SB	RT Arrow (int. IL 251 & Sunset Lane)
20.8	STA. 321+40	RT SB	"ONLY" (int. IL 251 & Sunset Lane)
15.6	STA. 322+50	RT SB	RT Arrow (Int. IL 251 & Sunset Lane)
15.6	STA. 324+10	LT NB	LT Arrow (Int. IL 251 & Sunset Lane)
20.8	STA. 325+15	LT NB	"ONLY" (Int. IL 251 & Sunset Lane)
15.6	STA. 326+20	LT NB	LT Arrow (Int. IL 251 & Sunset Lane)
31,2	STA. 346+65	RT SB	LT & RT Arrow (Int. IL 251 & McDonald Rd)
41.6	STA. 347+65	RT SB	"ONLY" (Int. IL 251 & McDonald Rd)
31.2	STA. 348+75	RT SB	LT & RT Arrow (Int. IL 251 & McDonald Rd)
31,2	STA. 350+35	LT NB	LT & RT Arrow (int. IL 251 & McDonald Rd)
41,6	STA. 351+45	LT NB	"ONLY" (Int. IL 261 & McDonald Rd)
31.2	STA. 352+45	LT NB	LT & RT Arrow (Int. IL 251 & McDonald Rd)
31.2	STA. 390+26	RT SB	LT & RT Arrow (Int. IL 251 & Swanson Rd)
41.6	STA, 391+26	RT SB	"ONLY" (Int. II. 251 & Swanson Rd)
31,2	STA. 392+36	, RT SB	LT & RT Arrow (Int. IL 251 & Swanson Rd)
31.2	STA. 393+96	LT NB	LT & RT Arrow (Int. IL 251 & Swanson Rd)
41.6	STA. 395+06	, LT NB	"ONLY" (Int. IL 251 & Swanson Rd)
31.2	STA. 396+08	LT NB	LT & RT Arrow (int. It. 251 & Swanson Rd)
31.2	STA. 426+55	RT SB	LT & RT Arrow (Int. IL 251 & Forest Hills Rd)
41.6	STA. 427+55	RT SB	"ONLY" (Int. IL 251 & Forest Hills Rd)
31.2	STA. 428+65	RT SB	LT & RT Arrow (Int. IL 251 & Forest Hills Rd)
26	STA. 429+27	LT WB	STRAIGHT/RT Combo Arrow (Int. IL 251 & Forest Hills Ro
15.6	STA. 429+39	LT WB	LT Arrow (Int. IL 251 & Forest Hills Rd)
15.6	STA, 429+51	RT EB	LT Arrow (Int. IL 251 & Forest Hills Rd)
26	STA. 429+63	RT EB	STRAIGHT/RT Combo Arrow (Int. IL 251 & Forest Hills Ro
31,2	STA. 430+25	LT NB	LT & RT Arrow (Int. IL 261 & Forest Hills Rd)
41.6	STA. 431+35	· LT NB	"ONLY" (Int. IL 251 & Forest Hills Rd)
31.2	STA. 432+35	LT NB	LT & RT Arrow (Int. IL 251 & Forest Hills Rd)
- I		F-1 14D	ver a new a group do most on a opening 1800 and

78000500 THERMOPLASTIC PAVEMENT MARKING - LINE 8"

FOOT	LOCATION		OFFSET	•	REMARKS
	<u>JL 251</u>				
841	STA, 91+35		LT & RT		Islands @'Int. IL 251 & Prairie HIII Rd.
905	STA. 197+40		LT & RT		Islands @ Int. IL 251 & McCurry Rd.
75 0	STA. 243+50	•	LT & RT		islands @ int. IL 251 & Hononegah Rd.
918	STA. 274+25		1.T & RT		Islands @ Int. IL 251 & Williams Dr.
100	STA. 391+98	TO 392+46	ŖŢ	SB	Tum Lane @ Int. IL 251 & Swanson Rd.
100	STA. 393+86	TO:394±36	LT	NB:	Turn Lane @ Int. IL 251 & Swanson Rd.
3611	TOTAL				1.

							ROUTE NO.	I SEC. I	COUNTY
			SCHEDI	II E OE	OH	ANTITES		<u> </u>	
							F.A.P. 738		WINNEBAGO
	eurosanii.	LOTIO DAVITATELO	Chianguio II	UE 400		•	CONTRACT	#04A181	
78000600	FOOT	LASTIC PAVEMENT LOCATION	MARKING	OFFSET		REMARKS			
	1001	IL 251		511 541	•	TAPAS STATE	••		
	558,0	STA. 91+35		LT & RT	•	Islands @ Int. IL 251 & Praid	e Hill Rd.		
	643.0	STA, 197+40		LT & RT		Islands @ Int. IL 251 & McCu			
	755.0	STA. 243+50		LT & RT		Islands @ Int. IL 251 & Hono	-		
	612.0	STA, 274+25		LT & RT		Islands @ Int. IL 251 & Willia	_		,
	64.0	STA. 391+96	TO 392+46	RT	SB	Tum Lane @ Int. IL 251 & Sv	•		
	64.0	STA. 393+86	TO 394+36	LT	NB	Tum Lane @ Int. IL 251 & Sv			
	2696	TOTAL				• · · · · · · · · · · · · · · · · · · ·			
			-						
78000620	THERMOP	LASTIC PAVEMENT	MARKING - LI	NE 18"		•			
	FOOT	LOCATION		OFFSEI	[REMARKS			
		JL 251				•			
	12.0	STA. 58+56.0				SB - AERIAL SPEED MARKI	NG (DS 46,4)	,	•
	12.0	STA. 65+16.0				SB - AERIAL SPEED MARKI	NG (DS 46.4)		•
	12.0	STA. 71+76.0				SB - AERIAL SPEED MARKI	NG (DS 46,4)		•
	12.0	STA. 189+08.0				NB - AERIAL SPEED MARKI	NG (DS 46.4)		
,	12.0	STA. 195+68.0				NB - AERIAL SPEED MARKI	NG (DS 46.4)		•
	12.0	STA. 202428.0				NB - AERIAL SPEED MARKI	NG (DS 46.4)		
	72	TOTAL							
	•			•					
78000650	•	LASTIC PAVEMENT	<u> MARKING - LI</u>						
	FOOT	LOCATION		OFFSET	Ε	REMARKS			
		<u>IL 251</u>				1-1 II APZ 0 D-11- (BUD)			
	25.0	STA. 90+60		LT	NB	Int. IL 251 & Prairie Hill Rd			*
	25.0	STA. 92+00		RT RT	SB	Int. IL 251 & Praide Hill Rd			
	26.0 24.0	STA. 242+85 STA. 243+00		RT	SB SB	Int. IL 251 & Hononegah Rd Int. IL 251 & Hononegah Rd			•
	25.0	STA. 243+00		LT	NB	Int. 1L 251 & Hononegah Rd			
	25.0 25.0	STA. 243+10		RT	SB	Int. IL 251 & Hononegah Rd			
	12.0	STA. 243+30		LT	WB	Int. IL 251 & Hononegah Rd			
	24.0	STA. 243+50		LT	WB	Int. IL 251 & Hononegah Rd	•		
	24.0	STA. 243+50		RT.	EΒ	Int. IL 251 & Hononegah Rd			
	13.0	STA, 243+75		RT	EB	Int. IL 251 & Hononegah Rd			
	25.0	STA. 244+05		LT	NB	Int. IL 251 & Hononegah Rd			
	25.0	STA. 244+05		RT	SB	Int. IL 251 & Hononegah Rd			•
	24.0	STA. 244+15		LT	NB	Int. IL 251 & Hononegah Rd			
	25.0	STA. 244+30		LT	NB	int. IL 251 & Hononegah Rd			
	48.0	STA. 348+85		RT	SB	Int. IL 251 & McDonald Rd			
	20.0	STA. 349+55		LT	WB	int. IL 251 & McDonald Rd			
	15.0	STA. 349+55		RT	EB	Int. IL 251 & McDonald Rd			
	61.0	STA. 350+25		LT	NB	Int. IL 251 & McDonald Rd			
	48.0	STA. 392+46		RT	SB	Int. It. 251 & Swanson Rd			
	20.0	STA. 393+16		LT	WB	Int. IL 251 & Swanson Rd ·		•	
	15.0	STA. 393+16		RT	EB	Int. IL 251 & Swanson Rd			
	61.0	STA. 393+86		LT	NB	Int. IL 251 & Swanson Rd			
	48.0	STA. 428+75		RT	SB	Int. IL 251 & Forest Hills Rd.	•	,	4
	24.0	STA. 429+21	TO 429+45	LT	WB	Int. IL 251 & Forest Hills Rd.	٠,		•
	24.0	STA. 429+45	TO 429+69	RT	EB	Int. IL 251 & Forest Hills Rd.	,		_
	48.0	STA. 430+15_		<u>LT</u> _	NB	Int. IL 251 & Forest Hills Rd.			
	753	TOTAL		•					

78008210	POLYUREA PAVEMENT MARKING TYPE I - LINE 4"
----------	--

FOOT	LOCATION		OFFSET	REMARKS
	<u>/L_251</u>			
172560	STA. 21+60	TO 453+00		Edge Line
172560	TOTAL			

78008230 POLYUREA PAVEMENT MARKING TYPE I - LINE 6"

FOOT	LOCATION		OFFSET	REMARKS
	<u>IL 251</u>			•
21570	STA. 21+60	TO 453+00		NB & SB Center Line - Skip Dashes
04 277	TOTAL			

	<u> </u>	• •								
			SCHEDU	LE OF	QU	ANTITES	ROUTE NO.	SEC.	COUNTY	
78008240	POLYUREA	PAVEMENT MARK	ING TYPE I - LI	NE 8"			F.A.P. 738		WINNEBAGO	_
	FOOT	LOCATION		OFFSET		REMARKS	CONTRACT	#64A18		_
		<u>1L.251</u>								
	320	STA. 21+60	TO 23+00	LT	NΒ	LT.& RT Turn Lanes (Int.	. (L 251 & JL 75)			
	184	STA. 23+00	TO 23+85	LT	NB	LT & RT Turn Lanes (Int	. JL 251 & IL 75)			
	525	STA. 35+00	TO 37+70	RT	SB	LT & RT Turn Lanes (Int.	, JL 251 & Chene	y Dr)	•	
	525	STA. 38+20	TO 41+00	LT	NB	LT & RT Tum Lanes (Int	. 1L 251 & Chene	y Dr)		
	640	STA. 87+60	TO 90+70	RT	SB	LT & RT Tum Lanes (Int.	. IL 251 & Prairie	: Hill Rd)		
	650	STA. 92+05	TO 95+10	ĽŤ	NB	LT & RT Tum Lanes (Int	. IL 251 & Prairie	Hill Rd)		
	335	STA. 195+00	TO 198+75	RT	SB	LT & RT Tum Lanes (int	. JL 251 & McCu	ny Rd)		
	185	STA. 198+00	TO 199+00	LT	NB	LT & RT Tum Lanes (Int	. (L. 251 & McCu	ny Rd)		
	360	STA, 241+00	TO 243+00	RT	SB	LT/RT Turn Lanes (Int. II	_251 & Honone	gah (Rd)		
	95	STA, 243+30		. LT	WB	RT Turn Lane (Int. IL 25)	1 & Hononegah I	Rd)		
	100	STA. 243+40	•	LT	WB	LT Tum Lane (Int. IL 25)	l & Hononegah i	Rd)		
	100	STA. 243+60		RT	ΕB	LT Tum Lane (Int. IL 25)	l & Hononegah l	₹₫)		
	115	STA, 243+80		RT	EΒ	RT Tum Lane (Int. IL 25	1 & Hononegah :	Rd)		
	350	STA, 244+05	TO 247+55	LT	NB ·	LT Turn Lane (Int. IL 251	l & Hononegah i	₹d)		
	295	STA. 244+60	TO 247+55	LT	NB	RT Tum Lane (Int. IL 25	1 & Hononegah	Rd)	•	
	500	STA. 271+00	TO 273+75	RT.	SB	LT & RT Tum Lanes (Int	, JL 251 & Willian	ns Dr) .	-	
•	515	STA, 274+50	TO 277+50	LT	NB	LT & RT Tum Lanes (Int	. 1L 251 & Willer	ns Dr)		
	230	STA, 320+00	TO 322+30	RT	SB	RT Turn Lane (Int. IL 25	1 & Sunset Lane) '	• •	
	230	STA, 324+20	TO 326+50	LT	NB	LT Turn Lane (Int. IL 251	& Sunset Lane)		
	230	STA, 346+55	TO 348+85	RT	SB	LT & RT Tum Lanes (Int	. IL 251 & McDo	nald Rd)		
٠,	230	STA. 350+25	TO 352+55	Ľፐ	NB	LT & RT Tum Lanes (Int	. IL 251 & McDo	nald Rd)		
	230	STA. 390+16	TO 392+46	RT	SB	LT & RT Turn Lanes (Int	. IL 251 & Swan	son Rd)		
	80	STA. 391+16	TO 391+96	RT	SB	LT Tum Lane (Int. IL 25)	I & Swanson Rd)	•	
	230	STA. 393+86	TO 396+16	LT	NB	LT & RT Tum Lanes (Int	. IL 251 & Swan	son Rd)		
	80	STA. 394+36	TO 395+16	LT	NB	LT Tum Lane (Int. (L 25)	8 Swanson Rd)		
	260	STA. 426+45	TO 428+75	RT	SB	LT & RT Turn Lanes (Int	. IL 251 & Fores	t Hills Rd)		
	260	STA. 430+15	TO 432+45	LT	NB	LT & RT Tum Lanes (Int	. IL 251 & Fores	t Hills Rd)		
	7854	TOȚAL		•						
78100100		FLECTIVE PAVEME	ENT MARKER		. •		•			
	EACH	LOCATION		OFFSET		REMARKS		•		
		<u> L 251</u>							•	
	950	STA. 21+60.0	TO 453+00.0			NB AND SB LANES				
	950	TOTAL								
70000440	CHARDSAI	I MADVEDE TVDE	: A						•	
78200410	EACH	L MARKERS, TYPE LOCATION		OFFSEI	•	REMARKS				
	ENVI	IL 251, SB		. <u>2011-20-1</u>	•	TALLIER WALL				
	2	STA. 140+32.0	TO 141+94.5	RT			•			
	1	STA, 141+92.0		LT						
	3	STA. 147+16.0	TO 149+58.0	RT						
	3	STA. 147+91.0	TO 149+58.0	LT		•				
	2	STA. 185+79.0	TO 186+79.0	RT	-					
	2	STA. 184+61.0	TO 186+61.0	LT						
	2	STA. 263+14.0	TO 264+64.0	RT						
	3	STA, 261+74.0		LT		4			;	
	1	STA. 298+09.0	TO 298+96,5	RT				•	1	
	2	STA: 297+24.0		LT						
		JL 251. NB							-	
	2	STA. 147+04.0	TO 148+91.5	RT						
	2	STA. 147+04.0		LT						
	1	STA, 152+23.0	TO 152+35.5	RT			• •			
	1	STA. 152+23.0	TO 153+10.5	LT						
	1	STA. 188+73.0	TO 189+60.5	RT			•			
	2	STA. 188+73.0	TO 190+85.5	LT						
	2	STA. 266+96.0	TO 268+46.0	RT		* ,				
	_	CTA SER4ORD		IТ						

LT RT

STA. 268+96.0 TO 269+33.5 STA. 300+78.0 TO 301+85.5 STA. 300+78.0 TO 302+53.0 TOTAL

						ROUTE NO.	SEC.	COUNTY
			SCHEDU	ILE OF QU	ANTITES	F.A.P. 738	(4.5)RS	WINNEBAGO
78201000	TERMINAL N	MARKER - DIRECT	APPLIED			CONTRACT		WINNEDAGO
	EACH	LOCATION		OFFSET	REMARKS			·
		JL 251, SB						
	1	STA. 139+82.0	TO 140+32.0	RT				
	1	STA. 141+42.0	TO 141+92.0	LT				
	1	STA. 185+28.0	TO 185+79.0	RT				•
	1	STA. 184+11.0	TO 184+61.0	LT				•
	1	STA. 262+64.0	TO 263+14.0	RT				
	1	STA. 261+24.0	TO 261+74.0	ĻŢ				
	1	STA. 297+59.0	TO 298+09.0	RT				
	1	STA. 296+74.0	TO 297+24.0	LT				
		IL 251, NB						-
	1	STA. 148+91.5	TO 149+41.5	RT				
	1	STA, 148+29.0	TO 148+79.0	LT				•
	, 1	STA. 189+60.5	TO 190+10.5	RT				
	1	STA. 190+85.5	TO 191+35.5	LT				
	1	STA. 268+46.0	TO 268+96.0	RT				
	1	STA. 269+33.5	TO 269+83.5	LT				
	1	STA, 301+65.5	TO 302+15.5	RT				
	1	STA, 302+53.0	TO \$03+03,0	LT			•	
	16	TOTAL						
								•
78300200	RAISED RE	FLECTIVE PAVEM	ENT MARKER R	<u>REMOVA</u> L				
	EACH	LOCATION		OFFSET	REMARKS			
		IL 251			•	•		
•	940	STA. 21+60.0	TO 453+00.0		NB AND \$B LANES			•
	940	TOTAL						•
								•
81400200		Y HANDHOLE				•		
	EACH	LOCATION		OFFSET	REMARKS			
		IL 251						
	1	STA. 243+30			•			
	1	STA. 243+75			•			
	2	TOTAL				-		
								•
88600400		LOOP SPECIAL		OFFORT	DELLADIZO			
	FOOT	LOCATION		OFFSET	REMARKS			
	166	IL 251		18'LT SB	LT TURN LANE, 3 L	000000 8' v 15	LIETRAN	ISVERSE
	366	STA. 251+76.0	2012	10 11 30	FI IOMATMAT'S	-001-0@ 0 x 10	, DE 1100	IO VAINOL
	517	HONONEGAH I STA. 252+16.0	KOAD	50'LT NB	2 EACH LANE, 3 LA	NES-6100PS	@ 6' v 20'	•
	517	STA. 252+16.0		50' RT SB	•		-	
	1200	TOTAL		30 10 00	E CHOI (CHINC) O CH	11110 - 0 2001 0	, @ C EC	
	1200	. UIAL						
9055330	N DEMOVE E	XISTING HANDHO	1.E					
0230238	EACH	LOCATION	Hr.	OFFSET	REMARKS			
	FUAL	1L 251						
	1	STA, 243+30					•	
	1	STA, 243+75						
	2	TOTAL						•
	•	10 IAL		•			•	*

Z0028415

GEOTECHNICAL REINFORCEMENT
SQ YD
LOCATION
VARIOUS LOCATIONS
TOTAL

Z0028700

GRANULAR SUBGRADE REPLACEMENT
CUYD LOCATION
VARIOUS LOCATIONS
TOTAL

BITUMINOUS SCHEDULE

L 251 (SOU	TH BOUND)		•			•	40600200	40800300	, X4086910 _	X4066536	X4066526	X4068414	48101200	X4409410	40600980	40600985	40800990
STAT		LENGTH	PF	ROPOSE	D SURFA	CE	BITUMINOUS	AGGREGATE	LEVEL	BIT CONG SURF	BIT CONC SURF	BIT CONC SURF	AGG SHLD	BIT SURF REM	BIT SURF REM	PCC SURF REM	TEMPORARY
	: '	(FT)	PAVE	MENT	SHOU	JLDER	PRIME	PRIME	BINDER (MM)	CSE MIX E	CSE MIX D	CSE MIX C	TYPE B	2 1/4"	BUTT JOINT	BUTT JOINT_	RAMP
			WIDTH	SQ. YD.	WIDTH	SQ. YD.	TON	TON	· TON	TON	TON	TON	TON	SQ. YD.	SQ. YD.	SQ. YD.	. sq. yd.
21+60	30+75	915	24	2440	12	1220	. 1.05	5	137		205	154	17	3660	120		24
30+75	39+67	892_	24	2379	20	1982	1.25	7	133		200	250	17	. •		·	
39+67	44+07	440	48	2347	8	391	0.78	4	131		197	49	В				
44+07	93+50	4943	24	13181	20_	10984_	6.91	36	738		1107	1384	94				
93+50	97+90	440	48	2347	12	587_	0.84	4	131		197	74	8				
97+90	1142+45	4455	24	11880	20	9900	6,23	33	685		998	1247	85		147		29
142+45	146+71	426	BRIDGE	OMISSIO	N				<i>:</i>				*:		· · · · ·		
146+71	149+96	325	. 24	867_	20	722	0,45	2	49		73	91	6		293		59
149+96 -	151+90	194	BRIDGE	OMISSIC	N	·		10 m m		***		<u> </u>	<u>:</u> ,	·			
151+90	187+20_	3530	24	9413	20	7844	4.94	26	527	<u></u>	791	988	67		293		59
187+20 -	188+40	120	BRIDGE	OMISSIC	N		, ,	,	,	3.4		· · · · · · · · · · · · · · · · · · ·					
188+40 -	200+68	1228	24	3275	20-	2729	1.72	9	183		275	344	23	• •	147		29
200+68	205+08	440	48	2347	12	587	0.84	4	131		197	74	. 8				
205+08	222+11	1703	24	4541	20_	3784	2,38	12	254		381	477	32				
222+11	226+51	440	36	1760	20	978	0.78	4	99		148	123					
226+51	248+16	2165	24	5773	20	4811_	3,03	16	323		485	606	41			ļ <u> </u>	
248+16	252+56	440	60	2933	24	1173	1.17	6	164	246		148	88		24		5
252+56	265+03	1247	24	3325	20	2771	1.74	9	186	279	L., ,	349	24		147		29
265+03	266+63	160	BRIDGE	OMISSIC	NN			,			2 July 1280						
266+63	279+20	1257	24	3352	20	2793	1.76	9	188	282		. 352	24		147		29
279+20	283+60	440_	48	2347	7_	342	0.77	44	131	197		43	8				
283+60	299+45	1585	24	4227	. 20	3522	2.22	12	237	355	<u> </u>	444	30		147		29
299+45	300+45	100	BRIDGE	OMISSIC	N			<u>, </u>	<u>, , , , , , , , , , , , , , , , , , , </u>	3.1.7		<u>ana ar a last</u>		<u> </u>			
300+45	309+25	880	24	2347	20	1956	1,23	6	131	197		246	17	•	147		29
309+25	313+65	440	48	2347	20	978	0,95	5	131	197		123	8				
313+65 -	328+74	1509	24	4024	20	3353	2.11	11	225	338		423	29			•	
328+74	333+14	440_	48	2347	16	782	0.89	5	131	197		99	8				
333+14	345+55	1241	24	3309	20	2758	1.74	9	185	278		347	24				
345+55	349+95	440	48	2347	11	538	0.82	4	131	197		68	8				
349+95	389+16	3921	24	10456	14_	6099	4.73	25	586	878		769	74			· · · · · · · · · · · · · · · · · · ·	
389+16	393+56	440	48	2347	8	391_	0.78	4	131	197		49	8				
393+56	394+78	122	24	325	14	190	0.15	<u> </u>	18	27	<u>L</u> _	24	2		127	<u> </u>	25
394+78	403+35	857	BRIDGE	оміваю	N	:		1.50	,				•			<u> </u>	<u> </u>
403+35	411+88	853	24	2275	14_	1327	1.03	5	127	191	<u> </u>	167	16	3602	253		51
411+88	425+45	1357	24	3619	14	2111	1.64	9	203	304		266	26				
425+45	429+85	440	48	2347	8	391_	0,78	4	131	197		49	8				
429+85 -	453+00	2315	24	6173	14	3601	2,80	15	346	519		454	44				
UB TOTAL	.						58.5	307	6888	5077	5254	10281	784	7262	1 991	0	398

BITUMINOUS SCHEDULE

						. "•				X4086536	X4066526	. X4088414	48101200	X4408410	- 40600980	40800985	40600990
L 251 (NOR	TH BOUND)			· ·			40800200	40800300	X4068910 LEVEL	BIT CONC SURF	BIT CONC SURF	BIT CONC SURF	AGG SHLD	BIT SURF REM	BIT SURF REM	PCC SURF REM	TEMPORARY
STAT	IONS	LENGTH			SURFAC		BITUMINOUS	AGGREGATE	BINDER (MM)	CSE MIX E	CSE MIX D	CSE MIX C	TYPE B	2 1/4"	BUTT JOINT	BUTT JOINT	RAMP
		(FT)	PAVE		SHOU		PRIME	PRIME	TÖN	TON	TON	TON	TON	SQ, YD.	SQ. YD.	SQ. YD.	SQ. YD.
	<u>.</u>		WIDTH	SQ, YD.	WIDTH	SQ. YD.	TON	TON		1011	205	154	17	3660	120		24
21+60 -	30+75	915	24	2440	12	1220	1,05	5	137		298	373	25				· · · · · · · · · · · · · · · · · · ·
30+75	44+07	1332	24	3552		2960	1.86	10	199		197	49	8		·		
44+07	48+47	440	48	2347	8	391	0.78	4	131		1107	1384	94			·	·
48+47	97+90	4943	24	13181	20.	10984	6.91	36	738		197	74	8				
97+90	102+30	440	48	2347	12	587	0.84	4	131		899	1124	· 76		147		29
102+30	142+45	4015	24	10707	20 242551251	8922	5.61	29					10 A 10 A				The Property of the Control of the C
142+45	146+71	426	BRIDGE	OMISSIO	i l	2432,904		2	49		73	91	6		293		59
146+71	149+96	325	24	867	20	722	0.45		49			VANSE S		14 13 12 12	legan de	e ne la si	
149+96	151+90	194	BRIDGE		N203390		Charles that broken and		527	THE STREET STREET	791	988	67	[293		59
151+90	187+20	3530	24	9413	20 20	7844	4,94	26	de la Compa								
187+20	188+40	120	BRIDGE	<u>OMISSIO</u>				A CONTRACTOR OF THE CONTRACTOR	249	The state of the s	374	467	32		147		29
188+40	205+08	1668	24	4448	20	3707	2,33	12		 	197	74	8		<u> </u>		
205+08	209+48	440	48	2347	12	587	0.84	4	131		381	477	32				
209+48	226+51	1703_	24	4541	20	3784	2.38	12	254		148	123	8				
225+51	230+91	440	36	1760	20	978	0.78	4	99 .		485	606	41				
230+91	- 252+56	2165	24	5773	20	4811	3.03	16	323		485	148	8				
252+56	256+96	440	60	2933	24	1173	1.17	6	164	246		226	15		147		29
256+96	- 265+03	807	24	2152	20_	1793	1.13	6	121	181		220		AND			
265+03	266+63	160	BRIDGE	OMISSIC	N S		44.7				Market Market Services	475	32		147		29
266+63	283+80	1697	24	4525	20	3771	2.37	12	253	380	<u> </u>	43	8				
283+60	- 288+00	440	48	2347	7	342	0,77	4	131	197	 	321	22	<u> </u>	147		29
288+00	- 299+45	1145	24	3053	20	2544	1.60	8	171	258			THE RESERVE AND ADDRESS.				
299+45	300+45	100	BRIDGE	OMISSIC	N S	200			20119100	1		370	25		· ·		
300+45	313+65	1320	24	3520	20_	2933	1.85	10	197	298	<u> </u>	123	8				
313+65	- 318+05	440	48	2347	_20	978	0.95	5	. 131	197	-	423	29				
318+05	333+14	1509	24	4024	20	3353	2.11	11	225	338		99	8				
333+14	337+54	440	48	2347	16_	782_	0.89	5	131	197			24	· · · · · · ·			
337+54	349+95	1241	24	3309	20	2758	1.74	9	185	278	. 	347	24	 		•	
349+95	354+35	440	48	2347	11	538	0,82	44	131	197	1	68		 	-	-	•
354+35	393+56		24_	10456	14	6099	4.73	25	586	878		769	74	 	407		37
393+56	- 394+78		48	651	8	108_	0.22	1	36 2010 Haland of the Salah	55		14			187		
394+78	403+35		BRIDGE	OMISSIO	ON:							T .		1		Committee on the committee of the commit	51
403+35	411+88		24	2275		1327	1.03	5	127	191	_ 	167	16	3602	253	<u> </u>	1
411+88	429+85	1.	. 24	4792		2795	2,17		268	403		352	34 .	 		+	1
429+85	434+25		48	2347	, ,	391	0,78	4	131	197		49		 		<u> </u>	
434+25	453+00	· ·		5000	· · · · ·	2917	2.26	12	280	420		366	36		4000	0	376
SUB TOTA			:		•		58.4	306	6840	4908	5353	10345	784	7262	1880	_ 	-1

BITUMINOUS SCHEDULE

	_					•		Vinnated	YADRASZA	X4006414	48101200	- X4409410	40600080	40800985	40600990
 					40600200	1					AGG SHLD	BIT SURF REM	BIT SURF REM	PCC SURF REM	TEMPORARY
LENGTH	PR	OPOSED				(i i i i i i i i i i i i i i i i i i i			1	CSE MIX C	TYPE B	2 1/4"	BUTT JOINT	BUTT JOINT	RAMP.
(FT)						1	-			TON	TON	SQ. YD.	SQ. YD.	SQ, YD.	SQ, YD.
	WIDTH	SQ. YD.	WIDTH	SQ. YD.				. 100		. 5	5		101		20
41*	·	241		. 37							42	·	165		33
185*	·	3275	Liver Suide	328				268		The second second second					arte and Bailana
3. 42.0								MOSTI CENTERAMENTAL			30	-	<u> </u>	. 31	6
1584	16	· 2816	18			 - 			T .	· ·	7B		<u> </u>		
<u></u>		421				1		-	· · · · · · · · · · · · · · · · · · ·	- · ·	35		<u> </u>	. 31	66
1862_	16	3310				1 1	1	· · · · · · · · · · · · · · · · · · ·	T	114	116	i			<u> </u>
<u> </u>								<u> </u>	1	598	45			31	<u> </u>
2373	18			•		· ·				74	75	<u> </u>		ļ	
ļ						 			1	645	. 49		<u> </u>	31	8
2561	16		T .					<u> </u>		114	116				<u>-</u>
<u> </u>	ļ	943	ļ				- 53	<u> </u>		9	9			•	
ļ <u>.</u>	<u> </u>		ļ				 	<u> </u>		9	9	·			
ļ <u>.</u>			 	1		- 	424		197	24	24		104		21
215*	<u> </u>	2340	<u> </u>			1	131			9	9		·		
			ļ	70		1			96	10	10		69		14
88*	-	1027	<u> </u>	78		╅╬┈╧┈		210					183	d	37
235*	ļ	3711	ļ	209		 							7.		15
245*	ļ	2524	1	218		4	· · · · · · · · · · · · · · · · · · ·			1		. 361	3 120.4	5	. 24
200*		3257	4	356			182	2/4	 		9				
<u> </u>	ļ	ļ	<u> </u>	70			 	40	1	4 .	4		35	i	7
32*	ļ <u>.</u>	.153	<u> </u>		1	<u> </u>	 		-	 	11		94.:	3	19 .
100*		713	3		·		•				11		97.	3	19
100*	<u> </u>	72	ـــــــ	1		1-1-	41	91		9	9				<u> </u>
	ļ	<u> </u>	 		-	- 	12	. 64	1	11	11		102.	s	· 21
100*	 				· ·		- 		2053	2750	808	3613	1147	124	254
*='LENG	TH OF SI	DEROAD	RESURF	ACING	18.6	700	15760	10980	12660	23376	2376	18136	5017	124	1028
	(FT) 41* 185* 1584 1862 2373 2561 215* 88* 235* 245* 200* 100* 100*	(FT) PAVE WIDTH 41* 185* 1584 1682 1862 18 2373 18 2561 16 215* 88* 235* 245* 200* 100* 100*	(FT) PAVEMENT WIDTH SQ. YD.	(FT) PAVENT SHOUMDTH SQ.YD. WIDTH 41° 241 186° 3275 1864 16 2818 18 421 1862 16 3310 18 943 2373 16 4219 18 358 2561 16 4553 18 943 18 18 18 18 18 18 18 18 18 18 18 18 18	(FT) PAVEMENT SHOULDER MIDTH SQ. YD. WIDTH SQ. YD.	PROPOSED SURFACE BITUMINOUS PRIME PRIM	PROPOSED SURFACE BITUMINOUS PRIME PRIM	LENGTH PROPOSED SURFACE BITUMINOUS AGGREGATE LEVEL PAVEMENT SHOULDER PRIME PRIME BINDER (MM)	Color	LENGTH	No. No.	LENGTH PROPOSED SURFACE BITUMINUS BITUMINUS BITUMINUS CSE MIX D CSE MIX D	New	PROPOSIDE SUPPLY PROPOSIDE PRIME PRIME PROPOSIDE PRIME PRIME	PROPOSED SURFACE BITUMINUS AGGREGATE SEVEN BITCOMC SURF AGG SHILD BIT SURF REM PC SURF REM FOR SURF AGG SHILD BIT SURF REM SULT JOINT SULT JOINT JOINT SULT JOINT SULT JOINT JOINT JOINT JOINT JUIL JUIL JUIL JUIL JUIL JUIL JUIL JUIL

TOTALS

ROUTE NO.	SEC.	COUNTY	TOTAL	SHEET NO.
F.A.P. 738		WINNEBAGO	48	33
CONTRACT	#64A18			

IL 251 SCHEDULE OF PAVEMENT PATCHING (PARTIAL DEPTH)

SOUTH BOUND			44000118	40601000	44200276	44200278	44200280
STATION	LENGTH (FT)	WIDTH (FT)	BIT REM. OVER PATCH (SQ YD)	BIT REP. OVER PATCH (SQ YD)	PVMT PATCH, T II (SQ YD)	PVMT PATCH, T III (SQ YD)	PVMT PATCH, T IV (SQ YD)
21+60.	BEGIN						
30+75.	15	12	20.0	5.6		20.0	
45+10.	, 1 6	24	42.7	11.9			
56+70.	15	24	40.0	11.2			
56+96.	9	12	12.0	3.4		,	
68+67.	12	12	16.0	4.5			
68+92.	12	12	16.0	4.5	16.0		
76+53.	12	24	32.0	9.0			32.0
87+79.	52	24	138.7	38.8			
90+49.	32	24	85.3	23.9			
103+98.	17	24	45.3	12.7			
108+23.	8	6	5.3	1.5			·
111+60.	17	24	45.3	12.7			
123+11.	52	12	69.3	19.4			
123+39.	26	12	34.7	9.7			
127+92.	27	24	72.0	20.2		<u> </u>	·
130+45.	17	24	45.3	12.7			
141+60.	5	24	13.3	3.7	<u> </u>		
164+31.	28	24	· 74.7	20.9			
168+35.	12	24	32.0	9.0			
179+09.	16	24	42.7	11.9		•	
183+75.	15	24	40.0	11.2	<u> </u>		
192+84.	8	6	5.3	1.5	5.3		
200+19.	12	30	40.0	11.2			<u></u>
279+32.	8	6	5.3	1.5			:
296+12.	12	24	32.0	9.0	,		32.0
374+60.	5	24	13.3	3.7			
387+76.	8	24	21.3	6.0		21.3	
453+00.	END						
SUBTOTA	LS		1040.0	291.2	21.3	41.3	64.0

ROUTE NO.	SEC.	COUNTY	TOTAL SHEETS	SHEET NO.
F.A.P. 738	(4,5)RS	WINNEBAGO	48	34
CONTRACT	#64A18		·	

IL 251 SCHEDULE OF PAVEMENT PATCHING (PARTIAL DEPTH)

NORTH B	OUND		44000118	40601000	44200276	44200278	44200280
STATION	LENGTH (FT)	WIDTH (FT)	BIT REM OVER PATCH (SQ YD)	BIT REP OVER PATCH (SQ YD)	PVMT PATCH, T II (SQ YD)	PVMT PATCH, T III (SQ YD)	PVMT PATCH, T IV (SQ YD)
21+60.	BEGIN		· ·				
22+31.	5	24	13.3	3.7	13.3		
23+92.	5	24	13.3	3.7			
49+99.	5	24	13.3	3.7			
66+36.	5 ·	24	13.3	3.7			
70+93.	5	24	13.3	3.7			
97+60.	5	24	13.3	3.7			•
107+59.	5	24	13.3	3.7		·	
150+65.	5	24	13.3	3.7			
154+13.	5	24	13.3	3.7			
175+08.	5	12	6.7	1.9			
184+06.	12	12	16.0	4.5			
184+29.	12	12	16.0	4.5			
220+02.	5	24	13.3	3.7			
225+50.	5	24	13.3	3.7	`		
255+83.	5	24	13.3	3.7		, .	
265+43.	5	24	13.3	3.7			
278+08.	15	24	40.0	11.2			
291+99.	12	24	32.0	9.0		<u></u>	
292+34.	12	24	32.0	9.0			
326+00.	20	24	53.3	14.9			53.3
333+54.	5	24	13.3	3.7	13.3		
342+59.	5	24	13.3	3.7		,	
342+72.	5	24	13.3	3.7			
350+83.	6	24	16.0	4.5			
351+01.	6	24	16.0	4.5			
366+99.	6	24	16.0	4.5			
369+25.	6	24	16.0	4.5		`	
380+70.	6	24	16.0	4.5			
406+00.	15	24	40.0				
453+00.	END						
SUBTOTA	LS		529.3	137.0	26.6	· 0.0	53.3
TOTALS			1569.3	428.2	47.9	41.3	117.3

				nic 130	(IL 25	, וכ
	ROUTE NO.	SEC.	COUNTY	TOTAL	SHEET	1 *
				SHEETS		1
	F.A.P. 738	(4.5)RS	WINNEBAGO	48	35	ı
İ	CONTRACT	#64A18		 "	_05_	
		· · · · · · · · · · · · · · · · · · ·				

IL 251 TO ROCKTON ROAD, RAMPS - PATCHING SCHEDULE CLASS B

	LASS B	Ī	44200934	44200942	44200944	44213200	Z0017100	Z0075300	42001200
STATION	LENGTH	WIDTH	TYPE II - 8"	TYPE III - 8"		SAW	DOWEL	TIE	PAVEMENT
STATION	LENGIN	AKID JIJ	AREA	AREA	AREA	CUTS	BARS	BARS	FABRIC
	(FT)	(FT)	(SQ YD)	(SQ YD)	(SQ YD)	(FOOT)	(EACH)	(EACH)	(SQ YD)
RAMPS - SE	Ball Colt (ACC) in the Controller.								
	BEGINAT G	ORE							
18+09.	6.	16	11	* 1		70	28		·
15+74.	10	16		18.		74	28		
13+61.	10	16		18		74	28	, :	
13+44.	10	16		18		74	28	•	
12+84.	4	16	7			68	28	·.	
9+84.	4	16	7			68	28	<u> </u>	
9+34.	4	16	7			68	28		
8+84.	6	16	11			70	28		<u> </u>
6+54.	30	16			53	94	28	28	53
5+34.	4	16	7			68	28	<u> </u>	
4+14.	4 .	16	7	,		68	28		
3+44.	4	16	. 7		<u>'</u>	68	28		
3+04.	. 4	16	7		·	68	28	<u> </u>	
2+20.	· END ·				Composition of Chicago and Chicago		NAME OF THE PARTY OF THE PARTY.		
RAMPS - SI	BON								
1+00.	BEGINIATE	ETURN					1		
1+00.	15	16	·	ļ	27	79	28		27
1+55.	4	16	. 7		ļ	68	28		<u> </u>
2+60.	44	16	• 7	<u> </u>	<u> </u>	68	28	-	
2+80.	4 .	16	7		· ·	68	28.	 	
4+97.	44	16	7		<u> </u>	68	28	<u> </u>	
5+50.	4	16	7		<u> </u>	68	28	<u> </u>	
6+60.	4	16	7	 		68	28	•	1
8+20.	4	16	7	 	<u> </u>	68	28		
10+26.	4 .	16	7		<u> </u>	68	28		<u> </u>
11+87.	4 :	16	7	<u> </u>		68	28	1.	
12+40.	25	16	 	-	44	89	28	23	44
13+46.	4	16	7		-	68	28	 	· · ·
13+80.	15	16	<u> </u>	· · ·	27	79	28	 	27
14+31.	4	16	7	 		.68	28	 	-
14+90.	. 4	16	7	-		68	28	 	
15+30.	4	16	7	<u> </u>	 	68	28	- 	+
16+48.	4	16	7	 	<u> </u>	68	28	<u> </u>	
17+00.	4	16	7	ļ	<u> </u>	68	28	-	 -
17+20.	4	16	7			68	28	-	-
19+62.	_ END	1	, ['			1	1	1	i

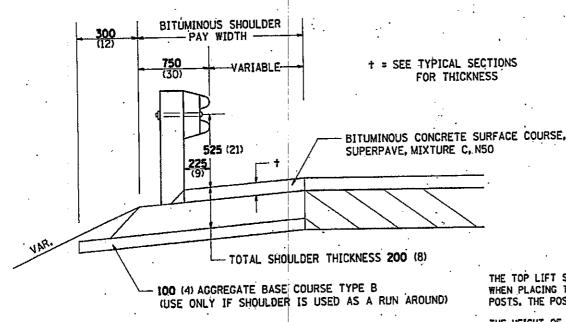
			in fir	20 I)
ROUTE NO.	SEC.	COUNTY	TOTAL	SHEET
 			SHEETS	
F.A.P. 738	(4.5)RS	WINNEBAGO	48	36
CONTRACT	#64A18		1.6	

IL 251 TO ROCKTON ROAD, RAMPS - PATCHING SCHEDULE CLASS B

	LASS B			· ·	<u> </u>		<u> </u>		, ,
			44200934	44200942	44200944 .	44213200	Z0017100	Z0075300	42001200
STATION	LENGTH	WIDTH	TYPE II - 8"	TYPE III - 8"	TYPE IV - 8"	SAW	DOWEL	TIE	PAVEMENT
	İ		AREA	AREA	AREA	CUTS	BARS	BARS	FABRIC
•	(FT)	(FT)	(SQ YD)	(SQ YD)	(SQ YD)	(FOOT)	(EACH)	(EACH)	(SQ YD)
RAMPS=NE	POFF -								
24+94.	BEGINATIC	ore .					and the second		
24+24.	4	16	7			68	28		
15+94.	4	16	7			68.	28 .		
9+94.	20	16			36	84	28	18	36
7+94.	90	16	,	·	160	154	28	88	-160
5+75.	7	16		12	•	71	28		
4+21.	4	16	. 7		•	68	28		
3+54.	4	16	. 7	·		68	28		
3+04.	12	16		21 .		76	28		
2+20.	END					Winter Control			
RAMPS N	3 ON-								
+80.	BEGINATE	ETURN						at the	
2+33.	4	16	. 7			68	<u>28 i</u>	ļ	
5 + 35.	4	16	. 7			68	28	<u> </u>	
5+95.	20	16.	·	<u> </u>	36	84.	28	18	36
8+20.	90	16			160	154	28	88	160
12+75.	7	16 .	12		,	71	28	<u> </u>	
13+83.	4	16	7 .		<u> </u>	. 68	28	<u> </u>	<u> </u>
16+80.	4	16	7	ļ <u></u>	ļ	68	28		
17+70.	12	. 16		21		76	28	ļ	
18+88.	. 12	16		21	· ·	76	28		<u> </u>
20+80.	12	16		21	<u> </u>	76	28 _	1	<u> </u>
24+40.	12	16	-	2.1		76	28		
26+40.	END	<u> </u>	<u> </u>				<u> </u>	<u> </u>	<u> </u>
TOTALS		•	254	172	542	3809	1428	263	542

ROUTE NO.	SEC.	COUNTY	TOTAL	SHEET
			SHEETS	NO.
F.A.P. 738	(4.5)RS	WINNEBAGO	48	37
CONTRACT				

DETAIL OF BITUMINOUS SHOULDER AT GUARDRAIL



GENERAL NOTES

THE TOP LIFT SHALL NOT BE PLACED BEHIND THE GUARDRAIL POSTS. WHEN PLACING THE TOP LIFT THE RAIL MUST BE REMOVED FROM THE POSTS. THE POST SHALL NOT BE REMOVED.

THE HEIGHT OF THE GUARD RAIL SHALL BE SET 525 (21) FROM THE FINISHED SURFACE.

THE BITUMINOUS SHOULDER SHALL BE CONSTRUCTED IN ACCORDANCE WITH SECTION 482 EXCEPT THE TOP LIFT SHALL BE BITUMINOUS CONCRETE SURFACE COURSE, SUPERPAVE, MIXTURE C, NSO. THE WORK WILL BE PAID FOR AT THE CONTRACT UNIT PRICE PER TON FOR BITUMINOUS CONCRETE SURFACE COURSE, SUPERPAVE, MIXTURE C, NSO, AND SOUARE METER (SQUARE YARD) FOR BITUMINOUS SHOULDERS SUPERPAVE OF THE THICKNESS SPECIFIED. THE REMOVAL & REINSTALLATION OF THE GUARDRAIL WILL BE INCLUDED IN THE COST OF THE BITUMINOUS CONCRETE SURFACE COURSE, SUPERPAVE, MIXTURE C, NSO.

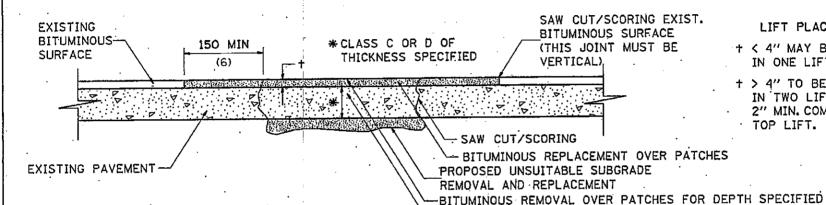
ALL DIMENSIONS ARE IN MILLIMETERS (INCHES) UNLESS OTHERWISE NOTED.

DATE 1-17-02

23.4

-					
	ROUTE NO.	SEC.	COUNTY	TOTAL	SHEET
		L		SHEETS	NO.
	F.A.P. 738	(4,5)RS	WINNEBAGO	48	38
	CONTRACT	#64A18			

PAVEMENT PATCHING FOR BITUMINOUS SURFACED PAVEMENT



LIFT PLACEMENT:

- + < 4" MAY BE PLACED IN ONE LIFT.
- + > 4" TO BE PLACED IN TWO LIFTS WITH 2" MIN. COMPACTED · TOP LIFT.

SEQUENCE OF CONSTRUCTION:

- 1. REMOVE THE EXISTING BITUMINOUS SURFACE.
- 2. RESIDENT ENGINEER WILL DETERMINE IF LOCATION IS TO BE PATCHED OR TO ONLY REPLACE BITUMINOUS SURFACE.
- 3. REMOVE AND REPLACE FULL DEPTH PATCHES AT LOCATIONS DIRECTED BY THE ENGINEER.
- 4. REPLACE BITUMINOUS SURFACE OVER FULL DEPTH PATCHES AND AT LOCATIONS OF BITUMINOUS SURFACE REMOVAL.

GENERAL NOTES:

-PATCHING AS DIRECTED BY THE ENGINEER

- i. THE WIDTH OF THE FULL DEPTH PATCH OVER A TRENCH SHALL BE 300 (12) WIDER ON EACH SIDE OF THE TRENCH.
- 2. FOR BASIS OF PAYMENT: SEE SPECIAL PROVISION "PATCHING WITH BITUMINOUS OVERLAY REMOVAL".

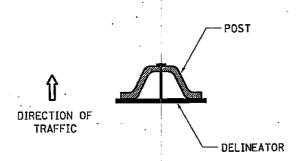
ALL DIMENSIONS ARE IN MILLIMETERS (INCHES) UNLESS OTHERWISE NOTED

6-21-01

32.4

DELINEATOR AND POST ORIENTATION

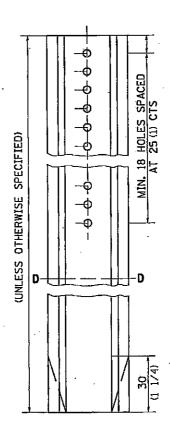
ROUTE NO.	SEC.	COUNTY	TOTAL SHEETS	SHEET NO.	-
F.A.P. 738	(4,5)RS	WINNEBAGO	48_	39	-
CONTRACT					l 1



SECTION D-E

DELINEATORS SHALL BE INSTALLED ACCORDING TO STANDARD 635001 EXCEPT THAT THE POST SHALL BE ROTATED 180°. THE POST WILL HAVE THE WIDE SIDE FACING TRAFFIC AND THE DELINEATOR ATTACHED AS SHOWN ABOVE.

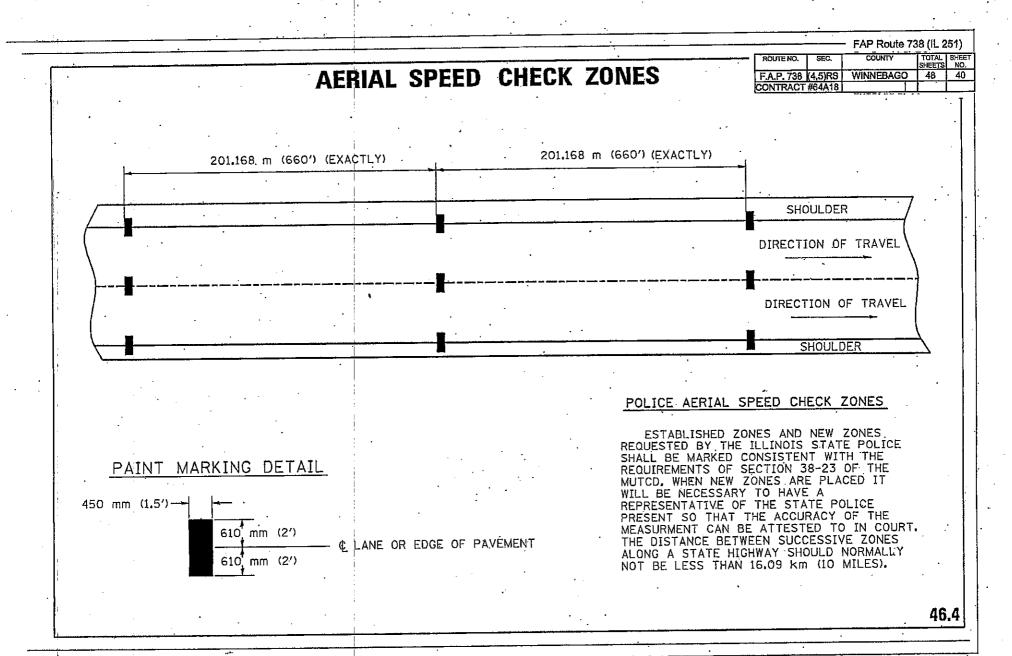
ALL DIMENSIONS ARE IN MILLIMETERS (INCHES) UNLESS OTHERWISE NOTED.



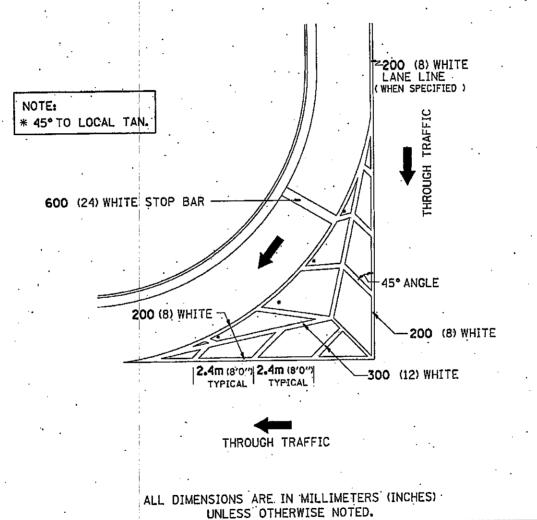
DELINEATOR AND POST ORIENTATION

37.4

REVISED 1-31-00



TYPICAL MARKING FOR PAINTED ISLANDS CONTRACT #64A18



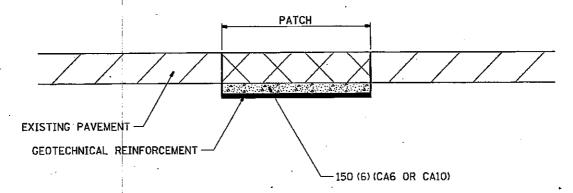
1/18/96.

93.4

TYPICAL MARKING FOR PAINTED ISLANDS

ROUTE NO.	SEC.	COUNTY	TOTAL SHEETS	SHEET NO.
F.A.P. 738	(4,5)RS	WINNEBAGO	48	42
CONTRACT	#64A18		ľ	

SUBGRADE REPLACEMENT



NOTES

The Engineer will determine which patches will require Subgrade Replacement, generally when the Qu of the Subgrade < 0.3TSF or if patch density is questionable.

UNSTABLE SUBGRADE MATERIAL SHALL BE REMOVED AND DISPOSED OF BY THE CONTRACTOR.


This work will be paid for at the contract unit price per m^3 (CU. YD.) for GRANULAR SUBGRADE REPLACEMENT and per m^2 (SQ. YD.) for GEOTECHNICAL REINFORCEMENT.

ALL DIMENSIONS ARE IN MILLIMETERS (INCHES) UNLESS OTHERWISE NOTED.

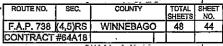
SUBGRADE REPLACEMENT

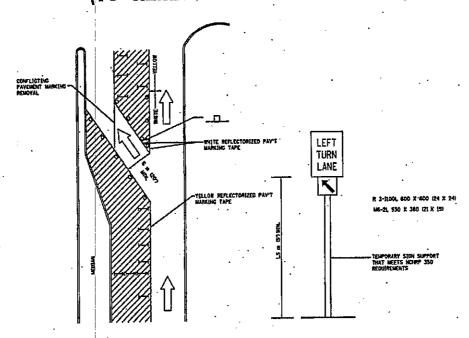
97.4

REVISED 4-23-9



TRAFFIC CONTROL AND PROTECTION AT TURN BAYS FA.P. 738 (4.5)RS CONTRACT #64A18 (TO REMAIN OPEN TO TRAFFIC)





LEGEND

LANE OPEN TO TRAFFIC TYPE I OR II BARRICADE OR DRUM WITH FLASHING BURNING LIGHT 1-0

DRUM OR BARRICADE WITH STEADY BURN LICHT

 \Box SICH ISEE DETAILS

> TYPE 1 OR II CHECK BARRICADE WITH STEADY LIGHT BURN

GENERAL NOTES

COMES MAY BE SUBSTITUTED FOR BARRICADES OR DRUMS AT HALF THE SPACING DURING DAY OPERATIONS, COMES SMALL BE A MINDAUM OF 710 1289 IN HEIGHT.

STEADY BURNING LIGHTS WILL NOT BE REQUIRED ON BARRICADES OR DRUMS FOR DAY OFERATIONS, ALL LIGHTS WILL BE MONODIRECTIONAL.

REFLECTORIZED TEMPORARY PAVEMENT MARKING TAPE SHALL BE PLACED THROUGHOUT THE BARRICADED AREA OF EACH BAY WHERE THE CLOSURE TIME IS GREATER THAN FOURTEEN DAYS.

This application also applies when work is being performed in the right lanels and the right turn bay is to rewarn open, linder this condition, right turn lane" r3-100 gog \times 600 (24 \times 24) and M6-28 530 \times 380 (21 \times 19) shall be used.

THESE CONTROLS SHALL SUPPLEMENT MAINLINE TRAFFIC CONTROL FOR LANE CLOSURES.

LUNGITUDINAL DIMENSIONS MAY BE ADJUSTED TO FIT FIELD CONDITIONS.

TRAFFIC CONTROL AND PROTECTION AT TURN BAYS ITO REMAIN OPEN TO TRAFFIC SHALL BE INCLUDED IN THE COST SPECIFIED TRAFFIC CONTROL-STANDARDS OR ITEMS.

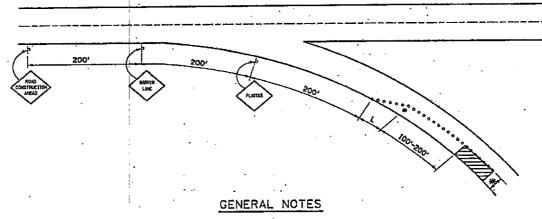
ALL DIMENSIONS ARE IN MILLIMETERS LINCHESI INLESS OTHERWISE SHOWN

94,2

FAP Route 738 (IL 251)

	ROUTE NO.	SEC.	COUNTY	TOTAL	SHEET
				SHEETS	NO.
ļ	F.A.P. 738	(4,5)RS	WINNEBAGO	48	45
	CONTRACT			I	

TRAFFIC CONTROL AND PROTECTION FOR RAMPS CONTRAC



CONES AT 8 m (25') CENTERS FOR 105 m (350'). ADDITIONAL CONES MAY BE PLACED AT 15 m (50') CENTERS. WHEN DRUMS OR BARRICADES ARE USED. THE INTERVAL DEVICES MAY BE DOUBLED.

* WIDTH OF CLOSURE SHOWN ON RAMP PATCHING SCHEDULE OR AS DIRECTED BY ENGINEER.

L= CLOSURE WIDTH-TAPER RATIO IS SPEED LIMIT/1 (POSTED OR ADVISORY)

ANY VISIBLE REPAIRS REQUIRED ON THE SHOULDER BECAUSE OF TRAFFIC SHALL BE PROVIDED AT THE CONTRACTORS EXPENSE. THE ENGINEER SHALL BE THE SOLE JUDGE FOR ANY SHOULDER REPAIRS.

TRAFFIC CONTROL AND PROTECTION FOR RAMPS SHALL BE INCLUDED IN THE COST OF STANDARD 701406 OR 701401

THE RAMP SHALL BE COMPLETELY OPEN TO TRAFFIC BY NIGHTFALL.

THE RAMP SHALL BE COMPLETEL! OFEN TO TRAFFIC DI MISTILIA

SIGN

SYMBOLS

WORK AREA

BARRICADE OR DRUM

CONE, DRUM OR BARRICADE

FLACCER WITH TRAFFIC CONTROL SIGN

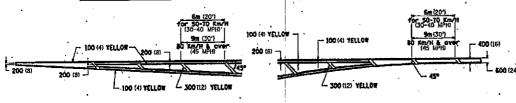
ALL DIMENSIONS ARE IN MILLIMETERS (INCHES)
UNLESS OTHERWISE SHOWN.

95.2

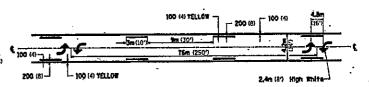
			-	1	
ROUTE NO.	SEC.	COUNTY	TOTAL SHEETS	SHEET NO.	
F.A.P. 738	(4,5)RS	WINNEBAGO	48	46	
CONTRACT	#64418				

TYPICAL PAVEMENT MARKINGS

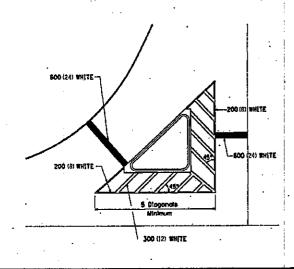
TYPICAL PAVEMENT MARKING FOR FLUSH MEDIAN



MEDIAN PAVEMENT MARKING

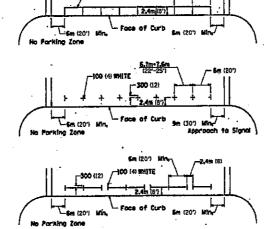


TYPICAL ISLAND OFFSET SHOULDER WIDTH



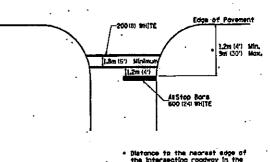
TYPICAL PARKING SPACING

-100 (4) WHITE



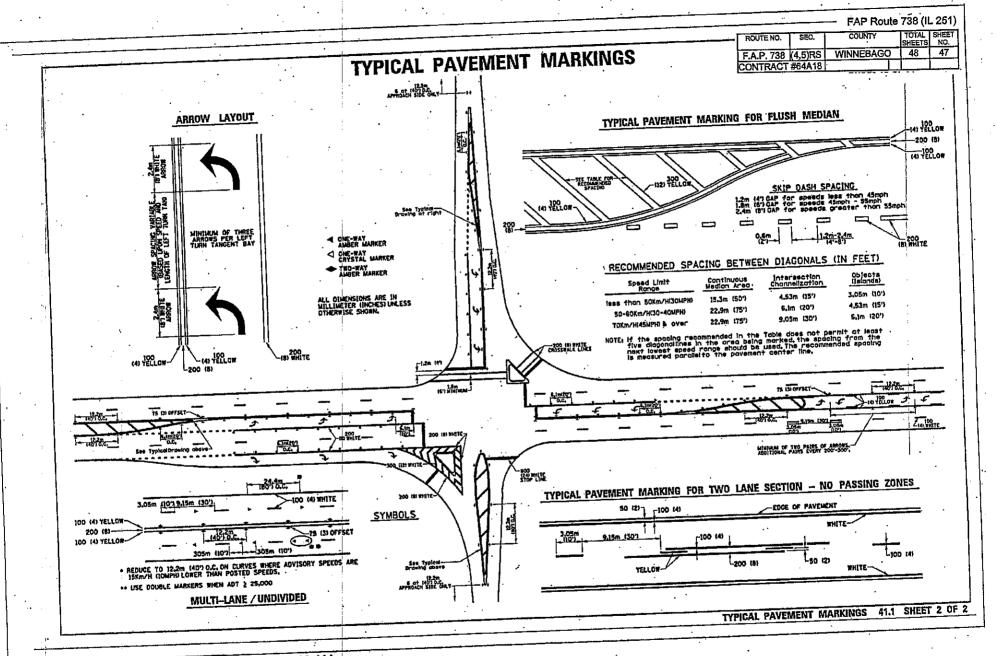
.. ALL DIMENSIONS ARE IN MILLIMETERS (INCHES) UNLESS OTHERWISE NOTED.

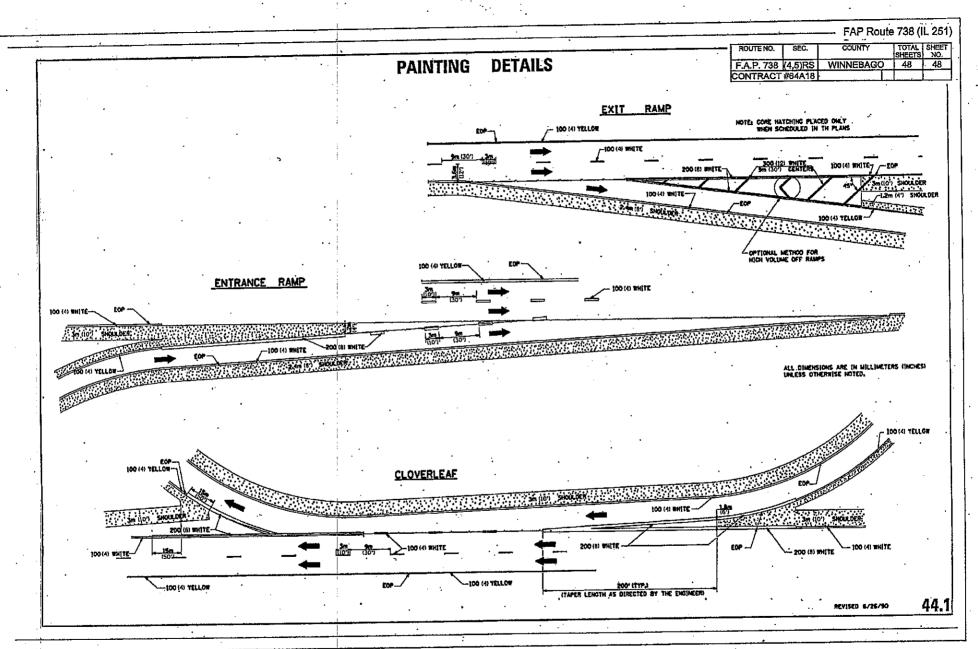
STANDARD CROSSWALK MARKING See Schedules for Locations



the intersecting roodway in the obsence of a marked prosestor.

TYPICAL PAVEMENT MARKINGS 41.1 SHEET 1 OF 2





REQUIRED CONTRACT PROVISIONS FEDERAL-AID CONSTRUCTION CONTRACTS

		Page
I.	General	1
II.	Nondiscrimination	1
III.	Nonsegregated Facilities	3
IV.	Payment of Predetermined Minimum Wage	3
V.	Statements and Payrolls	6
VI.	Record of Materials, Supplies, and Labor	
VIII.	Safety: Accident Prevention	
IX.	False Statements Concerning Highway Projects.	7
Χ.	Implementation of Clean Air Act and Federal	
	Water Pollution Control Act	8
XI.	Certification Regarding Debarment, Suspension,	
	Ineligibility, and Voluntary Exclusion	8
XII.	Certification Regarding Use of Contract Funds for	or
	Lobbying	9

ATTACHMENTS

A. Employment Preference for Appalachian Contracts (included in Appalachian contracts only)

I. GENERAL

- 1. These contract provisions shall apply to all word performed on the contract by the contractor's own organization and with the assistance of workers under the contractor's immediate superintendence and to all work performed on the contract by piecework, station work, or by subcontract.
- 2. Except as otherwise provided for in each section, the contractor shall insert in each subcontract all of the stipulations contained in these Required Contract Provisions, and further require their inclusion in any lower tier subcontract or purchase order that may in turn be made. The Required Contract Provisions shall not be incorporated by reference in any case. The prime contractor shall be responsible for compliance by any subcontractor or lower tier subcontractor with these Required Contract Provisions.
- A breach of any of the stipulations contained in these Required Contract Provisions shall be sufficient grounds for termination of the contract.
- 4. A breach of the following clauses of the Required Contract Provisions may also be grounds for debarment as provided in 29 CFR 5.12:

Section I, paragraph 2; Section IV, paragraphs 1, 2, 3, 4 and 7; Section V, paragraphs 1 and 2a through 2g.

- 5. Disputes arising out of the labor standards provisions of Section IV (except paragraph 5) and Section V of these Required Contract Provisions shall not be subject to the general disputes clause of this contract. Such disputes shall be resolved in accordance with the procedures of the U.S. Department of Labor (DDL) as set forth in 29 CFR 5, 6 and 7. Disputes within the meaning of this clause include disputes between the contractor (or any of its subcontractors) and the contracting agency, the DOL, or the contractor's employees or their representatives.
- 6. Selection of Labor: During the performance of this contract, the contractor shall not:
 - a. Discriminate against labor from any other State, possession, or territory of the United States (except for employment preference for Appalachian contracts, when applicable, as specified in Attachment A), or
- b. Employ convict labor for any purpose within the limits of the project unless it is labor performed by convicts who are on parole, supervised release, or probation.

(Applicable to all Federal-aid construction contracts and to all related subcontracts of \$10,000 or more.)

- 1. Equal Employment Opportunity: Equal employment opportunity (EEO) requirements not to discriminate and to take affirmative action to assure equal opportunity as set forth under laws, executive orders, rules, regulations (28 CFR 35, 29 CFR 1630 and 41 CFR 60 (and orders of the Secretary of Labor as modified by the provisions prescribed herein, and imposed pursuant to 23 U.S.C. 140 shall constitute the EEO and specific affirmative action standards for the contractor's project activities under this contract. The Equal Opportunity Construction Contract Specifications set forth under 41 CFR 60-4.3 and the provisions of the American Disabilities Act of 1990 (42 U.S.C. 12101 et seq.) set forth under 28 CFR 35 and 29 CFR 1630 are incorporated by reference in this contract. In the execution of this contract, the contractor agrees to comply with the following minimum specific requirement activities of EEO:
 - a. The contractor will work with the State highway agency (SHA) and the Federal Government in carrying out EEO obligations and in their review of his/her activities under the contract.
 - b. The contractor will accept as his operating policy the following statement:
 - "It is the policy of this Company to assure that applicants are employed, and that employees are treated during employment, without regard to their race, religion, sex, color, national origin, age or disability. Such action shall include: employment, upgrading, demotion, or transfer; recruitment or recruitment advertising; layoff or termination; rates of pay or other forms of compensation; and selection for training, including apprenticeship, preapprenticeship, and/or on-the-job-training."
- 2. EEO Officer: The contractor will designate and make known to the SHA contracting officers an EEO Officer who will have the responsibility for an must be capable of effectively administering and promoting an active contractor program of EEO and who must be assigned adequate authority and responsibility to do so.
- 3. Dissemination of Policy: All members of the contractor's staff who are authorized to hire, supervise, promote, and discharge employees, or who recommend such action, or who are substantially involved in such action, will be made fully cognizant of, and will implement, the contractor's EEO policy and contractual responsibilities to provide EEO in each grade and classification of employment. To ensure that the above

Page 1

agreement will be met, the following actions will be taken as a minimum:

- a. Periodic meetings of supervisory and personnel office employees will be conducted before the start of work and then not less often than once every six months, at which time the contractor's EEO policy and its implementation will be reviewed and explained. The meetings will be conducted by the EEO Officer.
- b. All new supervisory or personnel office employees will be given a thorough indoctrination by the EEO Officer, covering all major aspects of the contractor's EEO obligations within thirty days following their reporting for duty with the contractor.
- c. All personnel who are engaged in direct recruitment for the project will be instructed by the EEO Officer in the contractor's procedures for locating and hiring minority group employees.
- d. Notices and posters setting forth the contractor's EEO policy will be placed in areas readily accessible to employees, applicants for employment and potential employees.
- e. The contractor's EEO policy and the procedures to implement such policy will be brought to the attention of employees by means of meetings, employee handbooks, or other appropriate means.
- 4. Recruitment: When advertising for employees, the contractor will include in all advertisements for employees the notation: "An Equal Opportunity Employer." All such advertisements will be placed in publications having a large circulation among minority groups in the area from which the project work force would normally be derived.
 - a. The contractor will, unless precluded by a valid bargaining agreement, conduct systematic and direct recruitment through public and private employees referral sources likely to yield qualified minority group applicants. To meet this requirement, the contractor will identify sources of potential minority group employees, and establish which such identified sources procedures whereby minority group applicants may be referred to the contractor for employment consideration.
 - b. In the event the contractor has a valid bargaining agreement providing for exclusive hiring hall referrals, he is expected to observe the provisions of that agreement to the extent that the system permits the contractor's compliance with EEO contract provisions. (The DOL has held that where implementation of such agreements have the effect of discriminating against minorities or women, or obligates the contractor to do the same, such implementation violates Executive Order 11246, as amended.)
 - c. The contractor will encourage his present employees to refer minority group applicants for employment. Information and procedures with regard to referring minority group applicants will be discussed with employees.
- 5. Personnel Actions: Wages, working conditions, and employee benefits shall be established and administered, and personnel actions of every type, including hiring, upgrading, promotion, transfer, demotion, layoff, and termination, shall be taken without regard to race, color, religion, sex, national origin, age or disability. The following procedures shall be followed:
 - a. The contractor will conduct periodic inspections of project sites to insure that working conditions and employee facilities do not indicate discriminatory treatment of project site personnel.
 - b. The contractor will periodically evaluate the spread of wages paid within each classification to determine any

evidence of discriminatory wage practices.

- c. The contractor will periodically review selected personnel actions in depth to determine whether there is evidence of discrimination. Where evidence is found, the contractor will promptly take corrective action. If the review indicates that the discrimination may extend beyond the actions reviewed, such corrective action shall include all affected persons.
- d. The contractor will promptly investigate all complaints of alleged discrimination made to the contractor in connection with his obligations under this contract, will attempt to resolve such complaints, and will take appropriate corrective action within a reasonable time. If the investigation indicates that the discrimination may affect persons other than the complainant, such corrective action shall include such other persons. Upon completion of each investigation, the contractor will inform every complainant of all of his avenues of appeal.

6. Training and Promotion:

- a. The contractor will assist in locating, qualifying, and increasing the skills of minority group and women employees, and applicants for employment.
- b. Consistent with the contractor's work force requirements and as permissible under Federal and State regulations, the contractor shall make full use of training programs, i.e., apprenticeship, and on-the-job training programs for the geographical area of contract performance. Where feasible, 25 percent of apprentices or trainees in each occupation shall be in their first year of apprenticeship or training. In the event a special provision for training is provided under this contract, this subparagraph will be superseded as indicated in the special
- c. The contractor will advise employees and applicants for employment of available training programs and entrance requirements for each.
- d. The contractor will periodically review the training and promotion potential of minority group and women employees and will encourage eligible employees to apply for such training and promotion.
- 7. Unions: If the contractor relies in whole or in part upon unions as a source of employees, the contractor will use his/her best efforts to obtain the cooperation of such unions to increase opportunities for minority groups and women within the unions, and to effect referrals by such unions of minority and female employees. Actions by the contractor either directly or through a contractor's association acting as agent will include the procedures set forth below:
 - a. The contractor will use best efforts to develop, in cooperation with the unions, joint training programs aimed toward qualifying more minority group members and women for membership in the unions and increasing the skills of minority group employees and women so that they may qualify for higher paying employment.
 - b. The contractor will use best efforts to incorporate an EEO clause into each union agreement to the end that such union will be contractually bound to refer applicants without regard to their race, color, religion, sex, national origin, age or disability.
 - c. The contractor is to obtain information as to the referral practices and policies of the labor union except that to the extent such information is within the exclusive possession of the labor union and such labor union refuses to furnish such information to the contractor, the contractor shall so certify to

the SHA and shall set forth what efforts have been made to obtain such information.

- d. In the event the union is unable to provide the contractor with a reasonable flow of minority and women referrals within the time limit set forth in the collective bargaining agreement, the contractor will, through independent recruitment efforts, fill the employment vacancies without regard to race, color, religion, sex, national origin, age or disability; making full efforts to obtain qualified and/or qualifiable minority group persons and women. (The DOL has held that it shall be no excuse that the union with which the contractor has a collective bargaining agreement providing for exclusive referral failed to refer minority employees.) In the event the union referral practice prevents the contractor from meeting the obligations pursuant to Executive Order 11246, as amended, and these special provisions, such contractor shall immediately notify the SHA.
- 8. Selection of Subcontractors, Procurement of Materials and Leasing of Equipment: The contractor shall not discriminate on the grounds of race, color, religion, sex, national origin, age or disability in the selection and retention of subcontractors, including procurement of materials and leases of equipment.
 - a. The contractor shall notify all potential subcontractors and suppliers of his/her EEO obligations under this contract.
 - b. Disadvantaged business enterprises (DBE), as defined in 49 CFR 23, shall have equal opportunity to compete for and perform subcontracts which the contractor enters into pursuant to this contract. The contractor will use his best efforts to solicit bids from and to utilize DBE subcontractors or subcontractors with meaningful minority group and female representation among their employees. Contractors shall obtain lists of DBE construction firms from SHA personnel.
 - c. The contractor will use his best efforts to ensure subcontractor compliance with their EEO obligations.
- 9. Records and Reports: The contractor shall keep such records as necessary to document compliance with the EEO requirements. Such records shall be retained for a period of three years following completion of the contract work and shall be available at reasonable times and places for inspection by authorized representatives of the SHA and the FHWA.
 - a. The records kept by the contractor shall document the following:
 - (1) The number of minority and non-minority group members and women employed in each work classification on the project:
 - (2) The progress and efforts being made in cooperation with unions, when applicable, to increase employment opportunities for minorities and women;
 - (3) The progress and efforts being made in locating, hiring, training, qualifying, and upgrading minority and female employees; and
 - (4) The progress and efforts being made in securing the services of DBE subcontractors or subcontractors with meaningful minority and female representation among their employees.

b. The contractors will submit an annual report to the SHA each July for the duration of the project, indicating the number of minority, women, and non-minority group employees currently engaged in each work classification required by the contract work. This information is to be reported on Form FHWA-1391. If on-the-job training is being required by special provision, the contractor will be required to collect and report training data.

III. NONSEGREGATED FACILITIES

(Applicable to all Federal-aid construction contracts and to all related subcontracts of \$10,000 or more.)

- a. By submission of this bid, the execution of this contract or subcontract, or the consummation of this material supply agreement or purchase order, as appropriate, the bidder, Federal-aid construction contractor, subcontractor, material supplier, or vendor, as appropriate, certifies that the firm does not maintain or provide for its employees any segregated facilities at any of its establishments, and that the firm does not permit its employees to perform their services at any location, under its control, where segregated facilities are maintained. The firm agrees that a breach of this certification is a violation of the EEO provisions of this contract. The firm further certifies that no employee will be denied access to adequate facilities on the basis of sex or disability.
- b. As used in this certification, the term "segregated facilities" means any waiting rooms, work areas, restrooms and washrooms, restaurants and other eating areas, timeclocks, locker rooms, and other storage or dressing areas, parking lots, drinking fountains, recreation or entertainment areas, transportation, and housing facilities provided for employees which are segregated by explicit directive, or are, in fact, segregated on the basis of race, color, religion, national origin, age or disability, because of habit, local custom, or otherwise. The only exception will be for the disabled when the demands for accessibility override (e.g. disabled parking).
- c. The contractor agrees that it has obtained or will obtain identical certification from proposed subcontractors or material suppliers prior to award of subcontracts or consummation of material supply agreements of \$10,000 or more and that it will retain such certifications in its files.

IV. PAYMENT OF PREDETERMINED MINIMUM WAGE

(Applicable to all Federal-aid construction contracts exceeding \$2,000 and to all related subcontracts, except for projects located on roadways classified as local roads or rural minor collectors, which are exempt.)

1. General:

a. All mechanics and laborers employed or working upon the site of the work will be paid unconditionally and not less often than once a week and without subsequent deduction or rebate on any account [except such payroll deductions as are permitted by regulations (29 CFR 3) issued by the Secretary of Labor under the Copeland Act (40 U.S.C. 276c)] the full amounts of wages and bona fide fringe benefits (or cash equivalents thereof) due at time of payment. The payment shall be computed at wage rates not less than those contained in the wage determination of the Secretary of Labor (hereinafter "the wage determination") which is attached hereto and made a part hereof, regardless of any contractual relationship which may be alleged to exist between the

contractor or its subcontractors and such laborers and mechanics. The wage determination (including any additional classifications and wage rates conformed under paragraph 2 of this Section IV and the DOL poster (WH-1321) or Form FHWA-1495) shall be posted at all times by the contractor and its subcontractors at the site of the work in a prominent and accessible place where it can be easily seen by the workers. For the purpose of this Section, contributions made or costs reasonably anticipated for bona fide fringe benefits under Section 1(b)(2) of the Davis-Bacon Act (40 U.S.C. 276a) on behalf of laborers or mechanics are considered wages paid to such laborers or mechanics, subject to the provisions of Section IV, paragraph 3b, hereof. Also, for the purpose of this Section, regular contributions made or costs incurred for more than a weekly period (but not less often than quarterly) under plans, funds, or programs, which cover the particular weekly period, are deemed to be constructively made or incurred during such weekly period. Such laborers and mechanics shall be paid the appropriate wage rate and fringe benefits on the wage determination for the classification of work actually performed, without regard to skill, except as provided in paragraphs 4 and 5 of this Section IV.

- b. Laborers or mechanics performing work in more than one classification may be compensated at the rate specified for each classification for the time actually worked therein, provided, that the employer's payroll records accurately set forth the time spent in each classification in which work is performed.
- c. All rulings and interpretations of the Davis-Bacon Act and related acts contained in 29 CFR 1, 3, and 5 are herein incorporated by reference in this contract.

2. Classification:

- a. The SHA contracting officer shall require that any class of laborers or mechanics employed under the contract, which is not listed in the wage determination, shall be classified in conformance with the wage determination.
- b. The contracting officer shall approve an additional classification, wage rate and fringe benefits only when the following criteria have been met:
- (1) the work to be performed by the additional classification requested is not performed by a classification in the wage determination;
- (2) the additional classification is utilized in the area by the construction industry:
- (3) the proposed wage rate, including any bona fide fringe benefits, bears a reasonable relationship to the wage rates contained in the wage determination; and
- (4) with respect to helpers, when such a classification prevails in the area in which the work is performed.
- c. If the contractor or subcontractors, as appropriate, the laborers and mechanics (if known) to be employed in the additional classification or their representatives, and the contracting officer agree on the classification and wage rate (including the amount designated for fringe benefits where appropriate), a report of the action taken shall be sent by the contracting officer to the DOL, Administrator of the Wage and Hour Division, Employment Standards Administration, Washington, D.C. 20210. The Wage and Hour Administrator, or an authorized representative, will approve, modify, or

disapprove every additional classification action within 30 days of receipt and so advise the contracting officer or will notify the contracting officer within the 30-day period that additional time is necessary.

- d. In the event the contractor or subcontractors, as appropriate, the laborers or mechanics to be employed in the additional classification or their representatives, and the contracting officer do not agree on the proposed classification and wage rate (including the amount designated for fringe benefits, where appropriate), the contracting officer shall refer the question, including the views of all interested parties and the recommendation of the contracting officer, to the Wage and Hour Administrator for determination. Said Administrator, or an authorized representative, will issue a determination within 30 days of receipt and so advised the contracting officer or will notify the contracting officer within the 30-day period that additional time is necessary.
- e. The wage rate (including fringe benefits where appropriate) determined pursuant to paragraph 2c or 2d of this Section IV shall be paid to all workers performing work in the additional classification from the first day on which work is performed in the classification.

3. Payment of Fringe Benefits:

- a. Whenever the minimum wage rate prescribed in the contract for a class of laborers or mechanics includes a fringe benefit which is not expressed as an hourly rate, the contractor or subcontractors, as appropriate, shall either pay the benefit as stated in the wage determination or shall pay another bona fide fringe benefit or an hourly case equivalent thereof.
- b. If the contractor or subcontractor, as appropriate, does not make payments to a trustee or other third person, he/she may consider as a part of the wages of any laborer or mechanic the amount of any cost reasonably anticipated in providing bona fide fringe benefits under a plan or program, provided that the Secretary of Labor has found, upon the written request of the contractor, that the applicable standards of the Davis-Bacon Act have been met. The Secretary of Labor may require the contractor to set aside in a separate account assets for the meeting of obligations under the plan or program.
- 4. Apprentices and Trainees (Programs of the U.S. DOL) and Helpers:

a. Apprentices:

- (1) Apprentices will be permitted to work at less than the predetermined rate for the work they performed when they are employed pursuant to and individually registered in a bona fide apprenticeship program registered with the DOL, Employment and Training Administration, Bureau of Apprenticeship and Training, or with a State apprenticeship agency recognized by the Bureau, or if a person is employed in his/her first 90 days of probationary employment as an apprentice in such an apprenticeship program, who is not individually registered in the program, but who has been certified by the Bureau of Apprenticeship and Training or a State apprenticeship agency (where appropriate) to be eligible for probationary employment as an apprentice.
- (2) The allowable ratio of apprentices to journeyman-level employees on the job site in any craft classification shall not

be greater than the ratio permitted to the contractor as to the entire work force under the registered program. Any employee listed on a payroll at an apprentice wage rate, who is not registered or otherwise employed as stated above, shall be paid not less than the applicable wage rate listed in the wage determination for the classification of work actually performed. In addition, any apprentice performing work on the job site in excess of the ratio permitted under the registered program shall be paid not less than the applicable $\,$ wage rate on the wage determination for the work actually performed. Where a contractor or subcontractor is performing construction on a project in a locality other than that in which its program is registered, the ratios and wage rates (expressed in percentages of the journeyman-level hourly rate) specified in the contractor's or subcontractor's registered program shall be observed.

- (3) Every apprentice must be paid at not less than the rate specified in the registered program for the apprentice's level of progress, expressed as a percentage of the journeyman-level hourly rate specified in the applicable wage determination. Apprentices shall be paid fringe benefits in accordance with the provisions of the apprenticeship program. If the apprenticeship program does not specify fringe benefits, apprentices must be paid the full amount of fringe benefits listed on the wage determination for the applicable classification. If the Administrator for the Wage and Hour Division determines that a different practice prevails for the applicable apprentice classification, fringes shall be paid in accordance with that determination.
- (4) In the event the Bureau of Apprenticeship and Training, or a State apprenticeship agency recognized by the Bureau, withdraws approval of an apprenticeship program, the contractor or subcontractor will no longer be permitted to utilize apprentices at less than the applicable predetermined rate for the comparable work performed by regular employees until an acceptable program is approved.

b. Trainees:

- (1) Except as provided in 29 CFR 5.16, trainees will not be permitted to work at less than the predetermined rate for the work performed unless they are employed pursuant to and individually registered in a program which has received prior approval, evidenced by formal certification by the DOL, Employment and Training Administration.
- (2) The ratio of trainees to journeyman-level employees on the job site shall not be greater than permitted under the plan approved by the Employment and Training Administration. Any employee listed on the payroll at a trainee rate who is not registered and participating in a training plan approved by the Employment and Training Administration shall be paid not less than the applicable wage rate on the wage determination for the classification of work actually performed. In addition, any trainee performing work on the job site in excess of the ratio permitted under the registered program shall be paid not less than the applicable wage rate on the wage determination for the work actually performed.
- (3) Every trainee must be paid at not less than the rate specified in the approved program for his/her level of progress, expressed as a percentage of the journeyman-level hourly rate specified in the applicable wage determination. Trainees shall be paid fringe benefits in accordance with the provisions of the trainee program. If the trainee program does not mention fringe benefits, trainees shall be paid the full amount of fringe benefits

Wage and Hour Division determines that there is an apprenticeship program associated with the corresponding journeyman-level wage rate on the wage determination which provides for less than full fringe benefits for apprentices, in which cases such trainees shall receive the same fringe benefits as apprentices.

(4) In the event the Employment and Training Administration withdraws approval of a training program, the contractor or subcontractor will no longer be permitted to utilize trainees at less than the applicable predetermined rate for the work performed until an acceptable program is approved.

c. Helpers:

Helpers will be permitted to work on a project if the helper classification is specified and defined on the applicable wage determination or is approved pursuant to the conformance procedure set forth in Section IV. 2. Any worker listed on a payroll at a helper wage rate, who is not a helper under a approved definition, shall be paid not less than the applicable wage rate on the wage determination for the classification of work actually performed.

5. Apprentices and Trainees (Programs of the U.S. DOT):

Apprentices and trainees working under apprenticeship and skill training programs which have been certified by the Secretary of Transportation as promoting EEO in connection with Federal-aid highway construction programs are not subject to the requirements of paragraph 4 of this Section IV. The straight time hourly wage rates for apprentices and trainees under such programs will be established by the particular programs. The ratio of apprentices and trainees to journeymen shall not be greater than permitted by the terms of the particular program.

6. Withholding:

The SHA shall upon its own action or upon written request of an authorized representative of the DOL withhold, or cause to be withheld, from the contractor or subcontractor under this contract or any other Federal contract with the same prime contractor or any other Federallyassisted contract subject to Davis-Bacon prevailing wage requirements which is held by the same prime contractor, as much of the accrued payments or advances as may be considered necessary to pay laborers and mechanics, including apprentices, trainee's and helpers, employed by the contractor or any subcontractor the full amount of wages required by the contract. In the event of failure to pay any laborer or mechanic, including any apprentice, trainee, or helper, employed or working on the site of the work, all or part of the wages required by the contract, the SHA contracting officer may, after written notice to the contractor, take such action as may be necessary to cause the suspension of any further payment, advance, or guarantee of funds until such violations have ceased.

7. Overtime Requirements:

No contractor or subcontractor contracting for any part of the contract work which may require or involve the employment of laborers, mechanics, watchmen, or guards (including apprentices, trainees, and helpers described in paragraphs 4 and 5 above) shall require or permit any laborer, mechanic, watchman, or guard in any workweek in which he/she is employed on such work, to work in excess of 40 hours in such workweek unless such laborer, mechanic, watchman, or guard receives compensation at a rate not less than one-and-one-half times his/her basic rate of pay for all hours worked in excess of 40 hours in such workweek.

8. Violation:

Liability for Unpaid Wages; Liquidated Damages: In the event of any violation of the clause set forth in paragraph 7 above, the contractor and any subcontractor responsible thereof shall be liable to the affected employee for his/her unpaid wages. In addition, such contractor and subcontractor shall be liable to the United States (in the case of work done under contract for the District of Columbia or a territory, to such District or to such territory) for liquidated damages. Such liquidated damages shall be computed with respect to each individual laborer, mechanic, watchman, or guard employed in violation of the clause set forth in paragraph 7, in the sum of \$10 for each calendar day on which such employee was required or permitted to work in excess of the standard work week of 40 hours without payment of the overtime wages required by the clause set forth in paragraph 7.

9. Withholding for Unpaid Wages and Liquidated Damages:

The SHA shall; upon its own action or upon written request of any authorized representative of the DOL withhold, or cause to be withheld, from any monies payable on account of work performed by the contractor or subcontractor under any such contract or any other Federal contract with the same prime contractor, or any other Federally-assisted contract subject to the Contract Work Hours and Safety Standards Act, which is held by the same prime contractor, such sums as may be determined to be necessary to satisfy any liabilities of such contractor or subcontractor for unpaid wages and liquidated damages as provided in the clause set forth in paragraph 8 above.

V. STATEMENTS AND PAYROLLS

(Applicable to all Federal-aid construction contracts exceeding \$2,000 and to all related subcontracts, except for projects located on roadways classified as local roads or rural collectors, which are exempt.)

1. Compliance with Copeland Regulations (29 CFR 3):

The contractor shall comply with the Copeland Regulations of the Secretary of Labor which are herein incorporated by reference.

- 2. Payrolls and Payroll Records:
 - a. Payrolls and basic records relating thereto shall be maintained by the contractor and each subcontractor during the course of the work and preserved for a period of 3 years from the date of completion of the contract for all laborers, mechanics, apprentices, trainees, watchmen, helpers, and guards working at the site of the work.
 - b. The payroll records shall contain the name, social security number, and address of each such employee; his or her correct classification; hourly rates of wages paid (including rates of contributions or costs anticipated for bona fide fringe benefits or cash equivalent thereof the types described in Section 1(b)(2)(B) of the Davis Bacon Act); daily and weekly number of hours worked; deductions made; and actual wages paid. In addition, for Appalachian contracts, the payroll records shall contain a notation indicating whether the employee does, or does not, normally reside in the labor area as defined in Attachment A, paragraph 1. Whenever the Secretary of Labor, pursuant to Section IV, paragraph 3b, has found that the wages of any laborer or mechanic include the amount of any costs reasonably anticipated in providing benefits under a plan

or program described in Section 1(b)(2)(B) of the Davis Bacon Act, the contractor and each subcontractor shall maintain records which show that the commitment to provide such benefits is enforceable, that the plan or program is financially responsible, that the plan or program has been communicated in writing to the laborers or mechanics affected, and show the cost anticipated or the actual cost incurred in providing benefits. Contractors or subcontractors employing apprentices or trainees under approved programs shall maintain written evidence of the registration of apprentices and trainees, and ratios and wage rates prescribed in the applicable programs.

c. Each contractor and subcontractor shall furnish, each week in which any contract work is performed, to the SHA resident engineer a payroll of wages paid each of its employees (including apprentices trainees, and helpers, described in Section IV, paragraphs 4 and 5, and watchmen and guards engaged on work during the preceding weekly payroll period).

The payroll submitted shall set out accurately and completely all of the information required to be maintained under paragraph 2b of this Section V.

This information may be submitted in any form desired. Optional Form WH-347 is available for this purpose and may be purchased from the Superintendent of Documents (Federal stock number 029-005-0014-1), U.S. Government Printing Office, Washington, D.C. 20402. The prime contractor is responsible for the submission of copies of payrolls by all suncontractors.

- d. Each payroll submitted shall be accompanied by a "Statement of Compliance," signed by the Contractor or subcontractor or his/her agent who pays or supervises the payment of the persons employed under the contract and shall certify the following:
- (1) that the payroll for the payroll period contains the information required to be maintained under paragraph 2b of this Section V and that such information is correct and complete;
- (2) that such laborer or mechanic (including each helper, apprentice, and trainee) employed on the contract during the payroll period has been paid the full weekly wages earned, without rebate, either directly or indirectly, and that no deductions have been made either directly or indirectly from the full wages earned, other than permissible deductions as set forth in the Regulations, 29 CFR 3;
- (3) that each laborer or mechanic has been paid not less that the applicable wage rate and fringe benefits or cash equivalent for the classification of worked performed, as specified in the applicable wage determination incorporated into the contract.
- e. The weekly submission of a properly executed certification set forth on the reverse side of Optional Form WH-347 shall satisfy the requirement for submission of the "Statement of Compliance" required by paragraph 2d of this Section V.
- f. The falsification of any of the above certifications may subject the contractor to civil or criminal prosecution under 18 U/S. C. 1001 and 31 U.S.C. 231.
- g. The contractor or subcontractor shall make the records required under paragraph 2b of this Section V available for

inspection, copying, or transcription by authorized representatives of the SHA, the FHWA, or the DOL, and shall permit such representatives to interview employees during working hours on the job. If the contractor or subcontractor fails to submit the required records or to make them available, the SHA, the FHWA, the DOL, or all may, after written notice to the contractor, sponsor, applicant, or owner, take such actions as may be necessary to cause the suspension of any further payment, advance, or guarantee of funds. Furthermore, failure to submit the required records upon request or to make such records available may be grounds for debarment action pursuant to 29 CFR 5.12.

VI. RECORD OF MATERIALS, SUPPLIES, AND LABOR

- 1. On all federal-aid contracts on the national highway system, except those which provide solely for the installation of protective devices at railroad grade crossings, those which are constructed on a force account or direct labor basis, highway beautification contracts, and contracts for which the total final construction cost for roadway and bridge is less than \$1,000,000 (23 CFR 635) the contractor shall:
 - a. Become familiar with the list of specific materials and supplies contained in Form FHWA-47, "Statement of Materials and Labor Used by Contractor of Highway Construction Involving Federal Funds," prior to the commencement of work under this contract.
 - b. Maintain a record of the total cost of all materials and supplies purchased for and incorporated in the work, and also of the quantities of those specific materials and supplies listed on Form FHWA-47, and in the units shown on Form FHWA-47.
 - c. Furnish, upon the completion of the contract, to the SHA resident engineer on /Form FHWA-47 together with the data required in paragraph 1b relative to materials and supplies, a final labor summary of all contract work indicating the total hours worked and the total amount earned.
- 2. At the prime contractor's option, either a single report covering all contract work or separate reports for the contractor and for each subcontract shall be submitted.

VII. SUBLETTING OR ASSIGNING THE CONTRACT

- 1. The contractor shall perform with its own organization contract work amounting to not less than 30 percent (or a greater percentage if specified elsewhere in he contract) of the total original contract price, excluding any specialty items designated by the State. Specialty items may be performed by subcontract and the amount of any such specialty items performed may be deducted form the total original contract price before computing the amount of work required to be performed by the contractor's own organization (23 CFR 635).
 - a. "Its own organization" shall be construed to include only workers employed and paid directly by the prime contractor and equipment owned or rented by the prime contractor, with or without operators. Such term does not include employees or equipment of a subcontractor, assignee, or agent of the prime contractor.
 - b. "Specialty Items" shall be construed to be limited to work that requires highly specialized knowledge, abilities, or equipment not ordinarily available in the type of contracting organizations qualified and expected to bid on the contract as a

whole and in general are to be limited to minor components of the overall contract.

- 2. The contract amount upon which the requirements set forth in paragraph 1 of Section VII is computed includes the cost of material and manufactured products which are to be purchased or produced by the contractor under the contract provisions.
- 3. The contractor shall furnish (a) a competent superintendent or supervisor who is employed by the firm, has full authority to direct performance of the work in accordance with the contract requirements, and is in charge of all construction operations (regardless of who performs the work) and (b) such other of its own organizational resources (supervision, management, and engineering services) as the SHA contracting officer determines is necessary to assure the performance of the contract.
- 4. No portion of the contract shall be sublet, assigned or otherwise disposed of except with the written consent of the SHA contracting officer, or authorized representative, and such consent when given shall not be construed to relieve the contractor of any responsibility for the fulfillment of the contract.

Written consent will be given only after the SHA has assured that each subcontract is evidenced in writing and that it contains all pertinent provisions and requirements of the prime contract.

VIII. SAFETY: ACCIDENT PREVENTION

- 1. In the performance of this contract the contractor shall comply with all applicable Federal, State, and local laws governing safety, health, and sanitation (23 CFR 635). The contractor shall provide all safeguards, safety devices and protective equipment and take any other needed actions as it determines, or as the SHA contracting officer may determine, to be reasonably necessary to protect the life and health of employees on the job and the safety of the public and to protect property in connection with the performance of the work covered by the contract.
- 2. It is a condition of this contract, and shall be made a condition of each subcontract, which the contractor enters into pursuant to this contract, that the contractor and any subcontractor shall not permit any employee, in performance of the contract, to work in surroundings or under conditions which are unsanitary, hazardous or dangerous to his/her health or safety, as determined under construction safety and health standards (29 CFR 1926) promulgated by the Secretary of Labor, in accordance with Section 107 of the Contract Work Hours and Safety Standards Act (40 U.S. C. 333).
- 3. Pursuant to 29 CFR 1926.3, it is a condition of this contract that the Secretary of Labor or authorized representative thereof, shall have right of entry to any site of contract performance to inspect or investigate the matter of compliance with the construction safety and health standards and to carry out the duties of the Secretary under Section 107 of the Contract Work Hours and Safety Standards Act (40 U.S.C. 333).

IX. FALSE STATEMENTS CONCERNING HIGHWAY PROJECTS

In order to assure high quality and durable construction in conformity with approved plans and specifications and a high degree of reliability on statements and representations made by engineers, contractors, suppliers, and workers on Federal-aid highway projects, it is essential that all persons concerned with the project perform their functions as carefully, thoroughly, and honestly as possible. Willful falsification,

distortion, or misrepresentation with respect to any facts related to the project is a violation of Federal law. To prevent any misunderstanding regarding the seriousness of these and similar acts, the following notice shall be posted on each Federal-aid highway project (23 CFR 635) in one or more places where it is readily available to all persons concerned with the project:

NOTICE TO ALL PERSONNEL ENGAGED ON FEDERAL-AID HIGHWAY PROJECTS

18 U.S.C. 1020 reads as follows:

"Whoever, being an officer, agent or employee of the United States, or of any State or Territory, or whoever, whether a person, association, firm, or corporation, knowingly makes any false statement, false representation, or false report as to the character, quality, quantity, or cost of the material used or to be used, or the quantity or quality of the work performed or to be performed, or the cost thereof in connection with the submission of plans, maps, specifications, contracts, or costs of construction on any highway or related project submitted for approval to the Secretary of Transportation; or

Whoever knowingly makes any false statement, false representation, false report or false claim with respect to the character, quality, quantity, or cost of any work performed or to be performed, or materials furnished or to be furnished, in connection with the construction of any highway or related project approved by the Secretary of Transportation; or

Whoever knowingly makes any false statement or false representation as to material fact in any statement, certificate, or report submitted pursuant to provisions of the Federal-aid Roads Act approved July 1, 1916, (39 Stat. 355), as amended and supplemented;

Shall be fined not more than \$10,000 or imprisoned not more than 5 years or both."

X. IMPLEMENTATION OF CLEAN AIR ACT AND FEDERAL WATER POLLUTION CONTROL ACT

(Applicable to all Federal-aid construction contracts and to all related subcontracts of \$100,000 or more).

By submission of this bid or the execution of this contract, or subcontract, as appropriate, the bidder, Federal-aid construction contractor, or subcontractor, as appropriate, will be deemed to have stipulated as follows:

- 1. That any facility that is or will be utilized in the performance of this contract, unless such contract is exempt under the Clean Air Act, as amended (42 U.S.C. 1857 et seq., as amended by Pub.L. 91-604), and under the Federal Water Pollution Control Act, as amended (33 U.S.C. 1251 et seq., as amended by Pub.L. 92-500), Executive Order 11738, and regulations in implementation thereof (40 CFR 15) is not listed, on the date of contract award, on the U.S. Environmental Protection Agency (EPA) List of Violating Facilities pursuant to 40 CFR 15.20.
- 2. That the firm agrees to comply and remain in compliance with all the requirements of Section 114 of the Clean Air Act and Section 308 of the Federal Water Pollution Control Act and all regulations and guidelines listed thereunder.
- 3. That the firm shall promptly notify the SHA of the receipt of

any communication from the Director, Office of Federal Activities, EPA indicating that a facility that is or will be utilized for the contract is under consideration to be listed on the EPA List of Violating Facilities.

4. That the firm agrees to include or cause to be included the requirements of paragraph 1 through 4 of this Section X in every nonexempt subcontract, and further agrees to take such action as the government may direct as a means of enforcing such requirements.

XI. CERTIFICATION REGARDING DEBARMENT, SUSPENSION, INELIGIBILITY AND VOLUNTARY EXCLUSION

1. Instructions for Certification - Primary Covered Transactions:

(Applicable to all Federal-aid contracts - 49 CFR 29)

- a. By signing and submitting this proposal, the prospective primary participant is providing the certification set out below.
- b. The inability of a person to provide the certification set out below will not necessarily result in denial of participation in this covered transaction. The prospective participant shall submit an an explanation of why it cannot provide the certification set out below. The certification or explanation will be considered in connection with the department or agency's determination whether to enter into this transaction. However, failure of the prospective primary participant to furnish a certification or an explanation shall disqualify such a person from participation in this transaction.
- c. The certification in this clause is a material representation of fact upon which reliance was placed when the department or agency determined to enter into this transaction. If it is later determined that the prospective primary participant knowingly rendered an erroneous certification, in addition to other remedies available to the Federal Government, the department or agency may terminate this transaction for cause of default.
- d. The prospective primary participant shall provide immediate written notice to the department or agency to whom this proposal is submitted if any time the prospective primary participant learns that its certification was erroneous when submitted or has become erroneous by reason of changed circumstances.
- e. The terms "covered transaction," "debarred," "suspended," "ineligible,""lower tier covered transaction," "participant," "person," "primary covered transaction," "principal," "proposal," and "voluntarily excluded," as used in this clause, have the meanings set out in the Definitions and Coverage sections of rules implementing Executive Order 12549. You may contact the department or agency to which this proposal is submitted for assistance in obtaining a copy of those regulations.
- f. The prospective primary participant agrees by submitting this proposal that, should the proposed covered transaction be entered into, it shall not knowingly enter into any lower tier covered transaction with a person who is debarred, suspended, declared ineligible, or voluntarily excluded from participation in this covered transaction, unless authorized by the department or agency entering into this transaction.
- g. The prospective primary participant further agrees by submitting this proposal that it will include the clause titled

"Certification Regarding Debarment, Suspension, Ineligibility and Voluntary Exclusion-Lower Tier Covered Transaction," provided by the department or agency entering into this covered transaction, without modification in all lower tier covered transactions and in all solicitations for lower tier covered transactions.

- h. A participant in a covered transaction may rely upon a certification of a prospective participant in a lower tier covered transaction that is not debarred, suspended, ineligible, or voluntarily excluded from the covered transaction, unless it knows that the certification is erroneous. A participant may decide the method and frequency by which it determines the eligibility of its principals. Each participant may, but is not required to, check the nonprocurement portion of the "Lists of Parties Excluded from Federal Procurement or Nonprocurement Programs" (Nonprocurement List) which is compiled by the General Services Administration.
- i. Nothing contained in the foregoing shall be construed to require establishment of a system of records in order to render in good faith the certification required by this clause. The knowledge and information of participant is not required to exceed that which is normally possessed by a prudent person in the ordinary course of business dealings.
- j. Except for transactions authorized under paragraph f of these instructions, if a participant in a covered transaction knowingly enters into a lower tier covered transaction with a person who is suspended, debarred, ineligible, or voluntarily excluded from participation in this transaction, in addition to other remedies available to the Federal Government, the department or agency may terminate this transaction for cause or default.

Certification Regarding Debarment, Suspension, Ineligibility and Voluntary Exclusion-Primary Covered Transactions

- 1. The prospective primary participant certifies to the best of its knowledge and belief, that it and its principals:
 - a. Are not presently debarred, suspended, proposed for debarment, declared ineligible, or voluntarily excluded from covered transactions by any Federal department or agency;
 - b. Have not within a 3-year period preceding this proposal been convicted of or had a civil judgment rendered against them for commission of fraud or a criminal offense in connection with obtaining, attempting to obtain, or performing a public (Federal, State or local) transaction or contract under a public transaction; violation of Federal or State antitrust statutes or commission of embezzlement, theft, forgery, bribery, falsification or destruction of records, making false statements, or receiving stolen property;
 - c. Are not presently indicted for or otherwise criminally or civilly charged by a governmental entity (Federal, State or local) with commission of any of the offenses enumerated in paragraph 1b of this certification; and
 - d. Have not within a 3-year period preceding this application/proposal had one or more public transactions (Federal, State or local) terminated for cause or default.
- 2. Where the prospective primary participant is unable to certify to any of the statements in this certification, such prospective participant shall attach an explanation to this proposal.

2. Instructions for Certification - Lower Tier Covered Transactions:

(Applicable to all subcontracts, purchase orders and other lower tier transactions of \$25,000 or more - 49 CFR 29)

- a. By signing and submitting this proposal, the prospective lower tier is providing the certification set out below.
- b. The certification in this clause is a material representation of fact upon which reliance was placed when this transaction was entered into. If it is later determined that the prospective lower tier participant knowingly rendered an erroneous certification, in addition to other remedies available to the Federal Government, the department, or agency with which this transaction originated may pursue available remedies, including suspension and/or debarment.
- c. The prospective lower tier participant shall provide immediate written notice to the person to which this proposal is submitted if at any time the prospective lower tier participant learns that its certification was erroneous by reason of changed circumstances.
- d. The terms "covered transaction," "debarred," "suspended," "ineligible," "primary covered transaction," "participant," "person," "principal," "proposal," and "voluntarily excluded," as used in this clause, have the meanings set out in the Definitions and Coverage sections of rules implementing Executive Order 12549. You may contact the person to which this proposal is submitted for assistance in obtaining a copy of those regulations.
- e. The prospective lower tie participant agrees by submitting this proposal that, should the proposed covered transaction be entered into, it shall not knowingly enter into any lower tier covered transaction with a person who is debarred, suspended, declared ineligible, or voluntarily excluded from participation in this covered transaction, unless authorized by the department or agency with which this transaction originated.
- f. The prospective lower tier participant further agrees by submitting this proposal that it will include this clause titled "Certification Regarding Debarment, Suspension, Ineligibility and Voluntary Exclusion-Lower Tier Covered Transaction," without modification, in all lower tier covered transactions and in all solicitations for lower tier covered transactions.
- g. A participant in a covered transaction may rely upon a certification of a prospective participant in a lower tier covered transaction that is not debarred, suspended, ineligible, or voluntarily excluded from the covered transaction, unless it knows that the certification is erroneous. A participant may decide the method and frequency by which it determines the eligibility of its principals. Each participant may, but is not required to, check the Nonprocurement List.
- h. Nothing contained in the foregoing shall be construed to require establishment of a system of records in order to render in good faith the certification required by this clause. The knowledge and information of participant is not required to exceed that which is normally possessed by a prudent person in the ordinary course of business dealing.
- Except for transactions authorized under paragraph e of these instructions, if a participant in a covered transaction knowingly enters into a lower tier covered transaction with a person who is suspended, debarred, ineligible, or voluntarily

excluded from participation in this transaction, in addition to other remedies available to the Federal Government, the department or agency with which this transaction originated may pursue available remedies, including suspension and/or debarment.

Certification Regarding Debarment, Suspension, Ineligibility And Voluntary Exclusion-Lower Tier Covered Transactions:

- 1. The prospective lower tier participant certifies, by submission of this proposal, that neither it nor its principals is presently debarred, suspended, proposed for debarment, declared ineligible, or voluntarily excluded from participation in this transaction by any Federal department or agency.
- 2. Where the prospective lower tier participant is unable to certify to any of the statements in this certification, such prospective participant shall attach an explanation to this proposal.

XII. CERTIFICATION REGARDING USE OF CONTRACT FUNDS FOR LOBBYING

(Applicable to all Federal-aid construction contracts and to all related subcontracts which exceed \$100,000 - 49 CFR 20)

- 1. The prospective participant certifies, by signing and submitting this bid or proposal, to the best of his or her knowledge and belief. that:
 - a. No Federal appropriated funds have been paid or will be paid, by or on behalf of the undersigned, to any person for influencing or attempting to influence an officer or employee of any Federal agency, a Member of Congress, an officer or employee of Congress, or an employee of a Member of Congress in connection with the awarding of any Federal contract, the making of any Federal grant, the making of any Federal loan, the entering into of any cooperative agreement, and the extension, continuation, renewal, amendment, or modification of any Federal contract, grant, loan, or cooperative agreement.
 - b. If any funds other than Federal appropriated funds have been paid or will be paid to any person for influencing or attempting to influence an officer or employee of any Federal agency, a Member of Congress, an officer or employee of Congress, or an employee of a Member of Congress in connection with this Federal contract, grant, loan, or cooperative agreement, the undersigned shall complete and submit Standard Form-LLL, "Disclosure Form to Report Lobbying," in accordance with its instructions.
- 2. This certification is a material representation of fact upon which reliance was placed when this transaction was made or entered into. Submission of this certification is a prerequisite for making or entering into this transaction imposed by 31 U.S.C. 1352. Any person who fails to file the required certification shall be subject to a civil penalty of not less than \$10,000 and not more than \$100,000 for each such failure.
- 3. The prospective participant also agrees by submitting his or her bid or proposal that he or she shall require that the language of this certification be included in all lower tier subcontracts, which exceed \$100,000 and that all such recipients shall certify and disclose accordingly.

MINIMUM WAGES FOR FEDERAL AND FEDERALLY ASSISTED CONSTRUCTION CONTRACTS

This project is funded, in part, with Federal-aid funds and, as such, is subject to the provisions of the Davis-Bacon Act of March 3, 1931, as amended (46 Sta. 1494, as amended, 40 U.S.C. 276a) and of other Federal statutes referred to in a 29 CFR Part 1, Appendix A, as well as such additional statutes as may from time to time be enacted containing provisions for the payment of wages determined to be prevailing by the Secretary of Labor in accordance with the Davis-Bacon Act and pursuant to the provisions of 29 CFR Part 1. The prevailing rates and fringe benefits shown in the General Wage Determination Decisions issued by the U.S. Department of Labor shall, in accordance with the provisions of the foregoing statutes, constitute the minimum wages payable on Federal and federally assisted construction projects to laborers and mechanics of the specified classes engaged on contract work of the character and in the localities described therein.

General Wage Determination Decisions, modifications and supersedes decisions thereto are to be used in accordance with the provisions of 29 CFR Parts 1 and 5. Accordingly, the applicable decision, together with any modifications issued, must be made a part of every contract for performance of the described work within the geographic area indicated as required by an applicable DBRA Federal prevailing wage law and 29 CFR Part 5. The wage rates and fringe benefits contained in the General Wage Determination Decision

NOTICE

The most current **General Wage Determination Decisions** (wage rates) are available on the IDOT web site. They are located on the Letting and Bidding page at http://www.dot.il.gov/desenv/delett.html.

In addition, ten (10) days prior to the letting, the applicable Federal wage rates will be e-mailed to subscribers. It is recommended that all contractors subscribe to the Federal Wage Rates List or the Contractor's Packet through IDOT's subscription service.

PLEASE NOTE: if you have already subscribed to the Contractor's Packet you will automatically receive the Federal Wage Rates.

The instructions for subscribing are at http://www.dot.il.gov/desenv/subsc.html.

If you have any questions concerning the wage rates, please contact IDOT's Chief Contract Official at 217-782-7806.