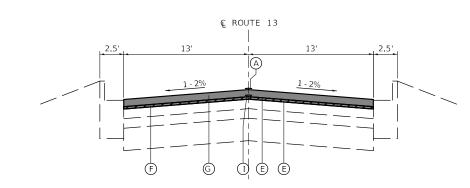


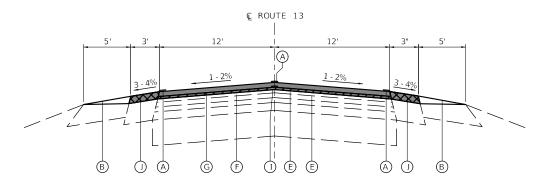
TYPICAL TANGENT SECTION

STA 402+75 TO STA 409+45



TYPICAL TANGENT SECTION

STA 410+15 TO STA 416+80



TYPICAL TANGENT SECTION

STA 416+80 TO STA 509+80 STA 528+65 TO STA 641+80 STA 664+55 TO STA 680+85 STA 683+85 TO STA 692+35 STA 695+10 TO STA 702+65 STA 706+30 TO STA 719+50

LEGEND

A PROPOSED PAVEMENT MARKINGS - 4" (B) PROPOSED AGGREGATE WEDGE SHOULDER, TYPE B PROPOSED TYPE B 6 24 CONCRETE CURB AND GUTTER (D) PROPOSED AGGREGATE SUBBASE, TYPE B - 2" © PROPOSED BITUMINOUS MATERIAL (TACK COAT)

© PROPOSED HMA LEVELING COURSE - 3/4" © PROPOSED HMA SURFACE COURSE - 1 1/2" H PROPOSED HMA SURFACE COURSE - 1 3/4" ① PROPOSED LONGITUDINAL JOINT SEALER ② PROPOSED HMA SHOULDER - 2 1/4" (K) PROPOSED HMA SHOULDER - 2 1/2"

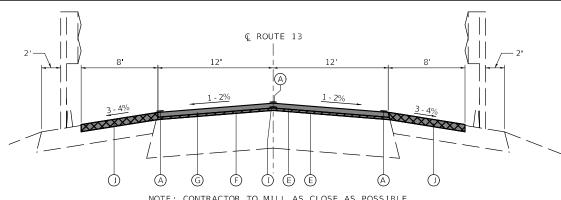


HMA SURFACE COURSE

LEVELING COURSE



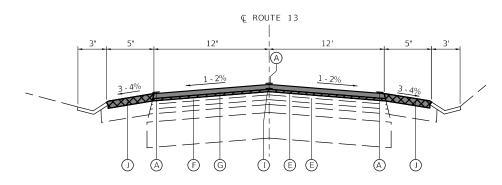
HMA SHOULDER



NOTE: CONTRACTOR TO MILL AS CLOSE AS POSSIBLE WITHOUT IMPACTING THE EXISTING GUARDRAIL.

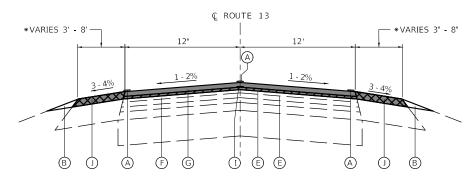
TYPICAL TANGENT SECTION

STA 509+80 TO STA 528+65 BRIDGE OMISSION STA 513+75 TO STA 523+72



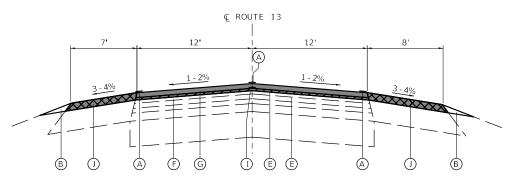
TYPICAL TANGENT SECTION

STA 641+80 TO 654+10



TYPICAL TANGENT SECTION

*VARIES SHOULDER - STA 654+10 TO 661+65 8' SHOULDERS - STA 661+65 TO STA 664+55



TYPICAL TANGENT SECTION

STA 680+85 TO STA 683+85

USER NAME = gowens	DESIGNED - TWC	REVISED -	STATE OF ILLINOIS DEPARTMENT OF TRANSPORTATION	PROPOSED TYPICAL SECTIONS (SHEET 6 OF 8)	F.A.P.	SECTION	COUNTY	TOTAL	SHEET
	DRAWN - TWC	REVISED -			103	(27.25.38.561)RS	ST. CLAIR	87	11
PLOT SCALE = 10.0000 ' / in.	CHECKED - STS	REVISED -		(SHEEL O UP 0)		CONTRACT NO. 76J16			
PLOT DATE = 2/12/2019	DATE 2/12/2019	REVISED		SCALE 10.0000 / in SHEET 6 OF 8 SHEETS STA TO STA		TILLINOIS E	ED AID BROJECT		