If you plan to submit a bid directly to the Department of Transportation

PREQUALIFICATION

Any contractor who desires to become pre-qualified to bid on work advertised by IDOT must submit the properly completed pre-qualification forms to the Bureau of Construction no later that 4:30 p.m. prevailing time twenty-one days prior to the letting of interest. This pre-qualification requirement applies to first time contractors, contractors renewing expired ratings, contractors maintaining continuous pre-qualification or contractors requesting revised ratings. To be eligible to bid, existing pre-qualification ratings must be effective through the date of letting.

REQUESTS FOR AUTHORIZATION TO BID

Contractors downloading and/or ordering CD-ROM's and are wanting to bid on items included in a particular letting must submit the properly completed "Request for Authorization to Bid/or Not For Bid Status" (BDE 124INT) and the ORIGINAL, signed and notarized, "Affidavit of Availability" (BC 57) to the proper office no later than 4:30 p.m. prevailing time, three (3) days prior to the letting date.

WHO CAN BID?

Bids will be accepted from only those companies that request and receive written **Authorization to Bid** from IDOT's Central Bureau of Construction.

WHAT CONSTITUTES WRITTEN AUTHORIZATION TO BID? When a prospective prime bidder submits a "Request for Authorization to Bid/or Not For Bid Status" (BDE 124INT) he/she must indicate at that time which items are being requested For Bidding purposes. Only those items requested For Bidding will be analyzed. After the request has been analyzed, the bidder will be issued a Proposal Denial and/or Authorization Form, approved by the Central Bureau of Construction, that indicates which items have been approved For Bidding. If Authorization to Bid cannot be approved, the Proposal Denial and/or Authorization Form will indicate the reason for denial.

ABOUT AUTHORIZATION TO BID: Firms that have not received an authorization form within a reasonable time of complete and correct original document submittal should contact the department as to status. This is critical in the week before the letting. These documents must be received three days before the letting date. Firms unsure as to authorization status should call the Prequalification Section of the Bureau of Construction at the number listed at the end of these instructions.

ADDENDA AND REVISIONS: It is the contractor's responsibility to determine which, if any, addenda or revisions pertain to any project they may be bidding. Failure to incorporate all relevant addenda or revisions may cause the bid to be declared unacceptable.

Each addendum will be placed with the contract number. Addenda and revisions will also be placed on the Addendum/Revision Checklist and each subscription service subscriber will be notified by e-mail of each addendum and revision issued.

The Internet is the Department's primary way of doing business. The subscription server e-mails are an added courtesy the Department provides. It is suggested that bidder check IDOT's website http://www.dot.il.gov/desenv/delett.html before submitting final bid information.

IDOT is not responsible for any e-mail related failures.

Addenda Questions may be directed to the Contracts Office at (217)782-7806 or D&Econtracts@dot.il.gov

Technical Questions about downloading these files may be directed to Tim Garman (217)524-1642 or garmantr@dot.il.gov.

WHAT MUST BE INCLUDED WHEN BIDS ARE SUBMITTED?: Bidders need not return the entire proposal when bids are submitted. That portion of the proposal that must be returned includes the following:

- 1. All documents from the Proposal Cover Sheet through the Proposal Bid Bond
- 2. Other special documentation and/or information that may be required by the contract special provisions

All proposal documents, including Proposal Guaranty Checks or Proposal Bid Bonds, should be stapled together to prevent loss when bids are processed by IDOT personnel.

ABOUT SUBMITTING BIDS: It is recommended that bidders deliver bids in person to insure they arrive at the proper location prior to the time specified for the receipt of bids. Any bid received at the place of letting after the time specified will not be accepted.

WHO SHOULD BE CALLED IF ASSISTANCE IS NEEDED?

| Questions Regarding | Call |
|--|---------------|
| Prequalification and/or Authorization to Bid | (217)782-3413 |
| Preparation and submittal of bids | (217)782-7806 |
| Mailing of plans and proposals | (217)782-7806 |
| Electronic plans and proposals | (217)524-1642 |

ADDENDUMS AND REVISIONS TO THE PROPOSAL FORMS

Planholders should verify that they have received and incorporated the addendum and/or revision prior to submitting their bid. Failure by the bidder to include an addendum could result in a bid being rejected as irregular.

60

| ILE I GILLI WITTI BIB |
|-----------------------|
| Proposal Submitted By |
| |
| |
| Name |
| |
| Address |
| |
| City |
| |

Letting November 18, 2005

NOTICE TO PROSPECTIVE BIDDERS

This proposal can be used for bidding purposes by only those companies that request and receive written AUTHORIZATION TO BID from IDOT's Central Bureau of Construction. (SEE INSTRUCTIONS ON THE INSIDE OF COVER)

Notice To Bidders, Specifications, Proposal, Contract and Contract Bond



Springfield, Illinois 62764

Contract No. 76269
CALHOUN County
Section 4RS-2,4BR
District 8 Construction Funds
Route FAS 754

| PLEASE MARK THE APPROPRIATE BOX BELOW: |
|---|
| A Bid Bond is included. |
| A Cashier's Check or a Certified Check is included. |

Prepared by

S

Checked by

(Printed by authority of the State of Illinois)

BIDDERS NEED NOT RETURN THE ENTIRE PROPOSAL (See instructions inside front cover)

INSTRUCTIONS

ABOUT IDOT PROPOSALS: All proposals issued by IDOT are potential bidding proposals. Each proposal contains all Certifications and Affidavits, a Proposal Signature Sheet and a Proposal Bid Bond required for Prime Contractors to submit a bid after written **Authorization to Bid** has been issued by IDOT's Central Bureau of Construction.

WHO CAN BID?: Bids will be accepted from only those companies that request and receive written **Authorization to Bid** from IDOT's Central Bureau of Construction. To request authorization, a potential bidder <u>must complete and submit Part B of the Request for Authorization to Bid/or Not For Bid Status form (BDE 124 INT) and submit an original Affidavit of Availability (BC 57).</u>

WHAT CONSTITUTES WRITTEN AUTHORIZATION TO BID?: When a prospective prime bidder submits a "Request for Proposal Forms and Plans" he/she must indicate at that time which items are being requested For Bidding purposes. Only those items requested For Bidding will be analyzed. After the request has been analyzed, the bidder will be issued a Proposal Denial and/or Authorization Form, approved by the Central Bureau of Construction, that indicates which items have been approved For Bidding. If Authorization to Bid cannot be approved, the Proposal Denial and/or Authorization Form will indicate the reason for denial. If a contractor has requested to bid but has not received a Proposal Denial and/or Authorization Form, they should contact the Central Bureau of Construction in advance of the letting date.

WHAT MUST BE INCLUDED WHEN BIDS ARE SUBMITTED?: Bidders need not return the entire proposal when bids are submitted. That portion of the proposal that must be returned includes the following:

- 1. All documents from the Proposal Cover Sheet through the Proposal Bid Bond
- 2. Other special documentation and/or information that may be required by the contract special provisions

All proposal documents, including Proposal Guaranty Checks or Proposal Bid Bonds, should be stapled together to prevent loss when bids are processed by IDOT personnel.

ABOUT SUBMITTING BIDS: It is recommended that bidders deliver bids in person to insure they arrive at the proper location prior to the time specified for the receipt of bids. Any bid received at the place of letting after the time specified will not be accepted.

WHO SHOULD BE CALLED IF ASSISTANCE IS NEEDED?

| Questions Regarding | Call |
|--|--------------|
| Prequalification and/or Authorization to Bid | 217/782-3413 |
| Preparation and submittal of bids | 217/782-7806 |
| Mailing of CD-ROMS | 217/782-7806 |



PROPOSAL

TO THE DEPARTMENT OF TRANSPORTATION

| 1. | Proposal of |
|----|---|
| | for the improvement identified and advertised for bids in the Invitation for Bids as: |
| | Contract No. 76269 |

CALHOUN County
Section 4RS-2,4BR
Route FAS 754
District 8 Construction Funds

Grade raising and bridge replacement of the existing structure carrying Park Street over an unnamed creek all located between French Street and Joe Page Bridge in Hardin.

2. The undersigned bidder will furnish all labor, material and equipment to complete the above described project in a good and workmanlike manner as provided in the contract documents provided by the Department of Transportation. This proposal will become part of the contract and the terms and conditions contained in the contract documents shall govern performance and payments.

BD 353A (Rev. 11/2001)

- 3. ASSURANCE OF EXAMINATION AND INSPECTION/WAIVER. The undersigned further declares that he/she has carefully examined the proposal, plans, specifications, form of contract and contract bond, and special provisions, and that he/she has inspected in detail the site of the proposed work, and that he/she has familiarized themselves with all of the local conditions affecting the contract and the detailed requirements of construction, and understands that in making this proposal he/she waives all right to plead any misunderstanding regarding the same.
- 4. **EXECUTION OF CONTRACT AND CONTRACT BOND.** The undersigned further agrees to execute a contract for this work and present the same to the department within fifteen (15) days after the contract has been mailed to him/her. The undersigned further agrees that he/she and his/her surety will execute and present within fifteen (15) days after the contract has been mailed to him/her contract bond satisfactory to and in the form prescribed by the Department of Transportation, in the penal sum of the full amount of the contract, guaranteeing the faithful performance of the work in accordance with the terms of the contract.
- 5. **PROPOSAL GUARANTY.** Accompanying this proposal is either a bid bond on the department form, executed by a corporate surety company satisfactory to the department, or a proposal guaranty check consisting of a bank cashier's check or a properly certified check for not less than 5 per cent of the amount bid or for the amount specified in the following schedule:

| <u>A</u> | mount (| · · · · · · · · · · · · · · · · · · · | posal <u>ranty</u> | <u> 4</u> | Amount o | f Bid | Proposal <u>Guaranty</u> |
|-------------|---------|---------------------------------------|-----------------------|--------------|----------|--------------|-----------------------------|
| Up to | | \$5,000\$ | 150 | \$2,000,000 | to | \$3,000,000 | \$100,000 |
| \$5,000 | to | \$10,000 \$ | 300 | \$3,000,000 | to | \$5,000,000 | \$150,000 |
| \$10,000 | to | \$50,000 \$1, | 000 | \$5,000,000 | to | \$7,500,000 | \$250,000 |
| \$50,000 | to | \$100,000 \$3, | 000 | \$7,500,000 | to | \$10,000,000 | \$400,000 |
| \$100,000 | to | \$150,000 \$5, | 000 | \$10,000,000 | to | \$15,000,000 | \$500,000 |
| \$150,000 | to | \$250,000 \$7, | 500 | \$15,000,000 | to | \$20,000,000 | \$600,000 |
| \$250,000 | to | \$500,000 \$12, | 500 | \$20,000,000 | to | \$25,000,000 | \$700,000 |
| \$500,000 | to | \$1,000,000 \$25, | 000 | \$25,000,000 | to | \$30,000,000 | \$800,000 |
| \$1,000,000 | to | \$1,500,000 \$50, | 000 | \$30,000,000 | to | \$35,000,000 | \$900,000 |
| \$1,500,000 | to | \$2,000,000 \$75, | 000 | over | | \$35,000,000 | \$1,000,000 |

Bank cashier's checks or properly certified checks accompanying proposals shall be made payable to the Treasurer, State of Illinois, when the state is awarding authority; the county treasurer, when a county is the awarding authority; or the city, village, or town treasurer, when a city, village, or town is the awarding authority.

| If a combination bid is submitted, | the proposal guaranties which | accompany the individual | proposals making up the | combination will be consid | dered as |
|------------------------------------|-------------------------------|--------------------------|-------------------------|----------------------------|----------|
| also covering the combination bid. | | | | | |

The amount of the proposal guaranty check is _______\$(). If this proposal is accepted and the undersigned shall fail to execute a contract bond as required herein, it is hereby agreed that the amount of the proposal guaranty shall become the property of the State of Illinois, and shall be considered as payment of damages due to delay and other causes suffered by the State because of the failure to execute said contract and contract bond; otherwise, the bid bond shall become void or the proposal guaranty check shall be returned to the undersigned.

| Attach Cashier's Check or Cert | ified Check Here |
|--|------------------|
| In the event that one proposal guaranty check is intended to cover two or more propo of the proposal guaranties which would be required for each individual proposal. If th state below where it may be found. | |
| The proposal guaranty check will be found in the proposal for: | n |
| Section No | · |
| County | · |

Mark the proposal cover sheet as to the type of proposal guaranty submitted.

BD 354 (Rev. 11/2001)

6. COMBINATION BIDS. The undersigned further agrees that if awarded the contract for the sections contained in the following combination, he/she will perform the work in accordance with the requirements of each individual proposal comprising the combination bid specified in the schedule below, and that the combination bid shall be prorated against each section in proportion to the bid submitted for the same. If an error is found to exist in the gross sum bid for one or more of the individual sections included in a combination, the combination bid shall be corrected as provided in the specifications.

When a combination bid is submitted, the schedule below must be completed in each proposal comprising the combination.

If alternate bids are submitted for one or more of the sections comprising the combination, a combination bid must be submitted for each alternate.

Schedule of Combination Bids

| Combination | | Combination Bid | | | |
|-------------|----------------------------------|-----------------|-------|--|--|
| No. | Sections Included in Combination | Dollars | Cents | | |
| | | | | | |
| | | | | | |
| | | | | | |
| | | | | | |
| | | | | | |
| | | | | | |

- 7. SCHEDULE OF PRICES. The undersigned bidder submits herewith, in accordance with the rules and instructions, a schedule of prices for the items of work for which bids are sought. The unit prices bid are in U.S. dollars and cents, and all extensions and summations have been made. The bidder understands that the quantities appearing in the bid schedule are approximate and are provided for the purpose of obtaining a gross sum for the comparison of bids. If there is an error in the extension of the unit prices, the unit prices shall govern. Payment to the contractor awarded the contract will be made only for actual quantities of work performed and accepted or materials furnished according to the contract. The scheduled quantities of work to be done and materials to be furnished may be increased, decreased or omitted as provided elsewhere in the contract.
- 8. **CERTIFICATE OF AUTHORITY.** The undersigned bidder, if a business organized under the laws of another State, assures the Department that it will furnish a copy of its certificate of authority to do business in the State of Illinois with the return of the executed contract and bond. Failure to furnish the certificate within the time provided for execution of an awarded contract may be cause for cancellation of the award and forfeiture of the proposal guaranty to the State.

State Job # - C-98-118-03
PPS NBR - 8-06431-0100
County Name - CALHOUN - -

Code - 13 - -

District -

Section Number - 4RS-2,4BR

8 - -

| Project Number | Route |
|----------------|---------|
| | FAS 754 |

| Item Number | Pay Item Description | Unit of Measure | Quantity | х | Unit Price | = | Total Price |
|----------------|-----------------------|--------------------|-----------|---|------------|---|-------------|
| XX004951 | CONCRETE STAIRS | L SUM | 1.000 | | | | |
| X0301828 | ENGINEERED BARRIER | SQ YD | 145.000 | | | | |
| X0321905 | SS 1 WAT MN 12 | FOOT | 22.000 | | | | |
| X0321906 | SS 1 WAT MN 15 | FOOT | 110.000 | | | | |
| X0322123 | STAIR REMOVAL | L SUM | 1.000 | | | | |
| X0323954 | SS 2 WAT MN 18 | FOOT | 60.000 | | | | |
| X0325152 | STRUCTURAL INSPECTION | L SUM | 1.000 | | | | |
| X0325153 | MASONRY CLEAN & TUCK | SQ YD | 53.000 | | | | |
| X0325154 | MASONRY RECONSTRUCT | SQ YD | 2.000 | | | | |
| X4066414 | BC SC SUPER "C" N50 | TON | 433.000 | | | | |
| X4066614 | BCBC SUP IL-19.0 N50 | TON | 2,000.000 | | | | |
| X7015000 | CHANGEABLE MESSAGE SN | CAL MO | 4.000 | | | | |
| Z0000990 | AGG FOR TEMP ACCESS | TON | 100.000 | | | | |
| Z0002600 | BAR SPLICERS | EACH | 333.000 | | | | |
| Z0030255 | IMP ATTN TEMP FRN TL2 | EACH | 4.000 | | | | |

State Job # - C-98-118-03
PPS NBR - 8-06431-0100
County Name - CALHOUN - -

Code - 13 - - District - 8 - -

| Project Number | Route |
|----------------|---------|
| | FAS 754 |

| ltem Number | Pay Item Description | Unit of Measure | Quantity | x | Unit Price | = | Total Price |
|----------------|----------------------|--------------------|-----------|---|------------|---|-------------|
| Z0030320 | IMP ATTN REL FRD TL2 | EACH | 2.000 | | | | |
| Z0041500 | PLUG EX CULVERTS | EACH | 1.000 | | | | |
| 20100210 | TREE REMOV OVER 15 | UNIT | 30.000 | | | | |
| 20200100 | EARTH EXCAVATION | CU YD | 274.000 | | | | |
| 20300100 | CHANNEL EXCAV | CU YD | 610.000 | | | | |
| 20400800 | FURNISHED EXCAV | CU YD | 1,288.000 | | | | |
| 20600200 | GRAN EMBANK SPEC | CU YD | 2,699.000 | | | | |
| 20700400 | POROUS GRAN EMB SPEC | CU YD | 150.000 | | | | |
| 20800150 | TRENCH BACKFILL | CU YD | 85.000 | | | | |
| 25000110 | SEEDING CL 1A | ACRE | 0.400 | | | | |
| 25000400 | NITROGEN FERT NUTR | POUND | 35.000 | | | | |
| 25000500 | PHOSPHORUS FERT NUTR | POUND | 35.000 | | | | |
| 25000600 | POTASSIUM FERT NUTR | POUND | 35.000 | | | | |
| 25000700 | AGR GROUND LIMESTONE | TON | 0.800 | | | | |
| 25100115 | MULCH METHOD 2 | ACRE | 0.400 | | | | |

State Job # - C-98-118-03
PPS NBR - 8-06431-0100
County Name - CALHOUN - -

0100 Project Number

Route FAS 754

Code - 13 - - District - 8 - -

| ltem Number | Pay Item Description | Unit of Measure | Quantity | X | Unit Price | = | Total Price |
|----------------|----------------------|--------------------|----------|---|------------|---|-------------|
| 28000250 | TEMP EROS CONTR SEED | POUND | 39.300 | | | | |
| 28000300 | TEMP DITCH CHECKS | EACH | 8.000 | | | | |
| 28000400 | PERIMETER EROS BAR | FOOT | 400.000 | | | | |
| 28000500 | INLET & PIPE PROTECT | EACH | 8.000 | | | | |
| 28100109 | STONE RIPRAP CL A5 | SQ YD | 795.300 | | | | |
| 28200200 | FILTER FABRIC | SQ YD | 795.300 | | | | |
| 28400100 | GABIONS | CU YD | 4.000 | | | | |
| 35101400 | AGG BASE CSE B | TON | 413.800 | | | | |
| 40200800 | AGG SURF CSE B | TON | 602.000 | | | | |
| 40600200 | BIT MATLS PR CT | TON | 8.700 | | | | |
| 40600300 | AGG PR CT | TON | 45.600 | | | | |
| 40600895 | CONSTRUC TEST STRIP | EACH | 2.000 | | | | |
| 40600990 | TEMPORARY RAMP | SQ YD | 729.000 | | | | |
| 42001165 | BR APPR PAVT | SQ YD | 227.000 | | | | |
| 42001300 | PROTECTIVE COAT | SQ YD | 867.000 | | | | |

State Job # - C-98-118-03
PPS NBR - 8-06431-0100
County Name - CALHOUN - -

8 - -

Code - 13 - -

District -

| Project Number | Route | | |
|----------------|---------|--|--|
| | FAS 754 | | |

| ltem Number | Pay Item Description | Unit of Measure | Quantity | x | Unit Price | = | Total Price |
|----------------|-----------------------|--------------------|-----------|---|------------|---|-------------|
| 42001430 | BR APPR PVT CON (FLX) | SQ YD | 45.000 | | | | |
| 42300200 | PCC DRIVEWAY PAVT 6 | SQ YD | 522.000 | | | | |
| 42400100 | PC CONC SIDEWALK 4 | SQ FT | 3,269.000 | | | | |
| 42400800 | DETECTABLE WARNINGS | SQ FT | 152.000 | | | | |
| 44000007 | BIT SURF REM 2 | SQ YD | 1,020.000 | | | | |
| 44000100 | PAVEMENT REM | SQ YD | 1,142.000 | | | | |
| 44000200 | DRIVE PAVEMENT REM | SQ YD | 785.000 | | | | |
| 44000500 | COMB CURB GUTTER REM | FOOT | 34.000 | | | | |
| 44000600 | SIDEWALK REM | SQ FT | 560.000 | | | | |
| 44004250 | PAVED SHLD REMOVAL | SQ YD | 144.000 | | | | |
| 50100100 | REM EXIST STRUCT | EACH | 1.000 | | | | |
| 50102700 | MASONRY REM | CU YD | 2.000 | | | | |
| 50104400 | CONC HDWL REM | EACH | 2.000 | | | | |
| 50104600 | | FOOT | 98.000 | | | | |
| 50105220 | PIPE CULVERT REMOV | FOOT | 257.000 | | | | |

State Job # - C-98-118-03
PPS NBR - 8-06431-0100
County Name - CALHOUN - -

Code - 13 - - District - 8 - -

| Project Number | Route |
|----------------|---------|
| | FAS 754 |

| Item Number | Pay Item Description | Unit of Measure | Quantity | X | Unit Price | = | Total Price |
|----------------|-----------------------|--------------------|------------|---|------------|---|-------------|
| 50200100 | STRUCTURE EXCAVATION | CU YD | 300.000 | | | | |
| 50300100 | FLOOR DRAINS | EACH | 10.000 | | | | |
| 50300225 | CONC STRUCT | CU YD | 35.200 | | | | |
| 50300255 | CONC SUP-STR | CU YD | 140.200 | | | | |
| 50300260 | BR DECK GROOVING | SQ YD | 431.000 | | | | |
| 50300300 | PROTECTIVE COAT | SQ YD | 2,256.000 | | | | |
| 50500105 | F & E STRUCT STEEL | L SUM | 1.000 | | | | |
| 50500505 | STUD SHEAR CONNECTORS | EACH | 2,373.000 | | | | |
| 50800205 | REINF BARS, EPOXY CTD | POUND | 29,400.000 | | | | |
| 50900105 | ALUM RAILING TY L | FOOT | 75.000 | | | | |
| 51000105 | PIPE HANDRAIL | FOOT | 24.000 | | | | |
| 51201600 | FUR STL PILE HP12X53 | FOOT | 510.000 | | | | |
| 51202700 | DRIVE STL PILE | FOOT | 510.000 | | | | |
| 51203600 | TEST PILE ST HP12X53 | EACH | 1.000 | | | | |
| 51204600 | METAL SHOES | EACH | 11.000 | | | | |

State Job # - C-98-118-03
PPS NBR - 8-06431-0100
County Name - CALHOUN - -

Code - 13 - - District - 8 - -

| roject Number | Route | | |
|---------------|---------|--|--|
| | FAS 754 | | |

| Item Number | Pay Item Description | Unit of Measure | Quantity | x | Unit Price | = | Total Price |
|----------------|----------------------|--------------------|-----------|---|------------|---|-------------|
| 51205200 | TEMP SHT PILING | SQ FT | 3,050.000 | | | | |
| 51500100 | NAME PLATES | EACH | 1.000 | | | | |
| 542D0217 | P CUL CL D 1 12 | FOOT | 70.000 | | | | |
| 54213663 | PRC FLAR END SEC 18 | EACH | 2.000 | | | | |
| 54215547 | MET END SEC 12 | EACH | 6.000 | | | | |
| 54248515 | CONCRETE COLLAR | EACH | 1.000 | | | | |
| 550A0050 | STORM SEW CL A 1 12 | FOOT | 130.000 | | | | |
| 550A0070 | STORM SEW CL A 1 15 | FOOT | 94.000 | | | | |
| 550A0090 | STORM SEW CL A 1 18 | FOOT | 97.000 | | | | |
| 60100945 | PIPE DRAINS 12 | FOOT | 38.000 | | | | |
| 60235700 | INLETS TA T3F&G | EACH | 4.000 | | | | |
| 60236200 | INLETS TA T8G | EACH | 2.000 | | | | |
| 60240220 | INLETS TB T3F&G | EACH | 2.000 | | | | |
| 60500060 | REMOV INLETS | EACH | 1.000 | | | | |
| 60605000 | COMB CC&G TB6.24 | FOOT | 2,225.000 | | | | |

State Job # - C-98-118-03
PPS NBR - 8-06431-0100
County Name - CALHOUN - -

Code - 13 - - District - 8 - -

| Project Number | Route |
|----------------|---------|
| | FAS 754 |

| Item Number | Pay Item Description | Unit of Measure | Quantity | x | Unit Price | = | Total Price |
|----------------|-----------------------|--------------------|----------|---|------------|---|-------------|
| 60900330 | TY D INLET BOX 609001 | EACH | 2.000 | | | | |
| 60900515 | CONC THRUST BLOCKS | EACH | 2.000 | | | | |
| 63000000 | SPBGR TY A | FOOT | 12.500 | | | | |
| 63100045 | TRAF BAR TERM T2 | EACH | 1.000 | | | | |
| 63100085 | TRAF BAR TERM T6 | EACH | 4.000 | | | | |
| 63100167 | TR BAR TRM T1 SPL TAN | EACH | 3.000 | | | | |
| 63200310 | GUARDRAIL REMOV | FOOT | 139.000 | | | | |
| 66300105 | CALCIUM CHLORIDE APLD | TON | 4.000 | | | | |
| 66900200 | NON SPL WASTE DISPOSL | CU YD | 170.000 | | | | |
| 66900450 | SPL WASTE PLNS/REPORT | L SUM | 1.000 | | | | |
| 66900530 | SOIL DISPOSAL ANALY | EACH | 2.000 | | | | |
| 66901000 | BACKFILL PLUGS | CU YD | 5.000 | | | | |
| 67000400 | ENGR FIELD OFFICE A | CAL MO | 18.000 | | | | |
| 67100100 | | L SUM | 1.000 | | | | |
| 70100405 | TRAF CONT-PROT 701321 | EACH | 1.000 | | | | |

State Job # - C-98-118-03
PPS NBR - 8-06431-0100
County Name - CALHOUN - -

Code - 13 - - District - 8 - -

| Project Number | Route |
|----------------|---------|
| | FAS 754 |

| ltem Number | Pay Item Description | Unit of Measure | Quantity | x | Unit Price | = | Total Price |
|----------------|-----------------------|--------------------|-----------|---|------------|---|-------------|
| 70100460 | TRAF CONT-PROT 701306 | L SUM | 1.000 | | | | |
| 70100500 | TRAF CONT-PROT 701326 | L SUM | 1.000 | | | | |
| 70101800 | TRAF CONT & PROT SPL | L SUM | 1.000 | | | | |
| 70103815 | TR CONT SURVEILLANCE | CAL DA | 200.000 | | | | |
| 70300100 | SHORT-TERM PAVT MKING | FOOT | 936.000 | | | | |
| 70300220 | TEMP PVT MK LINE 4 | FOOT | 6,125.000 | | | | |
| 70300240 | TEMP PVT MK LINE 6 | FOOT | 700.000 | | | | |
| 70300260 | TEMP PVT MK LINE 12 | FOOT | 90.000 | | | | |
| 70301000 | WORK ZONE PAVT MK REM | SQ FT | 3,074.000 | | | | |
| 70400100 | TEMP CONC BARRIER | FOOT | 630.000 | | | | |
| 70400200 | REL TEMP CONC BARRIER | FOOT | 280.000 | | | | |
| 72400500 | RELOC SIN PAN ASSY TA | EACH | 6.000 | | | | |
| 78000200 | THPL PVT MK LINE 4 | FOOT | 4,354.000 | | | | |
| 78000400 | THPL PVT MK LINE 6 | FOOT | 239.000 | | | | |
| 78000600 | THPL PVT MK LINE 12 | FOOT | 70.000 | | | | |

State Job # - C-98-118-03 PPS NBR - 8-06431-0100

CALHOUN- -

Code - 13 - - District - 8 - -

County Name -

| Project Number | Route |
|----------------|---------|
| | FAS 754 |

| ltem Number | Pay Item Description | Unit of Measure | Quantity | x | Unit Price | = | Total Price |
|----------------|-----------------------|--------------------|----------|---|------------|---|-------------|
| 78001110 | PAINT PVT MK LINE 4 | FOOT | 140.000 | | | | |
| 78008210 | POLYUREA PM T1 LN 4 | FOOT | 572.000 | | | | |
| 78100100 | RAISED REFL PAVT MKR | EACH | 17.000 | | | | |
| 78200410 | GUARDRAIL MKR TYPE A | EACH | 8.000 | | | | |
| 78200500 | BARRIER WALL MARKERS | EACH | 2.000 | | | | |
| 78201000 | TERMINAL MARKER - DA | EACH | 3.000 | | | | |
| 78300200 | RAISED REF PVT MK REM | EACH | 17.000 | | | | |
| 78300500 | PAINT PAVT MK REMOV | SQ FT | 548.000 | | | | |
| 89000200 | TEMP TR SIG INSTALL | L SUM | 1.000 | | | | |

| CON | TRA | CT | ΝL | JM | BER |
|-----|-----|----|----|----|-----|
|-----|-----|----|----|----|-----|

76269

| THIS IS THE TOTAL BID | \$ |
|-----------------------|----|
| | |

NOTES:

- 1. Each PAY ITEM should have a UNIT PRICE and a TOTAL PRICE.
- 2. The UNIT PRICE shall govern if no TOTAL PRICE is shown or if there is a discrepancy between the product of the UNIT PRICE multiplied by the QUANTITY.
- 3. If a UNIT PRICE is omitted, the TOTAL PRICE will be divided by the QUANTITY in order to establish a UNIT PRICE.
- 4. A bid may be declared UNACCEPTABLE if neither a unit price nor a total price is shown.

STATE REQUIRED ETHICAL STANDARDS GOVERNING CONTRACT PROCUREMENT: ASSURANCES, CERTIFICATIONS AND DISCLOSURES

I. GENERAL

- **A.** Article 50 of the Illinois Procurement Code establishes the duty of all State chief procurement officers, State purchasing officers, and their designees to maximize the value of the expenditure of public moneys in procuring goods, services, and contracts for the State of Illinois and to act in a manner that maintains the integrity and public trust of State government. In discharging this duty, they are charged by law to use all available information, reasonable efforts, and reasonable actions to protect, safeguard, and maintain the procurement process of the State of Illinois.
- **B.** In order to comply with the provisions of Article 50 and to carry out the duty established therein, all bidders are to adhere to ethical standards established for the procurement process, and to make such assurances, disclosures and certifications required by law. By execution of the Proposal Signature Sheet, the bidder indicates that each of the mandated assurances has been read and understood, that each certification is made and understood, and that each disclosure requirement has been understood and completed.
- **C.** In addition to all other remedies provided by law, failure to comply with any assurance, failure to make any disclosure or the making of a false certification shall be grounds for termination of the contract and the suspension or debarment of the bidder.

II. ASSURANCES

A. The assurances hereinafter made by the bidder are each a material representation of fact upon which reliance is placed should the Department enter into the contract with the bidder. The Department may terminate the contract if it is later determined that the bidder rendered a false or erroneous assurance, and the surety providing the performance bond shall be responsible for the completion of the contract.

B. Felons

1. The Illinois Procurement Code provides:

Section 50-10. Felons. Unless otherwise provided, no person or business convicted of a felony shall do business with the State of Illinois or any state agency from the date of conviction until 5 years after the date of completion of the sentence for that felony, unless no person held responsible by a prosecutorial office for the facts upon which the conviction was based continues to have any involvement with the business.

2. The bidder assures the Department that the award and execution of the contract would not cause a violation of Section 50-10.

C. Conflicts of Interest

1. The Illinois Procurement Code provides in pertinent part:

Section 50-13. Conflicts of Interest.

- (a) Prohibition. It is unlawful for any person holding an elective office in this State, holding a seat in the General Assembly, or appointed to or employed in any of the offices or agencies of state government and who receives compensation for such employment in excess of 60% of the salary of the Governor of the State of Illinois, or who is an officer or employee of the Capital Development Board or the Illinois Toll Highway Authority, or who is the spouse or minor child of any such person to have or acquire any contract, or any direct pecuniary interest in any contract therein, whether for stationery, printing, paper, or any services, materials, or supplies, that will be wholly or partially satisfied by the payment of funds appropriated by the General Assembly of the State of Illinois or in any contract of the Capital Development Board or the Illinois Toll Highway authority.
- (b) Interests. It is unlawful for any firm, partnership, association or corporation, in which any person listed in subsection (a) is entitled to receive (i) more than 7 1/2% of the total distributable income or (ii) an amount in excess of the salary of the Governor, to have or acquire any such contract or direct pecuniary interest therein.
- (c) Combined interests. It is unlawful for any firm, partnership, association, or corporation, in which any person listed in subsection (a) together with his or her spouse or minor children is entitled to receive (i) more than 15%, in the aggregate, of the total distributable income or (ii) an amount in excess of 2 times the salary of the Governor, to have or acquire any such contract or direct pecuniary interest therein.
- (d) Securities. Nothing in this Section invalidates the provisions of any bond or other security previously offered or to be offered for sale or sold by or for the State of Illinois.
- (e) Prior interests. This Section does not affect the validity of any contract made between the State and an officer or employee of the State or member of the General Assembly, his or her spouse, minor child or any combination of those persons if that contract was in existence before his or her election or employment as an officer, member, or employee. The contract is voidable, however, if it cannot be completed within 365 days after the officer, member, or employee takes office or is employed.

The current salary of the Governor is \$150,700.00. Sixty percent of the salary is \$90,420.00.

2. The bidder assures the Department that the award and execution of the contract would not cause a violation of Section 50-13, or that an effective exemption has been issued by the Board of Ethics to any individual subject to the Section 50-13 prohibitions pursuant to the provisions of Section 50-20 of the Code and Executive Order Number 3 (1998). Information concerning the exemption process is available from the Department upon request.

D. Negotiations

1. The Illinois Procurement Code provides in pertinent part:

Section 50-15. Negotiations.

- (a) It is unlawful for any person employed in or on a continual contractual relationship with any of the offices or agencies of State government to participate in contract negotiations on behalf of that office or agency with any firm, partnership, association, or corporation with whom that person has a contract for future employment or is negotiating concerning possible future employment.
- 2. The bidder assures the Department that the award and execution of the contract would not cause a violation of Section 50-15, and that the bidder has no knowledge of any facts relevant to the kinds of acts prohibited therein.

E. Inducements

1. The Illinois Procurement Code provides:

Section 50-25. Inducement. Any person who offers or pays any money or other valuable thing to any person to induce him or her not to bid for a State contract or as recompense for not having bid on a State contract is guilty of a Class 4 felony. Any person who accepts any money or other valuable thing for not bidding for a State contract or who withholds a bid in consideration of the promise for the payment of money or other valuable thing is guilty of a Class 4 felony.

2. The bidder assures the Department that the award and execution of the contract would not cause a violation of Section 50-25, and that the bidder has no knowledge of any facts relevant to the kinds of acts prohibited therein.

F. Revolving Door Prohibition

1. The Illinois Procurement Code provides:

Section 50-30. Revolving door prohibition. Chief procurement officers, associate procurement officers, State purchasing officers, their designees whose principal duties are directly related to State procurement, and executive officers confirmed by the Senate are expressly prohibited for a period of 2 years after terminating an affected position from engaging in any procurement activity relating to the State agency most recently employing them in an affected position for a period of at least 6 months. The prohibition includes, but is not limited to: lobbying the procurement process; specifying; bidding; proposing bid, proposal, or contract documents; on their own behalf or on behalf of any firm, partnership, association, or corporation. This Section applies only to persons who terminate an affected position on or after January 15, 1999.

2. The bidder assures the Department that the award and execution of the contract would not cause a violation of Section 50-30, and that the bidder has no knowledge of any facts relevant to the kinds of acts prohibited therein.

G. Reporting Anticompetitive Practices

1. The Illinois Procurement Code provides:

Section 50-40. Reporting anticompetitive practices. When, for any reason, any vendor, bidder, contractor, chief procurement officer, State purchasing officer, designee, elected official, or State employee suspects collusion or other anticompetitive practice among any bidders, offerors, contractors, proposers, or employees of the State, a notice of the relevant facts shall be transmitted to the Attorney General and the chief procurement officer.

2. The bidder assures the Department that it has not failed to report any relevant facts concerning the practices addressed in Section 50-40 which may involve the contract for which the bid is submitted.

H. Confidentiality

1. The Illinois Procurement Code provides:

Section 50-45. Confidentiality. Any chief procurement officer, State purchasing officer, designee, or executive officer who willfully uses or allows the use of specifications, competitive bid documents, proprietary competitive information, proposals, contracts, or selection information to compromise the fairness or integrity of the procurement, bidding, or contract process shall be subject to immediate dismissal, regardless of the Personnel code, any contract, or any collective bargaining agreement, and may in addition be subject to criminal prosecution.

2. The bidder assures the Department that it has no knowledge of any fact relevant to the practices addressed in Section 50-45 which may involve the contract for which the bid is submitted.

I. Insider Information

1. The Illinois Procurement Act provides:

Section 50-50. Insider information. It is unlawful for any current or former elected or appointed State official or State employee to knowingly use confidential information available only by virtue of that office or employment for actual or anticipated gain for themselves or another person.

2. The bidder assures the Department that it has no knowledge of any facts relevant to the practices addressed in Section 50-50 which may involve the contract for which the bid is submitted.

III. CERTIFICATIONS

A. The certifications hereinafter made by the bidder are each a material representation of fact upon which reliance is placed should the Department enter into the contract with the bidder. The Department may terminate the contract if it is later determined that the bidder rendered a false or erroneous certification, and the surety providing the performance bond shall be responsible for completion of the contract.

B. Bribery

1. The Illinois Procurement Code provides:

Section 50-5. Bribery.

- (a) Prohibition. No person or business shall be awarded a contract or subcontract under this Code who:
 - (1) has been convicted under the laws of Illinois or any other state of bribery or attempting to bribe an officer or employee of the State of Illinois or any other state in that officer's or employee's official capacity; or
 - (2) has made an admission of guilt of that conduct that is a matter of record but has not been prosecuted for that conduct.
- (b) Businesses. No business shall be barred from contracting with any unit of State or local government as a result of a conviction under this Section of any employee or agent of the business if the employee or agent is no longer employed by the business and:
 - (1) the business has been finally adjudicated not guilty; or
 - (2) the business demonstrates to the governmental entity with which it seeks to contract, and that entity finds that the commission of the offense was not authorized, requested, commanded, or performed by a director, officer, or high managerial agent on behalf of the business as provided in paragraph (2) of subsection (a) of Section 5-4 of the Criminal Code of 1961.
- (c) Conduct on behalf of business. For purposes of this Section, when an official, agent, or employee of a business committed the bribery or attempted bribery on behalf of the business and in accordance with the direction or authorization of a responsible official of the business, the business shall be chargeable with the conduct.
- (d) Certification. Every bid submitted to and contract executed by the State shall contain a certification by the contractor that the contractor is not barred from being awarded a contract or subcontract under this Section. A contractor who makes a false statement, material to the certification, commits a Class 3 felony.
- 2. The bidder certifies that it is not barred from being awarded a contract under Section 50.5.

C. Educational Loan

- 1. Section 3 of the Educational Loan Default Act provides:
- § 3. No State agency shall contract with an individual for goods or services if that individual is in default, as defined in Section 2 of this Act, on an educational loan. Any contract used by any State agency shall include a statement certifying that the individual is not in default on an educational loan as provided in this Section.
- 2. The bidder, if an individual as opposed to a corporation, partnership or other form of business organization, certifies that the bidder is not in default on an educational loan as provided in Section 3 of the Act.

D. Bid-Rigging/Bid Rotating

1. Section 33E-11 of the Criminal Code of 1961 provides:

§ 33E-11. (a) Every bid submitted to and public contract executed pursuant to such bid by the State or a unit of local government shall contain a certification by the prime contractor that the prime contractor is not barred from contracting with any unit of State or local government as a result of a violation of either Section 33E-3 or 33E-4 of this Article. The State and units of local government shall provide the appropriate forms for such certification.

(b) A contractor who makes a false statement, material to the certification, commits a Class 3 felony.

A violation of Section 33E-3 would be represented by a conviction of the crime of bid-rigging which, in addition to Class 3 felony sentencing, provides that any person convicted of this offense or any similar offense of any state or the United States which contains the same elements as this offense shall be barred for 5 years from the date of conviction from contracting with any unit of State or local government. No corporation shall be barred from contracting with any unit of State or local government as a result of a conviction under this Section of any employee or agent of such corporation if the employee so convicted is no longer employed by the corporation and: (1) it has been finally adjudicated not guilty or (2) if it demonstrates to the governmental entity with which it seeks to contract and that entity finds that the commission of the offense was neither authorized, requested, commanded, nor performed by a director, officer or a high managerial agent in behalf of the corporation.

A violation of Section 33E-4 would be represented by a conviction of the crime of bid-rotating which, in addition to Class 2 felony sentencing, provides that any person convicted of this offense or any similar offense of any state or the United States which contains the same elements as this offense shall be permanently barred from contracting with any unit of State or local government. No corporation shall be barred from contracting with any unit of State or local government as a result of a conviction under this Section of any employee or agent of such corporation if the employee so convicted is no longer employed by the corporation and: (1) it has been finally adjudicated not guilty or (2) if it demonstrates to the governmental entity with which it seeks to contract and that entity finds that the commission of the offense was neither authorized, requested, commanded, nor performed by a director, officer or a high managerial agent in behalf of the corporation.

2. The bidder certifies that it is not barred from contracting with the Department by reason of a violation of either Section 33E-3 or Section 33E-4.

E. International Anti-Boycott

- 1. Section 5 of the International Anti-Boycott Certification Act provides:
- § 5. State contracts. Every contract entered into by the State of Illinois for the manufacture, furnishing, or purchasing of supplies, material, or equipment or for the furnishing of work, labor, or services, in an amount exceeding the threshold for small purchases according to the purchasing laws of this State or \$10,000.00, whichever is less, shall contain certification, as a material condition of the contract, by which the contractor agrees that neither the contractor nor any substantially-owned affiliated company is participating or shall participate in an international boycott in violation of the provisions of the U.S. Export Administration Act of 1979 or the regulations of the U.S. Department of Commerce promulgated under that Act.
- 2. The bidder makes the certification set forth in Section 5 of the Act.

F. Drug Free Workplace

- 1. The Illinois "Drug Free Workplace Act" applies to this contract and it is necessary to comply with the provisions of the "Act" if the contractor is a corporation, partnership, or other entity (including a sole proprietorship) which has 25 or more employees.
- 2. The bidder certifies that if awarded a contract in excess of \$5,000 it will provide a drug free workplace by:
- (a) Publishing a statement notifying employees that the unlawful manufacture, distribution, dispensation, possession or use of a controlled substance, including cannabis, is prohibited in the contractor's workplace; specifying the actions that will be taken against employees for violations of such prohibition; and notifying the employee that, as a condition of employment on such contract, the employee shall abide by the terms of the statement, and notify the employer of any criminal drug statute conviction for a violation occurring in the workplace no later than five (5) days after such conviction.
- (b) Establishing a drug free awareness program to inform employees about the dangers of drug abuse in the workplace; the contractor's policy of maintaining a drug free workplace; any available drug counseling, rehabilitation, and employee assistance programs; and the penalties that may be imposed upon employees for drug violations.
- (c) Providing a copy of the statement required by subparagraph (1) to each employee engaged in the performance of the contract and to post the statement in a prominent place in the workplace.
- (d) Notifying the Department within ten (10) days after receiving notice from an employee or otherwise receiving actual notice of the conviction of an employee for a violation of any criminal drug statute occurring in the workplace.
- (e) Imposing or requiring, within 30 days after receiving notice from an employee of a conviction or actual notice of such a conviction, an appropriate personnel action, up to and including termination, or the satisfactory participation in a drug abuse assistance or rehabilitation program approved by a federal, state or local health, law enforcement or other appropriate agency.
- (f) Assisting employees in selecting a course of action in the event drug counseling, treatment, and rehabilitation is required and indicating that a trained referral team is in place.
- (g) Making a good faith effort to continue to maintain a drug free workplace through implementation of the actions and efforts stated in this certification.

G. Debt Delinquency

1. The Illinois Procurement Code provides:

Section 50-11 and 50-12. Debt Delinquency.

The contractor or bidder certifies that it, or any affiliate, is not barred from being awarded a contract under 30 ILCS 500. Section 50-11 prohibits a person from entering into a contract with a State agency if it knows or should know that it, or any affiliate, is delinquent in the payment of any debt to the State as defined by the Debt Collection Board. Section 50-12 prohibits a person from entering into a contract with a State agency if it, or any affiliate, has failed to collect and remit Illinois Use Tax on all sales of tangible personal property into the State of Illinois in accordance with the provisions of the Illinois Use Tax Act. The contractor further acknowledges that the contracting State agency may declare the contract void if this certification is false or if the contractor, or any affiliate, is determined to be delinquent in the payment of any debt to the State during the term of the contract.

H. Sarbanes-Oxley Act of 2002

1. The Illinois Procurement Code provides:

Section 50-60(c).

The contractor certifies in accordance with 30 ILCS 500/50-10.5 that no officer, director, partner or other managerial agent of the contracting business has been convicted of a felony under the Sarbanes-Oxley Act of 2002 or a Class 3 or Class 2 felony under the Illinois Securities Law of 1953 for a period of five years prior to the date of the bid or contract. The contractor acknowledges that the contracting agency shall declare the contract void if this certification is false.

I. ADDENDA

The contractor or bidder certifies that all relevant addenda have been incorporated in to this contract. Failure to do so may cause the bid to be declared unacceptable.

J. Section 42 of the Environmental Protection Act

The contractor certifies in accordance with 30 ILCS 500/50-12 that the bidder or contractor is not barred from being awarded a contract under this Section which prohibits the bidding on or entering into contracts with the State of Illinois or a State agency by a person or business found by a court or the Pollution Control Board to have committed a willful or knowing violation of Section 42 of the Environmental Protection Act for a period of five years from the date of the order. The contractor acknowledges that the contracting agency may declare the contract void if this certification is false.

K. Apprenticeship and Training Certification (Does not apply to federal aid projects)

In accordance with the provisions of Section 30-22 (6) of the Illinois Procurement Code, the bidder certifies that it is a participant. either as an individual or as part of a group program, in the approved apprenticeship and training programs applicable to each type of work or craft that the bidder will perform with its own forces. The bidder further certifies for work that will be performed by subcontract that each of its subcontractors submitted for approval either (a) is, at the time of such bid, participating in an approved, applicable apprenticeship and training program; or (b) will, prior to commencement of performance of work pursuant to this contract, begin participation in an approved apprenticeship and training program applicable to the work of the subcontract. The Department, at any time before or after award, may require the production of a copy of each applicable Certificate of Registration issued by the United States Department of Labor evidencing such participation by the contractor and any or all of its subcontractors. Applicable apprenticeship and training programs are those that have been approved and registered with the United States Department of Labor. The bidder shall list in the space below, the official name of the program sponsor holding the Certificate of Registration for all of the types of work or crafts in which the bidder is a participant and that will be performed with the bidder's forces. Types of work or craft work that will be subcontracted shall be included and listed as subcontract work. The list shall also indicate any type of work or craft job category that does not have an applicable apprenticeship or training program. The bidder is responsible for making a complete report and shall make certain that each type of work or craft job category that will be utilized on the project as reported on the Construction Employee Workforce Projection (Form BC-1256) and returned with the bid is accounted for and listed.

The requirements of this certification and disclosure are a material part of the contract, and the contractor shall require this certification provision to be included in all approved subcontracts. In order to fulfill this requirement, it shall not be necessary that an applicable program sponsor be currently taking or that it will take applications for apprenticeship, training or employment during the performance of the work of this contract.

TO BE RETURNED WITH BID

IV. DISCLOSURES

A. The disclosures hereinafter made by the bidder are each a material representation of fact upon which reliance is placed should the Department enter into the contract with the bidder. The Department may terminate the contract if it is later determined that the bidder rendered a false or erroneous disclosure, and the surety providing the performance bond shall be responsible for completion of the contract.

B. Financial Interests and Conflicts of Interest

1. Section 50-35 of the Illinois Procurement Code provides that all bids of more than \$10,000 shall be accompanied by disclosure of the financial interests of the bidder. This disclosed information for the successful bidder, will be maintained as public information subject to release by request pursuant to the Freedom of Information Act.

The financial interests to be disclosed shall include ownership or distributive income share that is in excess of 5%, or an amount greater than 60% of the annual salary of the Governor, of the bidding entity or its parent entity, whichever is less, unless the contractor or bidder is a publicly traded entity subject to Federal 10K reporting, in which case it may submit its 10K disclosure in place of the prescribed disclosure. If a bidder is a privately held entity that is exempt from Federal 10K reporting, but has more than 400 shareholders, it may submit the information that Federal 10K companies are required to report, and list the names of any person or entity holding any ownership share that is in excess of 5%. The disclosure shall include the names, addresses, and dollar or proportionate share of ownership of each person making the disclosure, their instrument of ownership or beneficial relationship, and notice of any potential conflict of interest resulting from the current ownership or beneficial interest of each person making the disclosure having any of the relationships identified in Section 50-35 and on the disclosure form.

In addition, all disclosures shall indicate any other current or pending contracts, proposals, leases, or other ongoing procurement relationships the bidding entity has with any other unit of state government and shall clearly identify the unit and the contract, proposal, lease, or other relationship.

2. <u>Disclosure Forms</u>. Disclosure Form A is attached for use concerning the individuals meeting the above ownership or distributive share requirements. Subject individuals should be covered each by one form. In addition, a second form (Disclosure Form B) provides for the disclosure of current or pending procurement relationships with other (non-IDOT) state agencies. **The forms must be included with each bid or incorporated by reference.**

C. <u>Disclosure Form Instructions</u>

Form A: For bidders that have previously submitted the information requested in Form A

The Department has retained the Form A disclosures submitted by all bidders responding to these requirements for the April 24, 1998 or any subsequent letting conducted by the Department. The bidder has the option of submitting the information again or the bidder may sign the following certification statement indicating that the information previously submitted by the bidder is, as of the date of signature, current and accurate. The Certification must be signed and dated by a person who is authorized to execute contracts for the bidding company. Before signing this certification, the bidder should carefully review its prior submissions to ensure the Certification is correct. If the Bidder signs the Certification, the Bidder should proceed to Form B instructions.

CERTIFICATION STATEMENT

| I have determined that the Form A disclosure informaccurate, and all forms are hereby incorporated by reforms or amendments to previously submitted forms | eference in this bid. Any | necessary additional |
|---|-----------------------------|--------------------------|
| (Bidding Con | npany) | |
| Name of Authorized Representative (type or print) | Title of Authorized Represe | entative (type or print) |
| Signature of Authorize | ed Representative | Date |

Form A: For bidders who have NOT previously submitted the information requested in Form A

D.

If the bidder is a publicly traded entity subject to Federal 10K reporting, the 10K Report may be submitted to meet the requirements of Form A. If a bidder is a privately held entity that is exempt from Federal 10K reporting, but has more than 400 shareholders, it may submit the information that Federal 10K companies are required to report, and list the names of any person or entity holding any ownership share that is in excess of 5%. If a bidder is not subject to Federal 10K reporting, the bidder must determine if any individuals are required by law to complete a financial disclosure form. To do this, the bidder should answer each of the following questions. A "YES" answer indicates Form A must be completed. If the answer to each of the following questions is "NO", then the NOT APPLICABLE STATEMENT on the second page of Form A must be signed and dated by a person that is authorized to execute contracts for the bidding company. Note: These questions are for assistance only and are not required to be completed.

| 1. | Does anyone in your organization have a direct or beneficial ownership share of greater than 5% of the bidding entity or parent entity? YES NO |
|-----------------------------------|--|
| 2. | Does anyone in your organization have a direct or beneficial ownership share of less than 5%, but which has a value greater than \$90,420.00? YES NO |
| 3. | Does anyone in your organization receive more than \$90,420.00 of the bidding entity's or parent entity's distributive income? (Note: Distributive income is, for these purposes, any type of distribution of profits. An annual salary is not distributive income.) YES NO |
| 4. | Does anyone in your organization receive greater than 5% of the bidding entity's or parent entity's total distributive income, but which is less than \$90,420.00? YES NO |
| | (Note: Only one set of forms needs to be completed <u>per person per bid</u> even if a specific individual would require a yes answer to more than one question.) |
| bidding e authorize | answer to any of these questions requires the completion of Form A. The bidder must determine each individual in the bidding entity or the entity's parent company that would cause the questions to be answered "Yes". Each form must be signed and dated by a person that is ed to execute contracts for your organization. Photocopied or stamped signatures are not acceptable . The person signing can be, but have to be, the person for which the form is being completed. The bidder is responsible for the accuracy of any information provided. |
| | swer to each of the above questions is "NO", then the <u>NOT APPLICABLE STATEMENT</u> on page 2 of Form A must be signed and dated by that is authorized to execute contracts for your company. |
| bidding e | Identifying Other Contracts & Procurement Related Information Disclosure Form B must be completed for each bid submitted by the entity. It must be signed by an individual who is authorized to execute contracts for the bidding entity. Note: Signing the NOT ABLE STATEMENT on Form A does not allow the bidder to ignore Form B. Form B must be completed, signed and dated or the bidder considered nonresponsive and the bid will not be accepted. |
| ongoing | ler shall identify, by checking Yes or No on Form B, whether it has any pending contracts (including leases), bids, proposals, or other procurement relationship with any other (non-IDOT) State of Illinois agency. If "No" is checked, the bidder only needs to complete the box on the bottom of Form B. If "Yes" is checked, the bidder must do one of the following: |
| agency p attached and are r | If the bidder did not submit an Affidavit of Availability to obtain authorization to bid, the bidder must list all non-IDOT State of Illinois pending contracts, leases, bids, proposals, and other ongoing procurement relationships. These items may be listed on Form B or on an sheet(s). Do not include IDOT contracts. Contracts with cities, counties, villages, etc. are not considered State of Illinois agency contracts not to be included. Contracts with other State of Illinois agencies such as the Department of Natural Resources or the Capital Development ust be included. Bidders who submit Affidavits of Availability are suggested to use Option II. |
| "See Affi | If the bidder is required and has submitted an Affidavit of Availability in order to obtain authorization to bid, the bidder may write or type davit of Availability" which indicates that the Affidavit of Availability is incorporated by reference and includes all non-IDOT State of Illinois lending contracts, leases, bids, proposals, and other ongoing procurement relationships. For any contracts that are not covered by the of Availability, the bidder must identify them on Form B or on an attached sheet(s). These might be such things as leases. |
| Bidders | Submitting More Than One Bid |
| | submitting multiple bids may submit one set of forms consisting of all required Form A disclosures and one Form B for use with all bids. Indicate in the space provided below the bid item that contains the original disclosure forms and the bid items which incorporate the forms nce. |
| | ne bid submitted for letting item contains the Form A disclosures or Certification Statement and the Form B sclosures. The following letting items incorporate the said forms by reference: |
| | |

ILLINOIS DEPARTMENT OF TRANSPORTATION

Form A Financial Information & Potential Conflicts of Interest Disclosure

| Contractor Name | | |
|--|---|--|
| Legal Address | | |
| City, State, Zip | | |
| Telephone Number | Email Address | Fax Number (if available) |
| (30 ILCS 500). Vendors desiring to enter in and potential conflict of interest information the publicly available contract file. This Fo | nto a contract with the State of as specified in this Disclosur form A must be completed for inpany may submit a 10K | Section 50-35 of the Illinois Procurement Code fillinois must disclose the financial information e Form. This information shall become part or bids in excess of \$10,000, and for all open disclosure (or equivalent if applicable) in a Form Instructions. |
| DISCLO | SURE OF FINANCIAL INF | FORMATION |
| terms of ownership or distributive income s \$90,420.00 (60% of the Governor's salary separate Disclosure Form A for each in | share in excess of 5%, or an i as of 7/1/01). (Make copies | of this form as necessary and attach a |
| FOR INDIVIDUAL (type or print information) | ation) | |
| NAME: | | |
| ADDRESS | | |
| Type of ownership/distributable inco | ome share: | |
| stock sole proprietorshi % or \$ value of ownership/distributable | · | other: (explain on separate sheet): |
| 2. Disclosure of Potential Conflicts of I potential conflict of interest relationships a and describe. | | to indicate which, if any, of the following estion is "Yes", please attach additional pages |
| (a) State employment, currently or in | the previous 3 years, including | g contractual employment of services. |
| If your answer is yes, please answ | er each of the following ques | YesNo tions. |
| Are you currently an office Highway Authority? | er or employee of either the C | apitol Development Board or the Illinois Toll YesNo |
| | | gency of the State of Illinois? If you are e State of Illinois, and your annual salary |

agency for which you are employed and your annual salary.

exceeds \$90,420.00, (60% of the Governor's salary as of 7/1/01) provide the name the State

| | 3. | If you are currently appointed to or employed by any agency of the Si salary exceeds \$90,420.00, (60% of the Governor's salary as of 7/1 (i) more than 7 1/2% of the total distributable income of your firm, corporation, or (ii) an amount in excess of the salary of the Governor's | /01) are you entitled to receive partnership, association or |
|----------|--------|--|---|
| | 4. | If you are currently appointed to or employed by any agency of the Si salary exceeds \$90,420.00, (60% of the Governor's salary as of 7/1 or minor children entitled to receive (i) more than 15 % in the aggreincome of your firm, partnership, association or corporation, or (ii) and the salary of the Governor? | /01) are you and your spouse egate of the total distributable |
| | | oyment of spouse, father, mother, son, or daughter, including contractions 2 years. | tual employment services |
| If your | ansv | wer is yes, please answer each of the following questions. | YesNo |
| | 1. | Is your spouse or any minor children currently an officer or employee Board or the Illinois Toll Highway Authority? | of the Capitol Development YesNo |
| | 2. | Is your spouse or any minor children currently appointed to or employ of Illinois? If your spouse or minor children is/are currently appagency of the State of Illinois, and his/her annual salary exceed Governor's salary as of 7/1/01) provide the name of your spouse ar of the State agency for which he/she is employed and his/her annual | pointed to or employed by any ls \$90,420.00, (60 % of the nd/or minor children, the name |
| | 3. | If your spouse or any minor children is/are currently appointed to or estate of Illinois, and his/her annual salary exceeds \$90,420.00, (60% as of 7/1/01) are you entitled to receive (i) more then 71/2% of the tot firm, partnership, association or corporation, or (ii) an amount in Governor? | of the salary of the Governor tal distributable income of your |
| | 4. | If your spouse or any minor children are currently appointed to or er State of Illinois, and his/her annual salary exceeds \$90,420.00, (60% 7/1/01) are you and your spouse or minor children entitled to rece aggregate of the total distributable income of your firm, partnership, (ii) an amount in excess of 2 times the salary of the Governor? | of the Governor's salary as of eive (i) more than 15 % in the |
| | | | YesNo |
| ù ur | nit of | re status; the holding of elective office of the State of Illinois, the gover local government authorized by the Constitution of the State of Illinois currently or in the previous 3 years. | |
| | | onship to anyone holding elective office currently or in the previous 2 y daughter. | rears; spouse, father, mother, YesNo |
| Ar of | merio | ntive office; the holding of any appointive government office of the Stat ca, or any unit of local government authorized by the Constitution of the State of Illinois, which office entitles the holder to compensation in exc charge of that office currently or in the previous 3 years. | ne State of Illinois or the statutes |
| ٠,, | | nship to anyone holding appointive office currently or in the previous 2 daughter. | years; spouse, father, mother, YesNo |
| (g) E | mplo | yment, currently or in the previous 3 years, as or by any registered lob | obyist of the State government. YesNo |

| (h) Relationship to a son, or daughter. | anyone who is or was a registered lobbyist in the previous 2 ye | ears; spouse, father, mother, YesNo |
|---|--|--|
| committee regist | nployment, currently or in the previous 3 years, by any regist tered with the Secretary of State or any county clerk of the State registered with either the Secretary of State or the Federal Bo | ate of Illinois, or any political |
| last 2 years by ar county clerk of the | inyone; spouse, father, mother, son, or daughter; who was a compressive election or re-election committee registered with the State of Illinois, or any political action committee registered eral Board of Elections. | the Secretary of State or any |
| | APPLICABLE STATEMENT | |
| This Disclosure Fo | orm A is submitted on behalf of the INDIVIDUAL named on | previous page. |
| Completed by: | | |
| • | Name of Authorized Representative (type or print) | |
| Completed by: | | |
| | Title of Authorized Representative (type or print) | |
| Completed by: | | |
| | Signature of Individual or Authorized Representative | Date |
| | NOT APPLICABLE STATEMENT | |
| | that no individuals associated with this organization meet etion of this Form A. | the criteria that would |
| This Disclosure Fo | orm A is submitted on behalf of the CONTRACTOR listed o | n the previous page. |
| | Name of Authorized Representative (type or print) | |
| | Title of Authorized Representative (type or print) | |
| | Signature of Authorized Representative | Date |

ILLINOIS DEPARTMENT OF TRANSPORTATION

Form B Other Contracts & Procurement Related Information Disclosure

| | | Disclosure | |
|---|---|-----------------------------------|-------------------------------------|
| Contractor Name | | | |
| Legal Address | | | |
| City, State, Zip | | | |
| Telephone Number | Email Address | Fax Number (if available) | |
| LCS 500). This informat | ation contained in this Form is required by the tion shall become part of the publicly availab D, and for all open-ended contracts. | | |
| DISCLOSU | JRE OF OTHER CONTRACTS AND PROC | UREMENT RELATED INFORMA | <u>TION</u> |
| pending contracts (included fillinois agency: Yes | ontracts & Procurement Related Informate uding leases), bids, proposals, or other ongo es No bidder only needs to complete the signature. | ing procurement relationship with | ether it has any any other State |
| | Identify each such relationship by showing such as bid or project number (attach additions) S: | | |
| | | | |
| | | | |
| | | | |
| | | | |
| | | | |
| | | | |
| <u> </u> | THE FOLLOWING STATEMENT N | MUST BE SIGNED | |
| | Name of Authorized Representati | ve (type or print) | |
| | Title of Authorized Representativ | e (type or print) | |
| | Signature of Authorized Rep | resentative | Date |

SPECIAL NOTICE TO CONTRACTORS

The following requirements of the Illinois Department of Human Rights' Rules and Regulations are applicable to bidders on all construction contracts advertised by the Illinois Department of Transportation:

CONSTRUCTION EMPLOYEE UTILIZATION PROJECTION

- (a) All bidders on construction contracts shall complete and submit, along with and as part of their bids, a Bidder's Employee Utilization Form (Form BC-1256) setting forth a projection and breakdown of the total workforce intended to be hired and/or allocated to such contract work by the bidder including a projection of minority and female employee utilization in all job classifications on the contract project.
- (b) The Department of Transportation shall review the Employee Utilization Form, and workforce projections contained therein, of the contract awardee to determine if such projections reflect an underutilization of minority persons and/or women in any job classification in accordance with the Equal Employment Opportunity Clause and Section 7.2 of the Illinois Department of Human Rights' Rules and Regulations for Public Contracts adopted as amended on September 17, 1980. If it is determined that the contract awardee's projections reflect an underutilization of minority persons and/or women in any job classification, it shall be advised in writing of the manner in which it is underutilizing and such awardee shall be considered to be in breach of the contract unless, prior to commencement of work on the contract project, it submits revised satisfactory projections or an acceptable written affirmative action plan to correct such underutilization including a specific timetable geared to the completion stages of the contract.
- (c) The Department of Transportation shall provide to the Department of Human Rights a copy of the contract awardee's Employee Utilization Form, a copy of any required written affirmative action plan, and any written correspondence related thereto. The Department of Human Rights may review and revise any action taken by the Department of Transportation with respect to these requirements.



Contract No. 76269
CALHOUN County
Section 4RS-2,4BR
Route FAS 754
District 8 Construction Funds

| | | | | | | | | | DIST | ICL O | CONS | tructio | II FU | nus | | | | | |
|---|-------------|------------------------|------------------|-----------|-----------|-----------|------------|-------------|----------|------------|------------------------|------------|----------|--------|-------------------|-------------|---------------|----------------------|--|
| PART I. IDENTIFICATION | | | | | | | | | | | | | | | | | | | |
| Dept. Human Right | s# | | | | | | _ Dur | ation c | of Proje | ect: | | | | | | | | | |
| Name of Bidder: | | | | | | | | | | | | | | | | | | | |
| PART II. WORKFO A. The undersigned which this contract wo projection including a | l bidder ha | as analyz e perform | ed mir ed, an | d for the | ne locati | ons fro | m whic | ch the b | idder re | cruits | employe | es, and he | ereby s | subm | its the foll | owir con | ng workfo | | |
| | | TOTA | AL Wo | | Project | tion for | Contra | act | | | | | | C | URRENT | ΓEΝ | | ĒS | |
| | | | | MIN | ORITY I | =MPI O | YFFS | | | TRA | AINEES | | | | | | RACT | | |
| JOB CATEGORIES | EMPL | TAL OYEES | | ACK | HISP | ANIC | *OT MIN | HER IOR. | TIC | REN- ES | ON THE JOB TRAINEES | | EM | | TOTAL MPLOYEES | | MINC EMPLO | MINORITY MPLOYEE: | |
| OFFICIALS (MANAGERS) | M | F | M | F | M | F | M | F | M | F | M | F | | М | F | | M | F | |
| SUPERVISORS | | | | | | | | | | | | | | | | | | | |
| FOREMEN | | | | | | | | | | | | | | | | | | | |
| CLERICAL EQUIPMENT OPERATORS | | | | | | | | | | | | | | | | | | | |
| MECHANICS | | | | | | | | | | | | | | | | _ | | | |
| TRUCK DRIVERS | | | | | | | | | | | | | | | | | | | |
| IRONWORKERS | | | | | | | | | | | | | | | | | | | |
| CARPENTERS | | | | | | | | | | | | | | | | | | | |
| CEMENT MASONS | | | | | | | | | | | | | | | | | | | |
| ELECTRICIANS | | | | | | | | | | | | | | | | | | | |
| PIPEFITTERS, PLUMBERS | | | | | | | | | | | | | | | | | | | |
| PAINTERS LABORERS, | | | | | | | | | | | | | | | | _ | | | |
| SEMI-SKILLED LABORERS, UNSKILLED | | | | | | | | | | | | | | | | | | | |
| TOTAL | | | | | | | | | | | | | | | | | | | |
| | TAF | BLE C | | | • | | · · | | • | | | | \ | | 1105.01 | | , | 1 | |
| | TOTAL Tra | aining Pro | ojectio | n for C | ontract | | | | | | F | OR DEPA | AK I IVI | IEIN I | USE OI | NL Y | | | |
| EMPLOYEES | | TAL | DI | A CIZ | LUCE | ANIC | _ | THER | | | | | | | | | | | |
| IN TRAINING | M | OYEES F | M BL/ | ACK F | M | ANIC F | M | NOR. F | - | | | | | | | | | | |
| APPRENTICES | | | | | | | | | | | | | | | | | | | |
| ON THE IOD | + | | 1 | | 1 | 1 | + | 1 | \dashv | | | | | | | | | | |

*Other minorities are defined as Asians (A) or Native Americans (N).

TRAINEES

Please specify race of each employee shown in Other Minorities column.

Note: See instructions on the next page

BC 1256 - Pg 1 (Rev. 3/98) IL 494-0454

Contract No. 76269
CALHOUN County
Section 4RS-2,4BR
Route FAS 754
District 8 Construction Funds

PART II. WORKFORCE PROJECTION - continued

| B. | | led in "Tota the unders | | | | | | | al nu | umber | of | new ł | nires | that w | ould l | oe emp | oloyed | in the |
|---------|--|---|--|--|---|---|--|---------------------------------------|------------------------------|--------------------------------------|--|---------------------------------------|------------------------------------|-------------------------------------|--------------------------------------|---------------------------------|--|--------------------------------------|
| | The u | ındersianed | bidder | proie | cts that | t: (nui | mber) | | | | | | | | | new | hires | would |
| | be | undersigned recruited | from | the | area | in v | which | the | СО | ntract | p | roject | is | loca | ted; | and/o | r (nu | mber) |
| | | | | | | _ new | hires | would | be r | ecruite | ed fr | om th | e area | a in wl | hich th | ne bidd | er's pri | ncipal |
| | office | or base of | operatio | n is lo | cated. | | | | | | | | | | | | | |
| C. | | ded in "Tota signed bido | | | | | | | | | | | | | | | | by the |
| | The u | ındersianed | l bidder | estima | ates tha | at (nun | nber) | | | | | | | | | | perso | ns will |
| | | indersigned ectly emplo byed by sub | | | ime co | ntracto | or and | that (r | numb | er) _ | | · · · · · · · · · | | | | pe | rsons v | will be |
| PART | III. AFF | IRMATIVE | ACTIO | N PLA | AN | | | | | | | | | | | | | |
| A. | utiliza in any comm (geard utiliza | indersigned ition project y job catego nencement ed to the o tion are con epartment | ion incluory, and of work completions. | ided u in the deve on sta Such | inder P a e event elop ar ages of a Affirm | ART II t that t nd sub f the o | l is det the un omit a contra | termine dersig writte ct) wh | ed to ned n Af ereb | be ar biddei firmati y defi | n und r is a ive <i>i</i> icien | derutil award Action icies i | izatior ed thi Plan n mir | n of m s con inclu- nority | inority tract, ding a and/o | perso he/she spec fema | ns or we will, point ific time and the empto if the empto | romen rior to etable ployee |
| | subm to be | undersigned itted herein part of the d | , and the contract | e goa speci | ls and t fications | timetat s. | ole inc | luded | | er an A | ٩ffirr | native | Actio | n Plai | n if re | | are de | |
| Comp | | | | | | | | | | TOIC | ρπο | 110 140 | iiibci | | | | | |
| Addre | ess | | | | | | | | | | | | | | | | | |
| | | | | | | NOTIO | CE RE | GARDI | NG S | IGNA | TURI | | | | | | | |
| | | lder's signatu o be complet | | | | | | will cor | stitut | e the s | signii | ng of th | nis forr | n. The | e follow | ing sig | nature b | olock |
| | Signatu | ıre: | | | | | | _ 1 | itle: | | | | | | Date: | | | |
| Instruc | tions: | All tables mu | ust include | subco | ntractor p | ersonne | el in add | dition to | orime | contrac | ctor p | ersonne | el. | | | | | |
| Table A | ۸ - | Include both (Table B) the should include | at will be a | allocate | d to cont | ract wor | rk, and | include | all app | orentice | es and | d on-the | e-job tra | ainees. | The "T | otal Em | ployees" | column |
| Table I | 3 - | Include all e currently em | | current | ly employ | yed that | will be | allocate | d to th | ie contr | act w | ork incl | uding a | iny app | rentices | and on | -the-job t | rainees |
| Table (| O - | Indicate the | racial brea | akdown | of the tot | tal appre | entices | and on-t | he-job | traine | es sh | own in ⁻ | Γable A | | | | | |

Contract No. 76269
CALHOUN County
Section 4RS-2,4BR
Route FAS 754
District 8 Construction Funds

PROPOSAL SIGNATURE SHEET

The undersigned bidder hereby makes and submits this bid on the subject Proposal, thereby assuring the Department that all requirements of the Invitation for Bids and rules of the Department have been met, that there is no misunderstanding of the requirements of paragraph 3 of this Proposal, and that the contract will be executed in accordance with the rules of the Department if an award is made on this bid.

| | Firm Name | |
|--|---------------------|--|
| (IF AN INDIVIDUAL) | | |
| | | |
| | | |
| | | |
| | Firm Name | |
| | | |
| (IF A CO-PARTNERSHIP) | | |
| , | | |
| | | Name and Address of All Members of the Firm: |
| _ | | · |
| _ | | |
| | | |
| | | |
| | Ву | Signature of Authorized Representative |
| | | Typed or printed name and title of Authorized Representative |
| (IF A CORPORATION) | | |
| (IF A JOINT VENTURE, USE THIS SECTION | Attest | Signature |
| FOR THE MANAGING PARTY AND THE SECOND PARTY SHOULD SIGN BELOW) | Business Address | |
| , | | |
| | | |
| | Corporate Name | |
| | Ву | |
| | | Signature of Authorized Representative |
| | | Typed or printed name and title of Authorized Representative |
| (IF A JOINT VENTURE) | | |
| | Attest | Signature |
| | Business Address | |
| | | |
| If more than two parties are in the joint venture | nlease attach an ac | Iditional signature sheet |



Division of Highways Proposal Bid Bond

(Effective November 1, 1992)

| | Item No. | | |
|--|--|--|--|
| | Letting Date | | |
| KNOW ALL MEN BY THESE PRESENTS, That We | | | |
| RIVOW FILE WILLY BY THESE PRESERVES, THAT WE | | | |
| | | | |
| as PRINCIPAL, and | | | |
| | os CUDETV ava | | |
| Article 102.09 of the "Standard Specifications for Road and Bridge | as SURETY, are INOIS in the penal sum of 5 percent of the total bid price, or for the amount specified in ge Construction" in effect on the date of invitation for bids, whichever is the lesser sum, well nent of which we bind ourselves, our heirs, executors, administrators, successors and assigns. | | |
| | IS SUCH, That Whereas, the PRINCIPAL has submitted a bid proposal to the STATE OF the improvement designated by the Transportation Bulletin Item Number and Letting Date | | |
| the bidding and contract documents, submit a DBE Utilization Pla PRINCIPAL shall enter into a contract in accordance with the terr coverages and providing such bond as specified with good and su labor and material furnished in the prosecution thereof; or if, in the into such contract and to give the specified bond, the PRINCIPAL | I proposal of the PRINCIPAL; and if the PRINCIPAL shall, within the time and as specified in an that is accepted and approved by the Department; and if, after award by the Department, the ms of the bidding and contract documents including evidence of the required insurance fficient surety for the faithful performance of such contract and for the prompt payment of the event of the failure of the PRINCIPAL to make the required DBE submission or to enter apays to the Department the difference not to exceed the penalty hereof between the amount the Department may contract with another party to perform the work covered by said bid shall remain in full force and effect. | | |
| paragraph, then Surety shall pay the penal sum to the Depa | PRINCIPAL has failed to comply with any requirement as set forth in the preceding artment within fifteen (15) days of written demand therefor. If Surety does not make by bring an action to collect the amount owed. Surety is liable to the Department for igation in which it prevails either in whole or in part. | | |
| In TESTIMONY WHEREOF, the said PRINCIPAL officers this day of | and the said SURETY have caused this instrument to be signed by their respective | | |
| PRINCIPAL | SURETY | | |
| (Company Name) | (Company Name) | | |
| By: | Ву: | | |
| (Signature & Title) | By: (Signature of Attorney-in-Fact) | | |
| Note | ry Certification for Principal and Surety | | |
| STATE OF ILLINOIS, COUNTY OF | Ty Certification for 11 incipal and Surety | | |
| I, | , a Notary Public in and for said County, do hereby certify that | | |
| and | | | |
| | uals signing on behalf of PRINCIPAL & SURETY) | | |
| who are each personally known to me to be the same personally | ons whose names are subscribed to the foregoing instrument on behalf of person and acknowledged respectively, that they signed and delivered said | | |
| Given under my hand and notarial seal this da | ıy of, A.D | | |
| My commission expires | | | |
| | Notary Public | | |
| | Form, the Principal may file an Electronic Bid Bond. By signing below the Principal uted and the Principal and Surety are firmly bound unto the State of Illinois under the | | |
| Electronic Bid Bond ID# Company/Bidder Name | Signature and Title | | |

PROPOSAL ENVELOPE



PROPOSALS

for construction work advertised for bids by the Illinois Department of Transportation

| Item No. | Item No. | Item No. |
|----------|----------|----------|
| | | |
| | | |
| | | |
| | | |
| | | |
| | | |
| | | |

Submitted By:

| Name: | |
|-----------|--|
| Address: | |
| | |
| | |
| Phone No. | |

Bidders should use an IDOT proposal envelope or affix this form to the front of a 10" x 13" envelope for the submittal of bids. If proposals are mailed, they should be enclosed in a second or outer envelope addressed to:

Engineer of Design and Environment - Room 326 Illinois Department of Transportation 2300 South Dirksen Parkway Springfield, Illinois 62764

NOTICE

Individual bids, including Bid Bond and/or supplemental information if required, should be securely stapled.

CONTRACTOR OFFICE COPY OF CONTRACT SPECIFICATIONS

NOTICE

None of the following material needs to be returned with the bid package unless the special provisions require documentation and/or other information to be submitted.

Contract No. 76269
CALHOUN County
Section 4RS-2,4BR
Route FAS 754
District 8 Construction Funds



Illinois Department of Transportation

NOTICE TO BIDDERS

- 1. TIME AND PLACE OF OPENING BIDS. Sealed proposals for the improvement described herein will be received by the Department of Transportation at the Harry R. Hanley Building, 2300 South Dirksen Parkway, in Springfield, Illinois until 10:00 o'clock a.m., November 18, 2005. All bids will be gathered, sorted, publicly opened and read in the auditorium at the Department of Transportation's Harry R. Hanley Building shortly after the 10:00 a.m. cut off time.
- **2. DESCRIPTION OF WORK**. The proposed improvement is identified and advertised for bids in the Invitation for Bids as:

Contract No. 76269
CALHOUN County
Section 4RS-2,4BR
Route FAS 754
District 8 Construction Funds

Grade raising and bridge replacement of the existing structure carrying Park Street over an unnamed creek all located between French Street and Joe Page Bridge in Hardin.

- 3. INSTRUCTIONS TO BIDDERS. (a) This Notice, the invitation for bids, proposal and letter of award shall, together with all other documents in accordance with Article 101.09 of the Standard Specifications for Road and Bridge Construction, become part of the contract. Bidders are cautioned to read and examine carefully all documents, to make all required inspections, and to inquire or seek explanation of the same prior to submission of a bid.
 - (b) State law, and, if the work is to be paid wholly or in part with Federal-aid funds, Federal law requires the bidder to make various certifications as a part of the proposal and contract. By execution and submission of the proposal, the bidder makes the certification contained therein. A false or fraudulent certification shall, in addition to all other remedies provided by law, be a breach of contract and may result in termination of the contract.
- 4. AWARD CRITERIA AND REJECTION OF BIDS. This contract will be awarded to the lowest responsive and responsible bidder considering conformity with the terms and conditions established by the Department in the rules, Invitation for Bids and contract documents. The issuance of plans and proposal forms for bidding based upon a prequalification rating shall not be the sole determinant of responsibility. The Department reserves the right to determine responsibility at the time of award, to reject any or all proposals, to readvertise the proposed improvement, and to waive technicalities.

By Order of the Illinois Department of Transportation

Timothy W. Martin, Secretary

BD 351 (Rev. 01/2003)

INDEX FOR SUPPLEMENTAL SPECIFICATIONS AND RECURRING SPECIAL PROVISIONS

Adopted March 1, 2005

This index contains a listing of SUPPLEMENTAL SPECIFICATIONS and frequently used RECURRING SPECIAL PROVISIONS.

ERRATA Standard Specifications for Road and Bridge Construction (Adopted 1-1-02) (Revised 3-1-05)

SUPPLEMENTAL SPECIFICATIONS

| Std. S | pec. Sec. | Page No. |
|--------|--|----------|
| 101 | Definition of Terms | |
| 105 | Control of Work | 2 |
| 205 | Embankment | 3 |
| 251 | Mulch | |
| 281 | Riprap | |
| 282 | Filter Fabric for Use With Riprap | |
| 285 | Concrete Revetment Mats | |
| 311 | Granular Subbase | |
| 351 | Aggregate Base Course | |
| 440 | Removal of Existing Pavement and Appurtenances | |
| 442 | Pavement Patching | |
| 449 | Removal and Replacement of Preformed Elastomeric Compression Joint Seal | |
| 481 | Aggregate Shoulders | |
| 501 | Removal of Existing Structures | |
| 503 | Concrete Structures | |
| 505 | Steel Structures | |
| 506 | Cleaning and Painting Metal Structures | |
| 508 | Reinforcement Bars | |
| 512 | Piling | |
| 540 | Box Culverts | |
| 589 | Elastic Joint Sealer | |
| 602 | Catch Basin, Manhole, Inlet, Drainage Structures and Valve Vault | 00 |
| 002 | Construction, Adjustment and Reconstruction | 31 |
| 603 | Adjusting Frames and Grates of Drainage and Utility Structures | |
| 610 | Shoulder Inlets with Curb | |
| 665 | Woven Wire Fence | |
| 669 | Removal and Disposal of Regulated Substances | 35 |
| 671 | Mobilization | |
| 702 | Work Zone Traffic Control Devices | |
| 1003 | Fine Aggregates | |
| 1003 | Coarse Aggregate | |
| 1004 | Stone, Concrete Blocks and Broken Concrete for Erosion Protection, | 59 |
| 1003 | Sediment Control and Rockfill | 42 |
| 1006 | Metals | |
| 1007 | Timber and Preservative Treatment | |
| 1007 | Hydrated Lime | |
| 1020 | Portland Cement Concrete | |
| 1020 | Concrete Admixtures | |
| 1021 | Concrete Curing Materials | |
| 1022 | Nonshrink Grout | |
| 1041 | Brick | |
| 1043 | Precast Reinforced Concrete Manhole Sections and Adjusting Rings | |
| 1043 | | |
| 1050 | Preformed Flexible Gaskets and Mastic Joint Sealer for Sewer and Culvert Pipe Elastic Joint Sealers | |
| 1060 | | |
| 1069 | Waterproofing Materials Pole and Tower | |
| 1009 | | |
| 1070 | Foundation and Breakaway Devices | |
| 1080 | Fabric Materials | |
| 1080 | Materials For Planting | |
| 1083 | | |
| 1003 | Elastomeric Bearings Overhead Sign Structures | |
| 1103 | Portland Cement Concrete Equipment | |
| 1100 | r ortiana ocinioni, ociniote Equipment | 19 |

RECURRING SPECIAL PROVISIONS

The following RECURRING SPECIAL PROVISIONS indicated by an "X" are applicable to this contract and are included by reference:

| CHE | CK | SHEET# | GE NO. |
|-----|----|--|--------|
| 1 | | State Required Contract Provisions All Federal-aid Construction Contracts (Eff. 2-1-69) (Rev. 10-1-83) | |
| 2 | | Subletting of Contracts (Federal-aid Contracts) (Eff. 1-1-88) (Rev. 5-1-93) | |
| | | EEO (Eff. 7-21-78) (Rev. 11-18-80) | 83 |
| 4 | Χ | Specific Equal Employment Opportunity Responsibilities NonFederal-aid Contracts | |
| | | (Eff. 3-20-69) (Rev. 1-1-94) | 94 |
| 5 | Χ | Required Provisions - State Contracts (Eff. 4-1-65) (Rev. 4-1-93) | 100 |
| 6 | | Reserved | |
| 7 | Χ | Asphalt Quantities and Cost Reviews (Eff. 7-1-88) | 106 |
| 8 | Χ | National Pollutant Discharge Elimination System Permit (Eff. 7-1-94) (Rev. 1-1-03) | 107 |
| 9 | | Haul Road Stream Crossings, Other Temporary Stream Crossings and In-Stream Work Pads | |
| | | (Eff. 1-2-92) (Rev. 1-1-98) | 108 |
| 10 | | Construction Layout Stakes Except for Bridges (Eff. 1-1-99) (Rev. 1-1-02) | 109 |
| 11 | | Construction Layout Stakes (Eff. 5-1-93) (Rev. 1-1-02) | 112 |
| 12 | | Use of Geotextile Fabric for Railroad Crossing (Eff. 1-1-95) (Rev. 1-1-97) | 115 |
| 13 | | Asphaltic Emulsion Slurry Seal and Fibrated Asphaltic Emulsion Slurry Seal (Eff. 8-1-89) (Rev. 2-1-97) | 117 |
| 14 | | Bituminous Surface Treatments Half-Smart (Eff. 7-1-93) (Rev. 1-1-97) | |
| 15 | Х | | 129 |
| 16 | | Subsealing of Concrete Pavements (Eff. 11-1-84) (Rev. 2-1-95) | |
| 17 | | Bituminous Surface Removal (Cold Milling) (Eff. 11-1-87) (Rev. 10-15-97) | |
| 18 | Х | | |
| 19 | | PCC Partial Depth Bituminous Patching (Eff. 1-1-98) | |
| 20 | | Patching with Bituminous Overlay Removal (Eff. 10-1-95) (Rev. 7-1-99) | |
| 21 | | Reserved | |
| 22 | | Protective Shield System (Eff. 4-1-95) (Rev. 1-1-03) | |
| 23 | | Polymer Concrete (Eff. 8-1-95) (Rev. 3-1-05) | |
| 24 | | Controlled Low-Strength Material (CLSM) (Eff. 1-1-90) (Rev. 3-1-05) | 164 |
| 25 | | Pipe Underdrains (Eff. 9-9-87) (Rev. 1-1-98) | |
| 26 | Х | | |
| 27 | • | Bicycle Racks (Eff. 4-1-94) (Rev. 1-1-97) | |
| 28 | | Reserved | |
| 29 | Х | Reserved | |
| 30 | • | Reserved | |
| 31 | | Night Time Inspection of Roadway Lighting (Eff. 5-1-96) | |
| 32 | | Reserved | |
| 33 | | English Substitution of Metric Bolts (Eff. 7-1-96). | |
| 34 | | English Substitution of Metric Reinforcement Bars (Eff. 4-1-96) (Rev. 1-1-03) | 183 |
| 35 | | Polymer Modified Emulsified Asphalt (Eff. 5-15-89) (Rev. 1-1-04) | |
| 36 | | Corrosion Inhibitor (Eff. 3-1-80) (Rev. 7-1-99) | 187 |
| 37 | | Quality Control of Concrete Mixtures at the Plant-Single A (Eff. 8-1-00) (Rev. 1-1-04) | |
| 38 | X | | |
| 39 | | Quality Control/Quality Assurance of Concrete Mixtures (Eff. 4-1-92) (Rev. 3-1-05) | |
| | X | Traffic Barrier Terminal Type 1, Special (Eff. 8-1-94) (Rev. 1-1-03) | |
| 41 | ^ | Reserved | |
| | X | Segregation Control of Bituminous Concrete (Eff. 7-15-97) | |
| 13 | ^ | Decerved | |

TABLE OF CONTENTS

| LOCATION OF PROJECT | 1 |
|--|-------|
| DESCRIPTION OF PROJECT | 1 |
| MONTHLY LABOR SUMMARY AND ACTIVITY REPORTING SYSTEM | 1 |
| EMBANKMENT | 4 |
| D-8 TEMPORARY EROSION CONTROL | 4 |
| INCIDENTAL BITUMINOUS SURFACING | 6 |
| BITUMINOUS SURFACE REMOVAL W/SKETCH OF ILLINOIS STANDARD W8-I106 | 6 |
| GUARDRAIL REMOVAL | 9 |
| OFFICE COPY MACHINE | 9 |
| TELEPHONE ANSWERING MACHINE | 9 |
| TRAFFIC CONTROL PLAN | 10 |
| INSTALLATION OF TEMPORARY CONCRETE BARRIERS AND/OR TEMPORARY B | RIDGE |
| RAIL | 11 |
| CONSTRUCTION AND MAINTENANCE SIGN SUPPORTS | 13 |
| WORKING DAYS (BDE) | |
| STATUS OF UTILITIES TO BE ADJUSTED | |
| NON-SPECIAL WASTE WORKING CONDITIONS | |
| PRESERVATION OF SECTION OR SUBSECTION STONES AND OTHER MARKERS | |
| CONCRETE HEADWALL REMOVAL | |
| CONCRETE RETAINING WALL REMOVAL | |
| PIPE CULVERT REMOVAL | 18 |
| METAL END SECTIONS, 12" | |
| CONCRETE COLLAR | |
| STORM SEWER, WATER MAIN QUALITY | 18 |
| STAIR REMOVAL | 19 |
| CONCRETE STAIRS | 19 |
| INSPECTION OF EXISTING STRUCTURE | |
| MASONRY CLEANING AND TUCKPOINTING MASONRY RECONSTRUCTION | 21 |
| STAGE CONSTRUCTION AT SN 007-0015 (EXISTING); SN 007-0026 (PROPOSED) | 22 |
| TEMPORARY TRAFFIC SIGNAL INSTALLATION | |
| TRAFFIC CONTROL AND PROTECTION (SPECIAL) | 24 |
| AGGREGATE FOR TEMPORARY ACCESS | 24 |
| FILLING EXISTING CULVERTS | 25 |
| CLEANING AND PAINTING NEW METAL STRUCTURES | 25 |

| TEMPORARY SHEET PILING | 32 |
|--|-----|
| FABRIC REINFORCED ELASTOMERIC MAT | 33 |
| BITUMINOUS CONCRETE SURFACE COURSE (BDE) | 34 |
| BITUMINOUS EQUIPMENT, SPREADING AND FINISHING MACHINE (BDE) | 35 |
| BRIDGE DECK CONSTRUCTION (BDE) | |
| COARSE AGGREGATE FOR TRENCH BACKFILL, BACKFILL AND BEDDING (BDE) | 37 |
| CONCRETE ADMIXTURES (BDE) | 42 |
| CURING AND PROTECTION OF CONCRETE CONSTRUCTION (BDE) | 46 |
| DETECTABLE WARNINGS (BDE) | 53 |
| DISADVANTAGED BUSINESS ENTERPRISE PARTICIPATION | 54 |
| EPOXY COATING ON REINFORCEMENT (BDE) | 62 |
| EROSION AND SEDIMENT CONTROL DEFICIENCY DEDUCTION (BDE) | 62 |
| FLAGGER VESTS (BDE) | 62 |
| FREEZE-THAW RATING (BDE) | 63 |
| FURNISHED EXCAVATION (BDE) | 63 |
| HAND VIBRATOR (BDE) | 64 |
| IMPACT ATTENUATORS, TEMPORARY (BDE) | 64 |
| INLET FILTERS (BDE) | 66 |
| MULCHING SEEDED AREAS (BDE) | 68 |
| NOTCHED WEDGE LONGITUDINAL JOINT (BDE) | 69 |
| PARTIAL PAYMENTS (BDE) | 70 |
| PAVEMENT THICKNESS DETERMINATION FOR PAYMENT (BDE) | 71 |
| PAYMENTS TO SUBCONTRACTORS (BDE) | 77 |
| PAYROLLS AND PAYROLL RECORDS (BDE) | 78 |
| PERSONAL PROTECTIVE EQUIPMENT (BDE) | 79 |
| PLASTIC BLOCKOUTS FOR GUARDRAIL (BDE) | 79 |
| POLYUREA PAVEMENT MARKING (BDE) | 79 |
| PORTABLE CHANGEABLE MESSAGE SIGNS (BDE) | 86 |
| PORTLAND CEMENT (BDE) | 87 |
| PORTLAND CEMENT CONCRETE (BDE) | 87 |
| PRECAST CONCRETE PRODUCTS (BDE) | 88 |
| RAP FOR USE IN BITUMINOUS CONCRETE MIXTURES (BDE) | 89 |
| REINFORCEMENT BARS (BDE) | 92 |
| SELF-CONSOLIDATING CONCRETE FOR PRECAST PRODUCTS (BDE) | 93 |
| STEEL PLATE BEAM GUARDRAIL (BDE) | 95 |
| SUBCONTRACTOR MOBILIZATION PAYMENTS (BDE) | |
| SUBGRADE PREPARATION (BDE) | 95 |
| SUPERPAVE BITUMINOUS CONCRETE MIXTURES (BDE) | 96 |
| SUSPENSION OF SLIPFORMED PARAPETS (BDE) | 102 |

| TEMPORARY CONCRETE BARRIER (BDE) | 103 |
|--|-----|
| TRAFFIC BARRIER TERMINALS (BDE) | 105 |
| TRAFFIC CONTROL DEFICIENCY DEDUCTION (BDE) | 105 |
| TRUCK BED RELEASE AGENT (BDE) | 106 |
| WEIGHT CONTROL DEFICIENCY DEDUCTION | 106 |
| WORK ZONE TRAFFIC CONTROL DEVICES (BDE) | 108 |
| STEEL COST ADJUSTMENT (BDE) | 109 |
| 404 PERMIT | 113 |

STATE OF ILLINOIS

SPECIAL PROVISIONS

The following Special Provisions supplement the "Standard Specifications for Road and Bridge Construction," adopted January 1, 2002, the latest edition of the "Manual on Uniform Traffic Control Devices for Streets and Highways," and the "Manual of Test Procedures for Materials" in effect on the date of invitation for bids, and the Supplemental Specifications and Recurring Special Provisions indicated on the Check Sheet included herein which apply to and govern the construction of FAS Route 754; Section 4RS-2, 4BR; Calhoun County; Contract No. 76269 and in case of conflict with any part or parts of said Specifications, the said Special Provisions shall take precedence and shall govern.

LOCATION OF PROJECT

The location of this project is Park Street in Hardin from Main Street to .2 miles south of the Joe Page Bridge.

DESCRIPTION OF PROJECT

This project consists of the construction of a single span steel wide flange beam bridge, with a cast-in-place portland cement deck. Also included is the removal of existing structure, grade raise of Park Street adjacent to structure and all other collateral work required to complete the project.

MONTHLY LABOR SUMMARY AND ACTIVITY REPORTING SYSTEM

Effective: 1-1-1995 Revised June 2001

I. Monthly Labor Summary Report, Form SBE 148

The <u>prime contractor and each first and second tier sub-contractor</u>, (hereinafter referred to as "subcontractor") shall submit a certified Monthly Labor Summary Report directly to the District Engineer.

This report is in lieu of submittal of the Monthly Workforce Analysis Report, Form SBE 956.

This report must be received in District Eight no later than the tenth day of the next month.

This Report shall be submitted by the prime contractor and each subcontractor, for each consecutive month, from the start, to the completion of their work on the contract.

The data source for this Report will be a summation of all personnel and hours worked on each subject contract for the month based on weekly payrolls for that month.

The Monthly Labor Summary Report is required to be submitted in one of the following formats:

- a.). For contractors having IDOT contracts valued in the aggregate at \$250,000 or less, the report may be typed or clearly handwritten using Form SBE 148 for submittal to the District Engineer for District Eight.
- b.) For contractors having IDOT contracts valued in the aggregate at more than \$250,000, the report must be submitted in a specific "Fixed Length Comma Delimited ASCII Text File Format". The subject file format is detailed on the next page. Submittal of this file may be by 3.5 inch disk, modem, or by e-mail.
 - II. Monthly Contract Activity Report, Form SBE 248

The prime contractor and each subcontractor shall submit a monthly report directly to the District Engineer reflecting their contract activity on all Illinois Department of Transportation contracts they have in force in District Eight.

This report shall be submitted for each consecutive month, from the start, to the completion of all contracts in District Eight.

The report must be received in the District Office no later than the tenth day of the next month.

Monthly Labor Summary and Activity Reporting System Codes and Formats

Indicated below for your reference are the Employee Codes and File Formats required for this system.

I.) Monthly Labor Summary Report, Form SBE 148

The following employee codes are to be used to identify each individual on the Summary Report:

- 1. **Gender: M** Male **F** Female
- 2. Ethnic Group: 1 White 2 Black 3 Hispanic
 4 American Indian/Alaskan Native 5 Asian/Pacific Islander
- 3. Work Classification: OF Official SU Supervisor FO Foremen CL Clerical CA Carpenter EO Operator ME Mechanic TD Truck Driver IW Ironworker PA Painter OT Other EL Electrician PP Pipefitter TE Technical LA Laborer CM Cement Mason
- 4. Employee Status: O Owner Operator J Journeyman
 C Company A Apprentice T Trainee

Specific "Fixed Length Comma Delimited ASCII File Format"

| Order | Field Name | Type | Size |
|-------|-----------------------------|------|------|
| 1 | Contractor Number | Α | 4 |
| 2 | Contractor Reference Number | Α | 6 |
| 3 | Contract Number | Α | 5 |
| 4 | Period (07/28/2000) | D | 10 |
| 5 | SSN (111-11-1111) | Α | 11 |
| 6 | Name | Α | 40 |
| 7 | Gender | Α | 1 |
| 8 | Ethnic Group | Α | 1 |
| 9 | Work Classification | Α | 1 |
| 10 | Employee Status | Α | 1 |
| 11 | Total Hours (0000060.00) | N | 10 |

File Name Conventions: (Contractor Number + Report Month/Year).Txt i.e. 20001298.Txt

II.) Monthly Contract Activity Report, Form SBE 248

The following activity codes are to be used to identify the contractor's contract status each month on the Monthly Activity Report, Form SBE 248:

A. Contract Status: 1 - Not Started 2 - Active 3 - No Work 4 - Suspended 5 - Complete

Failure to comply with this special provision may result in the withholding of payments to the contractor, and/or cancellation, termination, or suspension of the contract in whole or part.

Compliance with this Special Provision shall be considered incidental to the cost of the contract and no additional compensation will be allowed for any costs incurred.

All prime and subcontractors having contracts in the aggregate exceeding \$250,000 must provide a "Fixed Length Comma Delimited ASCII File" for approval prior to the start of construction.

This Special Provision must be included in each subcontract agreement.

The Department of Transportation is requesting disclosure of information necessary to accomplish the statutory purpose as outlined under 23CFR part 230 and 41CFR part 60.4 and the Illinois Human Rights Act. Disclosure of this information is REQUIRED. Failure to comply with this special provision may result in the withholding of payments to the contractor, and/or cancellation, termination, or suspension of the contract in whole or part.

Compliance with this Special Provision shall be considered incidental to the cost of the contract and no additional compensation will be allowed for any costs incurred.

This Special Provision must be included in each subcontract agreement.

EMBANKMENT

Revised January 2002

Material which is proposed for use by the Contractor to be used for embankment construction must be inspected and approved by the District Geotechnical Engineer. In order to be approved for use as embankment material, it must meet all applicable requirements of Sections 202, 203, 204, 205, and 502 of the Standard Specifications and meet the following requirements:

- 1. It must fall in one of the following Highway Research Board Classifications: A-1, A-2, A-3, A-4, A-6, or A-7-6.
- 2. It shall have a Liquid Limit of 49 or less.
- 3. Any A-4, A-6 or A-7-6 material to be used as borrow for embankment construction shall not have an organic content greater than 7%.
- 4. Classification of the material for points 1 and 2 shall be determined in accordance with the latest AASHTO Designation: M 145.
- 5. When tested for density in place, any soil classified as an A-4 shall not contain more than 100% of optimum moisture content determined according to AASHTO T-99.

The outside 3 meters (9 feet) of those portions of the embankment which will be permanently exposed in the completed roadway shall be constructed using native materials of a classification that will support vegetation and contain a plasticity index of 12 or greater as directed by the Engineer.

Those portions of the lime modified soil layer shall be constructed with a minimum of 450 mm (18 inches) of "reactive" soil as defined by Section 310.02 of the Standard Specifications.

D-8 TEMPORARY EROSION CONTROL

Effective: August 1, 2002

Revise the fifth sentence of the third paragraph of Article 280.04(a) of the Standard Specifications to read:

"This work may be constructed of extruded UV resistant high density polyethylene panels, erosion control blanket, mulch barrier, aggregate barriers, excavation, seeding, or mulch used separately or in combination, as approved, by the Engineer."

Add the following paragraphs after the fifth paragraph of Article 280.04(a) of the Standard Specifications.

"A ditch check constructed of extruded, UV resistant, high density polyethylene panels, "M" pins and erosion control blanket shall consist of the following materials:

Extruded, UV resistant, high density polyethylene panels shall have a minimum height of 250 mm (10 in.) and minimum length of 1.0 m (39.4 in.). The panels shall have a 51 mm (2 in.) lip along the bottom of the panel. Each panel shall have a single rib thickness of 4 mm (5/32 in.) with a 12 mm (1/2 in.) distance between the ribs. The panels shall have an average apparent opening size equal to 4.75 mm (No. 4) sieve, with an average of 30 percent open area. The tensile strength of each panel shall be 26.27 kN/m (1800 lb/ft) in the machine direction and 7.3 kN/m (500 lb/ft) in the transverse direction when tested according to ASTM D 4595.

"M" pins shall be at least 76 mm (3 in.) by 686 mm (27 in.), constructed out of deformed grade C1008 D3.5 rod (0.211 in. diameter). The rod shall have a minimum tensile strength of 55 MPa (8000 psi).

Erosion control blanket shall conform to Article 251.04.

A section of erosion control blanket shall be placed transverse to the flowline direction of the ditch prior to the construction of the polyethylene ditch check. The length of the section shall extend from the top of one side of the ditch to the top of the opposite side of the ditch, while the width of the section shall be one roll width of the blanket. The upstream edge of the erosion control blanket shall be secured in a 100 mm (4 in.) trench. The blanket shall be secured in the trench with 200 mm (8 in.) staples placed at 300 mm (1 ft) intervals along the edge before the trench is backfilled. Once the upstream edge of the blanket is secured, the downstream edge shall be secured with 200 mm (8 in.) staples placed at 300 mm (1 ft) intervals along the edge. The polyethylene ditch check shall be installed in the middle of the erosion control blanket, with the lip of each panel facing outward.

The ditch check shall consist of two panels placed back to back forming a single row. Placement of the first two panels shall be at the toe of the backslope or sideslope, with the panels extending across the bottom of the ditch. Subsequent panels shall extend both across the bottom of the ditch and up the opposite sideslope, as well as up the original backslope or sideslope at the distance determined by the Engineer.

The M pins shall be driven through the panel lips to secure the panels to the ground. M pins shall be installed in the center of the panels with adjacent panels overlapping the ends a minimum of 50 mm (2 in.). The pins shall be placed through both sets of panels at each overlap. They shall be installed at an interval of three M pins per one meter (39 in.) length of ditch check. The panels shall be wedged into the M pins at the top to ensure firm contact between the entire bottom of the panels and the soil."

INCIDENTAL BITUMINOUS SURFACING

Effective: Unknown Revised: June 7, 1996

This work consists of restoring bituminous surfaces. Work shall conform to Section 408 of the Standard Specifications for Road and Bridge Construction. Incidental Bituminous Surfacing is to be used to restore bituminous parking/driveways where trenches are cut, new foundations and handholes are constructed, and where existing foundations and handholes are removed.

This work will be paid for at the contract unit price per metric ton (ton) for INCIDENTAL BITUMINOUS SURFACING.

BITUMINOUS SURFACE REMOVAL W/SKETCH OF ILLINOIS STANDARD W8-I106

Effective: October 1, 1985 Revised: August 13, 1997

This work shall consist of removing bituminous surface to the limits specified on the plans in accordance with Section 440 of the Standard Specifications except as herein modified.

The cuttings from the bituminous surface removal shall become the property of the Contractor and their salvage value shall be reflected in the contract unit price for BITUMINOUS SURFACE REMOVAL.

Concrete patches which have to be partially removed will be paid for as BITUMINOUS SURFACE REMOVAL; and, no additional compensation will be allowed.

Manholes and valve vaults which are exposed by the bituminous surface removal and transverse cuts at the end of the day which are more than 12 mm (1/2 inch) deep shall be tamped with a bituminous cold mix. The cost of this temporary taper shall be incidental to BITUMINOUS SURFACE REMOVAL; and, no additional compensation will be allowed.

When the removal width of the machine is less than the width of the lane, the operations shall be planned such that after the bituminous surface for a portion of the lane has been removed the remaining portion shall have been removed by the end of the day so that the two passes begin and terminate even with each other.

If the depth of removal is greater than 12 mm (1/2 inch), the removal shall be tapered at the terminating point at the end of each day's operation when the lane is open to traffic.

All materials, equipment, and labor necessary to complete the work and maintenance of the tapers as specified above will be included in the contract unit bid price for BITUMINOUS SURFACE REMOVAL.

Where bituminous surface removal has been performed and water would be pocketed on the pavement prior to resurfacing, the Contractor shall construct temporary ditches through the shoulder to permit drainage as directed by the Engineer. Where the existing shoulders are bituminous, narrow strips of surface removal to permit drainage will be done only on the specific instructions from the Engineer. The Contractor shall repair the shoulder to its original condition after the resurfacing is completed.

After any bituminous removal operation has been performed, the Contractor shall erect special "ROUGH GROOVED SURFACE" signs, as shown on the attached sheet, in advance of the construction zone in both directions, if applicable. In addition, these signs shall also be erected along major side streets in advance of the construction zone.

These signs shall remain in place until they are no longer applicable as determined by the Engineer. They shall then be removed by the Contractor and become his property.

The cost of furnishing, erecting, maintaining, and removing these signs will not be paid for separately, but shall be considered in the cost of the BITUMINOUS SURFACE REMOVAL.

At the end of each day's work, temporary pavement marking line shall be in place on the planed surface in accordance with Section 703 of the Standard Specifications.

ILLINOIS STANDARD W8-1106



| SIGN | | | ומו | NIENS | IONS | | | |
|--------|------|------|-----|-------|------|-----|------|-----|
| SIZE | Α | IF. | ď | TD. | F | F | G | ਸ |
| 36X36 | 56.0 | 17.7 | 2.2 | د+ن | 24.5 | 5.5 | 10.5 | 2.9 |
| 48.749 | 19.0 | 340 | 3.0 | 3 6.0 | 55.0 | 6.0 | 1209 | 4.5 |

| | | SERBS | i | YEATL- | 157 - 5 | |
|--------|-----|--------|-------|--------|---------|--------------|
| SIGN | | 1.3NF# | NER E | GUN | DECIR- | BLANK STD |
| SIZE | ı | 2 | | ., | (2)512 | ~2.17 |
| 36X36 | 501 | 50 | 50 | 9.6 | 0.8 | BT 3630 |
| 447.18 | 7C. | 70 | 76" | 11 % | 1.2 | 814-4511 |

All dianeusions in inchre

GUARDRAIL REMOVAL

Effective: February 11, 1981 Revised: August 14, 2002

This work shall be done in accordance with Section 632 of the Standard Specifications except as herein modified.

The salvaged material shall be hauled to the Jerseyville Sector Maintenance Yard for storage.

<u>Basis Of Payment</u>: This work will be paid for at the contract unit price per meter (foot) for GUARDRAIL REMOVAL, measured from center-to-center of end post, which price shall include hauling the salvaged material to the maintenance yard.

OFFICE COPY MACHINE

Effective: January 1, 1987 Revised: October 15, 1996

The copier specified in Article 670.02 shall meet the following specifications:

- (1) Edge-to-edge copying.
- (2) Up to 275 mm x 425 mm (11 in x 17 in) size for copy-size capabilities.
- (3) A detachable platen cover in order to copy portions of large-bound documents.
- (4) A cabinet stand for the copier.

TELEPHONE ANSWERING MACHINE

Effective: January 11, 1990 Revised: June 7, 1996

The telephone answering machine specified in Article 670.02 shall meet the following minimum specifications:

- (1) Time/Day Indication A computerized voice records the date and time that each message is received.
- (2) Beeperless Remote Any remote touch-tone phone can be used to review all messages by the use of an access code.
- (3) Dual-Cassette System Pre-recorded and received messages are managed on separate cassettes.
- (4) Conversation Record The operator can record any phone call.

- (5) Remote Turn-On Any remote touch-tone phone can be used to turn on the answering machine by the use of an access code.
- (6) Tape-Full Message The Caller is advised if the message tape is too loaded to record the call.
- (7) Battery Back-Up The settings and messages are protected from power failures.
- (8) Two-Line Capacity Projects that have a second phone line through the provision of a 670.05 Engineer's Field Laboratory shall provide a single phone answering machine that services both lines.

Prior to the purchase of this item, the Contractor shall submit specifications for the proposed machine to the Engineer for his approval.

TRAFFIC CONTROL PLAN

Effective: July 12, 1993 Revised: May 12, 1997

Traffic control shall be in accordance with the applicable sections of the "Standard Specifications for Road and Bridge Construction", the applicable guidelines contained in the "National Manual on Uniform Traffic Control Devices for Streets and Highways", Illinois Supplement to the National Manual of Uniform Traffic Control Devices, these Special Provisions, and any special details and Highway Standards contained herein and in the plans.

Special attention is called to Articles 107.09 and 107.14 of the "Standard Specifications for Road and Bridge Construction and the following Highway Standards relating to traffic control:

| 701001 | 701006 | 701011 | 701301 | 701306 |
|--------|--------|--------|--------|--------|
| 701311 | 701321 | 701326 | 702001 | |

In addition, the following Special Provision(s) will also govern traffic control for this project:

Flagger Vests
Impact Attenuators, Temporary
Personal Protective Equipment
Portable Changeable Message Signs
Stage Construction at SN 007-0015 (Existing); SN 007-0026 (Proposed)
Temporary Concrete Barrier
Temporary Traffic Signal Installation
Traffic Control and Protection (Special)
Traffic Control Deficiency Deduction
Work Zone Traffic Control Devices

INSTALLATION OF TEMPORARY CONCRETE BARRIERS AND/OR TEMPORARY BRIDGE RAIL

Revised: May 18, 1993 Revised: October 15, 1996

The following procedure and traffic control shall be used for the placement, relocation and removal of temporary concrete barrier and/or temporary bridge rail on this project:

- A. Placement of Temporary Concrete Barrier and/or Temporary Bridge Rail:
 - 1. Erect Traffic Control and Protection Standard 701321 as shown on the plans for Stage I Construction except for the temporary concrete barrier and/or temporary bridge rail.
 - 2. Place the temporary traffic signals in the red flash mode.
 - 3. Close the Stage I Construction lane to traffic and route two-way traffic over the Stage I traffic lane. One flagman will be required at each end of the lane closure, at all times, to direct traffic.
 - 4. Erect the temporary concrete barrier and/or temporary bridge rail in the Stage I location, beginning at the approach end of the lane closure and proceeding to the departure end.
- B. Relocation of Temporary Concrete Barrier and/or Temporary Bridge Rail:
 - 1. When Stage I Construction is complete, relocate temporary concrete barrier tapers parallel to the roadway centerline beginning at the departure end and proceeding to the approach end. Place cones at 8 meters (25 ft) centers to establish temporary tapers to close the Stage II Construction lane to traffic and route traffic over the Stage I traffic lane.
 - 2. Place the temporary concrete barrier and/or temporary bridge rail in the Stage II location starting with the approach end and proceed to the departure end.
 - 3. This procedure shall be followed for any adjustment of temporary concrete barrier and/or bridge rail during any stage.

- C. Removal of the Temporary Concrete Barrier and/or Temporary Bridge Rail:
 - When Stage II Construction is completed, remove the temporary concrete barrier and/or temporary bridge rail beginning at the departure end of the lane closure and proceeding to the approach end. Place cones at 8 meters (25 ft) centers to delineate the closed lane until all the temporary concrete barrier and/or bridge rail is removed.
 - 2. Remove the Traffic Control and Protection Standard 701321 and route two-way traffic over the structure.
- D. Additional Requirements During Placement, Relocation and Removal of Temporary Concrete Barrier and/or Temporary Bridge Rail:
 - 1. One lane of traffic shall be maintained at all times.
 - 2. Men and equipment will not be permitted to encroach on the lane open to traffic.
 - 3. Any length of temporary concrete barrier and/or temporary bridge rail not complete in one-day time period shall be protected by barricades with steady-burning lights at 8 meters (25 ft) centers until the barrier work is complete. A temporary concrete barrier terminal section shall be placed on the end of any length of temporary concrete barrier and/or temporary bridge rail not completed.
 - Traffic control devices, as specified on the plans for Traffic Control and Protection Standard 701321 shall be placed on all temporary concrete barrier and/or temporary bridge rail in use overnight.

The cost of complying with this procedure shall be considered a part of the price of TEMPORARY CONCRETE BARRIER, RELOCATING TEMPORARY CONCRETE BARRIER, and/or TEMPORARY BRIDGE RAIL outlined in the plans; and, no additional compensation will be allowed.

CONSTRUCTION AND MAINTENANCE SIGN SUPPORTS

Effective: April 21, 1981 Revised: October 15. 1996

This work shall be done in accordance with Article 1084.04 of the Standard Specifications and Highway Standard 702001 except as herein modified.

All construction signs mounted on permanent support for use in temporary traffic control having an area of 1 square meter (10 square feet) or more shall be mounted on two 100 mm x 100 mm (4 in x 4 in) or two 100 mm x 150 mm (4 in x 6 in) wood posts.

Type A metal post (two for each sign) conforming to Article 1006.29 of the Standard Specifications may be used in lieu of wood posts. Type A metal posts used for these signs may be unfinished.

This work shall not be measured and paid for but shall be considered incidental to the contract.

WORKING DAYS (BDE)

Effective: January 1, 2002

The Contractor shall complete the work within 110 working days.

STATUS OF UTILITIES TO BE ADJUSTED

| NAME AND ADDRESS OF UTILITY | ТҮРЕ | LOCATION | ESTIMATED DATE RELOCATION COMPLETED |
|--|---------------------------|---|---|
| Ameren-CIPS 700 Jersey Street Quincy, IL 62301 Contact: Mr. Gordon Tingley Phone: (217) 221-0806 | Gas | No conflict anticipated. The existing gas line will stay where it is. If in the future, there is a gas problem, the line would be replaced. | |
| | | Five electric poles will be relocated from Station 3+20 Lt. to Station 11+95 Rt. | April 15, 2006 |
| Frontier Communications Co. 225 N. Broad Street Carlinville, IL 62626 Contact: Mr. Mark Burks Phone: (217) 854-2222 | Communications | Four telephone poles will be relocated from Station 4+20 Lt. to Station 8+70 Lt. Aerial cable will be installed from Station 4+20 Lt. to Station 16+00 (Joe Page Bridge). | April 15, 2006 |
| Village of Hardin 101 E. Main Street P. O. Box 382 Hardin, IL 62047-0382 Contact: Mr. Gerald Rose Phone: (618) 576-2622 | Water & Sanitary Sewer | Relocate water main from Station 3+50 Lt. to Station 12+95 Rt. Sewer manhole Station 9+02 Rt. will need to be adjusted during construction. | April 15, 2006 |
| Cebridge Connections 127 S. Main Street Moweaqua, IL 62550 Contact: Mr. Darren Gillum Phone: | Cable TV | Aerial CTV will relocate onto Ameren CIPS poles | April 15, 2006 |

The above represents the best information of the Department and is only included for the convenience of the bidder. The applicable provisions of Sections 102, 103, and Articles 105.07 and 107.20 of the Standard Specifications for Road and Bridge Construction shall apply.

If any utility adjustment or removal has not been completed when required by the Contractor's operation, the Contractor should notify the Engineer in writing. A request for an extension of time will be considered to the extent the Contractor's operations were affected.

NON-SPECIAL WASTE WORKING CONDITIONS

This work shall be according to Article 669 of the Standard Specifications for Road and Bridge Construction adopted January 1, 2002 and the following:

Qualifications. The term environmental firm shall mean an environmental firm with at least five (5) documented leaking underground storage tank (LUST) cleanups or that is prequalified in hazardous waste by the Department. Documentation includes, but is not limited to verifying remediation and special waste operations for sites contaminated with gasoline, diesel, or waste oil in accordance with all Federal, State, or local regulatory requirements and shall be provided to the Engineer for approval. The environmental firm selected shall not be a former or current consultant or have any ties with any of the properties contained within and/or adjacent to this construction project.

<u>General</u>. Implementation of this Special Provision will likely require the Contractor to subcontract for the execution of certain activities. It will be the Contractor's responsibility to assess the working conditions and adjust anticipated production rates accordingly.

The Contractor shall manage all contaminated materials as non-special waste as previously identified. This work shall include monitoring and potential sampling, analytical testing, and management of petroleum contaminated material.

The Contractor shall excavate and dispose of any soil classified as a non-special waste as directed by this project or the Engineer. Any excavation or disposal beyond what is required by this project or the Engineer shall be at the Contractor's expense. The preliminary site investigation (PSI) report, available through the District's Environmental Studies Unit, estimated the excavation quantity of non-special waste at the following location. The information available at the time of plan preparation determined the limits of the contamination and the quantities estimated were based on soil excavation for construction purposes only. The lateral distance is measured from centerline and the farthest distance is the offset distance or construction limit which ever is less. The Environmental Firm shall continuously monitor for worker protection and the Contractor shall manage and dispose of all soils excavated within the following areas as classified below. Any soil samples or analysis without the approval of the Engineer shall be at the Contractor's expense.

- 1. Station 3+00 to Station 4+00 to 45 feet RT (Lee's Barber Shop, Northeast corner of Park and French Street). Contaminants of concern sampling parameters: BETX.
- 2. Station 6+15 to Station 7+20 0 to 35 feet RT (Vacant Building, Northeast corner of Park Street and unnamed tributary). Contaminants of concern sampling parameters: BETX and TCLP Lead.
- 3. Station 6+15 to Station 6+60 0 to 25 feet LT (Vacant Building, Northeast corner of Park Street and unnamed tributary). Contaminants of concern sampling parameters: BETX and TCLP Lead.

Backfill pugs shall be placed within the following locations.

 Station 6+15 to Station 7+20 0 to 35 feet LT (Vacant Building, Northeast corner of Park Street and unnamed tributary). Contaminants of concern sampling parameters: BETX and TCLP Lead.

<u>Engineered Barrier</u>. An engineered barrier shall be installed in storm sewer trenches between Station 6+15 to Station 7+20 offset 0 to 35 feet LT (Vacant Building, Northeast corner of Park Street and unnamed tributary) to limit the exposure and control the migration of contamination from the contaminated soil that remains within the trench excavation. It shall be placed beneath the trench backfill material.

The engineered barrier shall consist of a geosynthetic clay liner system, geomembrane liner, or equivalent material as approved by the Engineer. A geosynthetic clay liner shall be composed of a bentonite clay liner approximately 6.4 millimeters (0.25 inches) thick. The engineered barrier shall have a permeability of less than 10⁻⁷ cm/sec. Installation of the geosynthetic clay liner system shall be in accordance with the manufacturer's recommendations except that all laps shall face down-slope.

The geomembrane liner shall have a minimum thickness of 30 mil. The geomembrane liner shall line the entire trench and in accordance with the manufacturer's recommendations.

No equipment will be allowed on the engineered barrier until it is covered by a minimum of 305 millimeters (1 foot) of backfill. Any damage to the engineered barrier caused by the Contractor shall be repaired at the Contractor's expense in accordance with the manufacturer's recommendations and as directed by the Engineer.

<u>Method of Measurement</u>. Engineered barrier will be measured for payment in place and the area computed in square meters (square yards).

<u>Basis of Payment</u>. The engineered barrier will be paid for a the contract unit price per square meters (square yards) for ENGINEERED BARRIER, which price will include the cost of all equipment, labor, and materials for placing of the engineered barrier

PRESERVATION OF SECTION OR SUBSECTION STONES AND OTHER MARKERS

All stones and other markers encountered in the field should be cross-tied before the pavement is removed or resurfaced. This work including filing a new monument record shall be done by an Illinois Licensed Professional Land Surveyor whose services shall be obtained by the Contractor. The Licensed Professional Land Surveyor will be paid in accordance with Article 109.04 of the Standard Specifications.

The new monument record shall be filed in the County Recorder of Deeds at the County Court House in the county in which the section corner is located.

The cost of this work will not be paid separately, but shall be included in the Unit Price bid for EARTH EXCAVATION.

CONCRETE HEADWALL REMOVAL

This work shall be done in accordance with Section 501 of the Standard Specifications and the following provisions.

This work shall consist of removing existing concrete headwalls in their entirety as shown on the plans or as directed by the Engineer. The Contractor shall backfill all voids to the natural ground line with material meeting the approval of the Engineer. The necessary backfill material shall be compacted to the satisfaction of the Engineer.

The backfill material used for backfilling voids to natural ground line caused by the removal of the headwalls will not be paid for as a separate item but shall be included in the cost of CONCRETE HEADWALL REMOVAL and no additional cost will be allowed.

All materials removed under this item shall become the property of the Contractor and shall be removed and disposed of according to the requirements of Article 202.03 of the Standard Specifications.

This work will be paid for at the contract unit price per EACH for CONCRETE HEADWALL REMOVAL which price shall be payment in full for all labor, materials, transportation, handling and incidentals necessary to furnish, install, maintain, replace, relocate, and remove all traffic control devices indicated in the plans and Specifications to satisfactorily complete the work.

CONCRETE RETAINING WALL REMOVAL

This work shall be done in accordance with Section 501 of the Standard Specifications and the following provisions.

This work shall consist of removing the entire retaining wall structure and railings connected to retaining wall as directed by the Engineer. The Contractor shall maintain slope stability by backfilling all voids to the natural ground line with material meeting the approval of the Engineer. The necessary backfill material shall be compacted to the satisfaction of the Engineer.

The backfill material used for backfilling voids to natural ground line caused by the removal of the concrete retaining wall will not be paid for as a separate item but shall be included in the cost of CONCRETE RETAINING WALL REMOVAL and no additional cost will be allowed.

All materials removed under this item shall become the property of the Contractor and shall be removed and disposed of according to the requirements of Article 202.03 of the Standard Specifications.

This work will be paid for at the contract unit price per FOOT for CONCRETE RETAINING WALL REMOVAL which price shall be payment in full for all labor, materials, transportation, handling and incidentals necessary to furnish, install, maintain, replace, relocate, and remove all traffic control devices indicated in the plans and Specifications to satisfactorily complete the work.

PIPE CULVERT REMOVAL

This work shall be done in accordance with Section 501 of the Standard Specifications and the following provisions.

This work shall consist of removing existing culverts in their entirety as shown on the plans or as directed by the Engineer. The Contractor shall backfill all voids to the natural ground line with material meeting the approval of the Engineer. The necessary backfill material shall be compacted to the satisfaction of the Engineer.

The backfill material used for backfilling voids to natural ground line caused by the removal of the existing culverts will not be paid for as a separate item but shall be included in the cost of PIPE CULVERT REMOVAL and no additional cost will be allowed.

All materials removed under this item shall become the property of the Contractor and shall be removed and disposed of according to the requirements of Article 202.03 of the Standard Specifications.

This work will be paid for at the contract unit price per FOOT for REMOVE EXISTING CULVERTS which price shall be payment in full for all labor, materials, transportation, handling and incidentals necessary to furnish, install, maintain, replace, relocate, and remove all traffic control devices indicated in the plans and Specifications to satisfactorily complete the work.

METAL END SECTIONS, 12"

This work shall be done in accordance with Section 542 of the Standard Specifications and the following provisions.

End Sections shall be fabricated of aluminum. The aluminum material shall conform to AASHTO M 196M (M 196).

CONCRETE COLLAR

This work shall be done in accordance with Section 542 of the Standard Specifications and the following provisions.

Concrete Collars shall be poured in place with Class SI concrete. Concrete Collars shall have a minimum diameter of two (2) feet larger than the larger pipe being encased and a width equal to or greater than thirty (30) inches.

This work will be paid for at the contract unit price per each CONCRETE COLLAR.

STORM SEWER, WATER MAIN QUALITY

This work shall consist of constructing storm sewers of the required inside diameter with the necessary fittings according to Section 550 of the Standard Specifications, and the Standard Specifications for Water and Sewer Main Construction in Illinois (SSWSMCI), adopted May 1996, and this provision.

If water main is encountered during storm sewer construction, the requirements of the SSWSMCI shall govern the horizontal and vertical separation of the water main from the storm sewer.

When it is impossible to meet the horizontal and vertical requirement of the SSWSMCI the storm sewer shall be constructed (including the jointing and fittings) in accordance to Section 40 of the SSWSMCI. Pressure and leakage tests are covered in Section 41 of the SSWSMCI.

This work will be paid for at the contract unit price per feet for STORM SEWER, WATER MAIN QUALITY, of the type and diameter specified. The price shall include all fittings required and all other materials except trench backfill, all excavation in rock, and excavation to remove unsuitable material, below plan bedding grade, backfilling and/or all sheeting or shoring required.

STAIR REMOVAL

This work shall be done in accordance with Section 501 of the Standard Specifications and the following provisions.

This work shall consist of removing the concrete stair structures and any railings connected to the stairs within the project area, and as directed by the Engineer. The Contractor shall maintain slope stability by backfilling all voids to the natural ground line with material meeting the approval of the Engineer. The necessary backfill material shall be compacted to the satisfaction of the Engineer.

The backfill material used for backfilling voids to natural ground line caused by the removal of

The stairs will not be paid for as a separate item but shall be included in the cost of STAIR REMOVAL and no additional cost will be allowed.

All materials removed under this item shall become the property of the Contractor and shall be removed and disposed of according to the requirements of Article 202.03 of the Standard Specifications.

This work will be paid for at the contract unit price per LUMP SUM for STAIR REMOVAL which price shall be payment in full for all labor, materials, transportation, handling and incidentals necessary to furnish, install, maintain, replace, relocate, and remove all traffic control devices indicated in the plans and Specifications to satisfactorily complete the work.

CONCRETE STAIRS

This work shall consist of constructing Portland Cement Concrete Stairs with the necessary reinforcement on a prepared and compacted subgrade in accordance with the applicable portions of Section 424 of the Standard Specifications and as detailed in the Plans and the following provisions.

Construction Requirements: The earth subgrade shall be tamped with a "vibrapac" tamper or by other means compacted to the satisfaction of the Engineer. When three or more steps are required, a 1½" galvanized steel tube railing shall be installed.

Materials: The reinforcement bars shall meet the requirements of article 1006.10 of the Standard Specifications. The preformed expansion joint filler shall meet the requirements of Article1051.04 of the Standard Specifications. The steel tube railing shall meet the requirements of Article 1006.18 of the Standard Specifications and shall be galvanized according to AASHTO M 232.

This work be paid for at the Contract Unit Price per lump sum for CONCRETE STAIRS, which price shall be payment in full for all subgrade preparation and compaction, preformed expansion joint material, Portland Cement concrete, reinforcement bars and for all labor, equipment, and materials necessary to satisfactorily complete the work as detailed on the Plans and as specified herein.

INSPECTION OF EXISTING STRUCTURE

<u>Description.</u> This work consists of bi-weekly inspections of an existing structure by a Licensed Structural Engineer registered in the state of Illinois. The inspections shall be performed by visual method. The existing structure is a single span concrete deck slab bridge on stone abutments measuring approximately 28.5 feet back to back of abutments and 22.5 feet out to out of deck. Concrete wingwalls exist on each side of the deck. The existing structure is located on North County Road. North County Road will be used as a one way non-truck detour.

General. The Contractor shall engage the services of a Licensed Structural Engineer registered in the state of Illinois to inspect the existing bridge during the detoured traffic. The first inspection shall be one to three calendar days prior to the start of detoured traffic and after the completion of all rehabilitation work on the existing structure. If the detoured traffic is delayed beyond the three day calendar limit, then the initial inspection shall be performed again at no additional cost. Inspections shall be performed on an interval not exceeding 14 calendar days starting after the initial inspection. The last inspection shall be performed after traffic is no longer detoured to the existing structure. The Contractor shall provide the Engineer a 48 hour advance notice of all inspections. All visible elements of the existing structure shall be inspected including the deck, wingwalls and stone abutments.

The Licensed Structural Engineer shall prepare a written report for each inspection. The report shall document all structural and functional deterioration of the existing structure since the initial inspection and the progress of such deterioration. The Engineer shall be notified immediately of any significant deterioration. Each report shall bear the seal of the Licensed Structural Engineer. The Contractor shall submit each report to the Engineer within three calendar days of the inspection.

<u>Basis of Payment.</u> The inspection of the existing structure and preparation of the report and all items required to complete the work will be paid at the lump sum price for STRUCTURAL INSPECTION which shall be payment in full for all travel, materials and expenses.

MASONRY CLEANING AND TUCKPOINTING MASONRY RECONSTRUCTION

<u>Description.</u> This work includes the cleaning and tuckpointing of the joints in two stone abutments and resetting of stone in an existing bridge at the areas indicated in the Plans and by the Engineer. The existing bridge is located on North County Road as shown in the Plans.

<u>General.</u> All joints within the areas as indicated on the plans, shall be pointed with the mortar mix. Existing mortar joints within the designated areas shall be water blast cleaned at a pressure of 500 psi. The maximum depth of mortar removal shall be three inches from the front face of the masonry. If mortar is not visible at joints, the edges of the adjacent masonry shall also be water blast cleaned. Stones requiring resetting, as indicated on the plans as MASONRY RECONSTRUCTION, shall be completely removed and cleaned prior to being reset in a full bed of mortar. Additional stones require for masonry reconstruction shall be salvaged from portions of the masonry abutment to be removed.

<u>Materials.</u> The mortar materials and proportions for this work shall meet the following requirements:

Masonry Cement: ASTM C270, Type S

Mortar Sand: The following requirements are for the sand used in mortar. When dry, the mortar sand shall meet the following gradation requirements.

| Sieve Size | Percent passing by Weight |
|------------|---------------------------|
| No. 4 | 100 |
| No. 8 | 95-100 |
| No. 50 | 10-40 |
| No. 100 | 0-15 |

Water: The water shall be potable. A municipal water supply is considered as an acceptable source. Creek water for cleaning or use in the mortar shall not be allowed.

All cementitious material and aggregate shall be mixed for a minimum of three minutes with the maximum amount of water added to produce a workable consistency in a mixer specifically designed for mixing mortar. A concrete mixer shall not be used. Hand mixing shall not be permitted. Mortars that have stiffened because of the evaporation of water may by re-tempered by adding water as needed to restore the required consistency. Mortars shall be used and placed in final position within 2 ½ hours after mixing. No mortar shall be used after the 2 ½ hour time limit.

<u>Construction.</u> All joints shall be cleaned to a minimum depth of ½ inch beyond the deteriorated mortar. The existing mortar shall be removed only to the limits specified. The deteriorated mortar shall be removed in a manner acceptable to the Engineer, which does not damage the stone or sound existing mortar to remain. Any damage caused by the Contractor's operations shall be repaired to the satisfaction of the Engineer at the Contractor's expense.

After cleaning, the joints shall be thoroughly flushed with clean, potable water. All free standing water shall be removed by an oil free air blast immediately prior to tuckpointing or reconstruction. The surface of the stone masonry shall be at a saturated surface dry condition at the time of pointing. With very rapid drying under hot, dry and/or windy conditions, very light wetting of the masonry, such as a fog spray, shall be performed. Overwetting of the masonry will not be permitted.

Tuckpointing and reconstruction shall not be done when the ambient air temperature or surface of the masonry is less than 32 Degrees Fahrenheit or below, nor when the masonry exhibits frost.

The mortar shall be well driven into the joints and finished with a pointing tool approved by the Engineer. The Contractor shall provide consistency in the tooling, size and profile of the finished joint.

During hot, dry weather, the masonry shall be kept wet a minimum of three days after completion of the pointing.

<u>Method of Measurement.</u> Cleaning and tuckpointing or reconstruction will be measured for payment in square yards. The area measured will include the surface area of abutment repaired or reconstructed.

<u>Basis of Payment.</u> This work shall be paid at the contract unit price per square yard for MASONRY CLEANING AND TUCKPOINTING or MASONRY RECONSTRUCTION as indicated on the plans, which price shall include full payment for all cost of plant, labor, material and equipment necessary to clean, furnish, install and cure masonry pointing at designated areas on the masonry abutment walls.

STAGE CONSTRUCTION AT SN 007-0015 (EXISTING); SN 007-0026 (PROPOSED)

Prior to the overnight lane closure on the structure, for Stage I and II bridge reconstruction, aggregate shall be placed at both parking lot locations. The parking lots are located at Station 9+13 Right and Station 10+14 Right. The grading and placement of aggregate shall be directed by the Engineer. The overnight lane closure on the bridge shall not commence until the two aggregate parking lots are approved by the Engineer.

The Contractor shall provide two weeks notice, in writing, prior to the overnight lane closure of the bridge. The one lane bridge closure will be permitted for 100 consecutive calendar days. Once traffic control is set up for the one lane bridge, the Contractor shall complete all work required to open bridge to two lane traffic within 100 consecutive calendar days. The Contractor will incur a penalty of \$1000.00 per day for every calendar day past the 100 consecutive calendar days that both lanes on the bridge are not open to traffic.

During Stage III a minimum of one lift of bituminous concrete shall be placed prior to November 1 of any given year. Therefore, the aggregate surface shall not be left on Park St. over the winter season.

TEMPORARY TRAFFIC SIGNAL INSTALLATION

Temporary traffic signal installation shall be in accordance with Section 890 of the Standard Specifications and Standard 880001, with the following additions:

[1] The Contractor shall design and submit for the District's approval, a detailed plan showing the proposed locations of temporary poles (see TRAFFIC & STAGE CONTROL-plan sheets 16, 17, 19 and 20 of 87), controller phasing*, and signal heads for each phase of staged construction. A sufficient length of conductors shall be attached to the span wire to allow for movement of the signal heads during staging construction. Such movement of the traffic signal heads shall be incidental to this pay item.

| *Phasing | Direction/Roadway |
|----------|--|
| 1 | SB/Park Street |
| 2 | EB/Temporary Bituminous Entrance @ STA. 3+99 |
| 3 | NB/Park Street |
| 4 | WB/French Street |
| 5 | EB/French Street |

This is the initial controller phasing which is subject to change by Department personnel to satisfy actual traffic conditions. No additional compensation will be allowed for any controller phasing adjustments.

One selector switch shall be provided at the controller to (1) operate the signal heads per the above mentioned phasing or (2) indicate "red-only" at each signal head.

- [2] Any existing underground cables maintained by the Department, which are in possible conflict with construction, shall be located and paid for separately as LOCATING UNDERGROUND CABLE.
- [3] Existing electrical devices at an intersection shall be maintained in accordance with the Special Provision, **MAINTENANCE OF EXISTING ELECTRICAL DEVICES**.
- [4] The Contractor shall provide a controller and cabinet for the operation of temporary traffic signals.

The Contractor shall also provide and insure operation weekly of an auxiliary electrical generator/automatic transfer switch of sufficient power capacity and circuit control/protection for the operation of the temporary traffic signals in the event of an electrical utility outage and its subsequent power resumption.

The Contractor is required to provide a telephone list of their three (3) qualified representatives that should be contacted in the event of signal head malfunction or power outage. The Contractor's qualified representative shall be able to find and eliminate traffic signal head malfunctions and electrical generator/automatic transfer switch problems, and have the necessary equipment and materials for the required repair. Once notified by phone of a signal head malfunction or power outage, the Contractor or the Contractor's qualified representative shall have a 2.5 hour jobsite arrival time allowance. Should the Contractor or the Contractor's qualified representative fail to arrive at the jobsite in 2.5 hours, the Contractor shall be liable and shall pay to the Department \$500.00/hour or increment thereof in excess of the 2.5 hour arrival time allowance.

- [5] This work will be paid for at the contract lump sum price for TEMPORARY TRAFFIC SIGNAL INSTALLATION.
- [6] Following approval of the installation 60 percent of the bid price will be paid. The remaining 40 percent will be paid following removal of the installation.

The cost of installing, operating, maintaining, repairing/replacing for the entire contract duration and removing temporary signals heads, controller, cabinet and auxiliary electrical generator/automatic transfer switch shall be included in the contract unit price.

TRAFFIC CONTROL AND PROTECTION (SPECIAL)

This work will consist of providing detour signing which shall conform to the details shown on the plans and specified herein.

- 1. All signs required will be supplied by the Contractor unless otherwise noted.
- 2. The Contractor shall furnish the posts and erect the signs at the locations shown on the plans and as directed by the Engineer.
- 3. Type 3 barricades will be included in the cost for TRAFFIC CONTROL AND PROTECTION (SPECIAL).
- 4. The height of the lowest sign shall not be less than six (6) feet.

Basis of Payment: This work will be paid for at the contract unit price per Lump Sum for TRAFFIC CONTROL AND PROTECTION (SPECIAL), which price shall be payment in full for all required signs, supports, lights, barricades, erecting, maintaining and removal of said protection.

AGGREGATE FOR TEMPORARY ACCESS

A quantity of Aggregate for Temporary Access has been provided for the maintenance of the existing entrances throughout the job site for the duration of the contract. This work shall be done according to Article 402.10 of the Standard Specifications. The gradation of the aggregate shall be CA-6. This work shall be for the placement and removal of the Aggregate For Temporary Access.

This work will be paid for at the contract unit price per ton for AGGREAGTE FOR TEMPORARY ACCESS.

FILLING EXISTING CULVERTS

This work shall consist of filling the existing culverts as shown on the plans, and as directed by the Engineer.

The existing culverts shall be sealed at the ends with concrete or masonry and filled with a grout mixture in a manner meeting the approval of the Engineer. The grout mixture shall be pumped into the culvert from the ends with the seals sequenced to provide the flow and release of air as the structure is filled.

Equipment and methods used to perform this work shall meet the approval of the Engineer.

This work shall be paid for at the contract unit price per cubic yard for FILLING EXISTING CULVERTS which price shall include all labor, materials and equipment necessary to complete the work herein specified.

CLEANING AND PAINTING NEW METAL STRUCTURES

Effective Date: September 13, 1994

Revised Date: June 27, 2005

<u>Description.</u> The material and construction requirements that apply to cleaning and painting new structural steel shall be according to the applicable portion of Sections 506 of the Standard Specifications except as modified herein. The three coat paint system shall be the system as specified on the plans and as defined herein.

<u>Materials</u>. All materials to be used on an individual structure shall be produced by the same manufacturer. The Bureau of Materials and Physical Research has established a list of all products that have met preliminary requirements. Each batch of material must be tested and approved by that bureau before use.

The paint materials shall meet the requirements of the following articles of the Standard Specification:

| <u>Item</u> | <u>Article</u> |
|--------------------------------|----------------|
| (a) Inorganic Zinc-Rich Primer | 1008.22 |
| (b) Waterborne Acrylic | 1008.24 |
| (c) Aluminum Epoxy Mastic | 1008.25 |
| | |

- (d) Organic Zinc-Rich Primer (Note 1)
- (e) Epoxy Intermediate (Note 1)
- (f) Aliphatic Urethane (Note 1)

Note 1: These material requirements shall be according to the Special Provision for the Organic Zinc-Rich Paint System.

<u>Submittals.</u> At least 30 days prior to beginning field painting, the Contractor shall submit for the Engineer's review and acceptance, the following applicable plans, certifications and information for completing the field work. Field painting can not proceed until the submittals are accepted by the Engineer. Qualifications, certifications and QC plans for shop cleaning and painting shall be available for review by the QA Inspector.

a) Contractor/Personnel Qualifications. Except for miscellaneous steel items such as bearings, side retainers, expansion joint devices, and other items allowed by the Engineer, or unless stated otherwise in the contract, the shop painting Contractors shall be certified to perform the work as follows: the shop painting Contractor shall possess AISC Sophisticated Paint Endorsement or SSPC-QP3 certification. Evidence of current qualifications shall be provided.

Personnel managing the shop and field Quality Control program(s) for this work shall possess a minimum classification as a National Association of Corrosion Engineers (NACE) Coating Inspector Technician, or shall provide evidence of successful inspection of 3 projects of similar or greater complexity and scope that have been completed in the last 2 years. Copies of the certification and/or experience shall be provided.

The personnel performing the QC tests for this work shall be trained in coatings inspection and the use of the testing instruments. Documentation of training shall be provided.

- b) Quality Control (QC) Program. The shop and field QC Programs shall identify the following; the instrumentation that will be used, a schedule of required measurements and observations, procedures for correcting unacceptable work, and procedures for improving surface preparation and painting quality as a result of quality control findings. The field program shall incorporate the IDOT Quality Control Daily Report form, as supplied by the Engineer.
- c) Field Cleaning and Painting Inspection Access Plan. The inspection access plan for use by Contractor QC personnel for ongoing inspections and by the Engineer during Quality Assurance (QA) observations.
- d) Surface Preparation/Painting Plan. The surface preparation/painting plan shall include the methods of surface preparation and type of equipment to be utilized for solvent cleaning, abrasive blast cleaning, washing, and power tool cleaning. The plan shall include the manufacturer's names of the materials that will be used, including Product Data Sheets and Material Safety Data Sheets (MSDS).

A letter or written instructions from the coating manufacturer shall be included, indicating the required drying time for each coat at the minimum, normal, and maximum application temperatures before the coating can be exposed to temperatures or moisture conditions that are outside of the published application parameters.

<u>Field Quality Control (QC) Inspections.</u> The Contractor shall perform first line, in process QC inspections of each phase of the work. The Contractor shall implement the submitted and accepted QC Program to insure that the work accomplished complies with these specifications. The Contractor shall use the IDOT Quality Control Daily Report form supplied by the Engineer to record the results of quality control tests. The completed reports shall be turned into the Engineer before work resumes the following day.

The Contractor shall have available at the shop or on the field site, all of the necessary inspection and testing equipment. The equipment shall be available for the Engineer's use when requested.

<u>Field Quality Assurance (QA) Observations</u>. The Engineer will conduct QA observations of any or all phases of the work. The Engineer's observations in no way relieve the Contractor of the responsibility to provide all necessary daily QC inspections of his/her own and to comply with all requirements of this Specification.

The Engineer has the right to reject any work that was performed without adequate provision for QA observations.

The Engineer will issue a Non-Conformance Report when cleaning and painting work is found to be in violation of the specification requirements, and is not corrected to bring it into compliance before proceeding with the next phase of work.

<u>Inspection Access and Lighting.</u> The Contractor shall facilitate the Engineer's observations as required, including allowing ample time to view the work. The Contractor shall furnish, erect and move scaffolding or other mechanical equipment to permit close observation of all surfaces to be cleaned and painted. This equipment shall be provided during all phases of the work. Examples of acceptable access structures include:

- Mechanical lifting equipment, such as, scissor trucks, hydraulic booms, etc.
- Platforms suspended from the structure comprised of trusses or other stiff supporting members and including rails and kick boards.
- Simple catenary supports are permitted only if independent life lines for attaching a fall arrest system according to Occupational Safety and Health Administration (OSHA) regulations are provided.

When the surface to be inspected is more than 1.8 m (6 ft) above the ground or water surface, the Contractor shall provide the Engineer with a safety harness and a lifeline according to OSHA regulations. The lifeline and attachment shall not direct the fall into oncoming traffic. The Contractor shall provide a method of attaching the lifeline to the structure independent of the inspection facility or any support of the platform. When the inspection facility is more than 800 mm (2 1/2 ft) above the ground, the Contractor shall provide an approved means of access onto the platform.

The Contractor shall provide artificial lighting in areas where natural light is inadequate, as determined by the Engineer, to allow proper cleaning, inspection, and painting. Illumination for inspection shall be at least 325 LUX (30 foot candles). Illumination for cleaning and painting, including the working platforms, access, and entryways shall be at least 215 LUX (20 foot candles).

<u>Construction Requirements.</u> The Contractor shall be responsible for any damage caused to persons, vehicles, or property, except as indemnified by the Response Action Contractor Indemnification Act. Whenever the intended purposes of the protective devices are not being accomplished, as determined by the Engineer, work shall be immediately suspended until corrections are made. Painted surfaces damaged by any Contractor's operation shall be removed and repainted, as directed by the Engineer, at the Contractor's expense.

The Contractor shall comply with the provisions of the Illinois Environmental Protection Act. Paint drips, spills, and overspray are not permitted to escape into the air or onto any other surfaces or surrounding property not intended to be painted. Containment shall be used to control paint drips, spills, and overspray, and shall be dropped and all equipment secured when sustained wind speeds of 64 kph (40 mph) or greater occur, unless the containment design necessitates action at lower wind speeds. The contractor shall evaluate project-specific conditions to determine the specific type and extent of containment needed to control the paint emissions and shall submit a plan for containing or controlling paint debris (droplets, spills, overspray, etc.) to the Engineer for approval prior to starting the work. Approval shall not relieve the Contractor of their ultimate responsibility for controlling paint debris from escaping the work zone.

<u>Surface and Weather Conditions</u>. Surfaces to be painted after cleaning shall remain free of moisture and other contaminants. The Contractor shall control his/her operations to insure that dust, dirt, or moisture does not come in contact with surfaces cleaned or painted that day.

The surface temperature shall be at least 3°C (5°F) above the dew point during final surface preparation operations. The paint manufacturers' published literature shall be followed for specific temperature, dew point, and humidity restrictions during the application of each coat.

The Contractor shall monitor temperature, dew point, and humidity every 4 hours during surface preparation and coating application in the specific areas where the work is being performed. The frequency of monitoring shall increase if weather conditions are changing. The Engineer has the right to reject any work that was performed under unfavorable weather conditions. Rejected work shall be removed, recleaned, and repainted at the Contractor's expense.

<u>Seasonal Restrictions on Field Cleaning and Painting.</u> Field cleaning and painting work shall be accomplished between April 15 and October 31 unless authorized otherwise by the Engineer in writing.

Inorganic Zinc-rich/ Waterborne Acrylic Paint system. This system shall be for shop and field application of the coating system, shop application of the intermediate and top coats will not be allowed.

In the shop, all structural steel designated to be painted shall be given one coat of inorganic zinc rich primer. In the field, before the application of the intermediate coat, the prime coat and any newly installed fasteners shall be spot solvent cleaned per SSPC-SP 1 and all surfaces pressure washed to remove dirt, oil, lubricants, oxidation products, and foreign substances. Washing shall involve the use of potable water at a pressure between 7 MPa (1000 psi) and 34 MPa (5000 psi) and according to "Low Pressure Water Cleaning" of SSPC-SP12. Paint spray equipment shall not be used to perform the water cleaning. All damaged shop primed areas shall then be spot cleaned per SSPC-SP3 and spot primed with aluminum epoxy mastic. The structural steel shall then receive one full intermediate coat and one full topcoat of waterborne acrylic paint.

a) Paint drips, spills, and overspray must be controlled. If containment is used to control paint drips, spills, and overspray, the containment shall be dropped and all equipment secured when sustained wind speeds of 64 kph (40 mph) or greater occur. When the protective coverings need to be attached to the structure, they shall be attached by bolting, clamping, or similar means. Welding or drilling into the structure is prohibited unless approved by the Engineer in writing.

b) Coating Dry Film Thickness (dft), measured according to SSPC-PA2:

Zinc Primer: 75 microns (3 mils) min., 150 microns (6 mils) max. Epoxy Mastic: 125 microns (5 mils) min., 180 microns (7 mils) max. Intermediate Coat: 50 microns (2 mils) min., 100 microns (4 mils) max.

Topcoat: 50 microns (2 mils) min., 100 microns (4 mils) max.

The total dry film thickness, excluding the spot areas touched up with epoxy mastic, shall be between 180 and 355 microns (7 and 14 mils).

- c) The pressure washing requirement above may be waived if the QC and QA Inspectors verify the primed surfaces have not been contaminated.
- d) Damage to the paint system shall be spot cleaned using SSPC-SP3. The cleaned areas shall be spot painted with a penetrating sealer as recommended by the manufacturer, which shall overlap onto the existing topcoat. Then the aluminum epoxy mastic shall be spot applied not to go beyond the area painted with the sealer. The acrylic intermediate and topcoat shall be spot applied to the mastic with at least a 150 mm (6 inch) overlap onto the existing topcoat.

Organic Zinc-Rich/ Epoxy/ Urethane Paint System. This system shall be for full shop application of the coating system, all contact surfaces shall be masked off prior to application of the intermediate and top coats.

Additional Surface Preparation. In addition to the requirements of Section 3.2.9 of the AASHTO/AWS D1.5M/D1.5:2002 Bridge Welding Code (breaking thermal cut corners of stress carrying members), rolled and thermal cut corners to be painted with organic zinc primer shall be broken if they are sharper than a 1.5 mm (1/16 in.) radius. Corners shall be broken by a single pass of a grinder or other suitable device at a 45° angle to each adjoining surface prior to final blast cleaning, so the resulting corner approximates a 1.5 mm (1/16 in.) or larger radius after blasting. Surface anomalies (burrs, fins, deformations) shall also be treated to meet this criteria before priming.

In the shop, all structural steel designated to be painted shall be given one coat of organic zinc rich primer. Before the application of the intermediate coat, the prime coat and any newly installed fasteners shall be spot solvent cleaned per SSPC-SP 1 and all surfaces pressure washed to remove dirt, oil, lubricants, oxidation products, and foreign substances. Washing shall involve the use of potable water at a pressure between 7 MPa (1000 psi) and 34 MPa (5000 psi) and according to "Low Pressure Water Cleaning" of SSPC-SP12. Paint spray equipment shall not be used to perform the water cleaning. All damaged shop primed areas shall then be spot cleaned per SSPC-SP3, and the structural steel shall then receive one full intermediate coat of epoxy and one full topcoat of aliphatic urethane.

(a) Paint drips, spills, and overspray must be controlled. If containment is used to control paint drips, spills, and overspray, the containment shall be dropped and all equipment secured when sustained wind speeds of 64 kph (40 mph) or greater occur. When the protective coverings need to be attached to the structure, they shall be attached by bolting, clamping, or similar means. Welding or drilling into the structure is prohibited unless approved by the Engineer in writing.

- (b) Coating Dry Film Thickness (dft), measured according to SSPC-PA2: organic Zinc Primer: 75 microns (3 mils) min., 125 microns (5 mils) max.
 Aluminum Epoxy Mastic: 125 microns (5 mils) min., 180 microns (7 mils) max.
 Epoxy Intermediate Coat: 75 microns (3 mils) min., 150 microns (6 mils) max.
 Aliphatic Urethane Top Coat: 65 microns (2.5 mils) min., 100 microns (4 mils) max.
- (c) The total dry film thickness, excluding the spot areas touched up with epoxy mastic, shall be between 215 and 375 microns (8.5 and 15 mils).
- (d) When specified on the plans or as requested by the Contractor, and approved by the Engineer, the epoxy intermediate and aliphatic urethane top coats shall be applied in the shop. All faying surfaces of field connections shall be masked off after priming and shall not receive the intermediate or top coats in the shop. The intermediate and top coats for field connections shall be applied, in the field, after erection of the structural steel is completed. The pressure washing requirement above may be waived if the QC and QA Inspectors verify the primed surfaces have not been contaminated.
- (e) Erection and handling damage to the shop applied system shall be spot cleaned using SSPC-SP3. The surrounding coating at each repair location shall be feathered for a minimum distance of 40 mm (1 1/2 in.) to achieve a smooth transition between the prepared areas and the existing coating. The existing coating in the feathered area shall be roughened to insure proper adhesion of the repair coats. The areas cleaned to bare metal shall be spot painted with aluminum epoxy mastic. The intermediate and finish coat shall be spot applied to with at least a 150 mm (6 inch) overlap onto the existing finish coat.

Aluminum Epoxy Mastic/ Waterborne Acrylic Paint system. This system shall be for shop or field application of the entire coating system.

Before priming with aluminum epoxy mastic the steel the surfaces to be primed shall be prepared according to SSPC SP6 for Commercial Blast Cleaning. In the field, before the application of the intermediate coat, the prime coat and any newly installed fasteners shall be spot solvent cleaned per SSPC-SP 1 and all surfaces pressure washed to remove dirt, oil, lubricants, oxidation products, and foreign substances. Washing shall involve the use of potable water at a pressure between 7 MPa (1000 psi) and 34 MPa (5000 psi) and according to "Low Pressure Water Cleaning" of SSPC-SP12. Paint spray equipment shall not be used to perform the water cleaning. All damaged shop primed areas shall then be spot cleaned per SSPC-SP3 and spot primed with aluminum epoxy mastic. The structural steel shall then receive one full intermediate coat of aluminum epoxy mastic and one full topcoat of waterborne acrylic paint.

d) Paint drips, spills, and overspray must be controlled. If containment is used to control paint drips, spills, and overspray, the containment shall be dropped and all equipment secured when sustained wind speeds of 64 kph (40 mph) or greater occur. When the protective coverings need to be attached to the structure, they shall be attached by bolting, clamping, or similar means. Welding or drilling into the structure is prohibited unless approved by the Engineer in writing.

e) Coating Dry Film Thickness (dft), measured according to SSPC-PA2: Epoxy Mastic Primer: 125 microns (5 mils) min., 180 microns (7 mils) max. Epoxy Mastic Intermediate Coat: 125 microns (5 mils) min., 180 microns (7 mils) max. Acrylic Topcoat: 50 microns (2 mils) min., 100 microns (4 mils) max.

The total dry film thickness, excluding the spot areas touched up with epoxy mastic, shall be between 300 and 460 microns (12 and 18 mils).

- f) The pressure washing requirement above may be waived if the QC and QA Inspectors verify the primed surfaces have not been contaminated.
- d) Damage to the paint system shall be spot cleaned using SSPC-SP3. The cleaned areas shall be spot painted with a penetrating sealer as recommended by the manufacturer, which shall overlap onto the existing topcoat. Then the aluminum epoxy mastic shall be spot applied not to go beyond the area painted with the sealer. The acrylic topcoat shall be spot applied to the mastic with at least a 150 mm (6 inch) overlap onto the existing topcoat.

The paint manufacturer's product data sheets shall be available for QA review in the shop and submitted to the Engineer prior to start of field work and the requirements as outlined in the data sheets shall be followed.

Special Instructions.

Painting Date/System Code. At the completion of the work, the Contractor shall stencil in contrasting color paint the date of painting the bridge, the painting Contractors name, and the paint type code from the Structure Information and Procedure Manual for the system used. The letters shall be capitals, not less than 50 mm (2 in.) and not more than 75 mm (3 in.) in height.

The stencil shall contain the following wording "PAINTED BY (insert the name of the painting Contractor)" and shall show the month and year in which the painting was completed, followed by "CODE S" for the Inorganic Zinc/ Acrylic System, "CODE X" for the Organic Zinc/ Epoxy/ Urethane System, "CODE AB" for the Organic Zinc/ Epoxy/ Urethane System (shop applied), and "CODE U" for the Aluminum Epoxy Mastic/ Acrylic System all stenciled on successive lines. This information shall be stenciled on the cover plate of a truss end post near the top of the railing, or on the outside face of an outside stringer near both ends of the bridge facing traffic, or at some equally visible surface designated by the Engineer.

<u>Method of Measurement.</u> Shop cleaning and painting new structures will not be measured for payment. Field cleaning and painting will not be measured for payment except when performed under a contract that contains a separate pay item for this work.

Basis of Payment. This work will be paid for according to Article 506.07.

TEMPORARY SHEET PILING

Effective: September 2, 1994 Revised: December 13, 2002

<u>Description.</u> This work shall consist of furnishing, driving, adjusting for stage construction when required and subsequent removal of the sheet piling according to the dimensions and details shown on the plans and according to the applicable portions of Section 512 of the Standard Specifications.

This work shall also include furnishing, installing and subsequent removal of all miscellaneous steel shapes, plates and connecting hardware when required to attach the sheeting to an existing substructure unit and/or to facilitate stage construction.

General. The Contractor may propose other means of supporting the sides of the excavation provided they are done so at no extra cost to the department. If the Contractor elects to vary from the design requirements shown on the plans, the revised design calculations and details shall be submitted to the Engineer for approval. The calculations shall be prepared and sealed by an Illinois Licensed Structural Engineer. This approval will not relieve the Contractor of responsibility for the safety of the excavation. Approval shall be contingent upon acceptance by all involved utilities and/or railroads.

<u>Material.</u> The sheet piling shall be made of steel and may be new or used material, at the option of the Contractor. The sheet piling shall have a minimum section modulus as shown on the plans or in the approved Contractor's alternate design. The sheeting shall have a minimum yield strength of 265 MPa (38.5 ksi) unless otherwise specified. The sheeting, used by the Contractor, shall be identifiable and in good condition free of bends and other structural defects. The Contractor shall furnish a copy of the published sheet pile section properties to the Engineer for verification purposes. The Engineer's approval will be required prior to driving any sheeting. All driven sheeting not approved by the Engineer shall be removed at the Contractor's expense.

Construction. The Contractor shall verify locations of all underground utilities before driving any sheet piling. Any disturbance or damage to existing structures, utilities or other property, caused by the Contractor's operation, shall be repaired by the Contractor in a manner satisfactory to the Engineer at no additional cost to the Department. The Contractor shall be responsible for determining the appropriate equipment necessary to drive the sheeting to the tip elevation(s) specified on the plans or according to the Contractor's approved design. The sheet piling shall be driven, as a minimum, to the tip elevation(s) specified, prior to commencing any related excavation. If unable to reach the minimum tip elevation, the adequacy of the sheet piling design will require re-evaluation by the Department prior to allowing excavation adjacent to the sheet piling in question. The Contractor shall not excavate below the maximum excavation line shown on the plans without the prior permission of the Engineer. The sheet piling shall remain in place until the Engineer determines it is no longer required.

The sheet piling shall be removed and disposed of by the Contractor when directed by the Engineer. When allowed, the Contractor may elect to cut off a portion of the sheet piling leaving the remainder in place. The remaining sheet piling shall be a minimum of 300 mm (12 in.) below the finished grade or as directed by the Engineer. Removed sheet piling shall become the property of the Contractor.

When an obstruction is encountered, the Contractor shall notify the Engineer and upon concurrence of the Engineer, the Contractor shall begin working to break up, push aside, or remove the obstruction. An obstruction shall be defined as any object (such as but not limited to, boulders, logs, old foundations etc.) where it's presence was not obvious or specifically noted on the plans prior to bidding, that cannot be driven through or around with normal driving procedures, but requires additional excavation or other procedures to remove or miss the obstruction.

<u>Method of Measurement</u>. The temporary sheet piling will be measured for payment in place in square meters (square feet). Any temporary sheet piling cut off, left in place, or driven to dimensions other than those shown on the contract plans without the written permission of the Engineer, shall not be measured for payment but shall be done at the contractor's expense.

If the Contractor is unable to drive the sheeting to the specified tip elevation(s) and can demonstrate that any further effort to drive it would only result in damaging the sheeting, then the Contractor shall be paid based on the plan quantity of temporary sheeting involved. However, no additional payment will be made for any walers, bracing, or other supplement to the temporary sheet piling, which may be required as a result of the re-evaluation in order to insure the original design intent was met.

<u>Basis of Payment</u>. This work will be paid for at the contract unit price per square meter (square foot) for TEMPORARY SHEET PILING.

Payment for any excavation performed in conjunction with this work will not be included in this item but shall be paid for as specified elsewhere in this contract.

Obstruction mitigation shall be paid for according to Article 109.04 of the Standard Specifications.

FABRIC REINFORCED ELASTOMERIC MAT

Effective: July 14,2000

Revised: September 12, 2003

<u>Description</u>. This work shall consist of furnishing and installing the fabric reinforced elastomeric mat as shown on the plans and as directed by the Engineer.

<u>Materials</u>. The elastomeric material requirements for the reinforced mat shall be according to the following:

The Elastomer Compound for the mat shall be according to AASHTO M 251 for Polychloroprene "50 duro", except the tensile strength shall be 10.3 MPa (1500 psi) minimum or it shall be (EPDM) ethylene propylene diene monomer according to Article 1052.02 of the Standard Specifications.

The composite of the fabric and elastomer shall have a minimum tensile strength of 122.6 x 122.6 N/mm (700 x 700 lb/in) according to ASTM D 378.

The minimum elongation at ultimate tensile strength shall be 30 percent according to ASTM D 412.

The minimum thickness of the reinforced mat shall be 3 mm (1/8 in.).

Threaded studs, washers and nuts shall be according to ASHTO M 164. Flattening plates shall be according to AASHTO M 270M, Grade 250 (M 270, Grade 36).

<u>Method of Measurement.</u> The fabric reinforced elastomeric mat and all hardware necessary to install the mat will not be measured for payment but shall be included in the concrete pay item involved.

POROUS GRANULAR EMBANKMENT (SPECIAL)

Effective: September 28, 2005

<u>Description.</u> This work shall consist of furnishing, and placing porous granular embankment (special) material as detailed on the plans, according to Section 207 except as modified herein.

Materials. The gradation of the porous granular material may be any of the following CA 8 thru CA 18, FA 1 thru FA 4, FA 7 thru FA 9, and FA 20 according to Articles 1003 and 1004.

<u>Basis of Payment.</u> This work will be paid for at the contract unit price per Cubic Yard (Cubic Meter) for POROUS GRANULAR EMBANKMENT (SPECIAL).

BITUMINOUS CONCRETE SURFACE COURSE (BDE)

Effective: April 1, 2001 Revised: April 1, 2003

Replace the fourth paragraph of Article 406.23(b) of the Standard Specifications with the following:

"Mixture for cracks, joints, flangeways, leveling binder (machine method), leveling binder (hand method) and binder course in excess of 103 percent of the quantity specified by the Engineer will not be measured for payment.

Surface course mixture in excess of 103 percent of adjusted plan quantity will not be measured for payment. The adjusted plan quantity for surface course mixtures will be calculated as follows:

Adjusted Plan Quantity = C x quantity shown on the plans or as specified by the Engineer.

$$\text{where C = } \qquad \text{metric: } C = \frac{G_{\text{mb}} \times 24.99}{U} \qquad \qquad \text{English: } C = \frac{G_{\text{mb}} \times 46.8}{U}$$

and where:

 G_{mb} = average bulk specific gravity from approved mix design.

U = Unit weight of surface course shown on the plans in kg/sq m/25 mm (lb/sq yd/in.), used to estimate plan quantity.

24.99 = metric constant.

46.8 = English constant.

If project circumstances warrant a new surface course mix design, the above equations shall be used to calculate the adjusted plan quantity for each mix design using its respective average bulk specific gravity."

BITUMINOUS EQUIPMENT, SPREADING AND FINISHING MACHINE (BDE)

Effective: January 1, 2005

Revise the fourth paragraph of Article 1102.03 of the Standard Specifications to read:

"The paver shall be equipped with a receiving hopper having sufficient capacity for a uniform spreading operation. The hopper shall be equipped with a distribution system to uniformly place a non-segregated mixture in front of the screed. The distribution system shall have chain curtains, deflector plates, and/or other devices designed and built by the paver manufacturer to prevent segregation during distribution of the mixture from the hopper to the paver screed. The Contractor shall submit a written certification that the devices recommended by; the paver manufacturer to prevent segregation have been installed and are operational. Prior to paving, the Contractor, in the presence of the Engineer, shall visually inspect paver parts specifically identified by the manufacturer for excessive wear and the need for replacement. The Contractor shall supply a completed check list to the Engineer noting the condition of the parts. Worn parts shall be replaced. The Engineer may require an additional inspection prior to the placement of a surface course or at other times throughout the work."

BRIDGE DECK CONSTRUCTION (BDE)

Effective: April 1, 2002 Revised: April 1, 2004

Add the following to Article 503.03 of the Standard Specifications:

"(h).Fogging Equipment......1103.17(k)"

Add the following after the first sentence of the second paragraph to Article 503.07 of the Standard Specifications:

"When placing Class BD concrete, the discharge end of the pump shall have attached an "S" shaped flexible or rigid conduit, a 90 degree elbow with a minimum of 3 m (10 ft) of flexible conduit placed parallel to the deck, or a similar configuration approved by the Engineer."

Add the following after the second sentence of the ninth paragraph of Article 503.07 of the Standard Specifications:

"When consolidating concrete in bridge decks, the vibrator shall be vertically inserted into the concrete for 3 - 5 seconds, or for a period of time determined by the Engineer."

Add the following after the first paragraph of Article 503.17 of the Standard Specifications:

"For the bridge deck pour, fogging equipment shall be in operation unless the evaporation rate is less than 0.5 kg/sq m/hour (0.1 lb/sq ft/hour) and the Engineer gives permission to turn off the equipment. The evaporation rate shall be determined according to the figure in the Portland Cement Association's publication, "Design and Control of Concrete Mixtures" (refer to the section on plastic shrinkage cracking). The Contractor shall provide temperature, relative humidity, and wind speed measuring equipment.

The fogging equipment shall be adjusted to adequately cover the entire width of the pour.

If there is a delay of more than ten minutes during bridge deck placement, wet burlap shall be used to protect the concrete until operations resume.

Concrete placement operations shall be coordinated to limit the distance between the point of concrete placement and concrete covered with cotton mats for curing. The distance shall not exceed 10.5 m (35 ft). For bridge deck widths greater than 15 m (50 ft), the distance shall not exceed 7.5 m (25 ft)."

Add the following to the end of the first paragraph of Article 503.17(b) of the Standard Specifications to read:

"The concrete in these areas shall be struck off during the deck pour and excess material from the finishing machine shall not be incorporated."

In the Coarse Aggregate Gradation table of Article 1004.01(c) of the Standard Specifications revise the percent passing the 12.5 mm (1/2 in.) sieve for gradation CA 7 to " $45\pm15^{4/9/"}$ ".

In the Coarse Aggregate Gradation table of Article 1004.01(c) of the Standard Specifications revise the percent passing the 12.5 mm (1/2 in.) sieve for gradation CA 11 to "45±15^{6/9/}".

Add the following to the Coarse Aggregate Gradation table of the Standard Specifications:

"9/ When Class BD concrete is to be pumped, the coarse aggregate gradation shall have a minimum of 45 percent passing the 12.5 mm (1/2 in.) sieve. The Contractor may combine two or more coarse aggregate sizes, consisting of CA-7, CA-11, CA-13, CA-14, and CA-16, provided a CA-7 or CA-11 is included in the blend."

Revise Article 1020.05(d) of the Standard Specifications to read:

"(d) Class BD Concrete. The maximum mortar factor shall be 0.86."

Add the following to Article 1103.17 of the Standard Specifications:

"(k) Fogging Equipment. Fogging equipment shall consist of a mechanically operated, pressurized system using a triple headed nozzle or an equivalent nozzle. The fogging nozzle shall be capable of producing a fine fog mist that will increase the relative humidity of the air just above the fresh concrete surface without accumulating any water on the concrete. The fogging equipment shall be mounted behind the roller and pan of finishing machine or on a separate foot bridge. Controls shall be designed to vary the volume of water flow, be easily accessible and immediately shut off the water when in the off position. Hand held fogging equipment will not be allowed."

COARSE AGGREGATE FOR TRENCH BACKFILL, BACKFILL AND BEDDING (BDE)

Effective: April 1, 2001 Revised: November 1, 2003

Revise Article 208.02 of the Standard Specifications to read:

"208.02 Materials. Materials shall be according to the following Articles of Section 1000 – Materials:

- (b) Coarse Aggregate (Note 2).......1004.06
 - Note 1. The fine aggregate shall be moist to the satisfaction of the Engineer.
 - Note 2. The coarse aggregate shall be wet to the satisfaction of the Engineer."

Revise the first sentence of the second paragraph of subparagraph (b) in Article 208.03 of the Standard Specifications to read:

"Any material meeting the requirements of Articles 1003.04 or 1004.06 which has been excavated from the trenches shall be used for backfilling the trenches."

Add the following to the end of Article 542.02 of the Standard Specifications:

- - Note 1. The fine aggregate shall be moist to the satisfaction of the Engineer.
 - Note 2. The coarse aggregate shall be wet to the satisfaction of the Engineer."

Revise the first and second sentences of the second paragraph of subparagraph (a) of Article 542.04 of the Standard Specifications to read:

"The unstable and unsuitable material shall be removed to a depth determined by the Engineer and for a width of one diameter (or equivalent diameter) of the pipe on each side of the pipe culvert, and replaced with aggregate. Rock shall be removed to an elevation 300 mm (1 ft) lower than the bottom of the pipe or to a depth equal to 40 mm/m (1/2 in./ft) of ultimate fill height over the top of the pipe culvert, whichever is the greater depth, and for a width as specified in (b) below, and replaced with aggregate."

Revise the second paragraph of subparagraph (c) of Article 542.04 of the Standard Specifications to read:

"Well compacted aggregate, at least 100 mm (4 in.) in depth below the pipe culvert, shall be placed the entire width of the trench and for the length of the pipe culvert, except well compacted impervious material shall be used for the outer 1 m (3 ft) at each end of the pipe. When the trench has been widened by the removal and replacement of unstable or unsuitable material, the foundation material shall be placed for a width not less than the above specified widths on each side of the pipe. The aggregate and impervious material shall be approved by the Engineer and shall be compacted to the Engineer's satisfaction by mechanical means."

Revise subparagraph (e) of Article 542.04 of the Standard Specifications to read:

"(e) Backfilling. As soon as the condition of the pipe culvert will permit, the entire width of the trench shall be backfilled with aggregate to a height of at least the elevation of the center of the pipe. The aggregate shall be placed longitudinally along the pipe culvert, except at the outer 1 m (3 ft) at each end of the culvert which shall be backfilled with impervious material. The elevation of the backfill material on each side of the pipe shall be the same. The space under the pipe shall be completely filled. The aggregate and impervious material shall be placed in 200 mm (8 in.) layers, loose measurement. When using PVC, PE, or corrugated metal pipe, the aggregate shall be continued to a height of at least 300 mm (1 ft) above the top of the pipe and compacted to a minimum of 85 percent of standard lab density by mechanical means. When reinforced concrete pipes are used and the trench is within 600 mm (2 ft) of the pavement structure, the backfill shall be compacted to a minimum of 85 percent of standard lab density by mechanical means.

When using PVC, PE, or corrugated metal pipe a minimum of 300 mm (1 ft) of cover from the top of the pipe to the top of the subgrade will be required.

The installed pipe and its embedment shall not be disturbed when using movable trench boxes and shields, sheet pile, or other trench protection.

The remainder of the trench shall be backfilled with select material, from excavation or borrow, free from large or frozen lumps, clods or rock, meeting the approval of the Engineer. The material shall be placed in layers not exceeding 200 mm (8 in.) in depth, loose measurement and compacted to 95 percent of the standard laboratory density. Compaction shall be obtained by use of mechanical tampers or with approved vibratory compactors. Before compacting, each layer shall be wetted or dried to bring the moisture content within the limits of 80 to 110 percent of optimum moisture content determined according to AASHTO T 99 (Method C). All backfill material shall be deposited in the trench or excavation in such a manner as not to damage the culvert. The filling of the trench shall be carried on simultaneously on both sides of the pipe. The Contractor may, at his/her expense, backfill the entire trench with aggregate in lieu of select material. The aggregate shall be compacted to the satisfaction of the Engineer by mechanical means.

The backfill material for all trenches and excavations made in the subgrade of the proposed improvement, and for all trenches outside of the subgrade where the inner edge of the trench is within 600 mm (2 ft) of the edge of the proposed pavement, curb, gutter, curb and gutter, stabilized shoulder, or sidewalk shall be according to Section 208. The trench backfill material shall be compacted to a minimum of 85 percent of standard lab density by mechanical means.

The Contractor may, at his/her expense, backfill the entire trench with controlled low strength material meeting the approval of the Engineer.

When the trench has been widened for the removal and replacement of unstable or unsuitable material, the backfilling with aggregate and impervious material, will be required for a width of at least the specified widths on each side of the pipe. The remaining width of each layer may be backfilled with select material. Each 200 mm (8 in.) layer for the entire trench width shall be completed before beginning the placement of the next layer."

Revise subparagraph (b) of Article 542.05 of the Standard Specifications to read:

"(b) Embankment. Embankment extending to an elevation of 300 mm (1 ft) over the top of the pipe shall be constructed according to Article 542.04(f), except the material up to the elevation of the center of the pipe and extending to a width of at least 450 mm (18 in.) on each side of the pipe, exclusive of the outer 1 m (3 ft) at each end of the pipe, shall consist of aggregate. At the outer 1 m (3 ft) at each end of the culvert, impervious material shall be used."

Add the following paragraph after the first paragraph of Article 542.10 of the Standard Specifications:

"Trench backfill will be measured for payment according to Article 208.03."

Add the following paragraph after the third paragraph of Article 542.11 of the Standard Specifications:

"Trench backfill will be paid for according to Article 208.04."

Add the following to of Article 550.02 of the Standard Specifications:

- - Note 2. The fine aggregate shall be moist to the satisfaction of the Engineer.
 - Note 3. The coarse aggregate shall be wet to the satisfaction of the Engineer."

Revise the first two sentences of the third paragraph of Article 550.04 of the Standard Specifications to read:

"Well compacted, aggregate bedding material at least 100 mm (4 in.) in depth below the pipe, shall be placed for the entire width of the trench and length of the pipe. The aggregate shall be compacted to the satisfaction of the Engineer by mechanical means."

Revise Article 550.07 of the Standard Specifications to read:

"550.07 Backfilling. As soon as the condition of the pipe will permit, the entire width of the trench shall be backfilled with aggregate to a height of at least the elevation of the center of the pipe. The aggregate shall be placed longitudinally along the pipe. The elevation of the backfill material on each side of the pipe shall be the same. The space under the pipe shall be completely filled. The aggregate backfill material shall be placed in 200 mm (8 in.) layers, loose measurement and compacted to the satisfaction of the Engineer by mechanical means. When using PVC pipe, the aggregate shall be continued to a height of at least 300 mm (12 in.) above the top of the pipe.

The installed pipe and its embedment shall not be disturbed when using movable trench boxes and shields, sheet pile, or other trench protection.

The remainder of the trench and excavation shall be backfilled to the natural line or finished surface as rapidly as the condition of the sewer will permit. The backfill material shall consist of suitable excavated material from the trench or of trench backfill as herein specified. All backfill material shall be deposited in the trench or excavation in such a manner as not to damage the sewer and shall be compacted to the satisfaction of the Engineer by mechanical means. The filling of the trench shall be carried on simultaneously on both sides of the pipe.

The backfill material for trenches and excavation made in the subgrade of the proposed improvement, and for all trenches outside of the subgrade where the inner edge of the trench is within 600 mm (2 ft) of the edge of the proposed pavement, curb, gutter, curb and gutter, stabilized shoulder or sidewalk shall be according to Section 208. The backfill material shall be compacted to 85 percent of standard lab density by mechanical means.

All backfill material up to a height of 300 mm (1 ft) above the pipe shall be deposited in uniform layers not exceeding 200 mm (8 in.) thick, loose measurement. The material in each layer shall be compacted to the satisfaction of the Engineer by mechanical means. The backfilling above this height shall be done according to Method 1, 2 or 3 as described below, with the following exceptions.

When trench backfill or excavated material meeting the requirements of Section 208 is required above the first 300 mm (1 ft) of the pipe, the layers shall not exceed 200 mm (8 in.). Gradations CA6 or CA10 shall not be used with Method 2 or Method 3.

Method 1. The material shall be deposited in uniform layers not exceeding 300 mm (1 ft) thick, loose measurement, and each layer shall be compacted to the satisfaction of the Engineer by mechanical means.

Method 2. The material shall be deposited in uniform layers not exceeding 300 mm (1 ft) thick, loose measurement, and each layer shall be either inundated or deposited in water.

Method 3. The trench shall be backfilled with loose material, and settlement secured by introducing water through holes jetted into the backfill to a point approximately 600 mm (2 ft) above the top of the pipe. The holes shall be spaced as directed by the Engineer but shall be no farther than 2 m (6 ft) apart.

The water shall be injected at a pressure just sufficient to sink the holes at a moderate rate of speed. The pressure shall be such that the water will not cut cavities in the backfill material nor overflow the surface. If water does overflow the surface, it shall be drained into the jetted holes by means of shallow trenches.

Water shall be injected as long as it will be absorbed by the backfill material and until samples taken from test holes in the trench show a satisfactory moisture content. The Contractor shall bore the test holes not more than 15 m (50 ft) apart and at such other locations in the trench designated by the Engineer. As soon as the watersoaking has been completed, all holes shall be filled with soil and compacted by ramming with a tool approved by the Engineer.

Backfill material which has been watersoaked shall be allowed to settle and dry for at least 10 days before any surface course or pavement is constructed on it. The length of time may be altered, if deemed desirable, by the Engineer. Where the inner edge of the trench is within 600 mm (2 ft) of the edge of the proposed pavement, curb, gutter, curb and gutter, stabilized shoulder or sidewalk, the provisions of this paragraph shall also apply.

At the end of the settling and drying period, the crusted top of the backfill material shall be scarified and, if necessary, sufficient backfill material added, as specified in Method 1, to complete the backfilling operations.

The method used for backfilling and compacting the backfill material shall be the choice of the Contractor. If the method used does not produce results satisfactory to the Engineer, the Contractor will be required to alter or change the method being used so the resultant backfill will be satisfactory to the Engineer. Should the Contractor be required to alter or change the method being used, no additional compensation will be allowed for altering or changing the method.

The Contractor may, at his/her expense, backfill the entire trench with controlled low strength material meeting the approval of the Engineer.

When sheeting and bracing have been used, sufficient bracing shall be left across the trench as the backfilling progresses to hold the sides firmly in place without caving or settlement. This bracing shall be removed as soon as practicable. Any depressions which may develop within the area involved in the construction operation due to settlement of the backfilling material shall be filled in a manner approved by the Engineer.

When the Contractor constructs the trench with sloped or benched sides according to Article 550.04, backfilling for the full width of the excavation shall be as specified, except no additional compensation will be allowed for trench backfill material required outside the vertical limits of the specified trench width.

Whenever excavation is made for installing sewer pipe across earth shoulders or private property, the topsoil disturbed by excavation operations shall be replaced as nearly as possible in its original position, and the whole area involved in the construction operations shall be left in a neat and presentable condition.

When using any PVC pipe, the pipe shall be backfilled with aggregate to 300 mm (1 ft) over the top of the pipe and compacted to a minimum of 85 percent of standard lab density by mechanical means.

When reinforced concrete pipes are used and the trench is within 600 mm (2 ft) of the pavement structure, the backfill shall be compacted to a minimum of 85 percent of standard lab density by mechanical means.

Deflection Testing for Storm Sewers. All PVC storm sewers will be tested for deflection not less than 30 days after the pipe is installed and the backfill compacted.

For PVC storm sewers with diameters 600 mm (24 in.) or smaller, a mandrel drag shall be used for deflection testing. For PVC storm sewers with diameters over 600 mm (24 in.), deflection measurements other than by a mandrel drag shall be used.

Where the mandrel is used, the mandrel shall be furnished by the Contractor and pulled by hand through the pipeline with a suitable rope or cable connected to each end. Winching or other means of forcing the deflection gauge through the pipeline will not be allowed.

The mandrel shall be of a shape similar to that of a true circle enabling the gauge to pass through a satisfactory pipeline with little or no resistance. The mandrel shall be of a design to prevent it from tipping from side to side and to prevent debris build-up from occurring between the channels of the adjacent fins or legs during operation. Each end of the core of the mandrel shall have fasteners to which the pulling cables can be attached. The mandrel shall have 9, various sized fins or legs of appropriate dimension for various diameter pipes. Each fin or leg shall have a permanent marking that states its designated pipe size and percent of deflection allowable.

The outside diameter of the mandrel shall be 95 percent of the base inside diameter, where the base inside diameter is:

For all PVC pipe (as defined using ASTM D 3034 methodology):

If the pipe is found to have a deflection greater than specified, that pipe section shall be removed, replaced, and retested."

Revise subparagraph (c) of Article 1003.04 of the Standard Specifications to read:

"(c) Gradation. The fine aggregate gradation shall be as follows:

Backfill, bedding and trench backfill for pipe culverts and storm sewers FA 1, FA 2, FA 6, or FA 21 Porous granular embankment and backfill, french drains, and sand backfill for underdrains FA 1, FA 2, or FA20 (Note 1)

Note 1: For FA 1, FA 2, and FA 20 the percent passing the 75 $\,$ m (No. 200) sieve shall be 2 \pm 2."

Revise the title of Article 1004.06 of the Standard Specifications to read:

"Coarse Aggregate for Blotter, Embankment, Backfill, Trench Backfill, French Drains, and Bedding."

Add the following to the end of subparagraph (c) of Article 1004.06 of the Standard Specifications:

"Backfill, bedding, and trench backfill for pipe culverts and storm sewers CA 6, CA 10, and CA 18"

CONCRETE ADMIXTURES (BDE)

Effective: January 1, 2003 Revised: July 1, 2004

Revise Article 1020.05(b) of the Standard Specifications to read:

"(b) Admixtures. Except as specified, the use of admixtures to increase the workability or to accelerate the hardening of the concrete will be permitted only when approved in writing by the Engineer. The Department will maintain an Approved List of Concrete Admixtures. When the Department permits the use of a calcium chloride accelerator, it shall be according to Article 442.02, Note 5.

When the atmosphere or concrete temperature is 18 °C (65 °F) or higher, a retarding admixture meeting the requirements of Article 1021.03 shall be used in the Class BD Concrete and portland cement concrete bridge deck overlays. The amount of retarding admixture to be used will be determined by the Engineer. The proportions of the ingredients of the concrete shall be the same as without the retarding admixture except that the amount of mixing water shall be reduced, as may be necessary, in order to maintain the consistency of the concrete as required. In addition, a high range water-reducing admixture shall be used in Class BD Concrete. The amount of high range water-reducing admixture will be determined by the Engineer. At the option of the Contractor, a water-reducing admixture may be used. Type I cement shall be used.

For Class PC and PS Concrete, a retarding admixture may be added to the concrete mixture when the concrete temperature is 18 °C (65 °F) or higher. Other admixtures may be used when approved by the Engineer, or if specified by the contract. If an accelerating admixture is permitted by the Engineer, it shall be the non-chloride type.

At the Contractor's option, admixtures in addition to an air-entraining admixture may be used for Class PP-1 concrete. The accelerator shall be the non-chloride type. If a water-reducing or retarding admixture is used, the cement factor may be reduced a maximum 18 kg/cu m (0.30 hundredweight/cu yd). If a high range water-reducing admixture is used, the cement factor may be reduced a maximum 36 kg/cu m (0.60 hundredweight/cu yd). Cement factor reductions shall not be cumulative when using multiple admixtures. An accelerator shall always be added prior to a high range water-reducing admixture, if both are used.

If Class C fly ash or ground granulated blast-furnace slag is used in Class PP-1 concrete, a water-reducing or high range water-reducing admixture shall be used. However, the cement factor shall not be reduced if a water-reducing, retarding, or high range water-reducing admixture is used. In addition, an accelerator shall not be used.

For Class PP-2 or PP-3 concrete, a non-chloride accelerator followed by a high range water-reducing admixture shall be used, in addition to the air-entraining admixture. For Class PP-3 concrete, the non-chloride accelerator shall be calcium nitrite.

For Class PP-2 or PP-3 concrete, the Contractor has the option to use a water-reducing admixture. A retarding admixture shall not be used unless approved by the Engineer. A water-reducing, retarding, or high range water-reducing admixture shall not be used to reduce the cement factor.

When the air temperature is less than 13 °C (55 °F) for Class PP-1 or PP-2 concrete, the non-chloride accelerator shall be calcium nitrite.

For Class PP-4 concrete, a high range water-reducing admixture shall be used in addition to the air-entraining admixture. The Contractor has the option to use a water-reducing admixture. An accelerator shall not be used. For stationary or truck mixed concrete, a retarding admixture shall be used to allow for haul time. The Contractor has the option to use a mobile portland cement concrete plant according to Article 1103.04, but a retarding admixture shall not be used unless approved by the Engineer. A water-reducing, retarding, or high range water-reducing admixture shall not be used to reduce the cement factor.

If the Department specifies a calcium chloride accelerator for Class PP-1 concrete, the maximum chloride dosage shall be 1.0 L (1.0 quart) of solution per 45 kg (100 lb) of cement. The dosage may be increased to a maximum 2.0 L (2.0 quarts) per 45 kg (100 lb) of cement if approved by the Engineer. If the Department specifies a calcium chloride accelerator for Class PP-2 concrete, the maximum chloride dosage shall be 1.3 L (1.3 quarts) of solution per 45 kg (100 lb) of cement. The dosage may be increased to a maximum 2.6 L (2.6 quarts) per 45 kg (100 lb) of cement if approved by the Engineer.

For Class PV, MS, SI, RR, SC and SH concrete, at the option of the Contractor, or when specified by the Engineer, a water-reducing admixture or a retarding admixture may be used. The amount of water-reducing admixture or retarding admixture permitted will be determined by the Engineer. The air-entraining admixture and other admixtures shall be added to the concrete separately, and shall be permitted to intermingle only after they have separately entered the concrete batch. The sequence, method and equipment for adding the admixtures shall be approved by the Engineer. The water-reducing admixture shall not delay the initial set of the concrete by more than one hour. Type I cement shall be used.

When a water-reducing admixture is added, a cement factor reduction of up to 18 kg/cu m (0.30 hundredweight/cu yd), from the concrete designed for a specific slump without the admixture, will be permitted for Class PV, MS, SI, RR, SC and SH concrete. When an approved high range water-reducing admixture is used, a cement factor reduction of up to 36 kg/cu m (0.60 hundredweight/cu yd), from a specific water cement/ratio without the admixture, will be permitted based on a 14 percent minimum water reduction. This is applicable to Class PV, MS, SI, RR, SC and SH concrete. A cement factor below 320 kg/cu m (5.35 hundredweight/cu yd) will not be permitted for Class PV, MS, SI, RR, SC and SH concrete. A cement factor reduction will not be allowed for concrete placed underwater. Cement factor reductions shall not be cumulative when using multiple admixtures.

For use of admixtures to control concrete temperature, refer to Articles 1020.14(a) and 1020.14(b).

The maximum slumps given in Table 1 may be increased to 175 mm (7 in.) when a high range water-reducing admixture is used for all classes of concrete except Class PV and PP."

Revise Section 1021 of the Standard Specifications to read:

"SECTION 1021. CONCRETE ADMIXTURES"

1021.01 General. Admixtures shall be furnished in liquid form ready for use. The admixtures may be delivered in the manufacturer's original containers, bulk tank trucks or such containers or tanks as are acceptable to the Engineer. Delivery shall be accompanied by a ticket which clearly identifies the manufacturer and trade name of the material. Containers shall be readily identifiable to the satisfaction of the Engineer as to manufacturer and trade name of the material they contain.

Prior to inclusion of a product on the Department's Approved List of Concrete Admixtures, the manufacturer shall submit a report prepared by an independent laboratory accredited by the AASHTO Accreditation Program. The report shall show the results of physical tests conducted no more than five years prior to the time of submittal, according to applicable specifications.

Tests shall be conducted using materials and methods specified on a "test" concrete and a "reference" concrete, together with a certification that no changes have been made in the formulation of the material since the performance of the tests. Per the manufacturer's option, the cement content for all required tests shall either be according to applicable specifications or 335 kg/cu m (5.65 cwt/cu yd). Compressive strength test results for six months and one year will not be required.

In addition to the report, the manufacturer shall submit AASHTO T 197 water content and set time test results on the standard cement used by the Department. The test and reference concrete mixture shall contain a cement content of 335 kg/cu m (5.65 cwt/cu yd). The manufacturer may select their lab or an independent lab to perform this testing. The laboratory is not required to be accredited by the AASHTO Accreditation Program.

Prior to the approval of an admixture, the Engineer may conduct all or part of the applicable tests on a sample that is representative of the material to be furnished. The test and reference concrete mixtures tested by the Engineer will contain a cement content of 335 kg/cu m (5.65 cwt/cu yd). For freeze-thaw testing, the Department will perform the test according to Illinois Modified AASHTO T 161, Procedure B.

The manufacturer shall include in the submittal the following information according to ASTM C 494; the average and manufacturing range of specific gravity, the average and manufacturing range of solids in the solution, and the average and manufacturing range of pH. The submittal shall also include an infrared spectrophotometer trace no more than five years old.

When test results are more than seven years old, the manufacturer shall re-submit the infrared spectrophotometer trace and the report prepared by an independent laboratory accredited by the AASHTO Accreditation Program.

All admixtures, except chloride-based accelerators, shall contain no more than 0.3 percent chloride by mass (weight).

1021.02 Air-Entraining Admixtures. Air-entraining admixtures shall conform to the requirements of AASHTO M 154.

If the manufacturer certifies that the air-entraining admixture is an aqueous solution of Vinsol resin that has been neutralized with sodium hydroxide (caustic soda), testing for compliance with the requirements may be waived by the Engineer. In the certification, the manufacturer shall show complete information with respect to the formulation of the solution, including the number of parts of Vinsol resin to each part of sodium hydroxide. Before the approval of its use is granted, the Engineer will test the solution for its air-entraining quality in comparison with a solution prepared and kept for that purpose.

1021.03 Retarding and Water-Reducing Admixtures. The admixture shall comply with the following requirements:

- (a) The retarding admixture shall comply with the requirements of AASHTO M 194, Type B (retarding) or Type D (water-reducing and retarding).
- (b) The water-reducing admixture shall comply with the requirements of AASHTO M 194, Type A.
- (c) The high range water-reducing admixture shall comply with the requirements of AASHTO M 194, Type F (high range water-reducing) or Type G (high range water-reducing and retarding).

When a Type F or Type G high range water-reducing admixture is used, water-cement ratios shall be a minimum of 0.32.

Type F or Type G admixtures may be used, subject to the following restrictions:

For Class MS, SI, RR, SC and SH concrete, the water-cement ratio shall be a maximum of 0.44.

The Type F or Type G admixture shall be added at the jobsite unless otherwise directed by the Engineer. The initial slump shall be a minimum of 40 mm (1 1/2 in.) prior to addition of the Type F or Type G admixture, except as approved by the Engineer.

When a Type F or Type G admixture is used, retempering with water or with a Type G admixture will not be allowed. An additional dosage of a Type F admixture, not to exceed 40 percent of the original dosage, may be used to retemper concrete once, provided set time is not unduly affected. A second retempering with a Type F admixture may be used for all classes of concrete except Class PP and SC, provided that the dosage does not exceed the dosage used for the first retempering, and provided that the set time is not unduly affected. No further retempering will be allowed.

Air tests shall be performed after the addition of the Type F or Type G admixture.

1021.04 Set Accelerating Admixtures. The admixture shall comply with the requirements of AASHTO M 194, Type C (accelerating) or Type E (water reducing and accelerating)"

CURING AND PROTECTION OF CONCRETE CONSTRUCTION (BDE)

Effective: January 1, 2004 Revised: November 1, 2005

Revise the second and third sentences of the eleventh paragraph of Article 503.06 of the Standard Specifications to read:

"Forms on substructure units shall remain in place at least 24 hours. The method of form removal shall not result in damage to the concrete."

Delete the twentieth paragraph of Article 503.22 of the Standard Specifications.

Revise the "Unit Price Adjustments" table of Article 503.22 of the Standard Specifications to read:

| "UNIT PRICE ADJUSTMENTS | |
|--|--|
| Type of Construction | Percent Adjustment in Unit Price |
| For concrete in substructures, culverts (having a waterway opening of more than 1 sq m (10 sq ft)), pump houses, and retaining walls (except concrete pilings, footings and foundation seals): When protected by: Protection Method II | 115% |
| Protection Method I For concrete in superstructures: When protected by: Protection Method II Protection Method I | 110% 123% 115% |
| For concrete in footings: When protected by: Protection Method I, II or III | 107% |
| For concrete in slope walls: When protected by: Protection Method I | 107%" |

Delete the fourth paragraph of Article 504.05(a) of the Standard Specifications.

Revise the second and third sentences of the fifth paragraph of Article 504.05(a) of the Standard Specifications to read:

"All test specimens shall be cured with the units according to Article 1020.13."

Revise the first paragraph of Article 504.06(c)(6) of the Standard Specifications to read:

"Curing and Low Air Temperature Protection. The curing and protection for precast, prestressed concrete members shall be according to Article 1020.13 and this Article."

Revise the first sentence of the second paragraph of Article 504.06(c)(6) of the Standard Specifications to read:

"For curing, air vents shall be in place and shall be so arranged that no water can enter the void tubes during the curing of the members."

Revise the first sentence of the third paragraph of Article 504.06(c)(6) of the Standard Specifications to read:

"As soon as each member is finished, the concrete shall be covered with curing material according to Article 1020.13."

Revise the eighth paragraph of Article 504.06(c)(6) of the Standard Specifications to read:

"The prestressing force shall not be transferred to any member before the concrete has attained the compressive strength of 28,000 kPa (4000 psi) or other higher compressive release strength specified on the plans, as determined from tests of 150 mm (6 in.) by 300 mm (12 in.) cylinders cured with the member according to Article 1020.13. Members shall not be shipped until 28-day strengths have been attained and members have a yard age of at least 4 days."

Delete the third paragraph of Article 512.03(a) of the Standard Specifications.

Delete the last sentence of the second paragraph of Article 512.04(d) of the Standard Specifications.

Revise the "Index Table of Curing and Protection of Concrete Construction" table of Article 1020.13 of the Standard Specifications to read:

| "INDEX TABLE OF CURING AND PROTECTION OF CONCRETE CONSTRUCTION | | | |
|--|--------------------------------------|-------------------------------|---|
| TYPE OF CONSTRUCTION | CURING METHODS | CURING PERIOD DAYS | LOW AIR TEMPERATURE PROTECTION METHODS |
| Cast-in-Place Concrete: 11/ | | | |
| Pavement | 0/5/ | | |
| Shoulder | 1020.13(a)(1)(2)(3)(4)(5) 3/5/ | 3 | 1020.13(c) |
| Base Course | 1000 10(1)(1)(0)(1)(5) 1/2/ | 0 | 1000 10() |
| Base Course Widening | 1020.13(a)(1)(2)(3)(4)(5) 1/2/ | 3 | 1020.13(c) |
| Driveway Median | | | |
| Curb | | | |
| Gutter | 1020.13(a)(1)(2)(3)(4)(5) 4/5/ | 3 | 1020.13(c) ^{16/} |
| Curb and Gutter | | | , , |
| Sidewalk | | | |
| Slope Wall | | | |
| Paved Ditch | | | |
| Catch Basin Manhole | 1020.13(a)(1)(2)(3)(4)(5) 4/ | 3 | 1020.13(c) |
| Inlet | 1020.13(a)(1)(2)(3)(4)(3) | 3 | 1020.13(0) |
| Valve Vault | | | |
| Pavement Patching | 1020.13(a)(1)(2)(3)(4)(5) 2/ | 3 ^{12/} | 1020.13(c) |
| Pavement Replacement | 1020.13(a)(1)(2)(3)(4)(5) 1/2/ | 3 | 442.06(h) and 1020.13(c) |
| Railroad Crossing | 1020.13(a)(3)(5) | 1 | 1020.13(c) |
| Piles | 1020.13(a)(3)(5) | 7 | 1020.13(e)(1)(2)(3) |
| Footings | | | |
| Foundation Seals | 1020.13(a)(1)(2)(3)(4)(5) 4/6/ | 7 | 1020.13(e)(1)(2)(3) |
| Substructure | 1020.13(a)(1)(2)(3)(4)(5) 1/7/ | 7 | 1020.13(e)(1)(2)(3) |
| Superstructure (except deck) | 1020.13(a)(1)(2)(3)(5) ^{8/} | 7 | 1020.13(e)(1)(2) |
| Deck | 1020.13(a)(5) | 7 | 1020.13(e)(1)(2) 17/ |
| Retaining Walls | 1020.13(a)(1)(2)(3)(4)(5) 1/7/ | 7 | 1020.13(e)(1)(2) |
| Pump Houses | 1020.13(a)(1)(2)(3)(4)(5) 1/ | 7 | 1020.13(e)(1)(2) |
| Culverts | 1020.13(a)(1)(2)(3)(4)(5) 4/6/ | 7 | 1020.13(e)(1)(2) 18/ |
| Other Incidental Concrete | 1020.13(a)(1)(2)(3)(5) | 3 | 1020.13(c) |
| Precast Concrete: 11/ | | | |
| Bridge Beams | | | |
| Piles | | | / |
| Bridge Slabs | 1020.13(a)(3)(5) 9/10/ | As required. 13 | ¹ 504.06(c)(6), 1020.13(e)(2) ^{19/} |
| Nelson Type Structural Member | 1020 13(a)(3)(4)(5) 2/9/10/ | | / 504 00(1)(0) 4600 40(1)(0) 19/ |
| All Other Precast Items | 1020.13(a)(3)(4)(3) | As required. | [/] 504.06(c)(6), 1020.13(e)(2) ^{19/} |
| Precast, Prestressed Concrete: 11/ | 9/10/ | | 10/ |
| All Items | 1020.13(a)(3)(5) 9/10/ | Until stran | d504.06(c)(6), 1020.13(e)(2) 19/ |
| | | tensioning i released. 15/ | S |
| | | 1515a35U. | |

Notes-General:

- 1/ Type I, membrane curing only
- 2/ Type II, membrane curing only
- 3/ Type III, membrane curing only
- 4/ Type I, II and III membrane curing
- 5/ Membrane curing will not be permitted between November 1 and April 15.
- 6/ The use of water to inundate footings, foundation seals or the bottom slab of culverts is permissible when approved by the Engineer, provided the water temperature can be maintained at 7 °C (45 °F) or higher.
- 7/ Asphalt Emulsion for Waterproofing may be used in lieu of other curing methods when specified and permitted according to Article 503.18.
- 8/ On non-traffic surfaces which receive protective coat according to Article 503.19, a linseed oil emulsion curing compound may be used as a substitute for protective coat and other curing methods. The linseed emulsion curing compound will be permitted between April 16 and October 31 of the same year, provided it is applied with a mechanical sprayer according to Article 1101.09 (b), and meets the material requirements of Article 1022.07.
- 9/ Steam curing (heat and moisture) is acceptable and shall be accomplished by the method specified in Article 504.06(c)(6).
- 10/ A moist room according to AASHTO M 201 is acceptable for curing.
- 11/ If curing is required and interrupted because of form removal for cast-in-place concrete items, precast concrete products, or precast prestressed concrete products, the curing shall be resumed within two hours from the start of the form removal.
- 12/ Curing maintained only until opening strength is attained, with a maximum curing period of three days.
- 13/ The curing period shall end when the concrete has attained the mix design strength. The producer has the option to discontinue curing when the concrete has attained 80 percent of the mix design strength or after seven days. All strength test specimens shall remain with the units and shall be subjected to the same curing method and environmental condition as the units, until the time of testing.
- 14/ The producer shall determine the curing period or may elect to not cure the product. All strength test specimens shall remain with the units and shall be subjected to the same curing method and environmental condition as the units, until the time of testing.
- 15/ The producer has the option to continue curing after strand release.
- 16/ When structural steel or structural concrete is in place above slope wall, Article 1020.13(c) shall not apply. The protection method shall be according to Article 1020.13(e)(1).
- 17/ When Article 1020.13(e)(2) is used to protect the deck, the housing may enclose only the bottom and sides. The top surface shall be protected according to Article 1020.13(e)(1).
- 18/ For culverts having a waterway opening of 1 sq m (10 sq ft) or less, the culverts may be protected according to Article 1020.13(e)(3).
- 19/ The seven day protection period in the first paragraph of Article 1020.13(e)(2) shall not apply. The protection period shall end when curing is finished. For the third paragraph of Article 1020.13(e)(2), the decrease in temperature shall be according to Article 504.06(c)(6)."

Add the following to Article 1020.13(a) of the Standard Specifications:

"(5) Wetted Cotton Mat Method. After the surface of concrete has been textured or finished, it shall be covered immediately with dry cotton mats. The cotton mats shall be placed in a manner which will not mar the concrete surface. A texture resulting from the cotton mat material is acceptable. The cotton mats shall then be wetted immediately and thoroughly soaked with a gentle spray of water. For bridge decks, a foot bridge shall be used to place and wet the cotton mats.

The cotton mats shall be maintained in a wetted condition until the concrete has hardened sufficiently to place soaker hoses without marring the concrete surface. The soaker hoses shall be placed on top of the cotton mats at a maximum 1.2 m (4 ft) spacing. The cotton mats shall be kept wet with a continuous supply of water for the remainder of the curing period. Other continuous wetting systems may be used if approved by the Engineer.

After placement of the soaker hoses, the cotton mats shall be covered with white polyethylene sheeting or burlap-polyethylene blankets.

For construction items other than bridge decks, soaker hoses or a continuous wetting system will not be required if the alternative method keeps the cotton mats wet. Periodic wetting of the cotton mats is acceptable.

For areas inaccessible to the cotton mats on bridge decks, curing shall be according to Article 1020.13(a)(3)."

Revise the first paragraph of Article 1020.13(c) of the Standard Specifications to read:

"Protection of Portland Cement Concrete, Other Than Structures, From Low Air Temperatures. When the official National Weather Service forecast for the construction area predicts a low of 0 °C (32 °F), or lower, or if the actual temperature drops to 0 °C (32 °F), or lower, concrete less than 72 hours old shall be provided at least the following protection:"

Delete Article 1020.13(d) and Articles 1020.13(d)(1),(2),(3),(4) of the Standard Specifications.

Revise the first five paragraphs of Article 1020.13(e) of the Standard Specifications to read:

"Protection of Portland Cement Concrete Structures From Low Air Temperatures. When the official National Weather Service Forecast for the construction area predicts a low below 7 °C (45 °F), or if the actual temperature drops below 7 °C (45 °F), concrete less than 72 hours old shall be provided protection. Concrete shall also be provided protection when placed during the winter period of December 1 through March 15. Concrete shall not be placed until the materials, facilities, and equipment for protection are approved by the Engineer.

When directed by the Engineer, the Contractor may be required to place concrete during the winter period. If winter construction is specified, the Contractor shall proceed with the construction, including concrete, excavation, pile driving, steel erection, and all appurtenant work required for the complete construction of the item, except at times when weather conditions make such operations impracticable.

Regardless of the precautions taken, the Contractor shall be responsible for protection of the concrete placed and any concrete damaged by cold temperatures shall be removed and replaced at no additional cost to the Department."

Add the following at the end of the third paragraph of Article 1020.13(e)(1) of the Standard Specifications:

"The Contractor shall provide means for checking the temperature of the surface of the concrete during the protection period."

Revise the second sentence of the first paragraph of Article 1020.13(e)(2) of the Standard Specifications to read:

"The Contractor shall provide means for checking the temperature of the surface of the concrete or air temperature within the housing during the protection period."

Delete the last sentence of the first paragraph of Article 1020.13(e)(3) of the Standard Specifications.

Add the following Article to Section 1022 of the Standard Specifications:

"1022.06 Cotton Mats. Cotton mats shall consist of a cotton fill material, minimum 400 g/sq m (11.8 oz/sq yd), covered with unsized cloth or burlap, minimum 200 g/sq m (5.9 oz/sq yd), and be tufted or stitched to maintain stability.

Cotton mats shall be in a condition satisfactory to the Engineer. Any tears or holes in the mats shall be repaired."

Add the following Article to Section 1022 of the Standard Specifications:

"1022.07 Linseed Oil Emulsion Curing Compound. Linseed oil emulsion curing compound shall be composed of a blend of boiled linseed oil and high viscosity, heavy bodied linseed oil emulsified in a water solution. The curing compound shall meet the requirements of a Type I according to Article 1022.01, except the drying time requirement will be waived. The oil phase shall be 50 ± 4 percent by volume. The oil phase shall consist of 80 percent by mass (weight) boiled linseed oil and 20 percent by mass (weight) Z-8 viscosity linseed oil. The water phase shall be 50 ± 4 percent by volume."

Revise Article 1020.14 of the Standard Specifications to read:

- "1020.14 Temperature Control for Placement. Temperature control for concrete placement shall be according to the following.
 - (a) Temperature Control other than Structures. The temperature of the concrete immediately before placement shall be a minimum of 10 °C (50 °F) and a maximum of 32 °C (90 °F). Aggregates and/or water shall be heated or cooled as necessary to produce concrete within these temperature limits.

When the temperature of the plastic concrete reaches 30 °C (85 °F), an approved retarding admixture shall be used or the approved water reducing admixture in use shall have its dosage increased by 50 percent over the dosage recommended on the Department's Approved List of Concrete Admixtures for the temperature experienced. The amount of retarding admixture to be used will be determined by the Engineer. This requirement may be waived by the Engineer when fly ash compensated mixtures are used.

Plastic concrete temperatures up to 35 °C (96 °F), as placed, may be permitted provided job site conditions permit placement and finishing without excessive use of water on and/or overworking of the surface. The occurrence within 24 hours of unusual surface distress shall be cause to revert to a maximum 32 °C (90 °F) plastic concrete temperature.

Concrete shall not be placed when the air temperature is below 5 °C (40 °F) and falling or below 2 °C (35 °F), without permission of the Engineer. When placing of concrete is authorized during cold weather, the Engineer may require the water and/or the aggregates to be heated to between 20 °C (70 °F) and 65 °C (150 °F). The aggregates may be heated by either steam or dry heat prior to being placed in the mixer. The apparatus used shall heat the mass uniformly and shall be so arranged as to preclude the possible occurrence of overheated areas which might damage the materials. No frozen aggregates shall be used in the concrete.

For pavement patching, refer to Article 442.06(e) for additional information on temperature control for placement.

(b) Temperature Control for Structures. The temperature of the concrete, as placed in the forms, shall be a minimum of 10 °C (50 °F) and a maximum of 32 °C (90 °F). Aggregates and/or water shall be heated or cooled as necessary to produce concrete within these temperature limits. When insulated forms are used, the temperature of the concrete mixture shall not exceed 25 °C (80 °F). If the Engineer determines that heat of hydration might cause excessive temperatures in the concrete, the concrete shall be placed at a temperature between 10 °C (50 °F) and 15 °C (60 °F). When concrete is placed in contact with previously placed concrete, the temperature of the concrete may be increased as required to offset anticipated heat loss.

Concrete shall not be placed when the air temperature is below 7 °C (45 °F) and falling or below 4 °C (40 °F), without permission of the Engineer. When placing of concrete is authorized during cold weather, the Engineer may require the water and/or the aggregates to be heated to between 20 °C (70 °F) and 65 °C (150 °F). The aggregates may be heated by either steam or dry heat prior to being placed in the mixer. The apparatus used shall heat the mass uniformly and shall be so arranged as to preclude the possible occurrence of overheated areas which might damage the materials. No frozen aggregates shall be used in the concrete.

When the temperature of the plastic concrete reaches 30 °C (85 °F), an approved retarding admixture shall be used or the approved water reducing admixture in use shall have its dosage increased by 50 percent over the dosage recommended on the Department's Approved List of Concrete Admixtures for the temperature experienced. The amount of retarding admixture to be used will be determined by the Engineer. This requirement may be waived by the Engineer when fly ash compensated mixtures are used.

(c) Temperature. The concrete temperature shall be determined according to ASTM C 1064."

DETECTABLE WARNINGS (BDE)

Effective: August 1, 2005

Replace Articles 424.08 – 424.12 of the Standard Specifications with the following:

"424.08 Curb Ramps. Curb ramps shall be constructed according to the Americans with Disabilities Act Accessibility Guidelines (ADAAG), the Illinois Accessibility Code, and as shown on the plans.

Curb ramps shall be constructed to the same thickness as the adjacent sidewalk with a minimum thickness of 100 mm (4 in.).

424.09 Detectable Warnings. Detectable warnings shall consist of a surface of truncated domes meeting the requirements of the ADAAG and the details shown on the plans.

Detectable warnings shall be installed at curb ramps, medians and pedestrian refuge islands, at-grade railroad crossings, transit platform edges, and other locations where pedestrians are required to cross a hazardous vehicular way. Detectable warnings shall also be installed at alleys and commercial entrances when permanent traffic control devices are present. The installation shall be an integral part of the walking surface and only the actual domes shall project above the walking surface.

The product or method used for installing detectable warnings shall come with the following documents which shall be given to the Engineer prior to use.

- (a) Manufacturer's certification stating the product is fully compliant with the ADAAG.
- (b) Manufacturer's five year warranty.
- (c) Manufacturer's specifications stating the required materials, equipment, and installation procedures.

Products that are colored shall be colored their entire thickness.

The materials, equipment, and installation procedures used shall be according to the manufacturer's specifications.

- **424.10 Backfill.** After the concrete has been cured, the spaces along the edges of the sidewalk and ramps shall be backfilled with approved material. The material shall be compacted until firm and the surface neatly graded.
- **424.11 Disposal of Surplus Material.** Surplus or waste material shall be disposed of according to Article 202.03.
- **424.12 Method of Measurement.** This work will be measured for payment in place and the area computed in square meters (square feet). Curb ramps will be measured for payment as sidewalk. No deduction will be made for detectable warnings located within the ramp.

Detectable warnings will be measured for payment in place and the area computed in square meters (square feet).

Earth excavation will be measured for payment according to Article 202.07.

424.13 Basis of Payment. This work will be paid for at the contract unit price per square meter (square foot) for PORTLAND CEMENT CONCRETE SIDEWALK, of the thickness specified.

Detectable warnings will be paid for at the contract unit price per square meter (square foot) for DETECTABLE WARNINGS.

Earth excavation will be paid for according to Article 202.08."

DISADVANTAGED BUSINESS ENTERPRISE PARTICIPATION

Effective: September 1, 2000 Revised: June 22, 2005

<u>FEDERAL OBLIGATION</u>. The Department of Transportation, as a recipient of federal financial assistance, is required to take all necessary and reasonable steps to ensure nondiscrimination in the award and administration of contracts. Consequently, the federal regulatory provisions of 49 CFR part 26 apply to this contract concerning the utilization of disadvantaged business enterprises. For the purposes of this Special Provision, a disadvantaged business enterprise (DBE) means a business certified by the Department in accordance with the requirements of 49 CFR part 26 and listed in the DBE Directory or most recent addendum.

STATE OBLIGATION. This Special Provision will also be used by the Department to satisfy the requirements of the Business Enterprise for Minorities, Females, and Persons with Disabilities Act, 30 ILCS 575. When this Special Provision is used to satisfy state law requirements on 100% state-funded contracts, the federal government has no involvement in such contracts (not a federal-aid contract) and no responsibility to oversee the implementation of this Special Provision by the Department on those contracts. DBE participation on 100% state-funded contracts will not be credited toward fulfilling the Department's annual overall DBE goal required by the US Department of Transportation to comply with the federal DBE program requirements.

<u>CONTRACTOR ASSURANCE</u>. The Contractor makes the following assurance and agrees to include the assurance in each subcontract that the Contractor signs with a subcontractor:

The Contractor, subrecipient, or subcontractor shall not discriminate on the basis of race, color, national origin, or sex in the performance of this contract. The Contractor shall carry out applicable requirements of 49 CFR part 26 in the award and administration of contracts funded in whole or in part with federal or state funds. Failure by the Contractor to carry out these requirements is a material breach of this contract, which may result in the termination of this contract or such other remedy as the recipient deems appropriate.

OVERALL GOAL SET FOR THE DEPARTMENT. As a requirement of compliance with 49 CFR part 26, the Department has set an overall goal for DBE participation in its federally assisted contracts. That goal applies to all federal-aid funds the Department will expend in its federally assisted contracts for the subject reporting fiscal year. The Department is required to make a good faith effort to achieve the overall goal. The dollar amount paid to all approved DBE firms performing work called for in this contract is eligible to be credited toward fulfillment of the Department's overall goal.

CONTRACT GOAL TO BE ACHIEVED BY THE CONTRACTOR. This contract includes a specific DBE utilization goal established by the Department. The goal has been included because the Department has determined that the work of this contract has subcontracting opportunities that may be suitable for performance by DBE companies. This determination is based on an assessment of the type of work, the location of the work, and the availability of DBE companies to do a part of the work. The assessment indicates that, in the absence of unlawful discrimination, and in an arena of fair and open competition, DBE companies can be expected to perform 15.00% of the work. This percentage is set as the DBE participation goal for this contract. Consequently, in addition to the other award criteria established for this contract, the Department will award this contract to a bidder who makes a good faith effort to meet this goal of DBE participation in the performance of the work. A bidder makes a good faith effort for award consideration if either of the following is done in accordance with the procedures set forth in this Special Provision:

- (a) The bidder documents that firmly committed DBE participation has been obtained to meet the goal; or
- (b) The bidder documents that a good faith effort has been made to meet the goal, even though the effort did not succeed in obtaining enough DBE participation to meet the goal.

<u>DBE LOCATOR REFERENCES</u>. Bidders may consult the DBE Directory as a reference source for DBE companies certified by the Department. In addition, the Department maintains a letting and item specific DBE locator information system whereby DBE companies can register their interest in providing quotes on particular bid items advertised for letting. Information concerning DBE companies willing to quote work for particular contracts may be obtained by contacting the Department's Bureau of Small Business Enterprises at telephone number (217)785-4611, or by visiting the Department's web site at www.dot.il.gov.

<u>BIDDING PROCEDURES</u>. Compliance with the bidding procedures of this Special Provision is required prior to the award of the contract and the failure of the as-read low bidder to comply will render the bid not responsive.

- (a) In order to assure the timely award of the contract, the as-read low bidder shall submit a Disadvantaged Business Utilization Plan on Department form SBE 2026 within seven (7) working days after the date of letting. To meet the seven (7) day requirement, the bidder may send the Plan by certified mail or delivery service within the seven (7) working day period. If a question arises concerning the mailing date of a Plan, the mailing date will be established by the U.S. Postal Service postmark on the original certified mail receipt from the U.S. Postal Service or the receipt issued by a delivery service. It is the responsibility of the bidder to ensure that the postmark or receipt date is affixed within the seven (7) working days if the bidder intends to rely upon mailing or delivery to satisfy the submission day requirement. The Plan is to be submitted to the Department of Transportation, Bureau of Small Business Enterprises, Contract Compliance Section, 2300 South Dirksen Parkway, Room 319, Springfield, Illinois 62764 (Telefax: (217)785-1524). It is the responsibility of the bidder to obtain confirmation of telefax delivery. The Department will not accept a Utilization Plan if it does not meet the seven (7) day submittal requirement and the bid will be declared not responsive. In the event the bid is declared not responsive due to a failure to submit a Plan or failure to comply with the bidding procedures set forth herein, the Department may elect to cause the forfeiture of the penal sum of the bidder's proposal quaranty, and may deny authorization to bid the project if re-advertised for bids. The Department reserves the right to invite any other bidder to submit a Utilization Plan at any time for award consideration or to extend the time for award.
- (b) The Utilization Plan shall indicate that the bidder either has obtained sufficient DBE participation commitments to meet the contract goal or has not obtained enough DBE participation commitments in spite of a good faith effort to meet the goal. The Utilization Plan shall further provide the name, telephone number, and telefax number of a responsible official of the bidder designated for purposes of notification of plan approval or disapproval under the procedures of this Special Provision.
- (c) The Utilization Plan shall include a DBE Participation Commitment Statement, Department form SBE 2025, for each DBE proposed for the performance of work to achieve the contract goal. The signatures on these forms must be original signatures. All elements of information indicated on the said form shall be provided, including but not limited to the following:
 - (1) The name and address of each DBE to be used;
 - (2) A description, including pay item numbers, of the commercially useful work to be done by each DBE;
 - (3) The price to be paid to each DBE for the identified work specifically stating the quantity, unit price, and total subcontract price for the work to be completed by the DBE. If partial pay items are to be performed by the DBE, indicate the portion of each item, a unit price where appropriate and the subcontract price amount;
 - (4) A commitment statement signed by the bidder and each DBE evidencing availability and intent to perform commercially useful work on the project; and
 - (5) If the bidder is a joint venture comprised of DBE firms and non-DBE firms, the plan must also include a clear identification of the portion of the work to be performed by the DBE partner(s).

(d) The contract will not be awarded until the Utilization Plan submitted by the bidder is approved. The Utilization Plan will be approved by the Department if the Plan commits sufficient commercially useful DBE work performance to meet the contract goal. The Utilization Plan will not be approved by the Department if the Plan does not commit sufficient DBE performance to meet the contract goal unless the bidder documents that it made a good faith effort to meet the goal. The good faith procedures of Section VIII of this special provision apply. If the Utilization Plan is not approved because it is deficient in a technical matter, unless waived by the Department, the bidder will be notified and will be allowed no less than a five (5) working day period in order to cure the deficiency.

<u>CALCULATING DBE PARTICIPATION</u>. The Utilization Plan values represent work anticipated to be performed and paid for upon satisfactory completion. The Department is only able to count toward the achievement of the overall goal and the contract goal the value of payments made for the work actually performed by DBE companies. In addition, a DBE must perform a commercially useful function on the contract to be counted. A commercially useful function is generally performed when the DBE is responsible for the work and is carrying out its responsibilities by actually performing, managing, and supervising the work involved. The Department and Contractor are governed by the provisions of 49 CFR part 26.55(c) on questions of commercially useful functions as it affects the work. Specific counting guidelines are provided in 49 CFR part 26.55, the provisions of which govern over the summary contained herein.

- (a) DBE as the Contractor: 100% goal credit for that portion of the work performed by the DBE's own forces, including the cost of materials and supplies. Work that a DBE subcontracts to a non-DBE firm does not count toward the DBE goals.
- (b) DBE as a joint venture Contractor: 100% goal credit for that portion of the total dollar value of the contract equal to the distinct, clearly defined portion of the work performed by the DBE's own forces.
- (c) DBE as a subcontractor: 100% goal credit for the work of the subcontract performed by the DBE's own forces, including the cost of materials and supplies, excluding the purchase of materials and supplies or the lease of equipment by the DBE subcontractor from the prime Contractor or its affiliates. Work that a DBE subcontractor in turn subcontracts to a non-DBE firm does not count toward the DBE goal.
- (d) DBE as a trucker: 100% goal credit for trucking participation provided the DBE is responsible for the management and supervision of the entire trucking operation for which it is responsible. At least one truck owned, operated, licensed, and insured by the DBE must be used on the contact. Credit will be given for the full value of all such DBE trucks operated using DBE employed drivers. Goal credit will be limited to the value of the reasonable fee or commission received by the DBE if trucks are leased from a non-DBE company.
- (e) DBE as a material supplier:
 - (1) 60% goal credit for the cost of the materials or supplies purchased from a DBE regular dealer.
 - (2) 100% goal credit for the cost of materials or supplies obtained from a DBE manufacturer.

(3) 100% credit for the value of reasonable fees and commissions for the procurement of materials and supplies if not a regular dealer or manufacturer.

GOOD FAITH EFFORT PROCEDURES. If the bidder cannot obtain sufficient DBE commitments to meet the contract goal, the bidder must document in the Utilization Plan the good faith efforts made in the attempt to meet the goal. This means that the bidder must show that all necessary and reasonable steps were taken to achieve the contract goal. Necessary and reasonable steps are those which could reasonably be expected to obtain sufficient DBE participation. The Department will consider the quality, quantity, and intensity of the kinds of efforts that the bidder has made. Mere *pro forma* efforts are not good faith efforts; rather, the bidder is expected to have taken those efforts that would be reasonably expected of a bidder actively and aggressively trying to obtain DBE participation sufficient to meet the contract goal.

- (a) The following is a list of types of action that the Department will consider as part of the evaluation of the bidder's good faith efforts to obtain participation. These listed factors are not intended to be a mandatory checklist and are not intended to be exhaustive. Other factors or efforts brought to the attention of the Department may be relevant in appropriate cases, and will be considered by the Department.
 - (1) Soliciting through all reasonable and available means (e.g. attendance at pre-bid meetings, advertising and/or written notices) the interest of all certified DBE companies that have the capability to perform the work of the contract. The bidder must solicit this interest within sufficient time to allow the DBE companies to respond to the solicitation. The bidder must determine with certainty if the DBE companies are interested by taking appropriate steps to follow up initial solicitations.
 - (2) Selecting portions of the work to be performed by DBE companies in order to increase the likelihood that the DBE goals will be achieved. This includes, where appropriate, breaking out contract work items into economically feasible units to facilitate DBE participation, even when the prime Contractor might otherwise prefer to perform these work items with its own forces.
 - (3) Providing interested DBE companies with adequate information about the plans, specifications, and requirements of the contract in a timely manner to assist them in responding to a solicitation.
 - (4) a. Negotiating in good faith with interested DBE companies. It is the bidder's responsibility to make a portion of the work available to DBE subcontractors and suppliers and to select those portions of the work or material needs consistent with the available DBE subcontractors and suppliers, so as to facilitate DBE participation. Evidence of such negotiation includes the names, addresses, and telephone numbers of DBE companies that were considered; a description of the information provided regarding the plans and specifications for the work selected for subcontracting; and evidence as to why additional agreements could not be reached for DBE companies to perform the work.

- b. A bidder using good business judgment would consider a number of factors in negotiating with subcontractors, including DBE subcontractors, and would take a firm's price and capabilities as well as contract goals into consideration. However, the fact that there may be some additional costs involved in finding and using DBE companies is not in itself sufficient reason for a bidder's failure to meet the contract DBE goal, as long as such costs are reasonable. Also, the ability or desire of a bidder to perform the work of a contract with its own organization does not relieve the bidder of the responsibility to make good faith efforts. Bidders are not, however, required to accept higher quotes from DBE companies if the price difference is excessive or unreasonable.
- (5) Not rejecting DBE companies as being unqualified without sound reasons based on a thorough investigation of their capabilities. The bidder's standing within its industry, membership in specific groups, organizations, or associations and political or social affiliations (for example union vs. non-union employee status) are not legitimate causes for the rejection or non-solicitation of bids in the bidder's efforts to meet the project goal.
- (6) Making efforts to assist interested DBE companies in obtaining bonding, lines of credit, or insurance as required by the recipient or Contractor.
- (7) Making efforts to assist interested DBE companies in obtaining necessary equipment, supplies, materials, or related assistance or services.
- (8) Effectively using the services of available minority/women community organizations; minority/women contractors' groups; local, state, and federal minority/women business assistance offices; and other organizations as allowed on a case-by-case basis to provide assistance in the recruitment and placement of DBE companies.
- (b) If the Department determines that the bidder has made a good faith effort to secure the work commitment of DBE companies to meet the contract goal, the Department will award the contract provided that it is otherwise eligible for award. If the Department determines that a good faith effort has not been made, the Department will notify the bidder of that preliminary determination by contacting the responsible company official The preliminary determination shall include a designated in the Utilization Plan. statement of reasons why good faith efforts have not been found, and may include additional good faith efforts that the bidder could take. The notification will designate a five (5) working day period during which the bidder shall take additional efforts. The bidder is not limited by a statement of additional efforts, but may take other action beyond any stated additional efforts in order to obtain additional DBE commitments. The bidder shall submit an amended Utilization Plan if additional DBE commitments to meet the contract goal are secured. If additional DBE commitments sufficient to meet the contract goal are not secured, the bidder shall report the final good faith efforts made in the time allotted. All additional efforts taken by the bidder will be considered as part of the bidder's good faith efforts. If the bidder is not able to meet the goal after taking additional efforts, the Department will make a pre-final determination of the good faith efforts of the bidder and will notify the designated responsible company official of the reasons for an adverse determination.

(c) The bidder may request administrative reconsideration of a pre-final determination adverse to the bidder within the five (5) working days after the notification date of the determination by delivering the request to the Department of Transportation, Bureau of Small Business Enterprises. Contract Compliance Section, 2300 South Dirksen Parkway, Room 319, Springfield, Illinois 62764 (Telefax: (217)785-1524). Deposit of the request in the United States mail on or before the fifth business day shall not be deemed delivery. The pre-final determination shall become final if a request is not made and delivered. A request may provide additional written documentation and/or argument concerning the issue of whether an adequate good faith effort was made to meet the contract goal. In addition, the request shall be considered a consent by the bidder to extend the time for award. The request will be forwarded to the Department's Reconsideration Officer. The Reconsideration Officer will extend an opportunity to the bidder to meet in person in order to consider all issues of whether the bidder made a good faith effort to meet the goal. After the review by the Reconsideration Officer, the bidder will be sent a written decision within ten (10) working days after receipt of the request for reconsideration, explaining the basis for finding that the bidder did or did not meet the goal or make adequate good faith efforts to do so. A final decision by the Reconsideration Officer that a good faith effort was made shall approve the Utilization Plan submitted by the bidder and shall clear the contract for award. A final decision that a good faith effort was not made shall render the bid not responsive.

CONTRACT COMPLIANCE. Compliance with this Special Provision is an essential part of the contract. The Department is prohibited by federal regulations from crediting the participation of a DBE included in the Utilization Plan toward either the contract goal or the Department's overall goal until the amount to be applied toward the goals has been paid to the DBE. The following administrative procedures and remedies govern the compliance by the Contractor with the contractual obligations established by the Utilization Plan. After approval of the Plan and award of the contract, the Utilization Plan and individual DBE Participation Statements become part of the contract. If the Contractor did not succeed in obtaining enough DBE participation to achieve the advertised contract goal, and the Utilization Plan was approved and contract awarded based upon a determination of good faith, the total dollar value of DBE work calculated in the approved Utilization Plan as a percentage of the awarded contract value shall become the amended contract goal.

(a) No amendment to the Utilization Plan may be made without prior written approval from the Department's Bureau of Small Business Enterprises. All requests for amendment to the Utilization Plan shall be submitted to the Department of Transportation, Bureau of Small Business Enterprises, Contract Compliance Section, 2300 South Dirksen Parkway, Room 319, Springfield, Illinois 62764. Telephone number (217) 785-4611. Telefax number (217) 785-1524.

- (b) All work indicated for performance by an approved DBE shall be performed, managed, and supervised by the DBE executing the Participation Statement. The Contractor shall not terminate for convenience a DBE listed in the Utilization Plan and then perform the work of the terminated DBE with its own forces, those of an affiliate or those of another subcontractor, whether DBE or not, without first obtaining the written consent of the Bureau of Small Business Enterprises to amend the Utilization Plan. If a DBE listed in the Utilization Plan is terminated for reasons other than convenience, or fails to complete its work on the contract for any reason, the Contractor shall make good faith efforts to find another DBE to substitute for the terminated DBE. The good faith efforts shall be directed at finding another DBE to perform at least the same amount of work under the contract as the DBE that was terminated, but only to the extent needed to meet the contract goal or the amended contract goal. The Contractor shall notify the Bureau of Small Business Enterprises of any termination for reasons other than convenience, and shall obtain approval for inclusion of the substitute DBE in the Utilization Plan. If good faith efforts following a termination of a DBE for cause are not successful, the Contractor shall contact the Bureau and provide a full accounting of the efforts undertaken to obtain substitute DBE participation. The Bureau will evaluate the good faith efforts in light of all circumstances surrounding the performance status of the contract, and determine whether the contract goal should be amended.
- (c) The Contractor shall maintain a record of payments for work performed to the DBE participants. The records shall be made available to the Department for inspection upon request. After the performance of the final item of work or delivery of material by a DBE and final payment therefor to the DBE by the Contractor, but not later than thirty (30) calendar days after payment has been made by the Department to the Contractor for such work or material, the Contractor shall submit a DBE Payment Report on Department form SBE 2115 to the Regional Engineer. If full and final payment has not been made to the DBE, the Report shall indicate whether a disagreement as to the payment required exists between the Contractor and the DBE or if the Contractor believes that the work has not been satisfactorily completed. If the Contractor does not have the full amount of work indicated in the Utilization Plan performed by the DBE companies indicated in the Plan, the Department will deduct from contract payments to the Contractor the amount of the goal not achieved as liquidated and ascertained damages.
- (d) The Department reserves the right to withhold payment to the Contractor to enforce the provisions of this Special Provision. Final payment shall not be made on the contract until such time as the Contractor submits sufficient documentation demonstrating achievement of the goal in accordance with this Special Provision or after liquidated damages have been determined and collected.
- (e) Notwithstanding any other provision of the contract, including but not limited to Article 109.09 of the Standard Specifications, the Contractor may request administrative reconsideration of a decision to deduct the amount of the goal not achieved as liquidated damages. A request to reconsider shall be delivered to the Contract Compliance Section and shall be handled and considered in the same manner as set forth in paragraph (c) of "Good Faith Effort Procedures" of this Special Provision, except a final decision that a good faith effort was not made during contract performance to achieve the goal agreed to in the Utilization Plan shall be the final administrative decision of the Department.

EPOXY COATING ON REINFORCEMENT (BDE)

Effective: April 1, 1997 Revised: January 1, 2003

For work outside the limits of bridge approach pavement, all references to epoxy coating in the Highway Standards and Standard Specifications for reinforcement, tie bars and chair supports will not apply for pavement, shoulders, curb, gutter, combination curb and gutter and median.

EROSION AND SEDIMENT CONTROL DEFICIENCY DEDUCTION (BDE)

Effective: August 1, 2001 Revised: November 1, 2001

When the Engineer is notified or determines an erosion and/or sediment control deficiency(s) exists, he/she will direct the Contractor in writing to correct the deficiency. The Contractor shall then correct the deficiency within 24 hours. The deficiency may be any lack of repair, maintenance, or implementation of erosion and/or sediment control devices included in the contract, or any failure to comply with the conditions of the National Pollutant Discharge Elimination System (NPDES) Storm Water Permit for Construction Site Activities.

If the Contractor fails to correct the deficiency(s) within 24 hours, a daily monetary deduction will be imposed for each calendar day or fraction thereof the deficiency exists. The time period will begin with the initial written notification to the Contractor and end with the Engineer's acceptance of the corrected work. The per calendar day deduction will be either \$1000.00 or 0.05 percent of the awarded contract value, whichever is greater.

If the Contractor fails to respond, the Engineer may correct the deficiencies and deduct the cost from monies due or which may become due the Contractor. This corrective action shall in no way relieve the Contractor of his/her contractual requirements or responsibilities.

FLAGGER VESTS (BDE)

Effective: April 1, 2003 Revised: August 1, 2005

Revise the first sentence of Article 701.04(c)(1) of the Standard Specifications to read:

"The flagger shall be stationed to the satisfaction of the Engineer and be equipped with a fluorescent orange, fluorescent yellow/green or a combination of fluorescent orange and fluorescent yellow/green vest meeting the requirements of the American National Standards Institute specification ANSI/ISEA 107-1999 for Conspicuity Class 2 garments and approved flagger traffic control signs conforming to Standard 702001 and Article 702.05(e)."

Revise Article 701.04(c)(6) of the Standard Specifications to read:

"(6) Nighttime Flagging. Flaggers shall be illuminated by an overhead light source providing a minimum vertical illuminance of 108 lux (10 fc) measured 300 mm (1 ft) out from the flagger's chest. The bottom of any luminaire shall be a minimum of 3 m (10 ft) above the pavement. Luminaire(s) shall be shielded to minimize glare to approaching traffic and trespass light to adjoining properties.

The flagger vest shall be a fluorescent orange or fluorescent orange and fluorescent yellow/green vest meeting the requirements of the American National Standards Institute specification ANSI/ISEA 107-1999 for Conspicuity Class 3 garments."

FREEZE-THAW RATING (BDE)

Effective: November 1, 2002

Revise the first sentence of Article 1004.02(f) of the Standard Specifications to read:

"When coarse aggregate is used to produce portland cement concrete for base course, base course widening, pavement, driveway pavement, sidewalk, shoulders, curb, gutter, combination curb and gutter, median, paved ditch or their repair using concrete, the gradation permitted will be determined from the results of the Department's Freeze-Thaw Test."

FURNISHED EXCAVATION (BDE)

Effective: August 1, 2002 Revised: November 1, 2004

Revise Article 204.01 of the Standard Specifications to read:

"**Description.** Borrow excavation and furnished excavation shall consist of excavating suitable materials obtained from locations approved by the Engineer and transporting the materials to various locations throughout the limits of the contract."

Revise Article 204.07(b) of the Standard Specifications to read:

"(b) Measured Quantities. Furnished excavation will be computed for payment in cubic meters (cubic yards) as follows:

Furnished Excavation = Embankment - [Suitable Excavation x (1 - Shrinkage Factor)]

Where:

Embankment = the volume of fill in its final position computed by the method of average end areas and based upon the existing ground line as shown on the plans except as noted in (1) and (2) below;

Suitable Excavation = earth excavation, rock excavation, and other on-site excavation suitable for use in embankments as shown in the Earthwork Schedule on the plans;

Shrinkage Factor = 0.25 unless otherwise shown on the plans.

(1) If the Contractor so requests, the Engineer will reestablish the existing ground line after the clearing and tree removal have been performed according to Section 201 and the top 150 mm (6 in.) of the existing ground surface has been disked and compacted to the satisfaction of the Engineer.

(2) If settlement platforms are erected, the Engineer will reestablish the existing ground line after the embankment is complete as specified in Article 204.07(a)(2).

Furnished excavation placed in excess of that required for the execution of the contract will not be measured for payment."

Add the following paragraph to the end of Article 204.07 of the Standard Specifications:

"The quantity for furnished excavation will not be recalculated when surplus, suitable materials are utilized in embankments according to Article 202.03."

HAND VIBRATOR (BDE)

Effective: November 1, 2003

Add the following paragraph to Article 1103.17(a) of the Standard Specifications:

"The vibrator shall have a non-metallic head for areas containing epoxy coated reinforcement. The head shall be coated by the manufacturer. The hardness of the non-metallic head shall be less than the epoxy coated reinforcement, resulting in no damage to the epoxy coating. Slip-on covers will not be allowed."

IMPACT ATTENUATORS, TEMPORARY (BDE)

Effective: November 1, 2003

Revised: April 1, 2004

<u>Description</u>. This work shall consist of furnishing, installing, maintaining, and removing temporary impact attenuators of the category and test level specified.

<u>Materials</u>. Materials shall meet the requirements of the impact attenuator manufacturer and the following:

| Item | Article/Section |
|--|-----------------|
| (a) Fine Aggregate (Note 1) | 1003.01 |
| (b) Steel Posts, Structural Shapes, and Plates | 1006.04 |
| (c) Rail Elements, End Section Plates, and Splice Plates | 1006.25 |
| (d) Bolts, Nuts, Washers and Hardware | 1006.25 |
| (e) Hollow Structural Tubing | 1006.27(b) |
| (f) Wood Posts and Wood Blockouts | |
| (g) Preservative Treatment | 1007.12 |
| (h) Rapid Set Mortar (Note 2) | |

- Note 1. Fine aggregate shall be FA-1 or FA-2, Class A quality. The sand shall be unbagged and shall have a maximum moisture content of five percent.
- Note 2. Rapid set mortar shall be obtained from the Department's approved list of Packaged, Dry, Rapid Hardening Cementitous Materials for Concrete Repairs. For a rapid set mortar mixture, one part packaged rapid set cement shall be combined with two parts fine aggregate, by volume or a packaged rapid set mortar shall be used. Mixing of the rapid set mortar shall be according to the manufacturer's instructions.

CONSTRUCTION REQUIREMENTS

<u>General</u>. Impact Attenuators shall meet the testing criteria contained in National Cooperative Highway Research Program (NCHRP) Report 350 for the test level specified and shall be on the Department's approved list.

<u>Installation</u>. Regrading of slopes or approaches for the installation shall be as shown on the plans.

Attenuator bases, when required by the manufacturer, shall be constructed on a prepared subgrade according to the manufacturer's specifications. The surface of the base shall be slightly sloped or crowned to facilitate drainage.

Impact attenuators shall be installed according to the manufacturer's specifications and include all necessary transitions between the impact attenuator and the item to which it is attached.

When water filled attenuators are used between November 1 and April 15, they shall contain anti-freeze according to the manufacturer's recommendations.

<u>Markings</u>. Sand module impact attenuators shall be striped with alternating reflectorized Type AA or Type AP fluorescent orange and reflectorized white horizontal, circumferential stripes. There shall be at least two of each stripe on each module.

Other types of impact attenuators shall have a terminal marker applied to their nose and reflectors along their sides.

<u>Maintenance</u>. All maintenance of the impact attenuators shall be the responsibility of the Contractor until removal is directed by the Engineer.

<u>Relocate</u>. When relocation of temporary impact attenuators is specified, they shall be removed, relocated and reinstalled at the new location. The reinstallation requirements shall be the same as those for a new installation.

<u>Removal</u>. When the Engineer determines the temporary impact attenuators are no longer required, the installation shall be dismantled with all hardware becoming the property of the Contractor.

Surplus material shall be disposed of according to Article 202.03. Anti-freeze, when present, shall be disposed of/recycled according to local ordinances.

When impact attenuators have been anchored to the pavement, the anchor holes shall be repaired with rapid set mortar. Only enough water to permit placement and consolidation by rodding shall be used and the material shall be struck-off flush.

<u>Method of Measurement</u>. This work will be measured for payment as each, where each is defined as one complete installation.

Basis of Payment. This work will be paid for at the contract unit price per each for IMPACT ATTENUATORS, TEMPORARY (FULLY REDIRECTIVE, NARROW); IMPACT ATTENUATORS, TEMPORARY (FULLY REDIRECTIVE, WIDE); IMPACT ATTENUATORS, TEMPORARY (SEVERE USE, NARROW); IMPACT ATTENUATORS, TEMPORARY (SEVERE USE, WIDE); or IMPACT ATTENUATORS, TEMPORARY (NON-REDIRECTIVE) of the test level specified.

Relocation of the devices will be paid for at the contract unit price per each for IMPACT ATTENUATORS, RELOCATE (FULLY REDIRECTIVE); IMPACT ATTENUATORS, RELOCATE (SEVERE USE); or IMPACT ATTENUATORS, RELOCATE (NON-REDIRECTIVE); of the test level specified.

Regrading of slopes or approaches will be paid for according to Section 202 and/or Section 204 of the Standard Specifications.

INLET FILTERS (BDE)

Effective: August 1, 2003

Add the following to Article 280.02 of the Standard Specifications:

Add the following paragraph after the first paragraph of Article 280.04(c) of the Standard Specifications:

"When specified, drainage structures shall be protected with inlet filters. Inlet filters shall be installed either directly on the drainage structure or under the grate of the drainage structure resting on the lip of the frame. The fabric bag shall hang down into the drainage structure. Prior to ordering materials, the Contractor shall determine the size and shape of the various drainage structures being protected."

Revise Article 280.07(d) of the Standard Specifications to read:

"(d) Inlet and Pipe Protection. This work will be paid for at the contract unit price per each for INLET AND PIPE PROTECTION.

Protection of drainage structures with inlet filters will be paid for at the contract unit price per each for INLET FILTERS."

Add the following to Article 1081.15 of the Standard Specifications:

"(h) Inlet Filters. An inlet filter shall consist of a steel frame with a two piece geotextile fabric bag attached with a stainless steel band and locking cap that is suspended from the frame. A clean, used bag and a used steel frame in good condition meeting the approval of the Engineer may be substituted for new materials. Materials for the inlet filter assembly shall conform to the following requirements: (1) Frame Construction. Steel shall conform to Article 1006.04.

Frames designed to fit under a grate shall include an overflow feature that is welded to the frame's ring. The overflow feature shall be designed to allow full flow of water into the structure when the filter bag is full. The dimensions of the frame shall allow the drainage structure grate to fit into the inlet filter assembly frame opening. The assembly frame shall rest on the inside lip of the drainage structure frame for the full variety of existing and proposed drainage structure frames that are present on this contract. The inlet filter assembly frame shall not cause the drainage structure grate to extend higher than 6 mm (1/4 in.) above the drainage structure frame.

- (2) Grate Lock. When the inlet is located in a traffic lane, a grate lock shall be used to secure the grate to the frame. The grate lock shall conform to the manufacturer's requirements for materials and installation.
- (3) Geotextile Fabric Bag. The sediment bag shall be constructed of an inner filter bag and an outer reinforcement bag.
 - a. Inner Filter Bag. The inner filter bag shall be constructed of a polypropylene geotextile fabric with a minimum silt and debris capacity of 0.06 cu m (2.0 cu ft). The bag shall conform to the following requirements:

| Inner Filter Bag | | | |
|-------------------------|-------------|-------------------------------|--|
| Material Property | Test Method | Minimum Avg. Roll Value | |
| Grab Tensile Strength | ASTM D 4632 | 45 kg (100 lb) | |
| Grab Tensile Elongation | ASTM D 4632 | 50% | |
| Puncture Strength | ASTM D 4833 | 29 kg (65 lb) | |
| Trapezoidal Tear | ASTM D 4533 | 20 kg (45 lb) | |
| UV Resistance | ASTM D 4355 | 70% at 500 hours | |
| Actual Open Size | ASTM D 1420 | 212 μm (No. 70 sieve US) | |
| Permittivity | ASTM D 4491 | 2.0/sec | |
| Water Flow Rate | ASTM D 4491 | 5900 Lpm/sq m (145 gpm/sq ft) | |

b. Outer Reinforcement Bag. The outer reinforcement bag shall be constructed of polyester mesh material that conforms to the following requirements:

| Outer Reinforcement Bag | | | |
|-------------------------|-------------|----------------------------------|--|
| Material Property | Test Method | Value | |
| Content | ASTM D 629 | Polyester | |
| Weight | ASTM D 3776 | 155 g/sq m (4.55 oz/sq yd) ±15% | |
| Whales (holes) | ASTM D 3887 | 7.5 ± 2 holes/25 mm (1 in.) | |
| Chorses (holes) | ASTM D 3887 | 15.5 ± 2holes/25 mm (1 in.) | |
| Instronball Burst | ASTM D 3887 | 830 kPa (120 psi) min. | |
| Thickness | ASTM D 1777 | 1.0 ± 0.1 mm (0.040 ± 0.005 in.) | |

(4) Certification. The manufacturer shall furnish a certification with each shipment of inlet filters, stating the amount of product furnished, and that the material complies with these requirements."

MULCHING SEEDED AREAS (BDE)

Effective: January 1, 2005

Delete Article 251.02(a) of the Standard Specifications.

Add the following to Article 251.02 of the Standard Specifications:

Delete Article 251.03(b)(1) of the Standard Specifications.

Add the following to Article 251.03 of the Standard Specifications:

"(d) Method 4. This method shall consist of applying compost combined with a performance additive designed to bind/stabilize the compost. The compost/performance additive mixture shall be applied to the surface of the slope using a pneumatic blower at a depth of 50 mm (2 in.)."

Revise the first sentence of the first paragraph of Article 251.06(b) of the Standard Specifications to read:

"Mulch Methods 1, 2, 3, and 4 will be measured for payment in hectares (acres) of surface area mulched."

Revise Article 251.07 of the Standard Specifications to read:

"251.07 Basis of Payment. This work will be paid for at the contract unit price per hectare (acre) for MULCH, METHOD 1; MULCH, METHOD 2; MULCH, METHOD 3; or MULCH, METHOD 4; and at the contract unit price per square meter (square yard) for EROSION CONTROL BLANKET or HEAVY DUTY EROSION CONTROL BLANKET."

Add the following after the second paragraph of Article 1081.05(b) of the Standard Specifications:

"Chemical Compost Binder. Chemical compost binder shall be a commercially available product specifically recommended by the manufacturer for use as a compost stabilizer.

The compost binder shall be nonstaining and nontoxic to vegetation and the environment. It shall disperse evenly and rapidly and remain in suspension when agitated in water.

Prior to use of the compost binder, the Contractor shall submit a notarized certification by the manufacturer stating that it meets these requirements. Chemical compost binder shall be packaged, stored, and shipped according to the manufacturer's recommendations with the net quantity plainly shown on each package or container."

NOTCHED WEDGE LONGITUDINAL JOINT (BDE)

Effective: July 1, 2004

<u>Description</u>. This work shall consist of constructing a notched wedge longitudinal joint between successive passes of bituminous concrete binder course that is placed in 57 mm (2 1/4 in.) or greater lifts on pavement that is open to traffic.

The notched wedge longitudinal joint shall consist of a 25 to 38 mm (1 to 1 1/2 in.) vertical notch at the centerline or lane line, a 230 to 300 mm (9 to 12 in.) uniform taper extending into the open lane, and a second 25 to 38 mm (1 to 1 1/2 in.) vertical notch (see Figure 1).

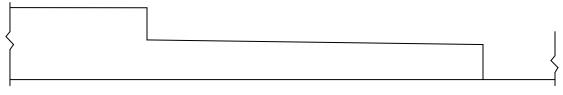


Figure 1

Equipment. Equipment shall meet the following requirements:

- a) Strike Off Device. The strike off device shall produce the notches and wedge of the joint and shall be adjustable. The device shall be attached to the paver and shall not restrict operation of the main screed.
- b) Wedge Roller. The wedge roller shall have a minimum diameter of 300 mm (12 in.), a minimum weight of 9 N/mm (50 lb/in.) of width, and a width equal to the wedge. The roller shall be attached to the paver.

CONSTRUCTION REQUIREMENTS

<u>Joint Construction</u>. The notched wedge longitudinal joint shall be formed by the strike off device on the paver. The wedge shall then be compacted by the joint roller.

<u>Compaction</u>. Initial compaction of the wedge shall be as close to final density as possible. Final density requirements of the entire binder mat, including the wedge, shall remain unchanged.

<u>Prime Coat</u>. Immediately prior to placing the adjacent lift of binder, the bituminous material specified for the mainline prime coat shall be applied to the entire face of the notched wedge longitudinal joint. The material shall be uniformly applied at a rate of 0.2 to 0.5 L/sq m (0.05 to 0.1 gal/sq yd).

<u>Method of Measurement</u>. The notched wedge longitudinal joint will not be measured for payment.

The prime coat will be measured for payment according to Article 406.23 of the Standard Specifications.

<u>Basis of Payment</u>. The work of constructing the notched wedge longitudinal joint will not be paid for separately but shall be considered as included in the cost of the bituminous concrete binder course being constructed.

The prime coat will be paid for according to Article 406.24 of the Standard Specifications.

PARTIAL PAYMENTS (BDE)

Effective: September 1, 2003

Revise Article 109.07 of the Standard Specifications to read:

"109.07 Partial Payments. Partial payments will be made as follows:

(a) Progress Payments. At least once each month, the Engineer will make a written estimate of the amount of work performed in accordance with the contract, and the value thereof at the contract unit prices. The amount of the estimate approved as due for payment will be vouchered by the Department and presented to the State Comptroller for payment. No amount less than \$1000.00 will be approved for payment other than the final payment.

The failure to perform any requirement, obligation, or term of the contract by the Contractor shall be reason for withholding any progress payments until the Department determines that compliance has been achieved. Furthermore, progress payments may be reduced by liens filed pursuant to Section 23(c) of the Mechanics Lien Act, 770 ILCS 60/23(c).

(b) Material Allowances. At the discretion of the Department, payment may be made for materials, prior to their use in the work, when satisfactory evidence is presented by the Contractor. Satisfactory evidence includes justification for the allowance (to expedite the work, meet project schedules, regional or national material shortages, etc.), documentation of material and transportation costs, and evidence that such material is properly stored on the project or at a secure location acceptable and accessible to the Department.

Material allowances will be considered only for nonperishable materials when the cost, including transportation, exceeds \$10,000 and such materials are not expected to be utilized within 60 days of the request for the allowance. For contracts valued under \$500,000, the minimum \$10,000 requirement may be met by combining the principal (material) product of no more than two contract items. An exception to this two item limitation may be considered for any contract regardless of value for items in which material (products) are similar except for type and/or size.

Material allowances shall not exceed the value of the contract items in which used and shall not include the cost of installation or related markups. Amounts paid by the Department for material allowances will be deducted from estimates due the Contractor as the material is used. Two-sided copies of the Contractor's cancelled checks for materials and transportation must be furnished to the Department within 60 days of payment of the allowances or the amounts will be reclaimed by the Department."

PAVEMENT THICKNESS DETERMINATION FOR PAYMENT (BDE)

Effective: April 1, 1999 Revised: January 1, 2004

<u>Description</u>. This work shall consist of determining pavement thickness for payment for full depth bituminous concrete and all pcc pavements. Pavement pay items that individually contain at least 840 sq m (1000 sq yd) of contiguous pavement will be subject to this Special Provision with the following exclusions: temporary pavements; variable width pavement; radius returns and side streets less than 125 m (400 ft) in length; and turn lanes of constant width less than 125 m (400 ft) in length. The areas of pavement excluded from the pay adjustment as described in this Special Provision will be cored according to Article 407.10 of the Standard Specifications. Temporary pavements are defined as pavements constructed and removed under this contract.

<u>Materials</u>. Rapid set materials shall be obtained from the Department's approved list of Packaged, Dry, Rapid Hardening Cementitous Materials For Concrete Repairs. Coarse aggregate may be added to the mortar if allowed by the manufacturer's instructions on the package. Mixing shall be according to the manufacture's recommendations.

<u>Equipment</u>. Cores shall be taken utilizing an approved coring machine. The cores shall have a diameter of 50 mm (2 in.). The cores shall be measured utilizing an approved measuring device.

CONSTRUCTION REQUIREMENTS

<u>Tolerance in Thickness</u>. Determination of the pavement thickness shall be performed after the pavement surface tests and all corrective grinding are complete according to Article 407.09 of the Standard Specifications. Adjustments made in the contract unit price for pavement thickness will be in addition to and independent of those made for the Profile Index.

The pavement will be divided into approximately equal lots of not more than 1500 m (5000 ft) in length. When the length of a continuous strip of pavement is less than 1500 m (5000 ft), these short lengths of pavement, ramps, turn lanes, and other short sections of continuous pavement shall be grouped together to form lots of approximately 1500 m (5000 ft) in length. Short segments between structures will be measured continuously with the structure segments omitted. Each lot will be subdivided into ten equal sublots. The width of a sublot and lot will be the width from the pavement edge to the adjacent lane line, from one lane line to the next, or between pavement edges for single-lane pavements.

Fifty millimeter (Two inch) cores shall be taken from the pavement by the Contractor at random locations selected by the Engineer. When computing the thickness of a lot, one core will be taken per sublot. Core locations will be specified by the Engineer prior to beginning the coring operations.

The Contractor and the Engineer shall witness the coring operations, the measurement, and recording of the cores. Core measurements will be determined immediately upon removal from the core bit and prior to moving to the next core location. Upon concurrence of the length, the core samples may be discarded.

<u>Patching Holes.</u> Upon completion of coring, all core holes shall be filled with a rapid set mortar or concrete. Only enough water to permit placement and consolidation by rodding shall be used, and the material shall be struck-off flush with the adjacent pavement.

For a rapid set mortar mixture, one part packaged rapid set cement shall be combined with two parts fine aggregate, by volume; or a packaged rapid set mortar shall be used. For a rapid set concrete mixture, a packaged rapid set mortar shall be combined with coarse aggregate according to the manufacturer's instructions or a packaged rapid set concrete shall be used. Mixing of a rapid set mortar or concrete shall be according to the manufacturer's instructions.

Deficient Sublot. When the thickness of the core in a sublot is deficient by more than ten percent of plan thickness, the Contractor will have the option of taking three additional cores selected at random by the Engineer within the same sublot at the Contractor's expense. The thickness of the additional three cores will be averaged with the original core thickness. When the average thickness shows the sublot to be deficient by ten percent or less, no additional action is necessary. If the Contractor chooses not to take additional cores, the pavement in the sublot shall be removed and replaced at the Contractor's expense. When additional cores are taken and the average thickness of the additional cores show the sublot to be deficient by more than ten percent, the pavement in that sublot shall be removed and replaced at the Contractor's expense. When requested in writing by the Contractor, the Engineer, at his/her option, may permit in writing such thin pavement to remain in place. For Bituminous Concrete Pavement (Full Depth) allowed to remain in place, additional lift(s) may be placed, at the Contractor's expense, to bring the deficient pavement to plan thickness when the Engineer determines grade control conditions will permit such lift(s). The material thickness(es), areas to be overlaid, and method of placement used for additional lift(s) will be approved by the Engineer. When the thin pavement is removed and replaced or additional lifts are placed, the replacement pavement will be retested for thickness at the Contractor's expense. When the thin payement is left in place and no additional lift(s) are placed, no payment will be made for the deficient payement sublot. The thickness of the original core taken in the sublot will be used in determining the payment for the entire lot and no adjustment to the pay factor will be made for any corrective action taken.

<u>Deficient Lot</u>. After analyzing the cores, the Percent Within Limits will be calculated. A lot of pavement represented by the Percent Within Limits (PWL) of 60 percent or less, shall be removed and replaced at the Contractor's expense. When requested in writing by the Contractor, the Engineer, at his/her option, may permit in writing such pavement to remain in place. For Bituminous Concrete Pavement (Full Depth), allowed to remain in place, additional lift(s) may be placed, at the Contractor's expense, to bring the deficient pavement to plan thickness when the Engineer determines grade control conditions will permit such lift(s). The material, thickness(es), areas to be overlaid and method of placement used for the additional lift(s) will be approved by the Engineer. After either corrective action, the Contractor shall core the lot according to the "Coring Procedures" at no additional cost to the Department. The PWL will then be recalculated for the lot, however, the pay factor for the lot will be a maximum of 100 percent. When requested in writing by the Contractor, the Engineer, at his/her option, may permit in writing, the lot to remain in place. When the lot is left in place and no additional lifts are placed the pay factor for the lot will be based on the calculated PWL.

Right of Discovery. When the Engineer has reason to believe the random core selection process will not accurately represent the true conditions of the work, he/she may order cores in addition to those specified. The additional cores shall be taken at specific locations determined by the Engineer. The Engineer will provide notice to the Contractor containing an explanation of the reasons for his/her action. These additional cores and locations will be determined prior to commencement of coring operations. When the additional cores show the pavement to be deficient by more than ten percent, additional cores shall be taken at locations determined by the Engineer to determine the limits of the deficient pavement area. The deficient pavement area will be defined as the area between two acceptable cores. An acceptable core is a core with a thickness of 90 percent or more of plan thickness. The defined pavement area shall be removed and replaced at the Contractor's expense. When requested by the Contractor, the Engineer, at his/her option, may permit in writing such thin pavement to remain in place. On Bituminous Concrete Pavement (Full Depth) allowed to remain in place, additional lift(s) may be placed to bring the deficient pavement to plan thickness when the Engineer determines that grade control conditions will permit such lift(s). The material, thickness(es), areas to be overlaid and method of placement for the additional lift(s) will be approved by the Engineer. When the thin pavement is removed and replaced or additional lifts are placed, the replacement pavement will be retested for thickness at the Contractor's expense. When the thin pavement is left in place and no additional lift(s) are placed, no payment will be made for the deficient payement. When the additional cores show the pavement to be deficient by ten percent or less the additional cores will be paid for according to Article 109.04. When the additional cores show the pavement to be deficient by more than ten percent the additional cores taken in the deficient area shall be at the Contractor's expense.

<u>Profile Index Adjustment</u>. After any section of pavement is removed and replaced or any additional lifts are added, the corrected areas shall be tested for pavement smoothness and any necessary Profile Index adjustments and/or corrections will be made based on these final profile readings. Such surface testing shall be performed at the Contractor's expense.

Core Analysis. Cores will be analyzed according to the following:

(a) Definition:

x_i = Individual values (core lengths) under consideration

n = Number of individual values under consideration

(10 per lot)

x = Average of the values under consideration

LSL = Lower Specification Limit (LSL = 0.98 plan thickness for pavement)

 Q_L = Lower Quality Index

S = Sample Standard Deviation

PWL = Percent Within Limits

Determine x for the lot to the nearest two decimal places.

Compute the sample standard deviation to the nearest three decimal places using:

$$S = \sqrt{\frac{\sum (x_i - \overline{x})^2}{n-1}} \quad \text{where} \quad \Sigma (x_i - \overline{x})^2 = (x_1 - \overline{x})^2 + (x_2 - \overline{x})^2 + \dots + (x_{10} - \overline{x})^2$$

Determine the Lower Quality Index to the nearest two decimal places using:

$$Q_{L} = \frac{\left(\bar{x} - LSL\right)}{S}$$

Determine the percentage that will fall above the Lower Specification Limit (LSL) by going to the attached Table and utilizing calculated Q_L . Read the appropriate PWL value from the Table. For Q_L values less than zero the value shown in the table must be subtracted from 100 to obtain PWL.

<u>Pay Adjustment</u>. The following pay adjustment equation will be used to determine (to the nearest two decimal places) the pay factor for each lot.

Pay Factor (PF) in percent = 55 + 0.5 (PWL)

If \bar{x} for a lot is less than the plan thickness, the maximum pay factor for that lot will be 100 percent.

<u>Total Payment</u>. The payment will be based on the appropriate pay items in Sections 407, 420, and 421. The final payment will be adjusted according to the following equation:

Total Payment = TPF[CUP (TOTPAVT - DEFPAVT)]

TPF = Total Pay Factor
CUP = Contract Unit Price
TOTPAVT = Area of Pavement Subject to Coring
DEFPAVT = Area of Deficient Pavement

The TPF for the entire pavement will be the average of the PF for all the lots, however, not more than 102 percent of plan quantity will be paid.

Deficient pavement is defined as an area of pavement represented by a sublot deficient by more than 10 percent which is left in place with no additional thickness added.

All work involved in determining the total payment will be included in the contract unit prices of the pay items involved.

| Percent Within Limits | | | | | | | |
|--|--------------------------------------|--|--------------------------------------|--|--------------------------------------|--|--------------------------------------|
| Quality Index (Q _L)* | Percent Within Limits (PWL) |
| 0.00 | 50.00 | 0.40 | 65.07 | 0.80 | 78.43 | 1.20 | 88.76 |
| 0.01 | 50.38 | 0.41 | 65.43 | 0.81 | 78.72 | 1.21 | 88.97 |
| 0.02 | 50.77 | 0.42 | 65.79 | 0.82 | 79.02 | 1.22 | 89.17 |
| 0.03 | 51.15 | 0.43 | 66.15 | 0.83 | 79.31 | 1.23 | 89.38 |
| 0.04 | 51.54 | 0.44 | 66.51 | 0.84 | 79.61 | 1.24 | 89.58 |
| 0.05 | 51.92 | 0.45 | 66.87 | 0.85 | 79.90 | 1.25 | 89.79 |
| 0.06 | 52.30 | 0.46 | 67.22 | 0.86 | 80.19 | 1.26 | 89.99 |
| 0.07 | 52.69 | 0.47 | 67.57 | 0.87 | 80.47 | 1.27 | 90.19 |
| 0.08 | 53.07 | 0.48 | 67.93 | 0.88 | 80.76 | 1.28 | 90.38 |
| 0.09 | 53.46 | 0.49 | 68.28 | 0.89 | 81.04 | 1.29 | 90.58 |
| 0.10 | 53.84 | 0.50 | 68.63 | 0.90 | 81.33 | 1.30 | 90.78 |
| 0.11 | 54.22 | 0.51 | 68.98 | 0.91 | 81.61 | 1.31 | 90.96 |
| 0.12 | 54.60 | 0.52 | 69.32 | 0.92 | 81.88 | 1.32 | 91.15 |
| 0.13 | 54.99 | 0.53 | 69.67 | 0.93 | 82.16 | 1.33 | 91.33 |
| 0.14 | 55.37 | 0.54 | 70.01 | 0.94 | 82.43 | 1.34 | 91.52 |
| 0.15 | 55.75 | 0.55 | 70.36 | 0.95 | 82.71 | 1.35 | 91.70 |
| 0.16 | 56.13 | 0.56 | 70.70 | 0.96 | 82.97 | 1.36 | 91.87 |
| 0.17 | 56.51 | 0.57 | 71.04 | 0.97 | 83.24 | 1.37 | 92.04 |
| 0.18 | 56.89 | 0.58 | 71.38 | 0.98 | 83.50 | 1.38 | 92.22 |
| 0.19 | 57.27 | 0.59 | 71.72 | 0.99 | 83.77 | 1.39 | 92.39 |
| 0.20 | 57.65 | 0.60 | 72.06 | 1.00 | 84.03 | 1.40 | 92.56 |
| 0.21 | 58.03 | 0.61 | 72.39 | 1.01 | 84.28 | 1.41 | 92.72 |
| 0.22 | 58.40 | 0.62 | 72.72 | 1.02 | 84.53 | 1.42 | 92.88 |
| 0.23 | 58.78 | 0.63 | 73.06 | 1.03 | 84.79 | 1.43 | 93.05 |
| 0.24 | 59.15 | 0.64 | 73.39 | 1.04 | 85.04 | 1.44 | 93.21 |
| 0.25 | 59.53 | 0.65 | 73.72 | 1.05 | 85.29 | 1.45 | 93.37 |
| 0.26 | 59.90 | 0.66 | 74.04 | 1.06 | 85.53 | 1.46 | 93.52 |
| 0.27 | 60.28 | 0.67 | 74.36 | 1.07 | 85.77 | 1.47 | 93.67 |
| 0.28 | 60.65 | 0.68 | 74.69 | 1.08 | 86.02 | 1.48 | 93.83 |
| 0.29 | 61.03 | 0.69 | 75.01 | 1.09 | 86.26 | 1.49 | 93.98 |
| 0.30 | 61.40 | 0.70 | 75.33 | 1.10 | 86.50 | 1.50 | 94.13 |
| 0.31 | 61.77 | 0.71 | 75.64 | 1.11 | 86.73 | 1.51 | 94.27 |
| 0.32 | 62.14 | 0.72 | 75.96 | 1.12 | 86.96 | 1.52 | 94.41 |
| 0.33 | 62.51 | 0.73 | 76.27 | 1.13 | 87.20 | 1.53 | 94.54 |
| 0.34 | 62.88 | 0.74 | 76.59 | 1.14 | 87.43 | 1.54 | 94.68 |
| 0.35 | 63.25 | 0.75 | 76.90 | 1.15 | 87.66 | 1.55 | 94.82 |
| 0.36 | 63.61 | 0.76 | 77.21 | 1.16 | 87.88 | 1.56 | 94.95 |
| 0.37 | 63.98 | 0.77 | 77.51 | 1.17 | 88.10 | 1.57 | 95.08 |
| 0.38 | 64.34 | 0.78 | 77.82 | 1.18 | 88.32 | 1.58 | 95.20 |
| 0.39 | 64.71 | 0.79 | 78.12 | 1.19 | 88.54 | 1.59 | 95.33 |

^{*}For Q_L values less than zero, subtract the table value from 100 to obtain PWL

| $ \begin{array}{c ccccccccccccccccccccccccccccccccccc$ | nin its |
|---|------------|
| Index Limits Index Limits Index Limit | its |
| | |
| $(Q_L)^*$ (PWL) $(Q_L)^*$ (PWL) $(Q_L)^*$ (PWL) | (L) |
| | |
| 1.60 95.46 2.00 98.83 2.40 99.8 | RQ |
| 1.61 95.58 2.01 98.88 2.41 99.9 | |
| 1.62 95.70 2.02 98.92 2.42 99.9 | |
| 1.63 95.81 2.03 98.97 2.43 99.9 | 91 |
| 1.64 95.93 2.04 99.01 2.44 99.9 | 92 |
| 1.65 96.05 2.05 99.06 2.45 99.9 | 73 |
| 1.66 96.16 2.06 99.10 2.46 99.5 | |
| 1.67 96.27 2.07 99.14 2.47 99.5 | |
| 1.68 96.37 2.08 99.18 2.48 99.9 | |
| 1.69 96.48 2.09 99.22 2.49 99.9 | - |
| 4.70 00.70 0.40 00.00 0.70 | |
| 1.70 96.59 2.10 99.26 2.50 99.5 1.71 96.69 2.11 99.29 2.51 99.5 | |
| 1.71 96.69 2.11 99.29 2.51 99.8 1.72 96.78 2.12 99.32 2.52 99.8 | |
| 1.72 96.76 2.12 99.32 2.52 99.8 1.73 96.88 2.13 99.36 2.53 99.8 | |
| 1.74 96.97 2.14 99.39 2.54 99.5 | |
| | |
| 1.75 97.07 2.15 99.42 2.55 99.9 | |
| 1.76 97.16 2.16 99.45 2.56 99.9 | - |
| 1.77 97.25 2.17 99.48 2.57 99.9 | |
| 1.78 97.33 2.18 99.50 2.58 99.5 | |
| 1.79 97.42 2.19 99.53 2.59 99.8 | 99 |
| 1.80 97.51 2.20 99.56 2.60 99.9 | 99 |
| 1.81 97.59 2.21 99.58 2.61 99.9 | 99 |
| 1.82 97.67 2.22 99.61 2.62 99.9 | |
| 1.83 97.75 2.23 99.63 2.63 100. | |
| 1.84 97.83 2.22 99.66 2.64 100. | 00 |
| 1.85 97.91 2.25 99.68 > 2.65 100. | 00 |
| 1.86 97.98 2.26 99.70 | |
| 1.87 98.05 2.27 99.72 | |
| 1.88 98.11 2.28 99.73 | |
| 1.89 98.18 2.29 99.75 | |
| 1.90 98.25 2.30 99.77 | |
| 1.91 98.31 2.31 99.78 | |
| 1.92 98.37 2.32 99.80 | |
| 1.93 98.44 2.33 99.81 | |
| 1.94 98.50 2.34 99.83 | |
| 1.95 98.56 2.35 99.84 | |
| 1.96 98.61 2.36 99.85 | |
| 1.97 98.67 2.37 99.86 | |
| 1.98 98.72 2.38 99.87 | |
| 1.99 98.78 2.39 99.88 | |

^{*}For Q_L values less than zero, subtract the table value from 100 to obtain PWL

PAYMENTS TO SUBCONTRACTORS (BDE)

Effective: June 1, 2000 Revised: September 1, 2003

Federal regulations found at 49 CFR §26.29 mandate the Department to establish a contract clause to require Contractors to pay subcontractors for satisfactory performance of their subcontracts no later than 30 days from the receipt of each payment made to the Contractor.

State law addresses the timing of payments to be made to subcontractors. Section 7 of the Prompt Payment Act, 30 ILCS 540/7, generally requires that when a Contractor receives any payment from the Department, the Contractor is required to make corresponding, proportional payments to each subcontractor performing work within 15 calendar days after receipt of the state payment. Section 7 of the State Prompt Payment Act further provides that interest in the amount of 2% per month, in addition to the payment due, shall be paid to any subcontractor by the Contractor if the payment required by the Act is withheld or delayed without reasonable cause. The Act also provides that the time for payment required and the calculation of any interest due applies to transactions between subcontractors and lower-tier subcontractors throughout the contracting chain.

This Special Provision establishes the required federal contract clause, and adopts the 15 calendar day requirement of the Act for purposes of compliance with the federal regulation regarding payments to subcontractors. This contract is subject to the following payment obligations.

As progress payments are made to the Contractor in accordance with Article 109.07 of the Standard Specifications for Road and Bridge Construction, the Contractor shall make a corresponding partial payment within 15 calendar days to each subcontractor in proportion to the work satisfactorily completed by each subcontractor. The proportionate amount of partial payment due to each subcontractor shall be determined by the quantities measured or otherwise determined as eligible for payment by the Department and included in the progress payment to the Contractor. Subcontractors shall be paid in full within 15 calendar days after the subcontractor's work has been satisfactorily completed. The Contractor shall hold no retainage from the subcontractors.

This Special Provision does not create any rights in favor of any subcontractor against the State of Illinois or authorize any cause of action against the State of Illinois on account of any payment, nonpayment, delayed payment or interest claimed by application of the State Prompt Payment Act. The Department will neither determine the reasonableness of any cause for delay of payment nor enforce any claim to payment, including interest. Moreover, the Department will not approve any delay or postponement of the 15 day requirement. State law creates remedies available to any subcontractor or material supplier, regardless of tier, who has not been paid for work properly performed or material furnished. These remedies are a lien against public funds set forth in Section 23(c) of the Mechanics Lien Act, 770 ILCS 60/23(c), and a recovery on the Contractor's payment bond in accordance with the Public Construction Bond Act, 30 ILCS 550.

PAYROLLS AND PAYROLL RECORDS (BDE)

Effective: August 10, 2005

<u>FEDERAL AID CONTRACTS</u>. Add the following State of Illinois requirements to the Federal requirements contained in Section V of Form FHWA-1273:

"The payroll records shall include each worker's name, address, telephone number, social security number, classification, rate of pay, number of hours worked each day, starting and ending times of work each day, total hours worked each week, itemized deductions made, and actual wages paid.

The Contractor and each subcontractor shall submit payroll records to the Engineer each week from the start to the completion of their respective work. The submittals shall be on the Department's form SBE 48, or an approved facsimile. When there has been no activity during a work week, a payroll record shall still be submitted with the appropriate box ("No Work", "Suspended", or "Complete") checked on the form."

<u>STATE CONTRACTS</u>. Revise Section IV of Check Sheet #5 of the Recurring Special Provisions to read:

"IV. COMPLIANCE WITH THE PREVAILING WAGE ACT

- 1. Prevailing Wages. All wages paid by the Contractor and each subcontractor shall be in compliance with The Prevailing Wage Act (820 ILCS 130), as amended, except where a prevailing wage violates a federal law, order, or ruling, the rate conforming to the federal law, order, or ruling shall govern. The Contractor shall be responsible to notify each subcontractor of the wage rates set forth in this contract and any revisions thereto. If the Department of Labor revises the wage rates, the Contractor will not be allowed additional compensation on account of said revisions.
- 2. Payroll Records. The Contractor and each subcontractor shall make and keep, for a period of three years from the date of completion of this contract, records of the wages paid to his/her workers. The payroll records shall include each worker's name, address, telephone number, social security number, classification, rate of pay, number of hours worked each day, starting and ending times of work each day, total hours worked each week, itemized deductions made, and actual wages paid. Upon two business days' notice, these records shall be available, at all reasonable hours at a location within the State, for inspection by the Department or the Department of Labor.
- 3. Submission of Payroll Records. The Contractor and each subcontractor shall submit payroll records to the Engineer each week from the start to the completion of their respective work. The submittals shall be on the Department's form SBE 48, or an approved facsimile. When there has been no activity during a work week, a payroll record shall still be submitted with the appropriate box ("No Work", "Suspended", or "Complete") checked on the form.

Each submittal shall be accompanied by a statement signed by the Contractor or subcontractor which avers that: (i) such records are true and accurate; (ii) the hourly rate paid to each worker is not less than the general prevailing rate of hourly wages required by the Act; and (iii) the Contractor or subcontractor is aware that filing a payroll record that he/she knows to be false is a Class B misdemeanor.

4. Employee Interviews. The Contractor and each subcontractor shall permit his/her employees to be interviewed on the job, during working hours, by compliance investigators of the Department or the Department of Labor."

PERSONAL PROTECTIVE EQUIPMENT (BDE)

Effective: July 1, 2004

All personnel, excluding flaggers, working outside of a vehicle (car or truck) within 7.6 m (25 ft) of pavement open to traffic shall wear a fluorescent orange, fluorescent yellow/green or a combination of fluorescent orange and fluorescent yellow/.green vest meeting the requirements of the American National Standards Institute specification ANSI/ISEA 107-1999 for Conspicuity Class 2 garments. Other types of garments may be substituted for the vest as long as the garments have manufacturers tags identifying them as meeting the ANSI Class 2 requirement.

PLASTIC BLOCKOUTS FOR GUARDRAIL (BDE)

Effective: November 1, 2004

Add the following to Article 630.02 of the Standard Specifications:

"(h) Plastic Blockouts (Note 1.)

Note 1. Plastic blockouts, 150 mm (6 in.) deep, may be used in lieu of 150 mm (6 in.) deep wood block-outs for steel plate beam guardrail. The plastic blockouts shall be on the Department's approved list."

POLYUREA PAVEMENT MARKING (BDE)

Effective: April 1, 2004

Description. This work shall consist of furnishing and applying pavement marking lines.

The type of polyurea pavement marking applied will be determined by the type of reflective media used. Polyurea Pavement Marking Type I shall use glass beads as a reflective media. Ployurea Pavement Marking Type II shall use a combination of composite reflective elements and glass beads as a reflective media.

Polyurea-based liquid pavement markings shall only be applied by Contractors on the list of Approved Polyurea Contractors maintained by the Engineer of Operations and in effect on the date of advertisement for bids.

Materials. Materials shall meet the following requirements:

- (a) Polyurea Pavement Marking. The polyurea pavement marking material shall consist of 100 percent solid two part system formulated and designed to provide a simple volumetric mixing ratio of two components (must be two or three volumes of Part A to one volume of Part B). No volatile or polluting solvents or fillers will be allowed.
- (b) Pigmentation. The pigment content by weight of component A shall be determined by low temperature ashing according to ASTM D 3723. The pigment content shall not vary more than ± two percent from the pigment content of the original qualified paint.

White Pigment shall be Titanium Dioxide meeting ASTM D 476 Type II, Rutile.

Yellow Pigment shall be an Organic Yellow and contain no heavy metals.

- (c) Environmental. Upon heating to application temperature, the material shall not exude fumes which are toxic or injurious to persons or property.
- (d) Daylight Reflectance. The daylight directional reflectance of the cured polyurea material (without reflective media) shall be a minimum of 80 percent (white) and 50 percent (yellow) relative to magnesium oxide when tested using a color spectrophotometer with a 45 degrees circumferential /zero degrees geometry, illuminant C, and two degrees observer angle. The color instrument shall measure the visible spectrum from 380 to 720 nm with a wavelength measurement interval and spectral bandpass of 10 nm. In addition, the color of the yellow polyurea shall visually match Color Number 33538 of Federal Standard 595a with chromaticity limits as follows:

| X | 0.490 | 0.475 | 0.485 | 0.539 |
|---|-------|-------|-------|-------|
| Υ | 0.470 | 0.438 | 0.425 | 0.456 |

(e) Weathering Resistance. The polyurea marking material, when mixed in the proper ratio and applied at 0.35 to 0.41 mm (14 to 16 mils) wet film thickness to an aluminum alloy panel (Federal Test Std. No. 141, Method 2013) and allowed to cure for 72 hours at room temperature, shall be subjected to accelerated weathering for 75 hours. The accelerated weathering shall be completed by using the light and water exposure apparatus (fluorescent UV - condensation type) and tested according to ASTM G 53.

The cycle shall consist of four hours UV exposure at 50 °C (122 °F) and four hours of condensation at 40 °C (104 °F). UVB 313 bulbs shall be used. At the end of the exposure period, the material shall show no substantial change in color or gloss.

- (f) Dry Time. The polyurea pavement marking material, when mixed in the proper ratio and applied at 0.35 to 0.41 mm (14 to 16 mils) wet film thickness and with the proper saturation of reflective media, shall exhibit a no-tracking time of ten minutes or less when tested according to ASTM D 711.
- (g) Adhesion. The catalyzed polyurea pavement marking materials when applied to a 100 x 100 x 50 mm (4 x 4 x 2 in.) concrete block, shall have a degree of adhesion which results in a 100 percent concrete failure in the performance of this test.

The concrete block shall be brushed on one side and have a minimum strength of 24,100 kPa (3500 psi). A 50 mm (2 in.) square film of the mixed polyurea shall be applied to the brushed surface and allowed to cure for 72 hours at room temperature. A 50 mm (2 in.) square cube shall be affixed to the surface of the polyurea by means of an epoxy glue. After the glue has cured for 24 hours, the polyurea specimen shall be placed on a dynamic testing machine in such a fashion so that the specimen block is in a fixed position and the 50 mm (2 in.) cube (glued to the polyurea surface) is attached to the dynamometer head. Direct upward pressure shall be slowly applied until the polyurea system fails. The location of the break and the amount of concrete failure shall be recorded.

- (h) Hardness. The polyurea pavement marking materials when tested according to ASTM D 2240, shall have a shore D hardness of between 70 and 100. Films shall be cast on a rigid substrate at 0.35 to 0.41 mm (14 to 16 mils) in thickness and allowed to cure at room temperature for 72 hours before testing.
- (i) Abrasion. The abrasion resistance shall be evaluated according to ASTM D 4060 using a Taber Abrader with a 1,000 gram load and CS 17 wheels. The duration of the test shall be 1,000 cycles. The loss shall be calculated by difference and be less than 120 mgs. The tests shall be run on cured samples of polyurea material which have been applied at a film thickness of 0.35 to 0.41 mm (14 to 16 mils) to code S-16 stainless steel plates. The films shall be allowed to cure at room temperature for at least 72 hours and not more than 96 hours before testing.
- (j) Reflective Media. The reflective media shall meet the following requirements:
 - (1) Type I The glass beads shall meet the requirements of Article 1095.07 of the Standard Specifications and the following requirements:
 - a. First Drop Glass Beads The first drop glass beads shall be tested by the standard visual method of large glass spheres adopted by the Department. The beads shall have a silane coating and meet the following sieve requirements:

| Sieve | U.S. Standard | % Passing |
|---------|---------------|-------------|
| Size | Sieve Number | (By Weight) |
| 1.70 mm | 12 | 95-100 |
| 1.40 mm | 14 | 75-95 |
| 1.18 mm | 16 | 10-47 |
| 1.00 mm | 18 | 0-7 |
| 850 µm | 20 | 0-5 |

- b. Second Drop Glass Beads. The second drop glass beads shall meet the requirements of Article 1095.07 of the Standard Specifications for Type B.
- (2) Type II The combination of microcrystalline ceramic elements and glass beads shall meet the following requirements:
 - a. First Drop Glass Beads. The first drop glass beads shall meet the following requirements:
 - 1. Composition. The elements shall be composed of a titania opacified ceramic core having clear and or yellow tinted microcrystalline ceramic beads embedded to the outer surface.
 - Index of Refraction. All microcrystalline reflective elements embedded to the outer surface shall have an index of refraction of 1.8 when tested by the immersion method.

- 3. Acid Resistance. A sample of microcrystalline ceramic beads supplied by the manufacturer, shall show resistance to corrosion of their surface after exposure to a one percent solution (by weight) of sulfuric acid. Adding 5.7 ml (0.2 oz) of concentrated acid into the water shall make the one percent acid solution. This test shall be performed by taking a 25 x 50 mm (1 x 2 in.) sample and adhering it to the bottom of a glass tray and placing just enough acid solution to completely immerse the sample. The tray shall be covered with a piece of glass to prevent evaporation and allow the sample to be exposed for 24 hours under these conditions. The acid solution shall be decanted (do not rinse, touch, or otherwise disturb the bead surfaces) and the sample dried while adhered to the glass tray in a 66 °C (150 °F) oven for approximately 15 minutes. Microscope examination (20X) shall show no white (corroded) layer on the entire surface.
- b. Second Drop Glass Beads. The second drop glass beads shall meet the requirements of Article 1095.07 of the Standard Specifications for Type B or the following manufacturer's specification:
 - 1. Sieve Analysis. The glass beads shall meet the following sieve requirements:

| Sieve Size | U.S. Standard Sieve Number | % Passing (By Weight) |
|---------------|-------------------------------|--------------------------|
| 850 μm | 20 | 100 |
| 600 μm | 30 | 75-95 |
| 300 μm | 50 | 15-35 |
| 150 μm | 100 | 0-5 |

The manufacturer of the glass beads shall certify that the treatment of the glass beads meets the requirements of the polyurea manufacturer.

- 2. Imperfections. The surface of the glass beads shall be free of pits and scratches. The glass beads shall be spherical in shape and shall contain a maximum of 20 percent by weight of irregular shapes when tested by the standard method using a vibratile inclined glass plate as adopted by the Department.
- 3. Index of Refraction. The index of refraction of the glass beads shall be a minimum of 1.50 when tested by the immersion method at 25 °C (77 °F).
- (k) Packaging. Microcrystalline ceramic reflective elements and glass beads shall be delivered in approved moisture proof bags or weather resistant bulk boxes. Each carton shall be legibly marked with the manufacturer, specifications and type, lot number, and the month and year the microcrystalline ceramic reflective elements and/or glass beads were packaged. The letters and numbers used in the stencils shall be a minimum of 12.7 mm (1/2 in.) in height.
 - (1) Moisture Proof Bags. Moisture proof bags shall consist of at least five ply paper construction unless otherwise specified. Each bag shall contain 22.7 kg (50 lb) net.

- (2) Bulk Weather Resistance Boxes. Bulk weather resistance boxes shall conform to Federal Specification PPP-8-640D Class II or latest revision. Boxes are to be weather resistant, triple wall, fluted, corrugated-fiber board. Cartons shall be strapped with two metal straps. Straps shall surround the outside perimeter of the carton. The first strap shall be located approximately 50 mm (2 in.) from the bottom of the carton and the second strap shall be placed approximately in the middle of the carton. All cartons shall be shrink wrapped for protection from moisture. Cartons shall be lined with a minimum 4 mil polyester bag and meet Interstate Commerce Commission requirements. Cartons shall be approximately 1 x 1 m (38 x 38 in.), contain 910 kg (2000 lb) of microcrystalline ceramic reflective elements and/or glass beads and be supported on a wooden pallet with fiber straps.
- (I) Packaging. The material shall be shipped to the job site in substantial containers and shall be plainly marked with the manufacturer's name and address, the name and color of the material, date of manufacture, and batch number.
- (m) Verification. Prior to approval and use of the polyurea pavement marking materials, the manufacturer shall submit a notarized certification of an independent laboratory, together with the results of all tests, stating these materials meet the requirements as set forth herein. The certification test report shall state the lot tested, manufacturer's name, brand name of polyurea and date of manufacture. The certification shall be accompanied by one 1/2 L (1 pt) samples each of Part A and Part B. Samples shall be sent in the appropriate volumes for complete mixing of Part A and Part B.

After approval by the Department, certification by the polyurea manufacturer shall be submitted for each batch used. New independent laboratory certified test results and samples for testing by the Department shall be submitted any time the manufacturing process or paint formulation is changed. All costs of testing (other than tests conducted by the Department) shall be borne by the manufacturer.

- (n) Acceptance samples. Acceptance samples shall consist of one 1/2 L (1 pt) samples of Part A and Part B, of each lot of paint. Samples shall be sent in the appropriate volumes for complete mixing of Part A and Part B. The samples shall be submitted to the Department for testing, together with a manufacturer's certification. The certification shall state the formulation for the lot represented is essentially identical to that used for qualification testing. All, acceptance samples will be taken by a representative of the Department. The polyurea pavement marking materials shall not be used until tests are completed and they have met the requirements as set forth herein.
- (o) Material Retainage. The manufacturer shall retain the test sample for a minimum of 18 months.

Equipment. The polyurea pavement marking compounds shall be applied through equipment specifically designed to apply two component liquid materials, glass beads and/or reflective elements in a continuous and skip-line pattern. The two-component liquid materials shall be applied after being accurately metered and then mixed with a static mix tube or airless The static mixing tube or impingement mixing guns shall impingement mixing guns. accommodate plural component material systems that have a volumetric ratio of 2 to 1 or 3 to 1. This equipment shall produce the required amount of heat at the mixing head and gun tip and maintain those temperatures within the tolerances specified. The guns shall have the capacity to deliver materials from approximately 5.7 to 11.4 L/min (1.5 to 3 gal/min) to compensate for a typical range of application speeds of 10 to 13 km/h (6 to 8 mph). The accessories such as spray tip, mix chamber, and rod diameter shall be selected according to the manufacturer's specifications to achieve proper mixing and an acceptable spray pattern. The application equipment shall be maneuverable to the extent that straight lines can be followed and normal curves can be made in a true arc. This equipment shall also have as an integral part of the gun carriage, a high pressure air spray capable of cleaning the pavement immediately prior to making application.

The equipment shall be capable of spraying both yellow and white polyurea, according to the manufacturer's recommended proportions and be mounted on a truck of sufficient size and stability with an adequate power source to produce lines of uniform dimensions and prevent application failure. The truck shall have at least two polyurea tanks each of 415 L (110 gal) minimum capacity and be equipped with hydraulic systems and agitators. It shall be capable of placing stripes on the left and right sides and placing two lines on a three-line system simultaneously with either line in a solid or intermittent pattern, in yellow or white, and applying the appropriate reflective media according to manufacturer's recommendations. All guns shall be in full view of operations at all times. The equipment shall have a metering device to register the accumulated installed quantities for each gun, each day. Each vehicle shall include at least one operator who shall be a technical expert in equipment operations and polyurea application techniques. Certification of equipment shall be provided at the pre-construction conference.

The mobile applicator shall include the following features:

- (a) Material Reservoirs. The applicator shall provide individual material reservoirs, or space for the storage of Part A and Part B of the resin composition.
- (b) Heating Equipment. The applicator shall be equipped with heating equipment of sufficient capacity to maintain the individual resin components at the manufacturer's recommended temperature of ±2.8 °C (±5 °F) for spray application.
- (c) Dispensing Equipment. The applicator shall be equipped with glass bead and/or reflective element dispensing equipment. The applicator shall be capable of applying the glass beads and/or reflective elements at a rate and combination indicated by the manufacturer.
- (d) Volumetric Usage. The applicator shall be equipped with metering devices or pressure gauges on the proportioning pumps as well as stroke counters to monitor volumetric usage. Metering devices or pressure gauges and stroke counters shall be visible to the Engineer.
- (e) Pavement Marking Placement. The applicator shall be equipped with all the necessary spray equipment, mixers, compressors and other appurtenances to allow for the placement of reflectorized pavement markings in a simultaneous sequence of operations.

The Contractor shall provide an accurate temperature-measuring device(s) that shall be capable of measuring the pavement temperature prior to application of the material, the material temperature at the gun tip and the material temperature prior to mixing.

CONSTRUCTION REQUIREMENTS

<u>General</u>. The pavement shall be cleaned by a method approved by the Engineer to remove all dirt, grease, glaze or any other material that would reduce the adhesion of the markings with minimum or no damage to the pavement surface. New PCC pavements shall be air-blast-cleaned to remove all latents.

Widths, lengths, and shapes of the cleaned surface shall be of sufficient size to include the full area of the specified pavement marking to be placed.

The cleaning operation shall be a continuous moving operation process with minimum interruption to traffic.

Markings shall be applied to the cleaned surfaces on the same calendar day. If this cannot be accomplished, the surface shall be re-cleaned prior to applying the markings. No markings shall be applied until the Engineer approves the cleaning.

The pavement markings shall be applied to the cleaned road surface, during conditions of dry weather and subsequently dry pavement surfaces at a minimum uniform wet thickness of 0.4 mm (15 mils) according to the manufacturer's installation instructions. On new bituminous course surfaces the pavement markings shall be applied at a minimum uniform wet thickness of 0.5 mm (20 mils). The application of and combination of reflective media (glass beads and/or reflective elements) shall be applied at a rate specified by the manufacturer. At the time of installation the pavement surface temperature and the ambient temperature shall be above 4 °C (40 °F) and rising. The pavement markings shall not be applied if the pavement shows any visible signs of moisture or it is anticipated that damage causing moisture, such as rain showers, may occur during the installation and set periods. The Engineer will determine the atmospheric conditions and pavement surface conditions that produce satisfactory results.

Using the application equipment, the pavement markings shall be applied in the following manner, as a simultaneous operation:

- (a) The surface shall be air-blasted to remove any dirt and residue.
- (b) The resin shall be mixed and heated according to manufacturer's recommendations and sprayed onto the pavement surface.

The edge of the center line or lane line shall be offset a minimum distance of 50 mm (2 in.) from a longitudinal crack or joint. Edge lines shall be approximately 50 mm (2 in.) from the edge of pavement. The finished center and lane lines shall be straight, with the lateral deviation of any 3 m (10 ft) line not to exceed 25 mm (1 in.).

<u>Notification</u>. The Contractor shall notify the Engineer 72 hours prior to the placement of the markings in order that he/she can be present during the operation. At the time of notification, the Contractor shall provide the Engineer the manufacturer and lot numbers of polyurea and reflective media that will be used.

<u>Inspection</u>. The polyurea pavement markings will be inspected following installation according to Article 780.10 of the Standard Specifications, except, no later than December 15, and inspected following a winter performance period that extends 180 days from December 15.

<u>Method of Measurement</u>. This work will be measured for payment in place, in meters (feet). Double yellow lines will be measured as two separate lines.

<u>Basis of Payment</u>. This work will be paid for at the contract unit price per meter (foot) for POLYUREA PAVEMENT MARKING TYPE I – LINE of the line width specified or for POLYUREA PAVEMENT MARKING TYPE II – LINE of the line width specified.

PORTABLE CHANGEABLE MESSAGE SIGNS (BDE)

Effective: November 1, 1993 Revised: April 2, 2004

<u>Description</u>. This work shall consist of furnishing, placing, and maintaining changeable message sign(s) at the locations(s) shown on the plans or as directed by the Engineer.

The sign(s) shall be trailer mounted. The message panel shall be at least 2.1 m (7 ft) above the pavement, present a level appearance, and be capable of displaying up to eight characters in each of three lines at a time. Character height shall be 450 mm (18 in.).

The message panel shall be of either a bulb matrix or disc matrix design controlled by an onboard computer capable of storing a minimum of 99 programmed messages for instant recall. The computer shall be capable of being programmed to accept messages created by the operator via an alpha-numeric keyboard and able to flash any six messages in sequence. The message panel shall also be capable of being controlled by a computer from a remote location via a cellular linkage. The Contractor shall supply the modem, the cellular phone, and the necessary software to run the sign from a remote computer at a location designated by the Engineer. The Contractor shall promptly program and/or reprogram the computer to provide the messages as directed by the Engineer.

The message panel shall be visible from 400 m (1/4 mile) under both day and night conditions. The letters shall be legible from 250 m (750 ft).

The sign shall include automatic dimming for nighttime operation and a power supply capable of providing 24 hours of uninterrupted service.

The Contractor shall provide all preventive maintenance efforts s(he) deems necessary to achieve uninterrupted service. If service is interrupted for any cause and not restored within 24 hours, the Engineer will cause such work to be performed as may be necessary to provide this service. The cost of such work shall be borne by the Contractor or deducted from current or future compensation due the Contractor.

When the sign(s) are displaying messages, they shall be considered a traffic control device. At all times when no message is displayed, they shall be considered equipment.

<u>Basis of Payment</u>. When portable changeable message signs are shown on the Standard, this work will not be paid for separately but shall be considered as included in the cost of the Standard.

For all other portable changeable message signs, this work will be paid for at the contract unit price per calendar month for each sign as CHANGEABLE MESSAGE SIGN.

PORTLAND CEMENT (BDE)

Effective: January 1, 2005 Revised: November 1, 2005

Add the following paragraph after the last paragraph of Article 1001.01 of the Standard Specifications.

"For portland cement according to ASTM C 150, the bill of lading shall state if limestone has been added. The bill of lading shall also state that the limestone addition is not in excess of five percent by mass (weight) of the cement."

PORTLAND CEMENT CONCRETE (BDE)

Effective: November 1, 2002

Add the following paragraph after the fourth paragraph of Article 1103.01(b) of the Standard Specifications:

"The truck mixer shall be approved before use according to the Bureau of Materials and Physical Research's Policy Memorandum, "Approval of Concrete Plants and Delivery Trucks"."

Add the following paragraph after the first paragraph of Article 1103.01(c) of the Standard Specifications:

"The truck agitator shall be approved before use according to the Bureau of Materials and Physical Research's Policy Memorandum, "Approval of Concrete Plants and Delivery Trucks"."

Add the following paragraph after the first paragraph of Article 1103.01(d) of the Standard Specifications:

"The nonagitator truck shall be approved before use according to the Bureau of Materials and Physical Research's Policy Memorandum, "Approval of Concrete Plants and Delivery Trucks"."

Revise the first sentence of the first paragraph of Article 1103.02 of the Standard Specifications to read:

"The plant shall be approved before production begins according to the Bureau of Materials and Physical Research's Policy Memorandum, "Approval of Concrete Plants and Delivery Trucks"."

PRECAST CONCRETE PRODUCTS (BDE)

Effective: July 1, 1999 Revised: November 1, 2004

<u>Product Approval</u>. Precast concrete products shall be produced according to the Department's current Policy Memorandum, "Quality Control/Quality Assurance Program for Precast Concrete Products". The Policy Memorandum applies to precast concrete products listed under the Products Key of the "Approved List of Certified Precast Concrete Producers".

<u>Precast Concrete Box Culverts</u>. Add the following sentence to the end of the fourth paragraph of Article 540.06:

"After installation, the interior and exterior joint gap between precast concrete box culvert sections shall not exceed 38 mm (1 1/2 in.)."

<u>Portland Cement Replacement</u>. For precast concrete products using Class PC concrete or other mixtures, portland cement replacement with fly ash or ground granulated blast-furnace (GGBF) slag shall be governed by the AASHTO or ASTM standard specification referenced in the Standard Specifications.

For all other precast concrete products using Class PC concrete or other mixtures, portland cement replacement with fly ash or GGBF slag shall be approved by the Engineer. Class F fly ash shall not exceed 15 percent by mass (weight) of the total portland cement and Class F fly ash. Class C fly ash shall not exceed 20 percent by mass (weight) of the total portland cement and Class C fly ash. GGBF slag shall not exceed 25 percent by mass (weight) of the total portland cement and GGBF slag.

Concrete mix designs, for precast concrete products, shall not consist of portland cement, fly ash and GGBF slag.

Ready-Mixed Concrete. Delete the last paragraph of Article 1020.11(a) of the Standard Specifications.

<u>Shipping</u>. When a precast concrete product has attained the specified strength, the earliest the product may be loaded, shipped, and used is on the fifth calendar day. The first calendar day shall be the date casting was completed.

<u>Acceptance</u>. Products which have been lot or piece inspected and approved by the Department prior to July 1, 1999, will be accepted for use on this contract.

RAP FOR USE IN BITUMINOUS CONCRETE MIXTURES (BDE)

Effective: January 1, 2000 Revised: April 1, 2002

Revise Article 1004.07 to read:

"1004.07 RAP Materials. RAP is reclaimed asphalt pavement resulting from cold milling or crushing of an existing dense graded hot-mix asphalt pavement. RAP must originate from routes or airfields under federal, state or local agency jurisdiction. The Contractor shall supply documentation that the RAP meets these requirements.

- (a) Stockpiles. The Contractor shall construct individual, sealed RAP stockpiles meeting one of the following definitions. No additional RAP will be allowed on top of the pile after the pile has been sealed.
 - (1) Homogeneous. Homogeneous RAP stockpiles shall consist of RAP from Class I/ Superpave, or equivalent mixtures only and represent the same aggregate quality, but shall be at least C quality or better, the same type of crushed aggregate (either crushed natural aggregate, ACBF slag, or steel slag), similar gradation and similar AC content. If approved by the Engineer, combined single pass surface/binder millings may be considered "homogenous", with a quality rating dictated by the lowest coarse aggregate quality present in the mixture. Homogenous stockpiles shall meet the requirements of Article 1004.07(d). Homogeneous RAP stockpiles not meeting these requirements may be processed (crushing and screening) and retested.
 - (2) Conglomerate. Conglomerate RAP stockpiles shall consist of RAP from Class I/ Superpave, or equivalent mixtures only. The coarse aggregate in this RAP shall be crushed aggregate only and may represent more than one aggregate type and/or quality but shall be at least C quality or better. This RAP may have an inconsistent gradation and/or asphalt cement content prior to processing. All conglomerate RAP shall be processed prior to testing by crushing to where all RAP shall pass the 16 mm (5/8 in.) or smaller screen. Conglomerate RAP stockpiles shall not contain steel slag or other expansive material as determined by the Department. Conglomerate RAP stockpiles shall meet the requirements of Article 1004.07(d).
 - (3) Conglomerate "D" Quality (DQ). Conglomerate DQ RAP stockpiles shall consist of RAP containing coarse aggregate (crushed or round) that is at least D quality or better. This RAP may have an inconsistent gradation and/or asphalt content. Conglomerate DQ RAP stockpiles shall not contain steel slag or other expansive material as determined by the Department. Conglomerate DQ RAP shall meet the requirements of Article 1004.07(d).
 - Reclaimed Superpave Low ESAL IL-9.5L surface mixtures shall only be placed in conglomerate DQ RAP stockpiles due to the potential for rounded aggregate.
 - (4) Other. RAP stockpiles that do not meet the requirements of the stockpile categories listed above shall be classified as "Other". "Other" RAP stockpiles shall not be used in any of the Department's bituminous mixtures.

(b) Use. The allowable use of a RAP stockpile shall be set by the lowest quality of coarse aggregate in the RAP stockpile. Class I/Superpave surface mixtures are designated as containing Class B quality coarse aggregate only. Superpave Low ESAL IL-19.0L binder and IL-9.5L surface mixtures are designated as Class C quality coarse aggregate only. Class I/Superpave binder mixtures, bituminous base course mixtures, and bituminous base course widening mixtures are designated as containing Class C quality coarse aggregate only. Bituminous stabilized subbase and BAM shoulders are designated as containing Class D quality coarse aggregate only. Any mixture not listed above shall have the designated quality determined by the Department.

RAP containing steel slag or other expansive material, as determined by the Department, shall be homogeneous and will be approved for use in Class I/Superpave (including Low ESAL) surface mixtures only. RAP stockpiles for use in Class I/Superpave mixtures (including Low ESAL), base course, base course widening and Class B mixtures shall be either homogeneous or conglomerate RAP stockpiles except conglomerate RAP stockpiles shall not be used in Superpave surface mixture Ndesign 50 or greater. RAP for use in bituminous aggregate mixtures (BAM) shoulders and BAM stabilized subbase shall be from homogeneous, conglomerate, or conglomerate DQ stockpiles.

Additionally, RAP used in Class I/Superpave surface mixtures shall originate from milled or crushed mixtures only, in which the coarse aggregate is of Class B quality or better. RAP stockpiles for use in Class I/Superpave (including Low ESAL) binder mixes as well as base course, base course widening and Class B mixtures shall originate from milled or processed surface mixture, binder mixture, or a combination of both mixtures uniformly blended to the satisfaction of the Engineer, in which the coarse aggregate is of Class C quality or better.

- (c) Contaminants. RAP containing contaminants, such as earth, brick, sand, concrete, sheet asphalt, bituminous surface treatment (i.e. chip seal), pavement fabric, etc., will be unacceptable unless the contaminants are removed to the satisfaction of the Engineer. Sheet asphalt shall be stockpiled separately.
- (d) Testing. All RAP shall be sampled and tested either during or after stockpiling.

For testing during stockpiling, washed extraction samples shall be run at the minimum frequency of one sample per 450 metric tons (500 tons) for the first 1800 metric tons (2,000 tons) and one sample per 1800 metric tons (2,000 tons) thereafter. A minimum of five tests shall be required for stockpiles less than 3600 metric tons (4,000 tons).

For testing existing stockpiles, the Contractor shall submit a plan for approval to the District proposing a satisfactory method of sampling and testing the RAP pile either insitu or by restockpiling. The sampling plan shall meet the minimum frequency required above and detail the procedure used to extract representative samples throughout the pile for testing.

Before extraction, each field sample shall be split to test sample size. One of the two test samples from the final split shall be labeled and stored for Department use. The Contractor shall extract the other test sample according to Department procedure. The Engineer reserves the right to test any sample (split or Department-taken) to verify Contractor test results.

All of the extraction results shall be compiled and averaged for asphalt content and gradation. Individual extraction test results, when compared to the averages, will be accepted if within the tolerances listed below.

| Parameter | Homogeneous / Conglomerate | Conglomerate "D" Quality |
|-------------------|-------------------------------|-----------------------------|
| 25 mm (1 in.) | | ± 5% |
| 12.5 mm (1/2 in.) | ± 8% | ± 15% |
| 4.75 mm (No. 4) | ± 6% | ± 13% |
| 2.36 mm (No. 8) | ± 5% | |
| 1.18 mm (No. 16) | | ± 15% |
| 600 μm (No. 30) | ± 5% | |
| 75 μm (No. 200) | ± 2.0% | ± 4.0% |
| AC | ± 0.4% | ± 0.5% |

If more than 20 percent of the individual sieves are out of the gradation tolerances, or if more than 20 percent of the asphalt content test results fall outside the appropriate tolerances, the RAP will not be allowed to be used in the Department's bituminous concrete mixtures unless the RAP representing the failing tests is removed from the stockpile to the satisfaction of the Engineer. All test data and acceptance ranges shall be sent to the District for evaluation.

With the approval of the Engineer, the ignition oven may be substituted for extractions according to the Illinois Test Procedure, "Calibration of the Ignition Oven for the Purpose of Characterizing Reclaimed Asphalt Pavement (RAP)".

(e) Designs. At the Contractor's option, bituminous concrete mixtures may be constructed utilizing RAP material meeting the above detailed requirements. The amount of RAP included in the mixture shall not exceed the percentages specified in the plans.

RAP designs shall be submitted for volumetric verification. If additional RAP stockpiles are tested and found that no more than 20 percent of the results, as defined under "Testing" herein, are outside of the control tolerances set for the original RAP stockpile and design, and meets all of the requirements herein, the additional RAP stockpiles may be used in the original mix design at the percent previously verified.

(f) Production. The coarse aggregate in all RAP used shall be equal to or less than the nominal maximum size requirement for the bituminous mixture being produced.

To remove or reduce agglomerated material, a scalping screen, crushing unit or comparable sizing device approved by the Engineer shall be used in the RAP feed system to remove or reduce oversized material. If material passing the sizing device adversely affects the mix production or quality of the mix, the sizing device shall be set at a size specified by the Engineer.

If the RAP control tolerances or QC/QA test results require corrective action, the Contractor shall cease production of the mixture containing RAP and either switch to the virgin aggregate design or submit a new RAP design.

REINFORCEMENT BARS (BDE)

Effective: November 1, 2005 Revised: November 2, 2005

Revise Article 1006.10(a) of the Supplemental Specifications to read:

"(a) Reinforcement Bars. Reinforcement bars will be accepted according to the current Bureau of Materials and Physical Research Policy Memorandum, "Reinforcement Bar and Dowel Bar Plant Certification Procedure". The Department will maintain an approved list of producers.

- (1) Reinforcement Bars (Non-Coated). Reinforcment bars shall be according to ASTM A 706M (A 706), Grade 420 (60) for deformed bars and the following.
 - a. Chemical Composition. The chemical composition of the bars shall be according to the following table.

| | CHEMICAL COMPOSITION | | | | | | |
|-------------------|------------------------------|---------------------------------|--|--|--|--|--|
| Element 1/ | Heat Analysis (% maximum) | Product Analysis (% maximum) | | | | | |
| Carbon | 0.30 | 0.33 | | | | | |
| Manganese | 1.50 | 1.56 | | | | | |
| Phosphorus | 0.035 | 0.045 | | | | | |
| Sulfur | 0.045 | 0.055 | | | | | |
| Silicon | 0.50 | 0.55 | | | | | |
| Nickel | 2/ | 2/ | | | | | |
| Chromium | 2/ | 2/ | | | | | |
| Molybdenum | 2/ | 2/ | | | | | |
| Copper | 2/ | 2/ | | | | | |
| Titanium | 2/ | 2/ | | | | | |
| Vanadium | 2/ | 2/ | | | | | |
| Columbium | 2/ | 2/ | | | | | |
| Aluminum | 2/, 3/ | 2/, 3/ | | | | | |
| Tin ^{4/} | 0.040 | 0.044 | | | | | |

- Note 1/. The bars shall not contain any traces of radioactive elements.
- Note 2/. There is no composition limit but the element must be reported.
- Note 3/. If aluminum is not an intentional addition to the steel for deoxidation or killing purposes, residual aluminum content need not be reported.
- Note 4/. If producer bar testing indicates an elongation of 15 percent or more and passing of the bend test, the tin composition requirement may be waived.
- b. Heat Numbers. Bundles or bars at the construction site shall be marked or tagged with heat identification numbers of the bar producer.

- c. Guided Bend Test. Bars may be subject to a guided bend test across two pins which are free to rotate, where the bending force shall be centrally applied with a fixed or rotating pin of a certain diameter as specified in Table 3 of ASTM A 706M (A 706). The dimensions and clearances of this guided bend test shall be according to ASTM E 190.
- d. Spiral Reinforcment. Spiral reinforcement shall be deformed or plain bars conforming to the above requirements or cold-drawn steel wire conforming to AASHTO M 32.
- (2) Epoxy Coated Reinforcement Bars. Epoxy coated reinforcement bars shall be according to Article 1006.10(a)(1) and shall be epoxy coated according to AASHTO M 284M (M 284) and the following.
 - a. Certification. The epoxy coating applicator shall be certified under the Concrete Reinforcing Steel Institute's (CRSI) Epoxy Plant Certification Program.
 - b. Coating Thickness. The thickness of the epoxy coating shall be 0.18 to 0.30 mm (7 to 12 mils). When spiral reinforcment is coated after fabrication, the thickness of the epoxy coating shall be 0.18 to 0.50 mm (7 to 20 mils).
 - c. Cutting Reinforcement. Reinforcement bars may be sheared or sawn to length after coating, providing the end damage to the coating does not extend more than 13 mm (0.5 in.) back and the cut is patched before any visible rusting appears. Flame cutting will not be permitted."

SELF-CONSOLIDATING CONCRETE FOR PRECAST PRODUCTS (BDE)

Effective: July 1, 2004 Revised: November 1, 2005

<u>Definition</u>. Self-consolidating concrete is a flowable mixture that does not require mechanical vibration for consolidation.

Usage. Self-consolidating concrete may be used for precast concrete products.

Materials. Materials shall be according to the following.

(a) <u>Self-Consolidating Admixtures</u>. The self-consolidating admixture system shall consist of either a high range water-reducing admixture only or a high range water-reducing admixture combined with a separate viscosity modifying admixture. The one or two component admixture system shall be capable of producing a concrete that can flow around reinforcement and consolidate under its own weight without additional effort and without segregation.

The high range water-reducing admixture shall comply with the requirements of AASHTO M 194, Type F.

The viscosity modifying admixture will be evaluated according to the test methods and mix design proportions referenced in AASHTO M 194, except the following physical requirements shall be met:

- (1) For initial and final set times, the allowable deviation of the test concrete from the reference concrete shall not be more than 1.0 hour earlier or 1.5 hours later.
- (2) For compressive and flexural strengths, the test concrete shall be a minimum of 90 percent of the reference concrete at 3, 7 and 28 days.
- (3) The length change of the test concrete shall be a maximum 135 percent of the reference concrete. However, if the length change of the reference concrete is less than 0.030 percent, the length change of the test concrete shall be a maximum 0.010 percentage units greater than the reference concrete.
- (4) The relative durability factor of the test concrete shall be a minimum 80 percent.
- (b) <u>Fine Aggregate</u>. A fine aggregate used alone in the mix design shall not have an expansion greater than 0.30 percent per ASTM C 1260. For a blend of two or more fine aggregates, the resulting blend shall not have an expansion greater than 0.30 percent.

The aggregate blend expansion will be calculated as follows:

Aggregate Blend Expansion = $(a/100 \times A) + (b/100 \times B) + (c/100 \times C) + \dots$ etc.

Where: a, b, c, ... = percent of aggregate blend A, B, C, ... = aggregate expansion according to ASTM C 1260

Mix Design Criteria. The mix design criteria shall be as follows:

- (a) The minimum cement factor shall be according to Article 1020.04 of the Standard Specifications or as specified. The maximum cement factor shall be 418 kg/cu m (7.05 cwt/cu yd).
- (b) The maximum allowable water/cement ratio shall be according to Article 1020.04 of the Standard Specifications or 0.44, whichever is lower.
- (c) The slump requirements of Article 1020.04 of the Standard Specifications shall not apply.
- (d) The coarse aggregate gradations shall be CA 11, CA 13, CA 14, CA 16, or a blend of these gradations. CA 11 shall not be used when the Engineer approves a horizontal flow distance greater than 9 m (30 ft). The fine aggregate proportion shall be a maximum 50 percent by mass (weight) of the total aggregate used.
- (e) The slump flow range shall be ± 50 mm (± 2 in.) of the Contractor target value, and within the overall Department range of 510 mm (20 in.) minimum to 710 mm (28 in.) maximum.
- (f) The visual stability index shall be a maximum of 1.
- (g) The J-ring value shall be a maximum of 100 mm (4 in.). The Contractor may specify a lower maximum in the mix design.

- (h) The L-box blocking ratio shall be a minimum of 60 percent. The Contractor may specify a higher minimum in the mix design.
- (i) The column segregation index shall be a maximum 15 percent.
- (j) The hardened visual stability index shall be a maximum of 1.

<u>Mix Design Approval</u>. The Contractor shall obtain mix design approval according to the Department's Policy Memorandum "Quality Control/Quality Assurance Program for Precast Concrete Products".

STEEL PLATE BEAM GUARDRAIL (BDE)

Effective: November 1, 2005

Add the following to the end of the first paragraph of Article 1006.25 of the Standard Specifications:

"The thickness of the galvanized coating for each side of the guardrail shall be at least 610 g/sq m (2.00 oz/sq ft). The thickness of the zinc or zinc alloy will be determined for each side using the average of at least three non-destructive test readings taken on that side of the guardrail."

SUBCONTRACTOR MOBILIZATION PAYMENTS (BDE)

Effective: April 2, 2005

To account for the preparatory work and operations necessary for the movement of subcontractor personnel, equipment, supplies, and incidentals to the project site and for all other work or operations that must be performed or costs incurred when beginning work approved for subcontracting in accordance with Article 108.01 of the Standard Specifications, the Contractor shall make a mobilization payment to each subcontractor.

This mobilization payment shall be made at least 14 days prior to the subcontractor starting work. The amount paid shall be equal to 3 percent of the amount of the subcontract reported on form BC 260A submitted for the approval of the subcontractor's work.

This provision shall be incorporated directly or by reference into each subcontract approved by the Department.

SUBGRADE PREPARATION (BDE)

Effective: November 1, 2002

Revise the tenth paragraph of Article 301.03 of the Standard Specifications to read:

"Equipment of such weight, or used in such a way as to cause a rut in the finished subgrade of 13 mm (1/2 in.) or more in depth, shall be removed from the work or the rutting otherwise prevented."

SUPERPAVE BITUMINOUS CONCRETE MIXTURES (BDE)

Effective: January 1, 2000 Revised: April 1, 2004

<u>Description</u>. This work shall consist of designing, producing and constructing Superpave bituminous concrete mixtures using Illinois Modified Strategic Highway Research Program (SHRP) Superpave criteria. This work shall be according to Sections 406 and 407 of the Standard Specifications and the special provision, "Quality Control/Quality Assurance of Bituminous Concrete Mixtures", except as follows.

Materials.

- (a) Fine Aggregate Blend Requirement. The Contractor may be required to provide FA 20 manufactured sand to meet the design requirements. For mixtures with Ndesign ≥ 90, at least 50 percent of the required fine aggregate fraction shall consist of either stone sand, slag sand, or steel slag sand meeting the FA/FM 20 gradation.
- (b) Reclaimed Asphalt Pavement (RAP). If the Contractor is allowed to use more than 15 percent RAP, as specified in the plans, a softer performance-graded binder may be required as determined by the Engineer.

RAP shall meet the requirements of the special provision, "RAP for Use in Bituminous Concrete Mixtures".

RAP will not be permitted in mixtures containing polymer modifiers.

RAP containing steel slag will be permitted for use in top-lift surface mixtures only.

(c) Bituminous Material. The asphalt cement (AC) shall be performance-graded (PG) or polymer modified performance-graded (SBS-PG or SBR-PG) meeting the requirements of Article 1009.05 of the Standard Specifications for the grade specified on the plans.

The following additional guidelines shall be used if a polymer modified asphalt is specified:

- (1) The polymer modified asphalt cement shall be shipped, maintained, and stored at the mix plant according to the manufacturer's requirements. Polymer modified asphalt cement shall be placed in an empty tank and shall not be blended with other asphalt cements.
- (2) The mixture shall be designed using a mixing temperature of 163 ± 3 °C (325 ± 5 °F) and a gyratory compaction temperature of 152 ± 3 °C (305 ± 5 °F).
- (3) Pneumatic-tired rollers will not be allowed unless otherwise specified by the Engineer. A vibratory roller meeting the requirements of Article 406.16 of the Standard Specifications shall be required in the absence of the pneumatic-tired roller.

Laboratory Equipment.

- (a) Superpave Gyratory Compactor. The superpave gyratory compactor (SGC) shall be used for all QC/QA testing.
- (b) Ignition Oven. The ignition oven shall be used to determine the AC content. The ignition oven shall also be used to recover aggregates for all required washed gradations.

The Engineer may waive the ignition oven requirement for AC content if the aggregates to be used are known to have ignition AC content calibration factors which exceed 1.5 percent. If the ignition oven requirement is waived, other Department approved methods shall be used to determine the AC content.

<u>Mixture Design</u>. The Contractor shall submit mix designs, for approval, for each required mixture. Mix designs shall be developed by Level III personnel who have successfully completed the course, "Superpave Mix Design Upgrade". Articles 406.10 and 406.13 of the Standard Specifications shall not apply. The mixtures shall be designed according to the respective Illinois Modified AASHTO references listed below.

| AASHTO MP 2 | Standard Specification for Superpave Volumetric Mix Design |
|--------------|---|
| AASHTO R 30 | Standard Practice for Mixture Conditioning of Hot-Mix Asphalt (HMA) |
| AASHTO PP 28 | Standard Practice for Designing Superpave HMA |
| AASHTO T 209 | Theoretical Maximum Specific Gravity and Density of Bituminous Paving Mixtures |
| AASHTO T 312 | Preparing and Determining the Density of Hot Mix Asphalt (HMA) Specimens by Means of the Superpave Gyratory Compactor |
| AASHTO T 308 | Determining the Asphalt Content of Hot Mix Asphalt (HMA) by the Ignition Method |

(a) Mixture Composition. The ingredients of the bituminous mixture shall be combined in such proportions as to produce a mixture conforming to the composition limits by weight. The gradation mixture specified on the plans shall produce a mixture falling within the limits specified in Table 1.

| TABLE 1. MIXTURE COMPOSITION (% PASSING) ^{1/} | | | | | | | | | |
|--|------------|------------------|--------|------------------|-----|--------------------------|-----|-------------------------|--|
| Sieve | IL-25.0 mm | | IL-19. | IL-19.0 mm | | IL-12.5 mm ^{4/} | | IL-9.5 mm ^{4/} | |
| Size | min | max | min | max | Min | max | min | max | |
| 37.5 mm (1 1/2 in.) | | 100 | | | | | | | |
| 25 mm (1 in.) | 90 | 100 | | 100 | | | | | |
| 19 mm (3/4 in.) | | 90 | 82 | 100 | | 100 | | | |
| 12.5 mm (1/2 in.) | 45 | 75 | 50 | 85 | 90 | 100 | | 100 | |
| 9.5 mm (3/8 in.) | | | | | | 89 | 90 | 100 | |
| 4.75 mm (#4) | 24 | 42 ^{2/} | 24 | 50 ^{2/} | 28 | 65 | 28 | 65 | |
| 2.36 mm (#8) | 16 | 31 | 20 | 36 | 28 | 48 ^{3/} | 28 | 48 ^{3/} | |
| 1.18 mm (#16) | 10 | 22 | 10 | 25 | 10 | 32 | 10 | 32 | |
| 600 μm (#30) | | | | | | | | | |
| 300 μm (#50) | 4 | 12 | 4 | 12 | 4 | 15 | 4 | 15 | |
| 150 μm (#100) | 3 | 9 | 3 | 9 | 3 | 10 | 3 | 10 | |
| 75 μm (#200) | 3 | 6 | 3 | 6 | 4 | 6 | 4 | 6 | |

- 1/ Based on percent of total aggregate weight.
- 2/ The mixture composition shall not exceed 40 percent passing the 4.75 mm (#4) sieve for binder courses with Ndesign ≥ 90.
- 3/ The mixture composition shall not exceed 40 percent passing the 2.36 mm (#8) sieve for surface courses with Ndesign \geq 90.
- 4/ The mixture composition for surface courses shall be according to IL-12.5 mm or IL-9.5 mm, unless otherwise specified by the Engineer.

One of the above gradations shall be used for leveling binder as specified in the plans and according to Article 406.04 of the Standard Specifications.

It is recommended that the selected combined aggregate gradation not pass through the restricted zones specified in Illinois Modified AASHTO MP 2.

- (b) Dust/AC Ratio for Superpave. The ratio of material passing the 75 μ m (#200) sieve to total asphalt cement shall not exceed 1.0 for mixture design (based on total weight of mixture).
- (c) Volumetric Requirements. The target value for the air voids of the hot mix asphalt (HMA) shall be 4.0 percent at the design number of gyrations. The VMA and VFA of the HMA design shall be based on the nominal maximum size of the aggregate in the mix and shall conform to the requirements listed in Table 2.

| | TABLE 2. VOLUMETRIC REQUIREMENTS | | | | | |
|---------|----------------------------------|----------------------------|--|--------|---------|--|
| | V | oids in the M (V % m | Voids Filled with Asphalt (VFA), | | | |
| Ndesign | IL-25.0 | IL-19.0 | IL-12.5 | IL-9.5 | % | |
| 50 | | | | | 65 - 78 | |
| 70 | 12.0 | 13.0 | 14.0 | 15 | | |
| 90 | 12.0 | 13.0 | 14.0 | 15 | 65 - 75 | |
| 105 | | | | | | |

(d) Determination of Need for Anti-Stripping Additive. The mixture designer shall determine if an additive is needed in the mix to prevent stripping. The determination will be made on the basis of tests performed according to Illinois Modified T 283 using 4 in. Marshall bricks. To be considered acceptable by the Department as a mixture not susceptible to stripping, the ratio of conditioned to unconditioned split tensile strengths (TSRs) shall be equal to or greater than 0.75. Mixtures, either with or without an additive, with TSRs less than 0.75 will be considered unacceptable.

If it is determined that an additive is required, the additive may be hydrated lime, slaked quicklime, or a liquid additive, at the Contractor's option. The liquid additive shall be selected from the Department's list of approved additives and may be limited to those which have exhibited satisfactory performance in similar mixes.

Dry hydrated lime shall be added at a rate of 1.0 to 1.5 percent by weight of total dry aggregate. Slurry shall be added in such quantity as to provide the required amount of hydrated lime solids by weight of total dry aggregate. The exact rate of application for all anti-stripping additives will be determined by the Department. The method of application shall be according to Article 406.12 of the Standard Specifications.

<u>Personnel</u>. The QC Manager and Level I Technician shall have successfully completed the Department's "Superpave Field Control Course".

Required Plant Tests. Testing shall be conducted to control the production of the bituminous mixture. The Contractor shall use the test methods identified to perform the following mixture tests at a frequency not less than that indicated in Table 3.

| | TABLE 3 | REQUIRED PLANT TESTS for SUPERPAVE | |
|---|--|---|--|
| Parameter | | Frequency of Tests | Test Method |
| Aggregate Gradation Hot bins for batch and continuous plants | | 1 dry gradation per day of production (either morning or afternoon sample). And | Illinois Procedure (See Manual of Test Procedures for Materials). |
| com | vidual cold-feeds or ibined belt-feed for r drum plants. sing sieves: | 1 washed ignition oven test on the mix per day of production (conduct in afternoon if dry gradation is conducted in the morning or vice versa). | |
| 12.5 mm 4.75 mm 2.36 mm 600 µm | n (1/2 in.), n (No. 4), n (No. 8), (No. 30), No. 200)) | NOTE. The order in which the above tests are conducted shall alternate from the previous production day (example: a dry gradation conducted in the morning will be conducted in the afternoon on the next production day and so forth). | |
| | | The dry gradation and washed ignition oven test results shall be plotted on the same control chart. | |
| Asphalt Oven (I | Content by Ignition Note 1.) | 1 per half day of production | Illinois Modified AASHTO T 308 |
| Air Voids | Bulk Specific Gravity of Gyratory Sample | 1 per half day of production for first 2 days and 1 per day thereafter (first sample of the day) | Illinois Modified AASHTO T 312 |
| | Maximum Specific Gravity of Mixture | , , , , , , , , , , , , , , , , , , , | Illinois Modified AASHTO T 209 |

Note 1. The Engineer may waive the ignition oven requirement for AC content if the aggregates to be used are known to have ignition AC content calibration factors which exceed 1.5 percent. If the ignition oven requirement is waived, other Department approved methods shall be used to determine the AC content.

During production, the ratio of minus 75 μ m (#200) sieve material to total asphalt cement shall be not less than 0.6 nor more than 1.2 and the moisture content of the mixture at discharge from the mixer shall not exceed 0.5 percent. If at any time the ratio of minus 75 μ m (#200) material to asphalt or moisture content of the mixture falls outside the stated limits, production of the mix shall cease. The cause shall be determined and corrective action satisfactory to the Engineer shall be initiated prior to resuming production.

During production, mixtures containing an anti-stripping additive will be tested by the Department for stripping according to Illinois Modified T 283. If the mixture fails to meet the TSR criteria for acceptance, no further mixture will be accepted until the Contractor takes such action as is necessary to furnish a mixture meeting the criteria.

Construction Requirements

Lift Thickness.

(a) Binder and Surface Courses. The minimum compacted lift thickness for constructing bituminous concrete binder and surface courses shall be according to Table 4:

| TABLE 4 – MINIMUM COMPACTED LIFT THICKNESS | | | | | |
|--|---------------------|--|--|--|--|
| Mixture | Thickness, mm (in.) | | | | |
| IL-9.5 | 32 (1 1/4) | | | | |
| IL-12.5 | 38 (1 1/2) | | | | |
| IL-19.0 | 57 (2 1/4) | | | | |
| IL-25.0 | 76 (3) | | | | |

(b) Leveling Binder. Mixtures used for leveling binder shall be as follows:

| TABLE 5 – LEVELING BINDER | | |
|------------------------------|-------------------|--|
| Nominal, Compacted, Leveling | Mixture | |
| Binder Thickness, mm (in.) | | |
| ≤ 32 (1 1/4) | IL-9.5 | |
| 32 (1 1/4) to 50 (2) | IL 9.5 or IL-12.5 | |

Density requirements shall apply for leveling binder when the nominal, compacted thickness is 32 mm (1 1/4 in.) or greater for IL-9.5 mixtures and 38 mm (1 1/2 in.) or greater for IL-12.5 mixtures.

(c) Full-Depth Pavement. The compacted thickness of the initial lift of binder course shall be 100 mm (4 in.). The compacted thickness of succeeding lifts shall meet the minimums specified in Table 4 but not exceed 100 mm (4 in.).

If a vibratory roller is used for breakdown, the compacted thickness of the binder lifts, excluding the top lift, may be increased to 150 mm (6 in.) provided the required density is obtained.

(d) Bituminous Patching. The minimum compacted lift thickness for constructing bituminous patches shall be according to Table 4.

<u>Control Charts/Limits</u>. Control charts/limits shall be according to QC/QA Class I requirements, except density shall be plotted on the control charts within the following control limits:

| TABLE 6. DENSITY CONTROL LIMITS | | |
|---------------------------------|--------------|-----------------|
| Mixture | Parameter | Individual Test |
| 12.5 mm / 9.5 mm | Ndesign ≥ 90 | 92.0 - 96.0% |
| 12.5 mm / 9.5 mm | Ndesign < 90 | 92.5 – 97.4% |
| 19.0 mm / 25.0 mm | Ndesign ≥ 90 | 93.0 - 96.0% |
| 19.0 mm / 25.0 mm | Ndesign < 90 | 93.0 – 97.4% |

<u>Basis of Payment</u>. On resurfacing projects, this work will be paid for at the contract unit price per metric ton (ton) for BITUMINOUS CONCRETE SURFACE COURSE, SUPERPAVE, of the friction aggregate mixture and Ndesign specified, LEVELING BINDER (HAND METHOD), SUPERPAVE, of the Ndesign specified, LEVELING BINDER (MACHINE METHOD), SUPERPAVE, of the Ndesign specified, and BITUMINOUS CONCRETE BINDER COURSE, SUPERPAVE, of the mixture composition and Ndesign specified.

On resurfacing projects in which polymer modifiers are required, this work will be paid for at the contract unit price per metric ton (ton) for POLYMERIZED BITUMINOUS CONCRETE SURFACE COURSE, SUPERPAVE, of the friction aggregate mixture and Ndesign specified, POLYMERIZED LEVELING BINDER (HAND METHOD), SUPERPAVE, of the Ndesign specified, POLYMERIZED LEVELING BINDER (MACHINE METHOD), SUPERPAVE, of the Ndesign specified, and POLYMERIZED BITUMINOUS CONCRETE BINDER COURSE, SUPERPAVE, of the mixture composition and Ndesign specified.

On full-depth pavement projects, this work will be paid for at the contract unit price per square meter (square yard) for BITUMINOUS CONCRETE PAVEMENT, (FULL-DEPTH), SUPERPAVE, of the thickness specified.

On projects where widening is constructed and the entire pavement is then resurfaced, the binder for the widening will be paid for at the contract unit price per square meter (square yard) for BITUMINOUS CONCRETE BINDER COURSE, SUPERPAVE, of the mixture composition, Ndesign, and thickness specified. The surface and binder used to resurface the entire pavement will be paid for according to the paragraphs above for resurfacing projects.

SUSPENSION OF SLIPFORMED PARAPETS (BDE)

Effective: June 11, 2004

The slipforming option, as stated in Article 503.17(e)(1) of the Standard Specifications will not be allowed on this project.

TEMPORARY CONCRETE BARRIER (BDE)

Effective: October 1, 2002 Revised: November 1, 2003

Revise Section 704 of the Standard Specifications to read:

"SECTION 704. TEMPORARY CONCRETE BARRIER

704.01 Description. This work shall consist of furnishing, placing, maintaining, relocating and removing precast concrete barrier at temporary locations as shown on the plans or as directed by the Engineer.

704.02 Materials. Materials shall meet the requirements of the following Articles of Section 1000 - Materials:

| Item | Article/Section |
|--|-----------------|
| (a) Portland Cement Concrete | 1020 |
| (b) Reinforcement Bars (Note 1) | 1006.10(a)(b) |
| (c) Connecting Pins and Anchoring Pins | 1006.09 |
| (d) Connecting Loop Bars (Note 2) | |
| (e) Rapid Set Mortar (Note 3) | |

- (e) Rapid Set Mortar (Note 3)
 - Note 1. Reinforcement bars shall be Grade 400 (Grade 60).
 - Note 2. Connecting loop bars shall be smooth bars conforming to the requirements of ASTM A 36.

Note 3. Rapid set materials shall be obtained from the Department's approved list of Packaged, Dry, Rapid Hardening Cementitous Materials for Concrete Repairs. For a rapid set mortar mixture, one part packaged rapid set cement shall be combined with two parts fine aggregate, by volume or a packaged rapid set mortar shall be used. Mixing of the rapid set mortar shall be according to the manufacturer's instructions.

CONSTRUCTION REQUIREMENTS

704.03 General. Precast concrete barrier produced after October 1, 2002 shall meet National Cooperative Highway Research Program (NCHRP) Report 350, Category 3, Test Level 3 requirements and have the F shape. Precast concrete barrier shall be constructed according to the Bureau of Materials and Physical Research's Policy Memorandum "Quality Control/Quality Assurance Program for Precast Concrete Products", applicable portions of Sections 504 and 1020, and to the details shown on the plans.

Precast units shall not be removed from the casting beds until a flexural strength of 2,000 kPa (300 psi) or a compressive strength of 10,000 kPa (1400 psi) is attained. When the concrete has attained a compressive strength according to Article 1020.04, and not prior to four days after casting, the units may be loaded, shipped and used.

704.04 Installation. F shape barrier units shall be seated on bare, clean pavement or paved shoulder and pinned together in a smooth, continuous line at the exact locations provided by the Engineer. The barrier unit at each end of the installation shall be secured to the pavement or paved shoulder using six anchoring pins and protected with an impact attenuator as shown on the plans.

F shape and New Jersey shape barrier units shall not be mixed in the same run.

Barrier units or attachments damaged during transportation or handling, or by traffic during the life of the installation, shall be repaired or replaced by the Contractor at his/her expense. The Engineer will be the sole judge in determining which units or attachments require repair or replacement.

The temporary barriers shall be removed when no longer required by the contract. After removal, all anchoring holes in the pavement or paved shoulder shall be filled with a rapid set mortar. Only enough water to permit placement and consolidation by rodding shall be used and the material shall be struck-off flush.

704.05 New Jersey Shape Barrier. New Jersey shape barrier produced prior to October 1, 2002 according to earlier Department standards, may be used until January 1, 2008.

Barrier units or attachments damaged during transportation or handling, or by traffic during the life of the installation, shall be repaired or replaced by the Contractor at his/her expense. The Engineer will be the sole judge in determining which units or attachments require repair or replacement.

F shape and New Jersey shape barrier units shall not be mixed in the same run.

The barrier unit at each end of the installation shall be secured to the pavement or paved shoulder using six dowel bars and protected with an impact attenuator as shown on the plans.

The temporary barriers shall be removed when no longer required by the contract. After removal, all anchoring holes in the pavement or paved shoulder shall be filled with a rapid set mortar. Only enough water to permit placement and consolidation by rodding shall be used and the material shall be struck-off flush.

- **704.06 Method of Measurement.** Temporary concrete barrier will be measured for payment in meters (feet) in place along the centerline of the barrier. When temporary concrete barrier is relocated within the limits of the jobsite, the relocated barrier will be measured for payment in meters (feet) in place along the centerline of the barrier.
- **704.07** Basis of Payment. When the Contractor furnishes the barrier units, this work will be paid for at the contract unit price per meter (foot) for TEMPORARY CONCRETE BARRIER or RELOCATE TEMPORARY CONCRETE BARRIER.

When the Department furnishes the barrier units, this work will be paid for at the contract unit price per meter (foot) for TEMPORARY CONCRETE BARRIER, STATE OWNED or RELOCATE TEMPORARY CONCRETE BARRIER, STATE OWNED.

Impact attenuators will be paid for separately."

TRAFFIC BARRIER TERMINALS (BDE)

Effective: January 1, 2003

Revise Article 631.05 of the Standard Specifications to read:

"631.05 Traffic Barrier Terminal, Type 5 and Type 5A. The face of the guardrail shall be installed flush with the face of the bridge rail or parapet."

Revise Article 631.06 of the Standard Specifications to read:

"631.06 Traffic Barrier Terminal, Type 6. When attaching the end shoe to concrete constructed with forms and with a thickness of 300 mm (12 in.) or less, the holes may be formed, core drilled or an approved 20 mm (3/4 in.) cast-in-place insert may be used.

When attaching the end shoe to concrete constructed with forms and with a thickness greater than 300 mm (12 in.), an approved M20 (3/4 in.) bolt with an approved expansion device may be used in lieu of formed or core drilled holes.

When attaching the end shoe to concrete constructed by slipforming, the holes shall be core drilled.

The tapered, parapet, wood block out shall be used on all appurtenances with a sloped face.

When no bridge approach curb is present, Type B concrete curb shall be constructed as shown on the plans according to Section 606."

Revise Article 631.07 of the Standard Specifications to read:

"631.07 Traffic Barrier Terminal, Type 6B. Attachment of the end shoe to concrete shall be according to Article 631.06 except the tapered, parapet, wood block out will not be required."

Delete the third and fourth paragraphs of Article 631.11 of the Standard Specifications.

Add the following paragraph to the end of Article 631.11 of the Standard Specifications:

"Construction of the Type B concrete curb for TRAFFIC BARRIER TERMINAL, TYPE 6 will be paid for according to Article 606.14."

TRAFFIC CONTROL DEFICIENCY DEDUCTION (BDE)

Effective: April 1, 1992 Revised: January 1, 2005

To ensure a prompt response to incidents involving the integrity of work zone traffic control, the Contractor shall provide a telephone number where a responsible individual can be contacted 24 hours-a-day.

When the Engineer is notified, or determines a traffic control deficiency exists, he/she will notify and direct the Contractor to correct the deficiency within a specified time. The specified time, which begins upon notification to the Contractor, will be from 1/2 hour to 12 hours based upon the urgency of the situation and the nature of the deficiency. The Engineer shall be the sole judge.

A deficiency may be any lack of repair, maintenance, or non-compliance with the traffic control plan. A deficiency may also be applied to situations where corrective action is not an option such as the use of non-certified flaggers for short term operations; working with lane closures beyond the time allowed in the contract; or failure to perform required contract obligations such as traffic control surveillance.

If the Contractor fails to correct a deficiency within the specified time, a daily monetary deduction will be imposed for each calendar day or fraction thereof the deficiency exists. The calendar day(s) will begin with notification to the Contractor and end with the Engineer's acceptance of the correction. The daily monetary deduction will be either \$1,000 or 0.05 percent of the awarded contract value, whichever is greater. For those deficiencies where corrective action was not an option this monetary deduction will be immediate.

In addition, if the Contractor fails to respond, the Engineer may correct the deficiency and the cost thereof will be deducted from monies due or which may become due the Contractor. This corrective action will in no way relieve the Contractor of his/her contractual requirements or responsibilities.

TRUCK BED RELEASE AGENT (BDE)

Effective: April 1, 2004

Add the following sentence after the third sentence of the first paragraph of Article 406.14 of the Standard Specifications.

"In addition to the release agent, the Contractor may use a light scatter of manufactured sand (FA 20 or FA 21) evenly distributed over the bed of the vehicle."

WEIGHT CONTROL DEFICIENCY DEDUCTION

Effective: April 1, 2001 Revised: August 1, 2002

The Contractor shall provide accurate weights of materials delivered to the contract for incorporation into the work (whether temporary or permanent) and for which the basis of payment is by weight. These weights shall be documented on delivery tickets which shall identify the source of the material, type of material, the date and time the material was loaded, the contract number, the net weight, the tare weight when applicable and the identification of the transporting vehicle. For aggregates, the Contractor shall have the driver of the vehicle furnish or establish an acceptable alternative to provide the contract number and a copy of the material order to the source for each load. The source is defined as that facility that produces the final material product that is to be incorporated into the contract pay items.

The Department will conduct random, independent vehicle weight checks for material sources according to the procedures outlined in the Documentation Section Policy Statement of the Department's Construction Manual and hereby incorporated by reference. The results of the independent weight checks shall be applicable to all contracts containing this Special Provision. Should the vehicle weight check for a source result in the net weight of material on the vehicle exceeding the net weight of material shown on the delivery ticket by 0.50% (0.70% for aggregates) or more, the Engineer will document the independent vehicle weight check and immediately furnish a copy of the results to the Contractor. No adjustment in pay quantity will be made. Should the vehicle weight check for a source result in the net weight of material shown on the delivery ticket exceeding the net weight of material on the vehicle by 0.50% (0.70% for aggregates) or more, the Engineer will document the independent vehicle weight check and immediately furnish a copy of the results to the Contractor. The Engineer will adjust the net weight shown on the delivery ticket to the checked delivered net weight as determined by the independent vehicle weight check.

The Engineer will also adjust the method of measurement for all contracts for subsequent deliveries of all materials from the source based on the independent weight check. The net weight of all materials delivered to all contracts containing this Special Provision from this source, for which the basis of payment is by weight, will be adjusted by applying a correction factor "A" as determined by the following formula:

$$A = 1.0 - \left(\frac{B-C}{B}\right); \text{ Where } A \le 1.0; \ \left(\frac{B-C}{C}\right) > 0.50\% \ (0.70\% \text{ for aggregates})$$

Where A = Adjustment factor

B = Net weight shown on delivery ticket

C = Net weight determined from independent weight check

The adjustment factor will be applied as follows:

Adjusted Net Weight = A x Delivery Ticket Net Weight

The adjustment factor will be imposed until the cause of the deficient weight is identified and corrected by the Contractor to the satisfaction of the Engineer. If the cause of the deficient weight is not identified and corrected within seven (7) calendar days, the source shall cease delivery of all materials to all contracts containing this Special Provision for which the basis of payment is by weight.

Should the Contractor elect to challenge the results of the independent weight check, the Engineer will continue to document the weight of material for which the adjustment factor would be applied. However, provided the Contractor furnishes the Engineer with written documentation that the source scale has been calibrated within seven (7) calendar days after the date of the independent weight check, adjustments in the weight of material paid for will not be applied unless the scale calibration demonstrates that the source scale was not within the specified Department of Agriculture tolerance.

At the Contractor's option, the vehicle may be weighed on a second independent Department of Agriculture certified scale to verify the accuracy of the scale used for the independent weight check.

WORK ZONE TRAFFIC CONTROL DEVICES (BDE)

Effective: January 1, 2003 Revised: November 1, 2004

Add the following to Article 702.01 of the Standard Specifications:

"All devices and combinations of devices shall meet the requirements of the National Cooperative Highway Research Program (NCHRP) Report 350 for their respective categories. The categories are as follows:

Category 1 includes small, lightweight, channelizing and delineating devices that have been in common use for many years and are known to be crashworthy by crash testing of similar devices or years of demonstrable safe performance. These include cones, tubular markers, flexible delineators and plastic drums with no attachments. Category 1 devices shall be crash tested and accepted or may be self-certified by the manufacturer.

Category 2 includes devices that are not expected to produce significant vehicular velocity change but may otherwise be hazardous. These include drums and vertical panels with lights, barricades and portable sign supports. Category 2 devices shall be crash tested and accepted for Test Level 3.

Category 3 includes devices that are expected to cause significant velocity changes or other potentially harmful reactions to impacting vehicles. These include crash cushions, truck mounted attenuators and other devices not meeting the definitions of Category 1 or 2. Category 3 devices shall be crash tested and accepted for either Test Level 3 or the test level specified.

Category 4 includes portable or trailer-mounted devices such as arrow boards, changeable message signs, temporary traffic signals and area lighting supports. Currently, there is no implementation date set for this category and it is exempt from the NCHRP 350 compliance requirement.

The Contractor shall provide a manufacturer's self-certification letter for each Category 1 device and an FHWA acceptance letter for each Category 2 and Category 3 device used on the contract. The letters shall state the device meets the NCHRP 350 requirements for its respective category and test level, and shall include a detail drawing of the device."

Delete the third, fourth and fifth paragraphs of Article 702.03(b) of the Standard Specifications.

Delete the third sentence of the first paragraph of Article 702.03(c) of the Standard Specifications.

Revise the first sentence of the first paragraph of Article 702.03(e) of the Standard Specifications to read:

"Drums shall be nonmetallic and have alternating reflectorized Type AA or Type AP fluorescent orange and reflectorized white horizontal, circumferential stripes."

Add the following to Article 702.03 of the Standard Specifications:

"(h) Vertical Barricades. Vertical barricades may be used in lieu of cones, drums or Type II barricades to channelize traffic."

Delete the fourth paragraph of Article 702.05(a) of the Standard Specifications.

Revise the sixth paragraph of Article 702.05(a) of the Standard Specifications to read:

"When the work operations exceed four days, all signs shall be post mounted unless the signs are located on the pavement or define a moving or intermittent operation. When approved by the Engineer, a temporary sign stand may be used to support a sign at 1.2 m (5 ft) minimum where posts are impractical. Longitudinal dimensions shown on the plans for the placement of signs may be increased up to 30 m (100 ft) to avoid obstacles, hazards or to improve sight distance, when approved by the Engineer. "ROAD CONSTRUCTION AHEAD" signs will also be required on side roads located within the limits of the mainline "ROAD CONSTRUCTION AHEAD" signs."

Delete all references to "Type 1A barricades" and "wing barricades" throughout Section 702 of the Standard Specifications.

STEEL COST ADJUSTMENT (BDE)

Effective: April 2, 2004 Revised: July 1, 2004

<u>Description</u>. At the bidder's option, a steel cost adjustment will be made to provide additional compensation to the Contractor or a credit to the Department for fluctuations in steel prices. The bidder must indicate on the attached form whether or not steel cost adjustments will be part of this contract. This attached form shall be submitted with the bid. Failure to submit the form shall make this contract exempt of steel cost adjustments.

<u>Types of Steel Products.</u> An adjustment will be made for fluctuations in the cost of steel used in the manufacture of the following items:

Metal Piling (excluding temporary sheet piling) Structural Steel Reinforcing Steel

Other steel materials such as dowel bars, tie bars, mesh reinforcement, guardrail, steel traffic signal and light poles, towers and mast arms, metal railings (excluding wire fence), frames and grates, and other miscellaneous items will be subject to a steel cost adjustment when the pay item they are used in has a contract value of \$10,000 or greater.

<u>Documentation</u>. Sufficient documentation shall be furnished to the Engineer to verify the following:

- (a) Evidence that increased or decreased steel costs have been passed on to the Contractor.
- (b) The dates and quantity of steel, in kg (lb), shipped from the mill to the fabricator.
- (c) The quantity of steel, in kg (lb), incorporated into the various items of work covered by this special provision. The Department reserves the right to verify submitted quantities.

Method of Adjustment. Steel cost adjustments will be computed as follows:

SCA = Q X D

Where: SCA = steel cost adjustment, in dollars

Q = quantity of steel incorporated into the work, in kg (lb)

D = price factor, in dollars per kg (lb)

 $D = CBP_M - CBP_L$

Where: $CBP_M =$ The average of the Consumer Buying Price indices for Shredded Auto

Scrap (Chicago) and No. 1 Heavy Melt (Chicago) as published by the American Metal Market (AMM) for the day the steel is shipped from the mill. The indices will be converted from dollars per ton to dollars per kg (lb).

CBP_L = The average of the Consumer Buying Price indices for Shredded Auto

Scrap (Chicago) and No. 1 Heavy Melt (Chicago) as published by the AMM for the day the contract is let. The indices will be converted from dollars per

ton to dollars per kg (lb).

The unit masses (weights) of steel that will be used to calculate the steel cost adjustment for the various items are shown in the attached table.

No steel cost adjustment will be made for any products manufactured from steel having a mill shipping date prior to the letting date.

If the Contractor fails to provide the required documentation, the method of adjustment will be calculated as described above; however, the CBP_M will be based on the date the steel arrives at the job site. In this case, an adjustment will only be made when there is a decrease in steel costs.

<u>Basis of Payment</u>. Steel cost adjustments may be positive or negative but will only be made when there is a difference between the CBP_L and CBP_M in excess of five percent, as calculated by:

Percent Difference = $\{(CBP_1 - CBP_M) \div CBP_1\} \times 100$

Steel cost adjustments will be calculated by the Engineer and will be paid or deducted when all other contract requirements for the steel items are satisfied. Adjustments will only be made for fluctuations in the cost of the steel as described herein. No adjustment will be made for changes in the cost of manufacturing, fabrication, shipping, storage, etc.

Attachment

| Item | Unit Mass (Weight) | | | | |
|---|-------------------------------|--|--|--|--|
| Metal Piling (excluding temporary sheet piling) | | | | | |
| Furnishing Metal Pile Shells 305 mm (12 in.), 3.80 mm (0.179 in.) wall thickness) | 34 kg/m (23 lb/ft) | | | | |
| Furnishing Metal Pile Shells 305 mm (12 in.), 6.35 mm (0.250 in.) wall thickness) | 48 kg/m (32 lb/ft) | | | | |
| Furnishing Metal Pile Shells 356 mm (14 in.), 6.35 mm (0.250 in.) wall thickness) | 55 kg/m (37 lb/ft) | | | | |
| Other piling | See plans | | | | |
| Structural Steel | See plans for weights | | | | |
| Reinforcing Steel | See plans for weights | | | | |
| Dowel Bars and Tie Bars | 3 kg (6 lb) each | | | | |
| Mesh Reinforcement | 310 kg/sq m (63 lb/100 sq ft) | | | | |
| Guardrail | | | | | |
| Steel Plate Beam Guardrail, Type A w/steel posts | 30 kg/m (20 lb/ft) | | | | |
| Steel Plate Beam Guardrail, Type B w/steel posts | 45 kg/m (30 lb/ft) | | | | |
| Steel Plate Beam Guardrail, Types A and B w/wood posts | 12 kg/m (8 lb/ft) | | | | |
| Steel Plate Beam Guardrail, Type 2 | 140 kg (305 lb) each | | | | |
| Steel Plate Beam Guardrail, Type 6 | 570 kg (1260 lb) each | | | | |
| Traffic Barrier Terminal, Type 1 Special (Tangent) | 330 kg (730 lb) each | | | | |
| Traffic Barrier Terminal, Type 1 Special (Flared) | 185 kg (410 lb) each | | | | |
| Steel Traffic Signal and Light Poles, Towers and Mast Arms | | | | | |
| Traffic Signal Post | 16 kg/m (11 lb/ft) | | | | |
| Light Pole, Tenon Mount and Twin Mount, 9 m – 12 m (30 - 40 ft) | 21 kg/m (14 lb/ft) | | | | |
| Light Pole, Tenon Mount and Twin Mount, 13.5 m – 16.5 m (45 - 55 ft) | 31 kg/m (21 lb/ft) | | | | |
| Light Pole w/Mast Arm, 9 m – 15.2 m (30 - 50 ft) | 19 kg/m (13 lb/ft) | | | | |
| Light Pole w/Mast Arm, 16.5 m – 18 m (55 - 60 ft) | 28 kg/m (19 lb/ft) | | | | |
| Light Tower w/Luminaire Mount, 24 m – 33.5 m (80 - 110 ft) | 46 kg/m (31 lb/ft) | | | | |
| Light Tower w/Luminaire Mount, 36.5 m – 42.5 m (120 - 140 ft) | 97 kg/m (65 lb/ft) | | | | |
| Light Tower w/Luminaire Mount, 45.5 m – 48.5 m (150 - 160 ft) | 119 kg/m (80 lb/ft) | | | | |
| Metal Railings (excluding wire fence) | | | | | |
| Steel Railing, Type SM | 95 kg/m (64 lb/ft) | | | | |
| Steel Railing, Type S-1 | 58 kg/m (39 lb/ft) | | | | |
| Steel Railing, Type T-1 | 79 kg/m (53 lb/ft) | | | | |
| Steel Bridge Rail | 77 kg/m (52 lb/ft) | | | | |
| Frames and Grates | | | | | |
| Frame | 115 kg (250 lb) | | | | |
| Lids and Grates | 70 kg (150 lb) | | | | |

RETURN WITH BID

ILLINOIS DEPARTMENT OF TRANSPORTATION

80127

OPTION FOR STEEL COST ADJUSTMENT

The bidder shall submit this form with his/her bid. Failure to submit the form shall make this contract exempt of steel cost adjustments. After award, this form, when submitted shall become part of the contract.

| Contract No.: | | | _ | |
|--------------------|-------------|------------------|-----------|-------------------------------------|
| Company Name:_ | | | | |
| Contractor's Optic | <u>on</u> : | | | |
| Is your company op | ting to in | clude this speci | ial provi | sion as part of the contract plans? |
| Yes | | No | | |
| Signature: | | | | Date: |

REPLY TO REGULATORY Branch

DEPARTMENT OF THE ARMY

ST, LOUIS DISTRICT, CORPS OF ENGINEERS

1222 SPRUCE STREET

ST. LOUIS, MISSOURI 63103-2833

March 15, 2005

Regulatory Branch File Number: 200302931

Ms. Mary C. Lamie
Illinois Department of Transportation
Division of Highways/District 8
1102 Eastport Plaza Drive
Collinsville, Illinois 62234-6198

ARG DEVELOPMENT ENG

LAND AGOUISITION

OFFICE COORD

PROGRAMMING

PROJECT SUPPORT

STUDIES & PLANS

ALL SECTIONS

Dear Ms. Lamie:

We have reviewed your application, concerning improvements to Illinois Route 100 (Park Street) from French Street to the Joe Page Bridge in Hardin, Calhoun County, Illinois. The project involves the raising of the bridge carrying Illinois Route 100 over an unnamed tributary to the Illinois River.

Based upon a review of the U.S. Geological Survey 7.5-minute topographical map, we determined that the unnamed tributary would possess an ordinary high water mark at this location and would be considered jurisdictional waters of the United States. Therefore, the placement of fill material below the ordinary high water elevation; requires a permit from this office.

The Corps of Engineers has determined that this activity will have no affect on endangered species, and that this is authorized under Section 404 of the Clean Water Act by an existing Department of the Army nationwide permit as described in the January 15, 2002, Federal Register, Issuance of Nationwide Permits; Notice (67 FR 2080), Appendix A (B)(14). This permit verification is valid for two years from the date of this letter. Enclosed is a copy of the nationwide permit and conditions and management practices with which you must comply.

In accordance with General Condition number 14 of the Nationwide Permit, a compliance certification (Attachment A of this package) must be completed within 30 days of project completion or the permit issuance may be revoked and considered null and void.

The Illinois Environmental Protection Agency (IEPA) has issued Section 401 water quality certification for these permits subject to the following conditions:

- a. The affected area of the stream channel shall not exceed 100 linear feet, as measured along the stream corridor.
- b. Temporary run-arounds shall be constructed of clean coarse aggregate.

- c. Any spoil material excavated, dredged or otherwise produced must not be returned to the waterway but must be deposited in a self-contained area in compliance with all State statutes, as determined by TEPA.
- d. Any back filling must be done with clean material and placed in a manner to prevent violation of applicable water quality standards.
- e. The applicant shall not cause: (1) violation of applicable water quality standards of the Illinois Pollution Control Board, Title 35, Subtitle C: Water Pollution Rules and Regulations; (2) water pollution as defined and prohibited by the Illinois Environmental Protection Act; or
- (3) interference with water use practices near public recreation areas or water supply intakes.
- f. All areas affected by construction shall be mulched and seeded as soon after construction as possible. The applicant shall undertake necessary measures and procedures to reduce erosion during construction construction. Interim measures to prevent erosion during construction shall be taken and may include the installation of staked straw bales, sedimentation basins and temporary mulching. All construction within the waterway shall be conducted during zero or low flow conditions. The applicant shall be responsible for obtaining an NPDES Storm Water Permit prior to initiating construction if the construction activity associated with the project will result in the disturbance of five (5) or more acres; total land area. An NPDES Storm Water Permit may be obtained by submitting a properly completed Notice of Intent (NOI) form by certified mail to the Illinois EPA, Division of Water Pollution Control, Permit Section.
 - g. That applicant shall implement erosion control measures consistent with the "Illinois Urban Manual" (IEPA/USDA, NRCS; 1995)

This determination is applicable only to the permit program administered by the Corps of Engineers. It does not eliminate the need to obtain other Federal, state or local approvals before beginning work.

You are reminded that the permit is based on submitted plans. Variations from these plans shall constitute a violation of Federal law and may result in the revocation of the permit. If this nationwide permit is modified, reissued, or revoked during this period, the provisions described at 33 CFR 330.6(b) will apply.

This jurisdictional determination is considered an approved jurisdictional determination in accordance with final regulations published on March 28, 2000 (65 FR 16485-16503). Enclosed is a Notification of Administrative Appeal Options and Process and Request for Appeal for your consideration and use. This determination can be appealed. The jurisdictional determination is valid for a period of five years from the date of this letter unless new information warrants revision of this determination before the expiration date.

If you have any questions, concerning this matter, please contact me at (314) 331-8185. Please include the following identification number with any future inquiries regarding this project: 200302931.

Sincerely,

Susan L. J. Horneman

Project Manager

Illinois Permits Region

Fir Englosure

> Copy Furnished: w/o enclosure

Mr. Paul Mauer, Illinois Department of Natural Resources Mr. James Allison, Illinois Environmental Protection Agency

ATTACHMENT A

COMPLETED WORK CERTIFICATION

Date of Issuance: March 15, 2005

File Number: 200302931

Name of Permittee: Mary C. Lamie, IDOT, Division of Highways, District 8

River Basin/County/State: Illinois River/Calhoun County/Illinois

Upon completion of this activity authorized by this permit and any mitigation required by the permit, sign this certification and return it to the following address:

U.S. Army Corps of Engineers Attn: Regulatory Branch (CO-F) 1222 Spruce Street St. Louis, Missouri 63103-2833

(Please note that your permitted activity is subject to a compliance inspection by a U.S. Army Corps of Engineers representative. If you fail to comply with this permit, you are subject to permit suspension, modification or revocation.)

I hereby certify that the work authorized by the above referenced permit has been completed in accordance with the terms and conditions of the said permit, and required mitigation was completed in accordance with the permit conditions.

| | | | | | | 10 10 | | |
|----------|----------|-----------|---|--------|--------|-------|-----|----------|
| Characte | c 1 | Permitte | | | no | to | | |
| Oignan | ire or i | Lei mille | 5 | 7 h 10 | 3.5 14 | | 1.0 | LED WHAT |



Nationwide Permit Summary

U.S Army Corps Of Engineers St. Louis District

No. 14, LINEAR TRANSPORTATION PROJECTS (NWP Final Notice, 67 FR 2080)

Activities required for the construction, expansion, modification, or improvement of linear transportation crossings (e.g., highways, railways, trails, and airport runways and taxiways) in waters of the United States, including wellands, provided the activity meets the following criteria:

- a. This NWP is subject to the following acreage and linear limits:
- (1) For public linear transportation projects in non-tidal waters, provided the discharge does not cause the loss of greater than 1/2 acre of waters of the United States, or
- (2) For public linear transportation projects in tidal waters or non-tidal wetlands adjacent to tidal waters, provided the discharge does not cause the loss of greater than 1/3 acre of waters of the United States.
- b. The permittee must notify the District Engineer in accordance with General Condition 13 if any of the following criteria are met:
- (1) The discharge causes the loss of greater than 1/10 acre of waters of the United States; or
- (2) There is a discharge in a special aquatic site, including watlands:
- c. The notification must include a compensatory mitigation proposal to offset permanent losses of waters of the United States to ensure that those losses result only in minimal adverse effects to the aquatic environment and a statement describing how temporary losses of waters of the United States will be minimized to the maximum extent practicable;
- d. For discharges in special aquatic sites, including wetlands, the notification must include a delineation of the affected special aquatic sites.
- e. The width of the fill is limited to the minimum necessary for the crossing;
- f. This permit does not authorize stream channelization, and the authorized activities must not cause more than minimal changes to the hydraulic flow characteristics of the stream, increase flooding, or cause more than minimal degradation of water quality of any stream (see General Conditions 9 and 21);
- g. This permit cannot be used to authorize non-linear features commonly associated with transportation projects, such as vehicle maintenance or storage buildings, parking lots, train stations, or aircraft hangars; and
- h. The crossing is a single and complete project for crossing a water of the United States. Where a road segment (i.e., the shortest segment of a road with independent utility that is part of a larger project) has multiple crossings of streams (several single and complete projects) the Corps will consider whether it should use its discretionary authority to require an individual permit. (Sections 10 and 404)

Note: Some discharges for the construction of farm roads, forest roads, or temporary roads for moving mining equipment may be eligible for an exemption from the need for a Section 404 permit (see 33 CFR 323.4).

NATIONWIDE PERMIT CONDITIONS

General Conditions: The following general conditions must be followed in order for any authorization by a NWP to be valid:

- Navigation. No activity may cause more than a minimal adverse effect on navigation.
- 2. Proper Maintenance: Any structure or fill authorized shall be properly maintained, including maintenance to ensure public safety.
- 3. Soil Erosion and Sediment Controls. Appropriate soil erosion and sediment controls must be used and maintained in effective operating condition during construction, and all exposed soil and other fills, as well as any work below the ordinary high water mark or high tide line, must be permanently stabilized at the earliest practicable date.
 Permittees are encouraged to perform work within waters of the United States during periods of low-flow or no-flow.
- 4. Aquatic Life Movements. No activity may substantially disrupt the life-cycle movements of those species of aquatic life indigenous to the waterbody, including those species that normally migrate through the area, unless the activity's primary purpose is to impound water. Culverts placed in streams must be installed to maintain low flow conditions.
- Equipment. Heavy equipment working in wetlands must be placed on mats, or other measures must be taken to minimize soil disturbance.
- 6. Regional and Case-By-Case Conditions. The activity must comply with any regional conditions, which may have been added by the Division Engineer (see 33 CFR 330.4(e)) and with any case specific conditions added by the Corps or by the state or tribe in its Section 401 Water Quality Certification and Coastal Zone Management Act consistency determination.
- 7. Wild and Scenic Rivers. No activity may occur in a component of the National Wild and Scenic River System; or in a river officially designated by Congress as a "study river" for possible mix inclusion in the system, while the river is in an official study status; unless the

appropriate Federal agency, with direct management responsibility for such river, has determined in writing that the proposed activity will not adversely affect the Wild and Scenic River designation, or study status. Information on Wild and Scenic Rivers may be obtained from the appropriate Federal land management agency in the area (e.g., National Park Service, US Forest Service, Bureau of Land Management, US Fish and Wildlife Service).

- 8. Tribal Rights. No activity or its operation may impair reserved tribal rights, including, but not limited to, reserved water rights and treaty fishing and hunting rights.
- 9. Water Quality. (a) In certain States and tribal lands an individual 401 water quality certification must be obtained or waived (See 33 CFR 330.4(c)).
- (b) For NWPs 12, 14, 17, 18, 32, 39, 40, 42, 43, and 44, where the State or tribal 401 certification (either generically or individually) does not require or approve a water quality management measures, the permittee must provide water quality management measures that will ensure that the authorized work does not result in more than minimal degradation of water quality (or the Corps determines that compliance with state or local standards, where applicable, will ensure no more than minimal adverse effect on water quality). An important component of a water quality management plan includes stormwater management that minimizes degradation of the downstream aquatic system. including water quality (Refer to General Condition 21 for stormwater management requirements). Another important component of a water quality management plan is the establishment and maintenance of vegetated buffers next to open waters, including streams (Refer to General Condition 19 for vegetated buffer requirements for the NWPs). This condition is only applicable to projects that have the potential to affect water quality. While appropriate measures must be taken, in most cases it is not necessary to conduct detailed studies to identify such measures or to require monitoring.
- 10. Coastal Zone Management. In certain states, an individual state coastal zone management consistency concurrence must be obtained or waived (see 33 CFR 330.4(d)).
- 11. Endangered Species, (a) No activity is authorized under any NWP, which is likely to jeopardize the continued existence of a threatened or endangered species, or a species proposed for such designation, as identified under the Federal Endangered Species Act. or which will destroy or adversely modify the critical habitat of such species. Non-federal permittees shall notify the District Engineer If any listed species or designated critical habitat might be affected or is in the vicinity of the project, or is located in the designated critical habitat and shall not begin work on the activity until notified by the District Engineer that the requirements of the Endangered Species Act have been satisfied and that the activity is authorized. For activities that may affect Federally-listed endangered or threatened species or designated critical habitat, the notification must include the name(s) of the endangered or threatened species that may be affected by the proposed work or that utilize the designated critical habitat that may be affected by the proposed work. As a result of formal or informal consultation with the FWS or NMFS, the District Engineer may add species-specific regional endangered species conditions to the NWPs.

- (b) Authorization of an activity by a nationwide permit does not authorize the 'take' of a threatened or endangered species as defined under the Federal Endangered Species Act. In the absence of separate authorization (e.g., an ESA Section 10 Permit, a Biological Opinion with 'incidental take' provisions, etc.) from the US Fish and Wildlife Service or the National Marine Fisheries Service, both lethal and non-lethal 'takes' of protected species are in violation of the Endangered Species Act. Information on the location of threatened and endangered species and their critical habitat can be obtained directly from the offices of the US Fish and Wildlife Service and National Marine Fisheries Service or their World Wide Web pages at http://www.fws.gov/r9endspp/endspp.html and http://www.nfms.noaa.gov/prot__res/overview/es.html, respectively.
- 12. Historic Properties. No activity, which may affect historic properties, listed, or eligible for listing, in the National Register of Historic Places is authorized, until the DE has complied with the provisions of 33 CFR part 325, Appendix C. The prospective permittee must notify the District Engineer If the authorized activity may affect any historic properties listed, determined to be eligible, or which the prospective permittee has reason to believe may be eligible for listing on the National Register of Historic Places, and shall not begin the activity until notified by the District Engineer that the requirements of the National Historic Preservation Act have been satisfied and that the activity is authorized. Information on the location and existence of historic resources can be obtained from the State Historic Preservation Office and the National Register of Historic Places (see 33 CFR 3 t330.4(g)). For activities that may affect historic properties listed in, or a significant transfer in the state of the st eligible for listing in the National Register of Historic Places, the notification must state which historic property may be affected by the a proposed work or include a vicinity map indicating the location of the historic property.
- 13. Notification. (a) Timing: Where required by the terms of the NWP, the prospective permittee must notify the District Engineer with a preconstruction notification (PCN) as early as possible. The District Engineer must determine if the PCN is complete within 30 days of the date of receipt and can request the additional information necessary to make the PCN complete only once. However, if the prospective permittee does not provide all of the requested information, then the District Engineer will notify the prospective permittee that the PCN is still incomplete and the PCN review process will not commence until all of the requested information has been received by the District Engineer. The prospective permittee shall not begin the activity:
- (1) Until notified in writing by the District Engineer that the activity may proceed under the NWP with any special conditions imposed by the District or Division Engineer; or
- (2) If notified in writing by the District or Division Engineer that an individual permit is required; or
- (3) Unless 45 days have passed from the District Engineer's receipt of the complete notification and the prospective permittee has not received written notice from the District or Division Engineer. Subsequently, the permittee's right to proceed under the NWP may be modified, suspended, or revoked only in accordance with the procedure set forth in 33 CFR 330.5(d)(2).
- (b) Contents of Notification: The notification must be in writing and include the following information:

- (1) Name, address, and telephone numbers of the prospective permittee;
 - (2) Location of the proposed project;
- (3) Brief description of the proposed project; the project's purpose; direct and indirect adverse environmental effects the project would cause; any other NWP(s), regional general permit(s), or individual permit(s) Used or intended to be Used to authorize any part of the proposed project or any related activity. Sketches should be provided when necessary to show that the activity complies with the terms of the NWP (Sketches usually clarify the project and when provided result in a quicker decision); and
- (4) For NWPs 7, 12, 14, 18, 21, 34, 38, 39, 40, 41, 42, and 43, the PCN must also include a delineation of affected special aquatic sites, including wetlands, vegetated shallows (e.g., submerged aquatic vegetation, seagrass beds), and riffle and pool complexes (see paragraph 13(f));
- (5) For NWP 7, Outlall Structures and Maintenance, the PCN must include information regarding the original design capacities and configurations of those areas of the facility where maintenance dredging or excavation is proposed.
- (6) For NWP 14, Linear Transportation Projects, the PCN must include a compensatory mitigation proposal to offset permanent losses of waters of the US and a statement describing how temporary losses of waters of the US will be minimized to the maximum extent practicable.
- (7) For NWP 21, Surface Coal Mining Activities, the PCN must include an Office of Surface Mining (OSM) or state-approved mitigation plan. To be authorized by this NWP, the District Engineer must determine that the activity complies with the terms and conditions of the NWP and that the adverse environmental effects are minimal both individually and cumulatively and must notify the project sponsor of this determination in writing;
- (8) For NWP 27, Stream and Wetland Restoration Activities, the PCN must include documentation of the prior condition of the site that will be reverted by the permittee.
- (9) For NWP 29, Single-Family Housing, the PCN must also include:
- (I) Any past use of this NWP by the individual permittee and/or the permittee's spouse;
- (ii) A statement that the single-family housing activity is for a personal residence of the permittee;
- (iii) A description of the entire parcel, including its size, and a delineation of wetlands. For the purpose of this NWP, parcels of land measuring 1/4 acre or less will not require a formal on-site delineation. However, the applicant shall provide an indication of where the wetlands are and the amount of wetlands that exists on the property. For parcels greater than 1/4 acre in size, a formal wetland delineation must be prepared in accordance with the current method required by the Corps. (See paragraph 13(f));
- (iv) A written description of all land (including, if available, legal descriptions) owned by the prospective permittee and/or the prospective permittee's spouse, within a one mile radius of the parcel, in any form of ownership (including any land owned as a partner, corporation, joint tenant, co-tenant, or as a tenant-by-the-entirety) and any land on which a purchase and sale agreement or other contract for sale or purchase has been executed;
 - (10) For NWP 31, Maintenance of Existing Flood Control

- Facilities, the prospective permittee must either notify the District.

 Engineer with a PCN prior to each maintenance activity or submit a five year (or less) maintenance plan. In addition, the PCN must include all of the following:
- (i) Sufficient baseline information so as to identify the approved channel depths and configurations and existing facilities.
 Minor deviations are authorized, provided the approved flood control protection or drainage is not increased;
- (ii) A delineation of any affected special aquatic sites, including wetlands; and,
 - (iii) Location of the dredged material disposal site.
- (11) For NWP 33, Temporary Construction, Access, and Dewatering, the PCN must also include a restoration plan of reasonable measures to avoid and minimize adverse effects to aquatic resources.
- (12) For NWP's 39, 43, and 44, the PCN must also include a written statement to the District Engineer explaining how avoidance and minimization of losses of waters of the US were achieved on the project site.
- (13) For NWP 39 and NWP 42, the PCN must include a compensatory mitigation proposal that offsets unavoidable losses of waters of the US or justification explaining why compensatory mitigation should not be required. For discharges that cause the loss of greater than 300 linear feet of an intermittent stream bed, to be authorized, the District Engineer must determine that the activity complies with the other terms and conditions of the NWP, determine adverse environmental effects are minimal both individually and cumulatively; and waive the limitation on stream impacts in writing before the permittee may proceed;
- (14) For NWP 40 (Agricultural Activities), the PCN must include, a compensatory mitigation proposal to offset losses of waters of the US. This NWP does not authorize the relocation of greater than 300 linear-feet of existing serviceable drainage ditches constructed in non-tidal streams unless, for drainage ditches constructed in intermittent non-tidal streams, the District Engineer waives this criterion in writing, and the District Engineer has determined that the project complies with all terms and conditions of this NWP, and that any adverse impacts of the project on the aquatic environment are minimal, both individually and cumulatively;
- (15) For NWP 43 (Stormwater Management Facilities), the PCN must include, for the construction of new stormwater management facilities, a maintenance plan (in accordance with state and local requirements, if applicable) and a compensatory mitigation proposal to offset losses of waters of the US. For discharges that cause the loss of greater than 300 linear feet of an intermittent streambed, to be authorized, the District Engineer must determine that the activity complies with the other terms and conditions of the NWP, determine adverse environmental effects are minimal both individually and cumulatively, and waive the limitation on stream impacts in writing before the permittee may proceed;
- (16) For NWP 44, Mining Activities, the PCN must include a description of all waters of the US adversely affected by the project, a description of measures taken to minimize adverse effects to waters of the US, a description of measures taken to comply with the criteria of the NWP, and a reclamation plan (for aggregate mining activities in isolated waters and non-tidal wetlands adjacent to headwaters and any hard rock/mineral mining activities).
- (17) For activities that may adversely affect Federally-listed endangered or threatened species, the PCN must include the name(s) of those endangered or threatened species that may be affected by the proposed work or utilize the designated critical habitat that may be

affected by the proposed work.

- (18) For activities that may affect historic properties listed in, or eligible for listing in, the National Register of Historic Places, the PCN must state which historic property may be affected by the proposed work or include vicinity map indicating the location of the historic property.
- (c) Form of Notification: The standard individual permit application form (Form ENG 4345) may be Used as the notification but must clearly indicate that it is a PCN and must include all of the information required in (b) (1)-(19) of General Condition 13. A letter containing the requisite information may also be used.
- (d) District Engineer's Decision: In reviewing the PCN for the proposed activity, the District Engineer will determine whether the activity authorized by the NWP will result in more than minimal individual or cumulative adverse environmental effects or may be contrary to the public interest. The prospective permittee may, optionally, submit a proposed mitigation plan with the PCN to expedite the process and the District Engineer will consider any proposed compensatory mitigation the applicant has included in the proposal in determining whether the net adverse environmental effects to the aquatic environment of the proposed work are minimal. If the District Engineer determines that the activity complies with the terms and conditions of the NWP and that the adverse effects on the aquatic environment are minimal, the District Engineer will notify the permittee and include any conditions the District Engineer deems necessary. Any compensatory mitigation proposal must be approved by the District Engineer prior to commencing work. If the prospective permittee is required to submit a compensatory mitigation proposal with the PCN, the proposal may be either conceptual or detailed. If the prospective permittee elects to submit a compensatory mitigation plan with the PCN, the District Engineer will expeditiously review the proposed compensatory mitigation plan. The District Engineer must review the plan within 45 days of receiving a complete PCN and determine whether the conceptual or specific proposed mitigation would ensure no more than minimal adverse effects on the aquatic environment. If the net adverse effects of the project on the aquatic environment (after consideration of the compensatory mitigation proposal) are determined by the District Engineer to be minimal, the District Engineer will provide a timely written response to the applicant stating that the project can proceed under the terms and conditions of the nationwide permit. If the District Engineer determines that the adverse effects of the proposed work are more than minimal, then he will notify the applicant either: (1) That the project does not qualify for authorization under the NWP and instruct the applicant on the procedures to seek authorization under an individual permit; (2) that the project is authorized under the NWP subject to the applicant's submission of a mitigation proposal that would reduce the adverse effects on the aquatic environment to the minimal level; or (3) that the project is authorized under the NWP with specific modifications or conditions. Where the District Engineer determines that mitigation is required in order to ensure no more than minimal adverse effects on the aquatic environment, the activity will be authorized within the 45day PCN period, including the necessary conceptual or specific mitigation or a requirement that the applicant submit a mitigation proposal that would reduce the adverse effects on the aquatic environment to the minimal level. When conceptual mitigation is included, or a mitigation plan is required under item (2) above, no work

in waters of the US will occur until the District Engineer has approved a specific mitigation plan.

(e) Agency Coordination: The District Engineer will consider any comments from Federal and State agencies concerning the proposed activity's compliance with the terms and conditions of the NWPs and the need for miligation to reduce the project's adverse effects on the aquatic environment to a minimal level.

For activities requiring notification to the District Engineer that result in the loss of greater than 1/2 acre of waters of the US, the District Engineer will, upon receipt of a notification, provide immediately (e.g., via facsimile transmission, overnight mail, or other expeditious manner), a copy to the appropriate offices of the Fish and Wildlife Service, State natural resource or water quality agency, EPA, State Historic Preservation Officer (SHPO), and, if appropriate, the National Marine Fisheries Service. With the exception of NWP 37, these agencies will then have 10 calendar days from the date the material is transmitted to telephone or fax the District Engineer notice that they intend to provide substantive, site-specific comments. If so contacted by an agency, the District Engineer will wait an additional 15 calendar days before making a decision on the notification. The District Engineer will fully consider agency comments received within the specified time frame, but will provide no response to the resource agency, except as provided below. The District Engineer will indicate in the administrative record associated with each notification that the resource agencies' concerns were considered. As required by Section 305(b)(4)(B) of the Magnuson-Stevens Fishery Conservation and Management Act, the District Engineer will provide a response to National Marine Fisheries Service within 30 days of receipt of any Essential Fish Habitat conservation recommendations. Applicants are encouraged to provide the Corps multiple copies of notifications to expedite agency notification.

- (f) Wetlands Delineations: Wetland delineations must be prepared in accordance with the current method required by the Corps. For NWP 29 see paragraph (b)(9)(iii) for parcels less than 1/4 acre in size. The permittee may ask the Corps to delineate the special aquatic site. There may be some delay if the Corps does the delineation. Furthermore, the 45-day period will not start until the wetland delineation has been completed and submitted to the Corps, where appropriate.
- 14. Compliance Certification. Every permittee who has received a nationwide permit verification from the Corps will submit a signed certification regarding the completed work and any required mitigation. The certification will be forwarded by the Corps with the authorization letter. The certification will include: (a) A statement that the authorized work was done in accordance with the Corps authorization, including any general or specific conditions; (b) A statement that any required mitigation was completed in accordance with the permit conditions; and (c) The signature of the permittee certifying the completion of the work and mitigation.
- 15. Use of Multiple Nationwide Permits. The use of more than one NWP for a single and complete project is prohibited, except when the acreage loss of waters of the US authorized by the NWPs does not exceed the acreage limit of the NWP with the highest specified acreage limit. For example, if a road crossing over tidal waters is constructed under NWP 14, with associated bank stabilization.

authorized by NWP 13, the maximum acreage loss of waters of the US for the total project cannot exceed 1/3 acre.

- 16. Water Supply Intakes. No activity, including structures and work in navigable waters of the US or discharges of dredged or fill material, may occur in the proximity of a public water supply intake except where the activity is for repair of the public water supply intake structures or adjacent bank stabilization.
- 17. Shellfish Beds. No activity, including structures and work in navigable waters of the US or discharges of dredged or fill material, may occur in areas of concentrated shellfish populations, unless the activity is directly related to a shellfish harvesting activity authorized by NWP 4.
- 18. Suitable Material. No activity, including structures and work in navigable waters of the US or discharges of dredged or fill material, may consist of unsuitable material (e.g., trash, debris, car bodies, asphalt, etc.) and material Used for construction or discharged must be free from toxic pollutants in toxic amounts (see Section 307 of the Clean Water Act).
- 19. Mitigation. The District Engineer will consider the factors discussed below when determining the acceptability of appropriate and practicable mitigation necessary to offset adverse effects on the aquatic environment that are more than minimal.
- (a) The project must be designed and constructed to avoid and minimize adverse effects to waters of the US to the maximum extent with practicable at the project site (i.e., on site).

1

- (b) Mitigation in all its forms (avoiding, minimizing, rectifying, reducing or compensating) will be required to the extent necessary to ensure that the adverse effects to the aquatic environment are minimal.
- (c) Compensatory mitigation at a minimum one-for-one ratio will be required for all wetland impacts requiring a PCN, unless the District Engineer determines in writing that some other form of mitigation would be more environmentally appropriate and provides a project-specific waiver of this requirement. Consistent with National policy, the District Engineer will establish a preference for restoration of wetlands as compensatory mitigation, with preservation used only in exceptional circumstances.
- (d) Compensatory mitigation (i.e., replacement or substitution of aquatic resources for those impacted) will not be used to increase the acreage losses allowed by the acreage limits of some of the NWPs. For example, 1/4 -acre of wetlands cannot be created to change a 3/4 -acre loss of wetlands to a 1/2 -acre loss associated with NWP 39 verification. However, 1/2 -acre of created wetlands can be used to reduce the impacts of a 1/2 -acre loss of wetlands to the minimum impact level in order to meet the minimal impact requirement associated with NWPs.
- (e) To be practicable, the mitigation must be available and capable of being done considering costs, existing technology, and logistics in light of the overall project purposes. Examples of mitigation that may be appropriate and practicable include, but are not limited to: reducing the size of the project; establishing and maintaining wetland or upland vegetated buffers to protect open waters such as streams; and replacing losses of aquatic resource functions and values by creating, restoring, enhancing, or preserving similar functions and values, preferably in the same watershed.
- (f) Compensatory mitigation plans for projects in or near streams or other open waters will normally include a requirement for the establishment, maintenance, and legal protection (e.g., easements, deed restrictions) of vegetated buffers to open waters. In many cases, vegetated buffers will be the only compensatory mitigation required. Vegetated buffers should consist of native species. The width of the

vegetated buffers required will eddress documented water quality or aquatic habitat loss concerns. Normally, the vegetated buffer will be 25 to 50 feet wide on each side of the stream, but the District Engineers may require slightly wider vegetated buffers to address documented water quality or habitat loss concerns. Where both wetlands and open waters exist on the project site, the Corps will determine the appropriate compensatory mitigation (e.g., stream buffers or wetlands compensation) based on what is best for the aquatic environment on a watershed basis. In cases where vegetated buffers are determined to be the most appropriate form of compensatory mitigation, the District Engineer may waive or reduce the requirement to provide wetland compensatory mitigation for wetland impacts.

- (g) Compensatory mitigation proposals submitted with the "notification" may be either conceptual or detailed. If conceptual plans are approved under the verification, then the Corps will condition the verification to require detailed plans be submitted and approved by the Corps prior to construction of the authorized activity in waters of the
- (h) Permittees may propose the use of mitigation banks, in-lieu fee arrangements or separate activity-specific compensatory mitigation. In all cases that require compensatory mitigation, the mitigation provisions will specify the party responsible for accomplishing and/or complying with the mitigation plan.
- 20. Spawning Areas. Activities, including structures and work in navigable waters of the US or discharges of dredged or fill material, in spawning areas during spawning seasons must be avoided to the maximum extent practicable. Activities that result in the physical destruction (e.g., excavate, fill, or smother downstream by substantial turbidity) of an important spawning area are not authorized.

21: Management of Water Flows. To the maximum extent practicable, the activity must be designed to maintain preconstruction. downstream flow conditions (e.g., location, capacity, and flow rates). Furthermore, the activity must not permanently restrict or impede the passage of normal or expected high flows (unless the primary purpose of the fill is to impound waters) and the structure or discharge of dredged or fill material must withstand expected high flows. The activity must, to the maximum extent practicable, provide for retaining excess flows from the site, provide for maintaining surface flow rates from the site similar to preconstruction conditions, and provide for not increasing water flows from the project site, relocating water, or redirecting water flow beyond preconstruction conditions. Stream channelizing will be reduced to the minimal amount necessary, and the activity must, to the maximum extent practicable, reduce adverse effects such as flooding or erosion downstream and upstream of the project site, unless the activity is part of a larger system designed to manage water flows. In most cases, it will not be a requirement to conduct detailed studies and monitoring of water flow.

This condition is only applicable to projects that have the potential to affect waterflows. While appropriate measures must be taken, it is not necessary to conduct detailed studies to identify such measures or require monitoring to ensure their effectiveness. Normally, the Corps will defer to state and local authorities regarding management of water flow.

- 22. Adverse Effects From Impoundments. If the activity, including structures and work in navigable waters of the US or discharge of dredged or fill material, creates an impoundment of water, adverse effects on the aquatic system caused by the accelerated passage of water and/or the restriction of its flow shall be minimized to the maximum extent practicable.
- 23. Waterfowl Breeding Areas. Activities, including structures and work in navigable waters of the US or discharges of dredged or fill-

material, into breeding areas for migratory waterfowl must be avoided to the maximum extent practicable.

- 24. Removal of Temporary Fills. Any temporary fills must be removed in their entirety and the affected areas returned to their preexisting elevation.
- 25. Designated Critical Resource Waters. Critical resource waters include, NOAA-designated marine sanctuaries, National Estuarine Research Reserves, National Wild and Scenic Rivers, critical habitat for Federally listed threatened and endangered species, coral reefs, State natural heritage sites, and outstanding national resource waters or other waters officially designated by a State as having particular environmental or ecological significance and identified by the District Engineer after notice and opportunity for public comment. The District Engineer may also designate additional critical resource waters after notice and opportunity for comment.
- (a) Except as noted below, discharges of dredged or fill material into waters of the US are not authorized by NWPs 7, 12, 14, 16, 17, 21, 29, 31, 35, 39, 40, 42, 43, and 44 for any activity within, or directly affecting, critical resource waters, including wetlands adjacent to such waters. Discharges of dredged or fill materials into waters of the US may be authorized by the above NWPs in National Wild and Scenic Rivers if the activity complies with General Condition 7. Further, such discharges may be authorized in designated critical habitat for Federally listed threatened or endangered species if the activity complies with General Condition 11 and the US Fish and Wildlife Service or the National Marine Fisheries Service has concurred in a determination of compliance with this condition.
 - (b) For NWPs 3, 8, 10, 13, 15, 18, 19, 22, 23, 25, 27, 28, 30, 33, 34, 36, 37, and 38, notification is required in accordance with General Condition 13, for any activity proposed in the designated critical resource waters including wetlands adjacent to those waters. The District Engineer may authorize activities under these NWPs only after he determines that the impacts to the critical resource waters will be no more than minimal.
 - 26. Fills Within 100-Year Floodplains. For purposes of this General Condition, 100-year floodplains will be identified through the existing Federal Emergency Management Agency's (FEMA) Flood Insurance Rate Maps or FEMA-approved local floodplain maps.
 - (a) Discharges in Floodplain; Below Headwaters, Discharges of dredged or fill material into waters of the US within the mapped 100-year floodplain, below headwaters (i.e. five cfs), resulting in permanent above-grade fills, are not authorized by NWPs 39, 40, 42, 43, and 44.
 - (b) Discharges in Floodway; Above Headwaters. Discharges of dredged or fill material into waters of the US within the FEMA or locally mapped floodway; resulting in permanent above-grade fills, are not authorized by NWPs 39, 40, 42, and 44.
 - (c) The permittee must comply with any applicable FEMA-approved state or local floodplain management requirements.
 - 27. Construction Period. For activities the Corps has not verified that and the project were commenced or under contract to commence by the expiration date of the NWP (or modification or revocation date), the work must be completed within 12- months after such date (including any modification that affects the project).

For activities that have been verified and the project was commenced or under contract to commence within the verification period, the work must be completed by the date determined by the Corps.

For projects that have been verified by the Corps, an extension of a

Corps approved completion date maybe requested. This request must be submitted at least one month before the previously approved completion date.

D. Further Information

- District engineers have authority to determine if an activity complies with the terms and conditions of an NWP.
- 2. NWPs do not obviate the need to obtain other Federal, State, or local permits, approvals, or authorizations required by law.
- 3. NWPs do not grant any property rights or exclusive privileges.
- NWPs do not authorize any injury to the property or rights of others.
- 5. NWPs do not authorize interference with any existing or * proposed Federal project,

Section 10 Special Condition: The permittee understands and agrees that, if future operations by the US require the removal, relocation, or other alteration, of the structure or work herein authorized, or if, in the opinion of the Secretary of the Army or is authorized representative, said structure or work shall cause unreasonable obstruction to the free navigation of the navigable waters, the permittee will be required, upon due notice from the Corps of Engineers, to remove, relocate, or after the structure work or obstructions caused thereby, without expense to the US. No claim shall be made against the US on account of any such removal or alteration.

DEFINITIONS

Best management practices: Best Management Practices (BMPs) are policies, practices, procedures, or structures implemented to mitigate the adverse environmental effects on surface water quality resulting from development. BMPs are categorized as structural or non-structural. A BMP policy may affect the limits on a development.

Compensatory mitigation: For purposes of Section 10/404, compensatory mitigation is the restoration, creation, enhancement, or in exceptional circumstances, preservation of wellands and/or other aquatic resources for the purpose of compensating for unavoidable adverse impacts, which remain, after all appropriate and practicable avoidance and minimization has been achieved.

Creation: The establishment of a wetland or other aquatic resource where one did not formerly exist.

Enhancement: Activities conducted in existing wetlands or other aquatic resources, which increase one or more aquatic functions.

Ephemeral stream: An ephemeral stream has flowing water only during, and for a short duration after, precipitation events in a typical year. Ephemeral streambeds are located above the water table year-round. Groundwater is not a source of water for the stream. Runoff from rainfall is the primary source of water for stream flow.

Farm tract: A unit of contiguous land under one ownership which is operated as a farm or part of a farm.

Flood Fringe: That portion of the 100-year floodplain outside of the floodway (often referred to as "floodway fringe."

Floodway: The area regulated by Federal, state, or local requirements to provide for the discharge of the base flood so the cumulative increase in water surface elevation is no more than a designated amount (not to exceed one foot as set by the National

Flood Insurance Program) within the 100-year floodplain.

Independent utility: A test to determine what constitutes a single and complete project in the Corps regulatory program. A project is considered to have independent utility if it would be constructed absent the construction of other projects in the project area. Portions of a multi- phase project that depend upon other phases of the project do not have independent utility. Phases of a project that would be constructed even if the other phases are not built can be considered as separate single and complete projects with independent utility.

Intermittent stream: An intermittent stream has flowing water during certain times of the year, when groundwater provides water for stream flow. During dry periods, intermittent streams may not have flowing water. Runoff from rainfall is a supplemental source of water for stream flow.

Loss of waters of the US. Waters of the US that include the filled area and other waters that are permanently adversely affected by flooding, excavation, or drainage because of the regulated activity. Permanent adverse effects include permanent above-grade, at-grade, or below-grade fills that change an aquatic area to dry land, increase the bottom elevation of a waterbody, or change the use of a waterbody. The acreage of loss of waters of the US is the threshold measurement of the impact to existing waters for determining whether a project may qualify for an NWP; it is not a net threshold that is calculated after considering compensatory mitigation that may be used to offset losses of aquatic functions and values. The loss of stream bed includes the linear feet of stream bed that is filled or excavated. Waters of the US temporarily filled, flooded, excavated, or drained, but restored to preconstruction contours and elevations after construction, are not included in the measurement of loss of waters of the US. Impacts to ephemeral waters are only not included in the acreage or *Ilinear foot measurements of loss of waters of the US or loss of stream ? bed, for the purpose of determining compliance with the threshold limits of the NWPs.

Non-tidal wetland: A non-tidal welland is a wetland (i.e., a water of the US) that is not subject to the ebb and flow of tidal waters. The definition of a wetland can be found at 33 CFR 328.3(b). Non-tidal wetlands contiguous to tidal waters are located landward of the high tide line (i.e., the spring high tide line).

Open water: An area that, during a year with normal patterns of precipitation, has standing or flowing water for sufficient duration to establish an ordinary high water mark. Aquatic vegetation within the area of standing or flowing water is either non-emergent, sparse, or absent. Vegetated shallows are considered to be open waters. The term 'open water' includes rivers, streams, lakes, and ponds. For the purposes of the NWPs, this term does not include ephemeral waters.

Perennial stream: A perennial stream has flowing water year-round during a typical year. The water table is located above the streambed for most of the year. Groundwater is the primary source of water for stream flow. Runoff from rainfall is a supplemental source of water for stream flow.

Permanent above-grade fill: A discharge of dredged or fill material into waters of the US, including wetlands, that results in a substantial increase in ground elevation and permanently converts part or all of the waterbody to dry land. Structural fills authorized by NWPs 3, 25, 36, etc. are not included.

Preservation: The protection of ecologically important wetlands or other aquatic resources in perpetuity through the implementation of appropriate legal and physical mechanisms.

Preservation may include protection of upland areas adjacent to wetlands as necessary to ensure protection and/or enhancement of

the overall aquatic ecosystem.

Restoration: Re-establishment of wetland and/or other aquatic resource characteristics and function(s) at a site where they have ceased to exist, or exist in a substantially degraded state

Riffle and pool complex: Riffle and pool complexes are special aquatic sites under the 404(b)(1) Guidelines. Riffle and pool complexes sometimes characterize steep gradient sections of streams. Such stream sections are recognizable by their hydraulic characteristics. The rapid movement of water over a course substrate in riffles results in a rough flow, turbulent surface, and high dissolved oxygen levels in the water. Pools are deeper areas associated with riffles. Pools are characterized by a slower stream velocity, a streaming flow, a smooth surface, and a finer substrate.

Single and complete project: The term 'single and complete project' is defined at 33 CFR 330.2(i) as the total project proposed or accomplished by one owner/developer or partnership or other association of owners/developers (see definition of independent utility). For linear projects, the 'single and complete project' (i.e., a single and complete crossing) will apply to each crossing of a separate water of the US (i.e., a single waterbody) at that location. An exception is for linear projects crossing a single waterbody several times at separate and distant locations: each crossing is considered a single and complete project. However, individual channels in a braided stream or river, or individual arms of a large, irregularly shaped wetland or lake, etc., are not separate waterbodies.

Stormwater management: Stormwater management is the mechanism for controlling stormwater runoff for the purposes of reducing downstream erosion, water quality degradation, and flooding and mitigating the adverse effects of changes in land use on the adverse effects of changes in land use of the adverse effects of changes in land use of the adverse effects of changes in land use of the adverse effects of the ad

Stormwater management facilities: Stormwater management facilities are those facilities, including but not limited to, stormwater retention and detention ponds and BMPs, which retain water for a period of time to control runoff and/or improve the quality (i.e., by reducing the concentration of nutrients, sediments, hezardous substances and other pollutants) of stormwater runoff.

Streambed: The substrate of the stream channel between the ordinary high water marks. The substrate may be bedrock or inorganic particles that range in size from clay to boulders. Wetlands contiguous to the streambed, but outside of the ordinary high water marks, are not considered part of the streambed.

Stream channelization: The manipulation of a stream channel to increase the rate of water flow through the stream channel. Manipulation may include deepening, widening, straightening, armoring, or other activities that change the stream-cross-section or other aspects of stream channel geometry to increase the rate of water flow through the stream channel. A channelized stream remains a water of the US, despite the modifications to increase the rate of water flow.

Tidal wetland: A tidal wetland is a wetland (i.e., a water of the US) that is inundated by tidal waters. The definitions of a wetland and tidal waters can be found at 33 CFR 328.3(b) and 33 CFR 328.3(f), respectively. Tidal waters rise and fall in a predictable and measurable rhythm or cycle due to the gravitational pulls of the moon and sun. Tidal waters and where the rise and fall of the water surface can no longer be practically measured in a predictable rhythm due to masking by other waters, wind, or other effects. Tidal-wetlands are

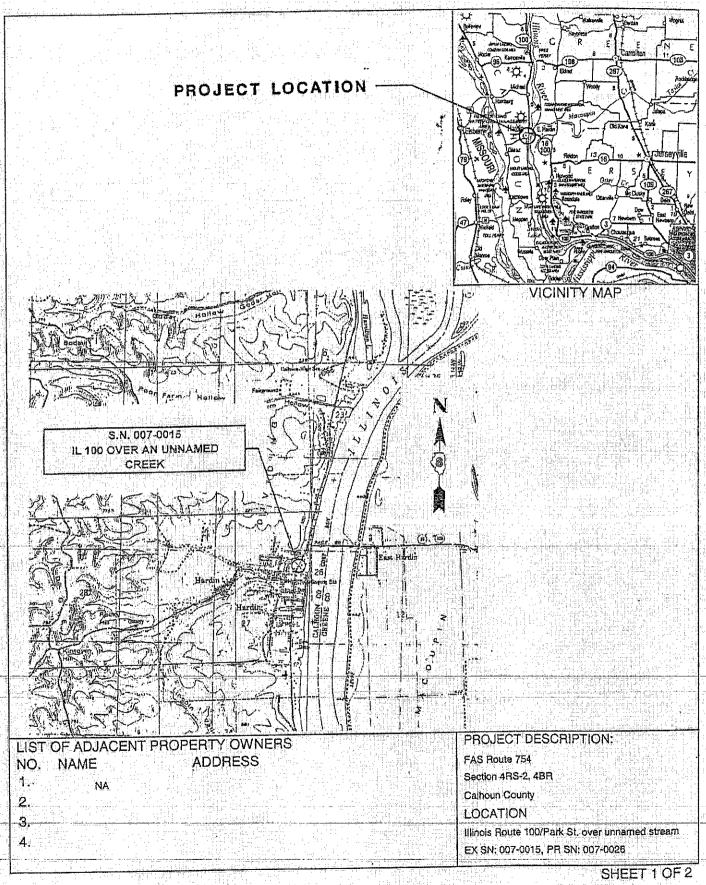
located channelward of the high tide line (i.e., spring high tide line) and are inundated by tidal waters two times per lunar month, during spring high tides.

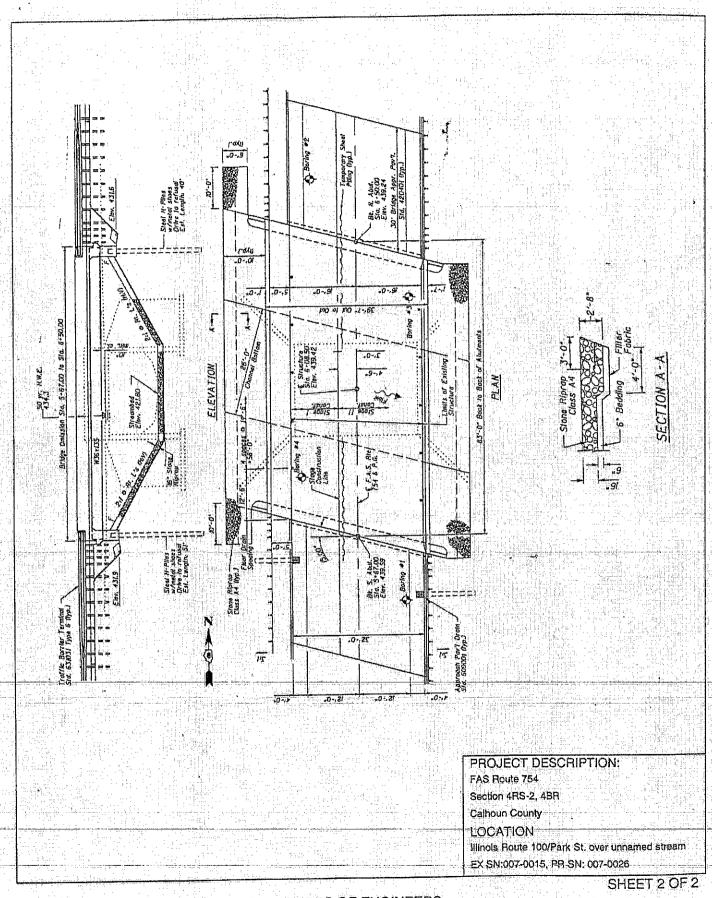
Vegetated buffer: A vegetated upland or wetland area next to rivers, streams, lakes, or other open waters, which separates the open water from developed areas, including agricultural land. Vegetated buffers provide a variety of aquatic habitat functions and values (e.g., aquatic habitat for fish and other aquatic organisms, moderation of water temperature changes, and detritus for aquatic food webs) and help improve or maintain local water quality. A vegetated buffer can be established by maintaining an existing vegetated area or planting native trees, shrubs, and herbaceous plants on land next to open waters. Mowed lawns are not considered vegetated buffers because they provide little or no aquatic habitat functions and values. The establishment and maintenance of vegetated buffers is a method of compensatory mitigation that can be used in conjunction with the restoration, creation, enhancement, or preservation of aquatic habitats to ensure that activities authorized by NWPs result in minimal adverse effects to the aquatic environment. (See General Condition 19.)

Vegetated shallow: Vegetated shallows are special aquatic sites under the 404(b)(1) Guidelines. They are areas that are permanently inundated and under normal circumstances have rooted aquatic vegetation, such as seagrasses in marine and estuarine systems and a variety of vascular rooted plants in freshwater systems.

Waterbody: A waterbody is any area that in a normal year has water flowing or standing above ground to the extent that evidence of an ordinary high water mark is established. Wetlands contiguous to the waterbody are considered part of the waterbody.

| The proposed project consist of the missing of RI. 1000Fant, Street in Prench Street in the June Page Bridge in Nariot. The proposed improvement is to raise the grade 100Fant, Street approximately 40 an elevation allowing aboves allowing a 50-year shock event on the Bittools River. Instruments with would involve their to the Artificial Control of the Art | 1. Application Number (To be assigned by Agency) 2. Date Only More Only Mo | 1. Application Number (To be adoptive by Agency) 2. Date (Day More) 4. Name and address of applicant (Day More) 5. Name and address and pile of accurate segred (Date College Vigo Interest Congruence (Date College Vigo Interest Vigo Inter | | | The same of the sa | | | | | | |
|---|--|--|--|--|--|--|--|--|--|--|--|
| 1. Application Number (To be assigned by Agercity) Cay Merth Year 4. Name and address of applicant Illinois Department of Transportation 1102 Eastport PRAZE Dates 1102 Eastport PRAZE Dates 1102 Eastport PRAZE Dates 1103 Telephone to string planted schools and the proposed activity, its purpose, and intended use. It additional apport and the proposed activity, its purpose, and intended use. It additional apport and the proposed activity, its purpose, and intended use. It additional apport and the proposed project consists of the relating of Et. 100PPAs Street born Freed Storet to fine Jude Page Redige in Nature. The proposed improvement is to miss the grade to 100PPAs Street approximately of the page. Improvement is to miss the grade to 100PPAs Street approximately and activity. The proposed improvement is to miss the grade to 100PPAs Street approximately and activity and the proposed activity. The proposed improvement is to miss the grade to 100PPAs Street approximately and activity and the proposed activity. The proposed improvement is to miss the grade to 100PPAs Street approximately and the proposed activity is proposed. Inframam work would not be set to 100PPAs Street approximately of the page. Improvement is to miss the grade to 100PPAs Street approximately and the page. Improvement is to miss the grade to 100PPAs Street approximately and the page. Improvement is to miss the grade to 100PPAs Street approximately and the page of the structure is 10 development and the structure is 10 development and the structure is 10 development and the structure and the structure is 10 development. No well and the page of the structure is 10 development and the page of the structure and the structure is 10 development and structure. In the structure is 10 development and structure and the structure is 10 development and structure. In 10 development with the 10 development and structure is 10 development and structure. In 10 development and structure is 10 development and structure is 10 development and structure. In 1 | 1. Application Number (To be assigned by Agentory) A. Name and address of applicant (Illinois Department of Transportation Illinois Second Plaza Drive Collinovilla, Illinois 68234-4198 Transported organic organ | 1. Application Number (To be accepted by Agents) (Day Noon) (A. Name and address of applicant (Illinois Department of Transportation 11/2 Eastport Plaza Drive Collisaville, Illinois 6223-6-198 (Collisaville, Illinois 6223-6-198 (Collisavill | | | | JC | INT APPLIC | CATION FORM | | | |
| 4. Name and address of applicant Illinois Department of Transportation 1102 Eastron Plaza Drive Collinavilla, Illinois 62234-5198 Telephone on Culting bosiness hours AC (618) 346-3100 6. Disective in detail the purposed activity, its purpose, and intended use. If additional space is research, activities dedictional support information to each agency applicate 1. The proposed project oxivation of the missing of RL 100Park. Street from French Street to the Jose Page Ridge in Hardin. The proposed improvement is to raise the grade 1. Oxforts Street approximately 4" to an elevation allowing access to and from Hardin during a Soyear food even on the lifects Rev. Instrasam work would involve the rate beingting access to and street in Hardin during a Soyear food even on the lifects Rev. Instrasam work would involve the rate beingting access to a for the bridge access to a formation of additional street even an invariant and would involve the rate beingting access to a formation of additional street even an invariant and would involve the rate beingting access to a formation of additional street even an invariant and the project. The adjustment and extend appropriately 7" to first of the street of the street of the bridge access to the project of the street of the bridge access to the project of the street of th | A. Name and address of applicant Illinois Department of Transportation Illinois Department of | A. Name and address of approximate 4. Name and address of approximate 1. Same a document of of Transportation 1. Same a document of a Transportation 1. Control Plans 2014-9 198 Treeptone ms. plating business hours ACI (\$18) 3.46-3100 The proposed activity, its proposes, and interchel use. If auditional appears in counting business hours ACI (\$18) 3.46-3100 The proposed activity, its proposes, and interchel use. If auditional appears in counting business hours The proposed accounts of the raining of its proposed activity, its proposed activity, its proposed activity, its proposed activity is appeared to the activity and activity and activity and activity and activities and activity and activities and activit | i 1 Andi | lication Number (To be assig | ned by Agency) | 2. Date | | The same in the same | | gny. | |
| 4. Name and address of applicant (Illimois Department of Transportation 1102 Eastport Plazas Drive Collinsville, Illimois 80234-6199 Telephone on Juling Scaliness hours AC (618) 346-3100 6. Describe in detail the proposed activity, its purpose, and intended use, it additional space is needed, attached additional support information to each approxy applicant (Option Seed approximately of to an elevation allowing aposes to and from Harring space is needed, attached additional support information to each approxy applicant (Option Seed approximately of to an elevation allowing aposes to and from Harring slapes in review, Bull Harring Seed approximately of the selection of advisors and extend approximately of the selection of advisors and extend approximately of the selection of advisors and extend approximately of the selection of | A. Name and address of applicant Illinois Department of Transportation 1102 Estabout Plaza Drive Collinsvilla, litinois 62234-6198 Telephone no. Juming business bross- AC (618) 346-3100 A. (618) 34 | 4. Name and address of applicant Illinois Department of Transportation 1.02 Eastport Plaza Drive Collisville, lithrois 6223-4-0198 Collisville, lithrois | 1 | | | | | | ADDIG TIGGGTES | | |
| 4. Name and address of applicant Illimois Department of Transportation 1102 Early Plaza Dive Collinsville, Minois 82234-6198 Telephone no during brainess hours AC (618) 346-3100 6. Describe in detail the proposed activity, its purpose, and intended use. It additional space is needed, attaching during brainess hours AC (618) 346-3100 7. Describe in detail the proposed activity, its purpose, and intended use. It additional space is needed, attaching during the proposed scheduly and a proposed activity, its purposes, and intended use. It additional space is needed, attaching during the proposed intended use. It additional space is needed, attaching during a large proposed improvement is to raise the grade Transportation of the raising of R1. 100P and Standard and Collins and Support Information to each agency applicant for the standard register of the standard approximately 71 to an elevation alrowing access to and from Harind using a 50-year 800 devert on the lifecia River, instrument on the lifecia River, instrument on the standard approximately 77 from 10 questional of the standard approximately 77 in control operations and standard approximately 77 from 10 questional of the standard approximately 77 incom 10 questional of the standard and control approximately 77 incomplete and control of the standard approximately 77 incomplete and provided and provided and approximately 78 incomplete and provided and provided approximately 78 incomplete and provided approximately 78 incomplete and provided approximately 78 incomplete an | A. Name and address of applicant Illinois Department of Transportation 1102 Estabout Plaza Drive Collinsvilla, litinois 62234-6198 Telephone no. Juming business bross- AC (618) 346-3100 A. (618) 34 | 4. Name and address of applicant Illinois Department of Transportation 1.02 Eastport Plaza Drive Collisville, lithrois 6223-4-0198 Collisville, lithrois | | | | | Month | Year | | y Tab | |
| Illinois Department of Transportation 1102 Eastport Plaza Drive Collinaville, Binniois 82234-5198 Telephone no, Juring business bouts AVC (618) 348-5100 6. Describe in detail the proposed activity, its purpose, and intended use. If additional appace is needed, attached additional support information to each agency application of the proposed activity. Its purpose, and intended use. If additional appace is needed, attached additional support information to each agency application of the proposed disposed to cross to the raining of fit. 1907-yrs. Stared from Pracof. Stiess to the John Page Bridge in Handrin. The proposed approximates the to an elevation activity as ones to an intended not to the line of fiver. In the line of fiver, in the line of fiver in the line of fiver in the li | Victor A. Moderer, Delicino Engineer | 4. Name and advanced in control of Transportation 1102 Eastpoor Plaza Drive California (Eminot Sezza + 5198 Telephore no, curing coasinate fours AC (618) 3 46-3100 6. Describe in detail the proposed security, its purpose, and intended use, it additional spaces it have not used an additional suppose it proposed security. Its purpose, and intended use, its additional spaces is horized. AC (618) 3 48-3100 6. Describe in detail the proposed security, its purpose, and intended use, its additional spaces is horized. The proposed project consists of the rating of left. Uroparts Street from Fence Street is to the service of the proposed improvement is to raise the grade or to the bring carrying in 1 toron described and project and the bring carrying in 1 toron described of the resident already assessed street and solvers described in the fence in the project. The proposed improvement is to raise the project of the commercial and receivables. The proposed improvement is to raise the project of the proje | | | | Day | Months | | and title of authorized | agent | |
| Illinois Department of Transportation 1102 Eastor Plaza Drive Collinsville, Illinois 82234-6198 Telephone no. Juring business hours A/C (618) 346-3100 6. Describe in detail the proposed activity, its purpose, and intended use. It additional spools in needed, attached additional support information to each agency applicant of the proposed project consist of the missing of Rt. 190Park Street) from French Street have Joe Page Bedge in Hartin. The proposed improvement is to raise the grace 100Park Street in the Joe Page Bedge in Hartin. The proposed improvement is to raise the grace 100Park Street in 190Park Street in 1 | Illinois Department of Transportation 1102 Eastport Plaza Drive Collinaville, Illinois 6223-4-5198 Telephane no. Juring basenses hours AC (618) 346-3100 6. Describe in petal the proposed activity, its purpose, and intended use. Ill additional space is medical, attachfed additional support information to each agency application. The proposed project consist of the relating of Rt. 100/Plan Street from Franch Street to the Job Page Bridge in Handin. The proposed improvement is to risis the grade of 100 Plan Street approximately of the nation allowing a coses to and from Handin during a 50-year flood event on the illinois finer. Instrume work would involve the rail the bridge carriving Rt. 100/Pan Street over an unstruction after the relation of the street of the described in the project. The adjournment of the commercial and reference with the project. The adjournment of the commercial and reference with the project. The adjournment of the commercial and reference with the project. The adjournment of the project of the project of the commercial and reference with the project of the proj | Illinois Department of Transportation 1102 Eastport Plaza Drive Collinaville, Illinois 62234-9198 Trephone no. Cump plazament brown AC (618) 349-3100 AC (61 | 4. Name | e and address of applicant | | | | Victor A. Modes | er. District Engineer | | |
| 1102 Eastport Plaza Drive Collinsville, Blinds 62234-6198 Telephone no. Juring business hours A/C (618) 345-3100 6. Describe in detail the proposed scrivty, its purpose, and intended use. It additional space is needed, attached additional support information to each agency application of the proposed project consist of the relating of R1 100Pprx Sureple from French Steet to the Jose Page Bridge in Natriti. The proposed improvement to the relating of R1 100Pprx Sureple from French Steet to the Jose Page Bridge in Natriti. The proposed improvement to the relating in Natriti. The proposed improvement to the relation of the relating of R1 100Pprx Sureple from French Steet to the Jose Page Bridge in Natriti. The proposed improvement to the relation of the rela | 1102 Eastport Piaza Drive Collinsville, Blinnice 82234-5198 Telepione no. Juling business bords A/C (618) 346-3100 6. Describe in detail the proposed activity, its purpose, and intended use. If additional space is needed, attached additional support information to each agency application. The proposed project consist of the raising of Pt. 100Park Sites from French Sizes to the Joe Page Bridge in Narrain. The proposed improvement is to raise the grade of the 100Park Sites of the state of the raise of Pt. 100Park Sites in Narrain and Intended spaces in a state of the state of the 100Park Sites of the state of the raise of the state of the raise of the state of the raise of the state of | 1102 Eastport Plaza Drive Collinsville, illinois 6223-4-0198 Taleptone ro, during business horize AC (616) 3, 346-3100 6. Describe in detail the proposed activity, list purpose, and intended use. It additional space is needed, attached additional support information to each agency application of the proposed activity, list purpose, and intended use. It additional space is needed, attached additional support information to each agency application of the proposed activity, list purpose, and intended use. It additional space is needed, attached additional support information to each agency application of the proposed activity. Its purpose, and intended use. It additional space is needed, attached additional support information to each agency application of the proposed activity in a purpose of the proposed approximately of uniformation and extended and adjustment and extended approximately of uniformation and extended approximation and extended and extende | Illinois | Department of Transpor | tation | | | Illinois Departm | ent of Transportation | 1 | |
| Collinaville, fillinois 82234-6198 Telephone no. during business hours A/C (618) 346-3100 8. Describe in detail the proposed activity, its purpose, and intended use. If additional space is needed, attaching usiness hours The proposed project consist of the resining of R1 100/Pan Street from French States it see the Rogs Striege Intended. The proposed improvement is to raise the grade The proposed project consist of the resining of R1 100/Pan Street from French States it see the Rogs Striege Intended. The proposed improvement is to raise the grade The proposed project consist of the resining of R1 100/Pan Street from French States it see the Rogs Striege Intended. The proposed improvement is to raise the grade of the other of the project of the control of the stricture is not down street from the Bridge approximately by any sea placed from the bridge carrying R1 100/Pan Street. Over an array from 10 valuation and the structure is not downstream of the structure is to 10 downstream of the structure is 10 downstr | Collinaville, Illinois 6223-6198 Telephone no, uniting business hours AC (618) 346-3100 8. Describe in detail the proposed activity, its purpose, and intended use. It additional support information to such agency applications of the service of the proposed project consist of the relative of R1. 100Park Street from Firech Street from Firech Street in the use Page acting in head in the proposed improvement is to naise the grade of the proposed approximately of an elevation allowing access to an income service and every a polyer food event on the filtricis River. Instrain work under the proposed improvement is to naise the grade of the property of the bridge carrying R1. 100Park Street over an elevation allowing access to an income and an elevation allowed property R1. 100Park Street over an elevation allowing access to a strong service of the property of the property R1. 100Park Street over an elevation allowed access to the service of the property of the property R1. 100Park Street over an elevation allowed access to the property of the property of the property R1. 100Park Street over all adjoining and potentially affected property owners, including the owner of the subject property is different from applicant of the property of the property R1. 100Park Street over all adjoining and potentially affected property owners, including the owner of the subject property is different from applicant NA. 8. Location of equility: 7. Name, addresses, and elephone numbers of all adjoining and potentially affected property owners, including the owner of the subject property is different from application of equility. 8. Location of equility: 8. Location of equility: 8. Location of equility: 9. Name, and the property of th | Collinaville, Illinois 62234-6198 Telephone no. auting business hours AC (618) 346-3100 6. Describe in defail the proposed activity, to purpose, and intended use. It additional support information to each agency application (AC (618) 346-3100) 7. Describe in defail the proposed proposed activity, to purpose, and intended use. It additional support information to each agency application (AC (618) 346-3100) 8. Describe in defail the proposed proposed activity, the purpose, and intended scene. It additional support information to each agency application (AC (618) 346-3100) 7. Proposed project consists of the selection and activity activity and activity and activity of the control of the selection of the select | 1102 E | Eastport Plaza Drive | | | | 1102 Eastport F | Plaza Drive | | |
| Telephone no. during business hours AC (618) 346-3100 6. Describe in detail the proposed activity, its purpose, and intended use. If additional space is needed, standards additional support information to each agency application of the proposed project consists of the raising of RL 1000Pank Street from French Street to the Joe Page Bridge in Hands. The proposed improvement is to mise the grade to proposed project constraints of the raising of RL 1000Pank Street from French Street to the Joe Page Bridge in Hands. The proposed intended to the Bridge Agency Internation which would involve the raising of RL 1000Pank Street over an uncertainty as 50-year Bridge in Hands. The proposed from the bridge page and the street work would involve the raising of the proposed from the Prop | Telephone no, duting business hours A/C (618) 346-3100 8. Describe in details the proposed activity, its purpose, and intended use. If additional space is needed, attached positional support information to each agency application. The proposed project consists of the relating of RI, 100/Pair Street intended use. If additional space is needed, attached and additional space is needed, attached and additional space is needed, attached and additional space is needed. The proposed intended is not needed and additional space is needed and additional space is not intended and readed and additional space is not intended and readed and additional space is not intended and additional and additional space is not intended and additional space is not i | Telephone no. Juring business hours A/O (618) 346-3100 6. Describer in detail the proposed activity, its purpose, and intended use. If additional space is needed, standing additional support information to each agency application. 7. Describer in detail the proposed project consist of the rating of it. 1007-ex. Street horn. French Street to the the Page Bridge Intendit The proposed project consist of the rating of it. 1007-ex. Street approximately 50 performance and the result (1007-ex. Street approximately 45 performance and the result of | Collins | ville, Illinois 62234-6198 | | and section of the | | Collinsville, Illino | ols 62234-6198 | | |
| AC (618) 346-3100 6. Describe in detail the proposed activity, its purpose, and intended use. It additional space is needed, attached additional support information to each agency application. The proposed inprovement is to traise the grade. The proposed project consist of the relating of R1. 100Park Street from French Street in the September 100Park Street operations (4) is an elevation allowing access to and from Hardin during a 80-year stood event on the literate Rever. Institution work would involve their of 100Park Street over an unmanied stream. The proposed control the literate Rever. Institution work would involve their of the bridge carrylor (8) in 100Park Street over an unmanied stream. The proposed carrylor (8) in 100Park Street over an unmanied stream. The proposed carrylor (8) in 100Park Street over an unmanied stream. The proposed carrylor (8) in 100Park Street over an unmanied stream. The proposed carrylor (8) in 100Park Street over an unmanied stream. The proposed carrylor (8) in 100Park Street of 100 downwards of 100 downwards of 100 downwards of 100 downwards and control from 100 park street on 100 | ACC (618) 346-3100 ACC (6 | AC (518) 346-3100 6. Describe in detail the proposed activity, lis purpose, and intended use. If additional suppose is needed, attached additional support information to each agency supplication. The proposed improvement is to make the grade or the proposed proposed and additional supposed in the proposed proposed in a needed proposed and additional process in and from the profit of the proposed information to each agency and an unraised area. The proposed structure will be a specific to the late of specific proposed in the specific proposed in the specific proposed in the specific proposed in the specific proposed proposed and an unraised area. The proposed structure will be a specific proposed proposed and an unraised area. The proposed structure will be a specific proposed proposed and adaption of the structure to an unraised and specific proposed proposed and adaption of the structure to an unraised and specific proposed proposed proposed and adaption of the structure to an unraised and specific proposed proposed proposed proposed and adaption of the structure to the structure to proposed | | | | 1.25 | | Telephone no. dur | ring business hours | | |
| 6. Describe in detail the proposed activity, its purpose, and intended use. If additional space is needed, attached additional support information to each agency application for proposed project consist of the raising of Rt. 100Pank Street from French Street to the Joe Page Bridge in Farath. The proposed improvements for raise the grade 100Pank Street approximately 41 bain elevation allowing access to and from Hardin during a 20-year from holding approximately 82 in langth. Rigary will be placed from the bridge page proximately 82 in langth. Rigary will be placed from the bridge page proximately 82 in langth. Rigary will be placed from the bridge page proximately 82 in langth. Rigary will be placed from the bridge page proximately 82 in langth. Rigary will be paged and provided and readdenfall. Any trees removed will be replaced in accordance with IOOT tree removal policy. No utilities will be replaced in accordance with IOOT tree removal policy. No utilities will be replaced in accordance with IOOT tree removal policy. No utilities will be replaced in accordance with IOOT tree removal policy. No utilities will be replaced in accordance with IOOT tree removal policy. No utilities will be replaced in accordance with IOOT tree removal policy. No utilities will be replaced in accordance with IOOT tree removal policy. No utilities will be replaced in accordance with IOOT tree removal policy. The Page IOO of the activity of the Page IOO of the activity is proposed to commence the page IOO of the activity of the Page IOO of the activity is proposed to commence IOO of the activity of the IOO of | Describe in detail the proposed activity, its purposes, and intended use. If additional space is needed, attached support information to each agency application. The proposed project consist of the raising of Rt. 100Park Street from Franch Street to the Job Page Steps in Hardin. The proposed improvement is to mise the grade of the 100Park Street approximately 41 on elevation allowing accesses is and from Hardin claring a Solyee Rood section to the Blanch Rown. International Notes and International Conference of the International Conference of International Co | 6. Describe in detail the proposed activity, its purpose, and intended use. If additional space is needed, attached additional support information to each agentry application. The proposed imprevenest is to also the proposed imprevenest is to a size that produces and the proposed imprevenest is to a size that a size of the proposed imprevenest is to a size that a size of the proposed imprevenests is to also the produce of the produce of the produces attributed in the proposed approximately 4 to an elevation also from a constant to the proposed approximately 50 in largit. Piping will be placed from the bridge carriage in 100Park Street in a size of the proposed and realisement will be replaced in a constant or project. The adjacent lend use is commercial and realisement. Any trees removed will be replaced in accordance will 100Park Street in overlands use to this project. The adjacent lend use to the project use to the project use to the project. The adjacent lend use to the project. The adjacent lend use to the project. The adjacent lend use to the project of the project lend use to the project lend use the project lend use to the project lend use | | | | | | 1 ' | 346-3100 | | |
| The proposed project consist of the raining of RI. 100Pank Street in Franch Street to the Joe Page Bridge in Hardn. The proposed improvement is to raise the grade 100Pank Street approximately of an elluration activity across to an an ordinary across to an an ordinary across to an animal activity of an elluration activity of an elluration activity of the project of the project of the street approximately 25 in legal, Ellipsy will be placed from the street approximately 25 in legal, Ellipsy will be placed from the street approximately 25 in legal, Ellipsy will be placed from the street approximately 25 in legal, Ellipsy will be placed from the street of | The proposed project consist of the stating of RL 100Park Steet from French Street to the due Page Bridge in Natric. The proposed improvements is to raise the growing pacess is and from Hardin Carry a 50-year flood even on the Illinois Rev. Institutes work would involve the rais to 100Park Street over an unrained stream. The proposed structure will be a 3 span bridge approximately ST in length. Plant will be a 1 span bridge approximately ST in length. Plant will be a 1 span bridge approximately ST in length. Plant will be the project. The page of the project of the project in the proj | The protected project consists of the rateings of PL 100Park Street from French Street to the Use Page Stridge in Hardin. The proposed improvement is not as the grade or 100 Park Street improvement of the project in the bridge carrying IR 100Park Street over an unrained stream. The proposed structure will be a 3 span bridge approximately 50 in herotic. The project of the street project in the bridge carrying IR 100Park Street over an unrained stream. The proposed structure will be optioned an advantage of the street project. The adjacent land use is commercial and or earlier street in the project. The adjacent land use is commercial and realizations for the project. The adjacent land use is commercial and or endotronial Any times removed with the resolution of the project. The adjacent land use is commercial and or endotronial Any times removed with the resolution of the project. The adjacent land use of the project is street to the project. The adjacent land use of the project is street to the project. The adjacent land use of the project is street to the project. The adjacent land use of the project is street to the project. The adjacent land use of the project is street to the project. The adjacent land use of the project is street to the project. The adjacent land use of the project is street to the project. The adjacent land use of the project is street to the project. The adjacent land use of the project is street to the project. The adjacent land use of the project is street to the project. The adjacent land use of the project is street to the project is street t | 1 . | | | | | 1 | 1 | | |
| The proposed project consist of the raining of RI. 100Park Street from French Street to the Joe Fage Bridge in Hardn. The proposed improvement is to raise the grade 100Park Street approximately 40 an elevation in solving access to an ord from Hardn driving a 50-year flood event on the Blinds River, Instram work would involve their to 100 provided event on the Blinds River, Internal work would involve their an unsweld stream. The proposed structure will be a 3 span bridge approximately \$31 in leaful, Blippry will be placed from the structure of the structure will be replaced in accordance with ICCT tree removal policy. No utilities will be replaced in accordance with ICCT tree removal policy, No utilities will be replaced in accordance with ICCT tree removal policy. No utilities will be replaced in accordance with ICCT tree removal policy. No utilities will be replaced in accordance with ICCT tree removal policy, No utilities will be replaced in accordance with ICCT tree removal policy. No utilities will be replaced in accordance with ICCT tree removal policy. No utilities will be replaced in accordance with ICCT tree removal policy. No utilities will be replaced in accordance with ICCT tree removal policy. No utilities will be replaced properly owners, including the cover of the subject property if different from applications in the ICCT tree removal policy. No utilities will be removed and tree removal policy and tree removal policy. The subject property if different from application in the policy of the removal policy. The subject policy is subject to the subject property if different from application in the policy of the removal policy. The subject policy is expected to be completed. Subdiv. No. Linear tree structures and tree activity in accordance in the subject policy is policy and tree activity in accordance in the subject policy in the calcivity was completed. 10. Date activity it proposed to commence. May 2004 Date re | The proposed project consist of the stating of RL 100Park Steet from French Street to the due Page Bridge in Natric. The proposed improvements is to raise the growing pacess is and from Hardin Carry a 50-year flood even on the Illinois Rev. Institutes work would involve the rais to 100Park Street over an unrained stream. The proposed structure will be a 3 span bridge approximately ST in length. Plant will be a 1 span bridge approximately ST in length. Plant will be a 1 span bridge approximately ST in length. Plant will be the project. The page of the project of the project in the proj | The protected project consists of the rateings of PL 100Park Street from French Street to the Use Page Stridge in Hardin. The proposed improvement is not as the grade or 100 Park Street improvement of the project in the bridge carrying IR 100Park Street over an unrained stream. The proposed structure will be a 3 span bridge approximately 50 in herotic. The project of the street project in the bridge carrying IR 100Park Street over an unrained stream. The proposed structure will be optioned an advantage of the street project. The adjacent land use is commercial and or earlier street in the project. The adjacent land use is commercial and realizations for the project. The adjacent land use is commercial and or endotronial Any times removed with the resolution of the project. The adjacent land use is commercial and or endotronial Any times removed with the resolution of the project. The adjacent land use of the project is street to the project. The adjacent land use of the project is street to the project. The adjacent land use of the project is street to the project. The adjacent land use of the project is street to the project. The adjacent land use of the project is street to the project. The adjacent land use of the project is street to the project. The adjacent land use of the project is street to the project. The adjacent land use of the project is street to the project. The adjacent land use of the project is street to the project. The adjacent land use of the project is street to the project. The adjacent land use of the project is street to the project is street t | | all a in datall the proposed s | activity its numase an | d intended use. | if additional s | pace is needed, atta | ched additional suppor | information to e | ach agency applicatio |
| 7. Name, addresses, and telephone numbers of all adjoining and potentially affected property owners, including the owner of the subject property if different from applical NA 8. Location of sctivity. Address Blinois Route 100/Park Street NE 27 10S 2-W 3 rd. If Street, road, or other descriptive location 1/4 Sec. Twp. Rige. P.M. Tax Assessor's Description (Mikrown): Hardin. In or near city or town Calhoun IL 82047 Name of visitery at location of the activity. Name of visitery at location of the activity. Name of visitery at location of the activity for which authorization is sought now complete? 10. Is any portion of the activity has completed. 11. List all approvate or certifications required by other teleral, interstate, state or local spendies for any structures, construction, discharge, deposits, or other activities required to the certifications required by other teleral, interstate, state or local spendies for any structures, construction, discharges, deposits, or other activities and provides or certifications required by other teleral, interstate, state or local spendies for any structures, construction, discharges, deposits, or other activities and provides are certifications. 11. List all approvate or certifications required by other teleral, interstate, state or local spendies for any structures, construction, discharges, deposits, or other activities. Indicate the existing work on drawing the construction of the activity disconding interstation. Against these approvals are and the files of Accidence of the activity disconding the construction of the activity disconding the construction of the activity disconding the construction. 12. Has any spency denied approval for the eclivity described herein or for any activity directly related to the activity described herein. 13. Remarks | 7. Name, addresses, and telephone numbers of all adjoining and potentially affected properly lowners, including the owner of the subject properly if different from applicant NA 8. Location of activity. Address Ifference is a subject 100/Park Street is a subject to subject properly if different from applicant NA 8. Location of activity. Address Ifference is not 100/Park Street is not 100/Park Street is NE 27 10S 2-W 3 rd. 14. Sec. Typ. Rige. P.M. 15. Tax Assessor's Describion of Knowny. 16. Hardin Is on rear city or lown Calhoun It. 62047 Name of waterway at location of the activity unamed stream 17. Date activity it proposed to commence May 2004 Cette activity is expected to be completed December 2005. 19. Date activity it proposed to commence May 2004 Cette activity is expected to be completed December 2005. 10. Is any portion of the activity or which authorization is except in no call approved to commence the activity was completed in the application. If this form is entire to yother federal interstate, sale or local septicles for any structures, construction, discharges, deposits, or other activities in the application of the activity of transportation, and listed in the application. If this form is entire useful to the complete of propers, life is Department of Transportation, and listed in its application. If this form is entire useful to the activity described herein. 10. Its all approved or certifications required by other federal interstate, sale or local septicles for any structures, construction, discharges, deposits, or other activities. Department of Transportation, and listed is secured approval for the activity described herein. 11. List all approvals or certifications required by other federal interstate, sale or local septicles for any structures, construction, discharges, deposits, or other activities. Department of Transportation, and listed is secured and the complete or activity described herein. 12. Has any agency denied approval for the activity described herein. I perity t | 7. Name, addresses, and telephone numbers of all adjoining and potentially allfeded property owners, including the owner of the subject property it different ipm applicant NA 8. Location of activity; Address ### ### ### ### ### ### ### ### ### # | 100/Fari the bridg abutmen the proje | rk Street approximately 4' to ige carrying Rt. 100/Park Sin int to abutment and extend a ject. The adjacent land use i | an elevation allowing eet over an unnamed ; pproximately 70' from is commercial and resi | access to and in stream. The pro 10' upstream of Idential. Any tre | oposed structure the structure the structure was removed w | re will be a 3 span bi to 10' downstream of rill be replaced in acc | ridge approximately 83' the structure for scour cordance with IDOT tree | in length. Ripray protection. No w removal policy. | o will be placed from |
| 8. Location of activity. Address Millinois Route 100/Park Street Street, road, or other descriptive location Fig. 27 Street, road, or other descriptive location Fig. 27 Street, road, or other descriptive location Tax Assessor's Description (Mikroven). Hardin In or near dity or town Calhoun I. 62047 Copurity State Typ Code May No. Subdiv. No. Lo Name of waterway at location of the activity unnamed stream 9. Date activity if proposed to commence May 2004 Date activity is expected to be completed December 2005 10. Is any portion of the activity for which authorization is sought now complete? Yes No. X if answer is "res" give reasons in the Indicate the existing work to drawing the complete of the activity of the activity was completed. 11. List all approvals or certifications required by other federal , interstate, state or local agencies for any structures, construction, discharges, deposits, or other activities described in this application. If this forms being used for concurrent application to the Corps of Engineers, Milrois Department of Transportation, and Milnois Environment of Transportation and the street of this application. If this forms being used for concurrent application to the Corps of Engineers, Milrois Department of Transportation, and Milnois Environment of Transportation | 8. Location of activity. Address Illinois Route 100/Park Stree! Street, road, or other descriptive location 1/4 Sec. Twp. Rge. P.M. Tax Assessor's Description (if Krown): Mardin In or near city or town Calboun IL S2047 Calboun Subdiv. No. Lot of Name of waterway at location of the activity or unamed stream 9. Date activity if proposed to commence May 2004 Cate activity is expected to be completed 10. Is any portion of the activity for which authorization is sought now complete? 10. Is any portion of the activity or which authorization is sought now complete? 10. Is any portion of the activity or which authorization is sought now complete? 11. List all approvals or certifications required by other federal interstate, state or local agenties for any structures, possituction, discharges, deposits, or other activities described in this application. If this tom is being used for concurrent application to the Corps of Engineers, Illinois Department of Transportation, and Illinois Environ 11. List all approvals or certifications required by other federal interstate, state or local agenties for any structures, possituction, discharges, deposits, or other activities described in this application. If this tom is being used for concurrent application to the Corps of Engineers, Illinois Department of Transportation, and Illinois Environ 11. List all approvals or certifications required by other federal interstate, state or local agenties for any structures, possituction, discharges, deposits, or other activities described in this application. In this tom, the existing work on drawings, in the corps of Engineers, Illinois Department of Transportation, and Illinois Environ 11. List all approvals or certifications required by other federal interstate, state or total agenties for any structures, possituction, discharges, deposits, or other activities described interstate. In the position of the activity discribed interstate in the activity of activity discribed in the activity discribed interstate. 12. Has | B. Location of activity. Address Binosis Route 100/Park Street Binosis Route 100/Park Street Street, rolid, or other descriptive location Tax Assessor's Description (Microw). Hardin In or near city or town Cathoron IL 62047 County State Zip Code Date activity if proposed to commence May 2004 Date activity is expected to be corripteted Quantity of which authorization is sought now compilete? 10. Is any portion of the activity to which authorization is sought now compilete? 11. List all approvals or certifications excurred by other federal; Interstate, siste or local agencies for any structures; construction, discharges, deposits, or other activities the existing work on drawlings. 11. List all approvals or certifications excurred by other federal; Interstate, siste or local agencies for any structures; construction, discharges, deposits, or other activities the existing work on drawlings. 11. List all approvals or certifications excurred by other federal; Interstate, siste or local agencies for any structures; construction, discharges, deposits, or other activities of the corpus of Engineers, Illinois Department of Transportation, and Illinois Environ Agency, these agencies need not be finited. Protection Agency, these agencies need not be finited. Typic X No (If "Yes" explain in remains). 12. Has any agency denied approval for the activity described herein. Yes X No (If "Yes" explain in remains). 13. Remarks 14. Application is hereby made for authorizations of the activities described herein. 14. Application is hereby made for authorizations of the activities described herein. 15. Page | Tue Dei | DELIMBIT ANY RUNGHISTING OF | and the second of the second | | | | | | |
| 8. Location of activity: Address Illinois Route 100/Park Street Street, road, or other descriptive location In or near dity or town Cathoun IL 62047 County State Zip Code 9. Date activity it proposed to commence May 2004 10. Is any portion of the activity for which authorization is sought now complete? Yes No X If answer is "res" give reasons in the Indicate the existing work on drawing remarks section. Month and Year the activity other federal, interstate, state or local agencies for any structures, construction, decharges, deposits, or other activities represented in this application. If this forms being used for concurrent application to the Corps of Engineers, Illinois Department of Transportation, and linked Protection Agency, these agencies need not be listed. 11. List all approvals or certifications required by other federal, interstate, state or local agencies for any structures, construction, decharges, deposits, or other activities represented in this application. If this forms being used for concurrent application to the Corps of Engineers, Illinois Department of Transportation, and Illinois Entitle Residue of Engineers, Illinois Department of Transportation, and Illinois Entitle Residue of Engineers, Illinois Department of Transportation, and Illinois Entitle Residue of Engineers, Illinois Department of Transportation, and Illinois Entitle Residue of Engineers, Illinois Department of Transportation, and Illinois Entitle Residue of Engineers, Illinois Department of Transportation, and Illinois Entitle Residue of Engineers, Illinois Department of Transportation, and Illinois Entitle Residue of Engineers, Illinois Repartment of Transportation, and Illinois Entitle Residue of Engineers, Illinois Repartment of Transportation, and Illinois Entitle Residue of Engineers, Illinois Repartment of Transportation, and Illinois Entitle Residue of Engineers, Illinois Repartment of Transportation, and Illinois Entitle Residue of Engineers, Illinois Repartment of Transportation, and Illinois Entitle Resid | 8. Location of activity. Address Illinois Route 100/Park Stree! Street, road, or other descriptive location 1/4 Sec. Twp. Rge. P.M. Tax Assessor's Description (if Krown): Mardin In or near city or town Calboun IL S2047 Calboun Subdiv. No. Lot of Name of waterway at location of the activity or unamed stream 9. Date activity if proposed to commence May 2004 Cate activity is expected to be completed 10. Is any portion of the activity for which authorization is sought now complete? 10. Is any portion of the activity or which authorization is sought now complete? 10. Is any portion of the activity or which authorization is sought now complete? 11. List all approvals or certifications required by other federal interstate, state or local agenties for any structures, possituction, discharges, deposits, or other activities described in this application. If this tom is being used for concurrent application to the Corps of Engineers, Illinois Department of Transportation, and Illinois Environ 11. List all approvals or certifications required by other federal interstate, state or local agenties for any structures, possituction, discharges, deposits, or other activities described in this application. If this tom is being used for concurrent application to the Corps of Engineers, Illinois Department of Transportation, and Illinois Environ 11. List all approvals or certifications required by other federal interstate, state or local agenties for any structures, possituction, discharges, deposits, or other activities described in this application. In this tom, the existing work on drawings, in the corps of Engineers, Illinois Department of Transportation, and Illinois Environ 11. List all approvals or certifications required by other federal interstate, state or total agenties for any structures, possituction, discharges, deposits, or other activities described interstate. In the position of the activity discribed interstate in the activity of activity discribed in the activity discribed interstate. 12. Has | B. Location of activity. Address Binosis Route 100/Park Street Binosis Route 100/Park Street Street, rolid, or other descriptive location Tax Assessor's Description (Microw). Hardin In or near city or town Cathoron IL 62047 County State Zip Code Date activity if proposed to commence May 2004 Date activity is expected to be corripteted Quantity of which authorization is sought now compilete? 10. Is any portion of the activity to which authorization is sought now compilete? 11. List all approvals or certifications excurred by other federal; Interstate, siste or local agencies for any structures; construction, discharges, deposits, or other activities the existing work on drawlings. 11. List all approvals or certifications excurred by other federal; Interstate, siste or local agencies for any structures; construction, discharges, deposits, or other activities the existing work on drawlings. 11. List all approvals or certifications excurred by other federal; Interstate, siste or local agencies for any structures; construction, discharges, deposits, or other activities of the corpus of Engineers, Illinois Department of Transportation, and Illinois Environ Agency, these agencies need not be finited. Protection Agency, these agencies need not be finited. Typic X No (If "Yes" explain in remains). 12. Has any agency denied approval for the activity described herein. Yes X No (If "Yes" explain in remains). 13. Remarks 14. Application is hereby made for authorizations of the activities described herein. 14. Application is hereby made for authorizations of the activities described herein. 15. Page | | | * SEAT NEW | | | | | | 377 |
| 8. Location of activity: Address Illinois Route 100/Park Street Street, road, or other descriptive location In or near dity or town Cathoun IL 62047 County State Zip Code 9. Date activity it proposed to commence May 2004 10. Is any portion of the activity for which authorization is sought now complete? Yes No X If answer is "res" give reasons in the Indicate the existing work on drawing remarks section. Month and Year the activity other federal, interstate, state or local agencies for any structures, construction, decharges, deposits, or other activities represented in this application. If this forms being used for concurrent application to the Corps of Engineers, Illinois Department of Transportation, and linked Protection Agency, these agencies need not be listed. 11. List all approvals or certifications required by other federal, interstate, state or local agencies for any structures, construction, decharges, deposits, or other activities represented in this application. If this forms being used for concurrent application to the Corps of Engineers, Illinois Department of Transportation, and Illinois Entitle Residue of Engineers, Illinois Department of Transportation, and Illinois Entitle Residue of Engineers, Illinois Department of Transportation, and Illinois Entitle Residue of Engineers, Illinois Department of Transportation, and Illinois Entitle Residue of Engineers, Illinois Department of Transportation, and Illinois Entitle Residue of Engineers, Illinois Department of Transportation, and Illinois Entitle Residue of Engineers, Illinois Department of Transportation, and Illinois Entitle Residue of Engineers, Illinois Repartment of Transportation, and Illinois Entitle Residue of Engineers, Illinois Repartment of Transportation, and Illinois Entitle Residue of Engineers, Illinois Repartment of Transportation, and Illinois Entitle Residue of Engineers, Illinois Repartment of Transportation, and Illinois Entitle Residue of Engineers, Illinois Repartment of Transportation, and Illinois Entitle Resid | 8. Location of activity. Address Illinois Route 100/Park Stree! Street, road, or other descriptive location 1/4 Sec. Twp. Rge. P.M. Tax Assessor's Description (if Krown): Mardin In or near city or town Calboun IL S2047 Calboun Subdiv. No. Lot of Name of waterway at location of the activity or unamed stream 9. Date activity if proposed to commence May 2004 Cate activity is expected to be completed 10. Is any portion of the activity for which authorization is sought now complete? 10. Is any portion of the activity or which authorization is sought now complete? 10. Is any portion of the activity or which authorization is sought now complete? 11. List all approvals or certifications required by other federal interstate, state or local agenties for any structures, possituction, discharges, deposits, or other activities described in this application. If this tom is being used for concurrent application to the Corps of Engineers, Illinois Department of Transportation, and Illinois Environ 11. List all approvals or certifications required by other federal interstate, state or local agenties for any structures, possituction, discharges, deposits, or other activities described in this application. If this tom is being used for concurrent application to the Corps of Engineers, Illinois Department of Transportation, and Illinois Environ 11. List all approvals or certifications required by other federal interstate, state or local agenties for any structures, possituction, discharges, deposits, or other activities described in this application. In this tom, the existing work on drawings, in the corps of Engineers, Illinois Department of Transportation, and Illinois Environ 11. List all approvals or certifications required by other federal interstate, state or total agenties for any structures, possituction, discharges, deposits, or other activities described interstate. In the position of the activity discribed interstate in the activity of activity discribed in the activity discribed interstate. 12. Has | B. Location of activity. Address Binosis Route 100/Park Street Binosis Route 100/Park Street Street, rolid, or other descriptive location Tax Assessor's Description (Microw). Hardin In or near city or town Cathoron IL 62047 County State Zip Code Date activity if proposed to commence May 2004 Date activity is expected to be corripteted Quantity of which authorization is sought now compilete? 10. Is any portion of the activity to which authorization is sought now compilete? 11. List all approvals or certifications excurred by other federal; Interstate, siste or local agencies for any structures; construction, discharges, deposits, or other activities the existing work on drawlings. 11. List all approvals or certifications excurred by other federal; Interstate, siste or local agencies for any structures; construction, discharges, deposits, or other activities the existing work on drawlings. 11. List all approvals or certifications excurred by other federal; Interstate, siste or local agencies for any structures; construction, discharges, deposits, or other activities of the corpus of Engineers, Illinois Department of Transportation, and Illinois Environ Agency, these agencies need not be finited. Protection Agency, these agencies need not be finited. Typic X No (If "Yes" explain in remains). 12. Has any agency denied approval for the activity described herein. Yes X No (If "Yes" explain in remains). 13. Remarks 14. Application is hereby made for authorizations of the activities described herein. 14. Application is hereby made for authorizations of the activities described herein. 15. Page | 7 Nam | ne andresses and telephone | e numbers of all adjoir | ing and potentia | ally affected pr | operty owners, include | ding the owner of the st | plect blobsut it | different from applicar |
| 8. Location of activity: Address Address Illinois Route 100/Park Street India Sec. Twp. Rige. P.M. Tax Assessor's Description (if known): Map No. Subdiv. No. Lio Name of waterway at location of the activity unnerred stream Operation of the activity in proposed to commence Illinois Route India Street Indicate the activity in proposed to be completed Obermany Street Indicate the existing work on drawing remarks section. Month and Year the activity was completed Indicate the existing work on drawing remarks section. Month and Year the activity was completed to the Corps of Engineers, Illinois Department of Transportation, and Illinois Environment of Indicate the existing work on drawing remarks section. In this application. If this form is being used for concurrent application to the Corps of Engineers, Illinois Department of Transportation, and Illinois Environment Indicated in this application. It has activity was construction, discharges, deposits, or other activities. Protection Agency, these agencies need not be listed. Indicate the existing work on drawing remarks application. It has activity described herein. Indicate the existing work on drawing remarks application. It has activity described herein. Indicate the existing work on drawing remarks are in the activity of the activity described herein. Indicate the activity in the activity of the activity described herein. Indicate the activity in the activity of the activity described herein. Indicate the activity in the activity of the activity described herein. Indicate the activity in the activity of the activity described herein. Indicate the activity in the activity of the ac | 8. Location of activity: Address Illinois Route 100/Park Street Street, road, or other descriptive location 1/4 Sec. Twp. Fige. P.M. Tax Assessor's Description (if Known): Hardin In or near city or town Cathoun I. 62047 Name of waterway at location of the activity County State Zip Code Unnamed stream 10. Is any portion of the activity in rwhich authorization is sought now complete? 10. Is any portion of the activity in rwhich authorization is sought now complete? 11. List all approvals or certifications required by other federal interstate, state of local agencies for any structures, construction, discharges, deposits, or other activities executed in this application. If this form is being used for concurrent application to the Corps of Engineers, Illinois Department of Transportation, and Illinois Envison Protection Agency, these agencies need not be listed. Issuing Agency These No. (If "Yes" application to for any activity described to the activity described herein. Yes X No. (If "Yes" application of the activity described herein. Destriptive type lated to the activity described herein. Yes X No. (If "Yes" application of the activity described herein. Yes X No. (If "Yes" application of the activity described herein. Destriptive type lated to the activity described herein. 14. Application is hereby made for authorizations of the activities, and accounter. | 8. Location of activity: Address Illinois Route 100/Park Stree! Street, road, or other descriptive location 1/4 Sec. Twp. Rge. P.M. Tax.Assessor's Description If Known). Hardin In or near city or Jown Cathour II. 82047 County State 7go Code 9. Date activity if proposed to commence May 2004 9. Date activity if proposed to commence May 2004 10. Is any portion of the activity for which authorization is sought now complete? Yes No. X if answer is "res" give reasons in the remarks section. Month and Year for the activity was completed 11. List all approvals or certifications required by other federal, interstate, state or local specifies for any attrobures, constitution, discharges, deposals, or other activities in the solid or in this approval or certifications required by other federal, interstate, state or local specifies for any attrobures, constitution, discharges, deposals, or other activities in the solid or commence and application to the Corps of Engineers, lifenois Department of Transportation, and Illinois Environ Protection Apericy, these agencies need to be listed. 11. List all approvals or certifications required by other federal, interstate, state or local specifies for any attrobures, constitution, discharges, deposals, or other activities of activities in this forms to being used for community application to the Corps of Engineers, lifenois Department of Transportation, and Illinois Environ Protection Apericy, these agencies need to be listed. 12. Has any spectry denied approval for the activity described merein or for any activity directly related to the activity described herein. 13. Remarks 14. Application is hereby made for authorizations of the activities described herein. 15. Post Approval or complete activities and accurate. 16. Post Application is hereby made for authorization is true, complete, and accurate. 17. Post Application is hereby made for authorization is true, complete, and accurate. 18. Post Application is hereby made for authorization is true, complete. | ,,,,,,,,,,,,,,,,,,,,,,,,,,,,,,,,,,,,,,, | | | | | | | | |
| Address Altinois Route 100/Park Street Altinois Route 100/Park | Address Illinois Route 100/Park Street Street, road, or other descriptive location Hardin In or near city or town Cathoun IL S2047 Quinty State Zip Code Map No. Subdiv. No. Lot in Name of waterway at location of the activity unnamed stream Quinty Quinty State Zip Code Date activity is expected to be completed Quinty in proposed to commence May 2004 Date activity is expected to be completed Quinty in proposed to commence May 2004 Date activity is expected to be completed Quinty in answer is "Yes" give reasons in the Indicate the existing work on drawings. Temark's section. Month and Year the activity was completed 11. List all approvals or certifications required by other federal, interstate, state or local agencies for any structures, construction, discharges, deposits, or other activities described in this application. If this form is being used for concurrent application to the Corps of Engineers, filmois Department of Transportation, and illinois Environ described in this application. If this form is being used for concurrent application to the Corps of Engineers, filmois Department of Transportation, and illinois Environ described in this application. If this form is being used for concurrent application to the Corps of Engineers, filmois Department of Transportation, and illinois Environ described in this application. If this form is being used for concurrent application to the Corps of Engineers, filmois Department of Transportation, and illinois Environ described in this application. If this form is being used for concurrent application to the activity described herein. Yes X No (if "Yes" explain in remarks) 3. Remarks Application is hereby made for authorizations of the activities described herein. I certify that I am familiar with the Information contained in the application, and that to | Location of activity and activity is expected to be completed December 2005 | NA | | | | | | | la filmot | |
| Address Illinois Route 100Park Street NE 27 10S 2-W 3 rd. Street, road, or other descriptive location 1/4 Sec. Twp. Rge. P.M. Tax Assessor's Description (if known): Hardin. | Address Illinois Route 100/Park Street Street, road, or other descriptive location Hardin In or near city or town Cathoun IL S2047 Quinty State Zip Code Map No. Subdiv. No. Lot in Name of waterway at location of the activity unnamed stream Quinty Quinty State Zip Code Date activity is expected to be completed Quinty in proposed to commence May 2004 Date activity is expected to be completed Quinty in proposed to commence May 2004 Date activity is expected to be completed Quinty in answer is "Yes" give reasons in the Indicate the existing work on drawings. Temark's section. Month and Year the activity was completed 11. List all approvals or certifications required by other federal, interstate, state or local agencies for any structures, construction, discharges, deposits, or other activities described in this application. If this form is being used for concurrent application to the Corps of Engineers, filmois Department of Transportation, and illinois Environ described in this application. If this form is being used for concurrent application to the Corps of Engineers, filmois Department of Transportation, and illinois Environ described in this application. If this form is being used for concurrent application to the Corps of Engineers, filmois Department of Transportation, and illinois Environ described in this application. If this form is being used for concurrent application to the Corps of Engineers, filmois Department of Transportation, and illinois Environ described in this application. If this form is being used for concurrent application to the activity described herein. Yes X No (if "Yes" explain in remarks) 3. Remarks Application is hereby made for authorizations of the activities described herein. I certify that I am familiar with the Information contained in the application, and that to | Location of activity and activity is expected to be completed December 2005 | in the state | | | | | i is a ciri Alla | | | |
| Address Altinois Route 100/Park Street Altinois Route 100/Park | Address Illinois Route 100/Park Street Street, road, or other descriptive location Hardin In or near city or town Cathoun IL S2047 Quinty State Zip Code Map No. Subdiv. No. Lot in Name of waterway at location of the activity unnamed stream Quinty Quinty State Zip Code Date activity is expected to be completed Quinty in proposed to commence May 2004 Date activity is expected to be completed Quinty in proposed to commence May 2004 Date activity is expected to be completed Quinty in answer is "Yes" give reasons in the Indicate the existing work on drawings. Temark's section. Month and Year the activity was completed 11. List all approvals or certifications required by other federal, interstate, state or local agencies for any structures, construction, discharges, deposits, or other activities described in this application. If this form is being used for concurrent application to the Corps of Engineers, filmois Department of Transportation, and illinois Environ described in this application. If this form is being used for concurrent application to the Corps of Engineers, filmois Department of Transportation, and illinois Environ described in this application. If this form is being used for concurrent application to the Corps of Engineers, filmois Department of Transportation, and illinois Environ described in this application. If this form is being used for concurrent application to the Corps of Engineers, filmois Department of Transportation, and illinois Environ described in this application. If this form is being used for concurrent application to the activity described herein. Yes X No (if "Yes" explain in remarks) 3. Remarks Application is hereby made for authorizations of the activities described herein. I certify that I am familiar with the Information contained in the application, and that to | Location of activity and activity is expected to be completed December 2005 | | | | | | | | ti Nejaji, tris Are | |
| Address Altinois Route 100/Park Street Altinois Route 100/Park | Address Illinois Route 100/Park Street Street, road, or other descriptive location Hardin In or near city or town Cathoun IL S2047 Quinty State Zip Code Map No. Subdiv. No. Lot in Name of waterway at location of the activity unnamed stream Quinty Quinty State Zip Code Date activity is expected to be completed Quinty in proposed to commence May 2004 Date activity is expected to be completed Quinty in proposed to commence May 2004 Date activity is expected to be completed Quinty in answer is "Yes" give reasons in the Indicate the existing work on drawings. Temark's section. Month and Year the activity was completed 11. List all approvals or certifications required by other federal, interstate, state or local agencies for any structures, construction, discharges, deposits, or other activities described in this application. If this form is being used for concurrent application to the Corps of Engineers, filmois Department of Transportation, and illinois Environ described in this application. If this form is being used for concurrent application to the Corps of Engineers, filmois Department of Transportation, and illinois Environ described in this application. If this form is being used for concurrent application to the Corps of Engineers, filmois Department of Transportation, and illinois Environ described in this application. If this form is being used for concurrent application to the Corps of Engineers, filmois Department of Transportation, and illinois Environ described in this application. If this form is being used for concurrent application to the activity described herein. Yes X No (if "Yes" explain in remarks) 3. Remarks Application is hereby made for authorizations of the activities described herein. I certify that I am familiar with the Information contained in the application, and that to | Location of activity and activity is expected to be completed December 2005 | | | | | with the first | | | na gravitelje ji P | |
| Address Alfinois Route 100/Park Street Alfinois Route 100/Park | Address Illinois Route 100/Park Street Street, road, or other descriptive location Hardin In or near city or town Cathoun IL S2047 Quinty State Zip Code Map No. Subdiv. No. Lot in Name of waterway at location of the activity unnamed stream Quinty Quinty State Zip Code Date activity is expected to be completed Quinty in proposed to commence May 2004 Date activity is expected to be completed Quinty in proposed to commence May 2004 Date activity is expected to be completed Quinty in answer is "Yes" give reasons in the Indicate the existing work on drawings. Temark's section. Month and Year the activity was completed 11. List all approvals or certifications required by other federal, interstate, state or local agencies for any structures, construction, discharges, deposits, or other activities described in this application. If this form is being used for concurrent application to the Corps of Engineers, filmois Department of Transportation, and illinois Environ described in this application. If this form is being used for concurrent application to the Corps of Engineers, filmois Department of Transportation, and illinois Environ described in this application. If this form is being used for concurrent application to the Corps of Engineers, filmois Department of Transportation, and illinois Environ described in this application. If this form is being used for concurrent application to the Corps of Engineers, filmois Department of Transportation, and illinois Environ described in this application. If this form is being used for concurrent application to the activity described herein. Yes X No (if "Yes" explain in remarks) 3. Remarks Application is hereby made for authorizations of the activities described herein. I certify that I am familiar with the Information contained in the application, and that to | Location of activity and activity is expected to be completed December 2005 | 1 | | | | ta Paga Hali | | | | falkka saat |
| Address Address Altinois Route 100/Park Street 10S 2-W 3 rd. Street, road, or other descriptive location 1/4 Sec. Twp. Rge. P.M. Tax Assessor's Description (if known): Hardin In or near city or town Subdiv. No. Lo Calhoun IL 62047 Name of waterway at location of the activity unnamed stream 9. Date activity if proposed to commence May 2004 Date activity is expected to be completed December 2005 10. Is any portion of the activity for which authorization is sought now complete? Yes No X if answer is "Yes" give reasons in the Indicate the existing work on drawing termarks section. Month and Year the activity was completed 11. List all approvals or certifications required by other federal, interstate, state or local agencies for any structures, construction, discharges, deposits, or other activities related in this application. If this form is being used for concurrent application to the Corps of Engineers, fillinois Department of Transportation, and lillnois Environ Protection Agency, these agencies need not be listed. Identification No. Date of Application Date of Application Date of Application Date of Application Pate of Application Pate of Application Yes X No (if "Yes" explain in remarks) Identification the activity described herein. Yes X No (if "Yes" explain in remarks) Identification the Corps of Engineers, fillinois Department of Transportation Date of Application Date of Application Date of Application Pate of Application Pate of Application Pate of Application Yes X No (if "Yes" explain in remarks) Identification Yes X No (if "Yes" explain in remarks) Yes X No Yes" explain in remarks Yes Y | Address Illinois Route 100/Park Street Street, road, or other descriptive location Hardin In or near city or town Cathoun IL S2047 Quinty State Zip Code Map No. Subdiv. No. Lot in Name of waterway at location of the activity unnamed stream Quinty Quinty State Zip Code Date activity is expected to be completed Quinty in proposed to commence May 2004 Date activity is expected to be completed Quinty in proposed to commence May 2004 Date activity is expected to be completed Quinty in answer is "Yes" give reasons in the Indicate the existing work on drawings. Temark's section. Month and Year the activity was completed 11. List all approvals or certifications required by other federal, interstate, state or local agencies for any structures, construction, discharges, deposits, or other activities described in this application. If this form is being used for concurrent application to the Corps of Engineers, filmois Department of Transportation, and illinois Environ described in this application. If this form is being used for concurrent application to the Corps of Engineers, filmois Department of Transportation, and illinois Environ described in this application. If this form is being used for concurrent application to the Corps of Engineers, filmois Department of Transportation, and illinois Environ described in this application. If this form is being used for concurrent application to the Corps of Engineers, filmois Department of Transportation, and illinois Environ described in this application. If this form is being used for concurrent application to the activity described herein. Yes X No (if "Yes" explain in remarks) 3. Remarks Application is hereby made for authorizations of the activities described herein. I certify that I am familiar with the Information contained in the application, and that to | Location of activity and activity is expected to be completed December 2005 | | | | | | | ophille Action | | |
| Address Altinois Route 100/Park Street Altinois Route 100/Park | Address Illinois Route 100/Park Street Street, road, or other descriptive location Hardin In or near city or town Cathoun IL S2047 Quinty State Zip Code Map No. Subdiv. No. Lot in Name of waterway at location of the activity unnamed stream Quinty Quinty State Zip Code Date activity is expected to be completed Quinty in proposed to commence May 2004 Date activity is expected to be completed Quinty in proposed to commence May 2004 Date activity is expected to be completed Quinty in answer is "Yes" give reasons in the Indicate the existing work on drawings. Temark's section. Month and Year the activity was completed 11. List all approvals or certifications required by other federal, interstate, state or local agencies for any structures, construction, discharges, deposits, or other activities described in this application. If this form is being used for concurrent application to the Corps of Engineers, filmois Department of Transportation, and illinois Environ described in this application. If this form is being used for concurrent application to the Corps of Engineers, filmois Department of Transportation, and illinois Environ described in this application. If this form is being used for concurrent application to the Corps of Engineers, filmois Department of Transportation, and illinois Environ described in this application. If this form is being used for concurrent application to the Corps of Engineers, filmois Department of Transportation, and illinois Environ described in this application. If this form is being used for concurrent application to the activity described herein. Yes X No (if "Yes" explain in remarks) 3. Remarks Application is hereby made for authorizations of the activities described herein. I certify that I am familiar with the Information contained in the application, and that to | Location of activity and activity is expected to be completed December 2005 | | a da Madirekolotik wasan kasa | wildest by the | Dali Baki men | | | | de Mis Ó en el 11 | errágia egided |
| Address Altinois Route 100/Park Street Altinois Route 100/Park | Address Illinois Route 100/Park Street Street, road, or other descriptive location Hardin In or near city or town Cathoun IL S2047 Quinty State Zip Code Map No. Subdiv. No. Lot in Name of waterway at location of the activity unnamed stream Quinty Quinty State Zip Code Date activity is expected to be completed Quinty in proposed to commence May 2004 Date activity is expected to be completed Quinty in proposed to commence May 2004 Date activity is expected to be completed Quinty in answer is "Yes" give reasons in the Indicate the existing work on drawings. Temark's section. Month and Year the activity was completed 11. List all approvals or certifications required by other federal, interstate, state or local agencies for any structures, construction, discharges, deposits, or other activities described in this application. If this form is being used for concurrent application to the Corps of Engineers, filmois Department of Transportation, and illinois Environ described in this application. If this form is being used for concurrent application to the Corps of Engineers, filmois Department of Transportation, and illinois Environ described in this application. If this form is being used for concurrent application to the Corps of Engineers, filmois Department of Transportation, and illinois Environ described in this application. If this form is being used for concurrent application to the Corps of Engineers, filmois Department of Transportation, and illinois Environ described in this application. If this form is being used for concurrent application to the activity described herein. Yes X No (if "Yes" explain in remarks) 3. Remarks Application is hereby made for authorizations of the activities described herein. I certify that I am familiar with the Information contained in the application, and that to | Location of activity and activity is expected to be completed December 2005 | - <u> 13-11-1</u> | | | <u> 1929 Şəri</u> | | Legal Description | | | ************************************** |
| Illinois Route 100/Park Street Street, road, or other descriptive location Hardin In or near city or town Cathoun L 62047 County State Zip Code Map No. Subdiv. No. Lo Name of waterway at location of the activity unnamed stream Date activity it proposed to commence May 2004 Date activity is expected to be completed December 2005 10. Is any portion of the activity for which authorization is sought now complete? 11. List all approvals or certifications required by other federal, interstate, state or local agencies for any structures, construction, discharges, deposits, or other activities protection in this application. If this form is being used for concurrent application to the Corps of Engineers, Illinois Department of Transportation, and Illinois Environ Protection Agency, these agencies need not be listed. It is any agency denied approval for the activity described herein or for any activity directly related to the activity described herein. 12. Has any agency denied approval for the activity described herein or for any activity directly related to the activity described herein. 13. Remarks | Illinois Route 100/Park Street Street, road, or other descriptive location Hardin In or near city or town Calhoun IL 62047 County State Zip Code Map No. Subdiv. No, Lot I Name of waterway at location of the activity unnamed stream Occurrent Occurrent Date activity if proposed to commence May 2004 Date activity is expected to be completed Occumber 2005 10. Is any portion of the activity or which authorization is sought now complete? Yes No X If answer is "Yes" give reasons in the Indicate the existing work on drawings. It is all approvals or certifications required by other federal , interstate, state or local agencies for any structures, construction, discharges, deposits, or other activities described in this application. If this form is being used for concurrent application to the Corps of Engineers, lifinois Department of Transportation , and lilinois Environ Protection Agency, these agencies need not be listed. Issuing Agency In the activity described herein or for any activity directly related to the activity described herein. It dentification No. Date of Application Date of Application, and that to Yes No (If "Yes" explain in remarks) Remarks | Illinois Route 100/Park Street Street, road, or other descriptive location 1/4 Sec. Twp. Rige. P.M. Tax Assessor's Description (if known): Hardin. In or near city or town Cathour IL S2047 County State Zip Code May No. Subdiv. No. Lot. Name of waterway at location of the activity County State Zip Code Oate activity is expected to be completed December 2005 10. Is any portion of the activity for which authorization is sought now complete? Yes No. X If answer is "res" give reasons in the remarks section. Month and Year the activity was completed 11. List all approvals or certifications required by other federal, interstate, state or local agencies for any structures, construction, discharges, deposits, or other activities described in this application. If this form is beling used for concurrent explication to the Corps of Engineers, Illinois Department of Transportation, and Illinois Environ Protection Agency, these agencies need not be listed. Issuing Agency Type Approval to the activity described herein or for any activity triently related to the activity described herein. 12. Has any agency denied approval for the activity described herein or for any activity triently related to the activity described herein. 14. Application is hereby made for authorizations of the activities described herein. I certify that I am familiar with the information contained in the application, and that to best of my knowledge and belief, such information is inue, complete, and accurate, best of my knowledge and belief, such information is inue, complete, and accurate. I surface certify that I possess the authority to understate the proposed activities. | 8. Loca | ation of activity: | | | | regal describion | | | |
| Illinois Route 100/Park Street Street, road, or other descriptive location Hardin In or near city or town Calkoun IL 62047 County State Zip Code Map No. Subdiv. No. Lo Name of waterway at location of the activity unnamed stream Quality if proposed to commence May 2004 Date activity is expected to be completed December 2005 10. Is any portion of the activity for which authorization is sought now complete? Yes No X If answer is "Yes" give reasons in the indicate the existing work on drawing remarks section. Month and Year the activity was completed 11. List all approvals or certifications required by other federal, interstate, state or local agencies for any structures, construction, discharges, deposits, or other activities represented in this application. If this form is being used for concurrent application to the Corps of Engineers, Illinois Department of Transportation, and Illinois Environ Agency, these agencies need not be listed. It dentification No. Date of Application Date of Application Pate of Application 12. Has any agency denied approval for the activity described herein or for any activity directly related to the activity described herein. Yes No (If "Yes" explain in remarks) | Street, road, or other descriptive location 1/4 Sec. Twp. Rge. P.M. | Illinois Route 100/Park Street Street, road, or other descriptive location Tax Assessor's Description (if known): Hardin In or near city or town Calhoun L 62047 County State Zip Code Map No. Name of waterway at location of the activity unnamed stream 9. Date activity if proposed to commence May 2004 Oate activity is expected to be completed December 2005 10. Is any portion of the activity for which authorization is sought now complete? Yes No. X If answer is "ries" give reasons in the Indicate the existing work on drawings remarks section. Month and Year the activity was completed 11. List all approvate or certifications required by other feeteral; Interstate, state or local agencies for any structures, construction, discharges, deposits, or other activities described in this application. If this form is being used for concurrent application to the Corps of Engineers, Illinois Department of Transportation, and Illinois Environ Protection Agency. These agencies need not be listed. Issuing Agency Typic Approval 12. Has any agency denied approval for the activity described herein or for any activity directly related to the activity described herein. Yes X No (If "Yes" explain in remarks) 3. Remarks 14. Application is hereby made for authorizations of the activities described herein. I pertity that I am familiar with the information contained in the application, and that to best of my knowledge and belief, such information is rive, complete, and accurate. I surface certify that I possess the authority to undertake the proposed activities | | | | | gardin II. | NE H | 27 10 | \$ 2 | W 3rd |
| Street, road, or other descriptive location Tax Assessor's Description (if known): Hardin In or near city or town Caihoun IL 62047 County State Zip Code In mame of waterway at location of the activity Innamed stream 9, Date activity if proposed to commence May 2004 Date activity is expected to be completed December 2005 10. Is any portion of the activity tor which authorization is sought now complete? Yes No X If answer is "Yes" give reasons in the Indicate the existing work on drawing remarks section. Month and Year the activity was completed 11. List all approvate or certifications required by other federal , interstate, state or local agencies for any structures, construction, discharges, deposits, or other activities described in this application. If this form is being used for concurrent application to the Corps of Engineers, Illinois Department of Transportation , and Illinois Environ Protection Agency, these agencies need not be listed. Issuing Agency denied approval for the activity described herein or for any activity directly related to the activity described herein. Yes X No (If "Yes" explain in remarks) 3. Remarks | Street, road, or other descriptive location Tax Assessor's Description (if known): Hardin In or near city or town Calhoun IL 62047 Name of waterway at location of the activity Unnerned stream 9. Date activity if proposed to commence May 2004 Date activity is expected to be completed December 2005 10. Is any portion of the activity for which authorization is sought now complete? Yes No X If answer is "Yes" give reasons in the remarks section. Month and Year the activity was completed 11. List all approvals or certifications required by other federal, interstate, state of local agencies for any structures, construction, discharges, deposits, or other activities rescribed in this application. If this form is being used for concurrent application to the Corps of Engineers, Illinois Department of Transportation, and illinois Environ Protection Agency, these agencies need not be fisted. 12. Has any agency denied approval for the activity described herein or for any activity directly related to the activity described herein. 12. Has any agency denied approval for the activity described herein or for any activity directly related to the activity described herein. 13. Remarks 14. Application is hereby made for authorizations of the activities described herein. I certify that I am familiar with the information contained in the application, and that to | Street, road, or other descriptive location Tax Assessor's Description (if known): Hardin In or near dity or lown Cathoun IL 62047 County State Zip Code Date activity is expected to be completed 9. Date activity if proposed to commence May 2004 Date activity is expected to be completed December 2005 10. Is any portion of the activity for which authorization is sought now complete? Yes No X If answer is "ries" give reasons in the remarks section. Month and Year the activity was completed 11. List all approvals or certifications required by other federal , interstate, state or local agencies for any structures, construction, discharges, deposits, or other activities described in this application. If this form is being used for concurrent application to the Corps of Engineers, Illinois Department of Transportation, and Illinois Environ Issuing Agency denied approval for the activity described herein. 12. Has any agency denied approval for the activity described herein or for any activity directly related to the activity described herein. 14. Application is hereby made for authorizations of the activities described herein. I certify that I am familiar with the Information contained in the application, and that to best of my knowledge and belief, such information is true, complete, and accurate. I further certify that I possess the authority to undertake the proposed activities. | | | | 181.5 H.a. 2.4115 | | the same of the sa | Sec. Ty | . В | ge. P.M. |
| Hardin In or near city or town Calhoun IL 62047 County State Zip Code Date activity if proposed to commence May 2004 Date activity is expected to be completed Ocember 2005 10. Is any portion of the activity for which authorization is sought now complete? Yes No X If answer is "Yes" give reasons in the Indicate the activity was completed 11. List all approvals or certifications required by other federal, interstate, state or local agenties for any structures, construction, discharges, deposits, or other activities described in this application. If this form is being used for concurrent application to the Corps of Engineers, Illinois Department of Transportation, and Illinois Environe Protection Agency, these agencies need not be ilisted, Issuing Agency Type Approval 12. Has any agency denied approval for the activity described herein or for any activity directly related to the activity described herein. Yes X No (If "Yes" explain in remarks) 3. Remarks | Hardin In or near city or town Calhoun IL 62047 County State Zip Code Date activity is expected to be completed December 2005 Date activity if proposed to commence May 2004 Date activity is expected to be completed December 2005 10. Is any portion of the activity for which authorization is sought now complete? The proposed to commence May 2004 Date activity is expected to be completed December 2005 11. List all approvals or certifications required by other federal, interstate, state of local agencies for any structures, construction, discharges, deposits, or other activities described in this application. If this form is being used for concurrent application to the Corps of Engineers, illinois Department of Transportation, and illinois Environ Protection Agency, these agencies need not be listed. Issuing Agency Type Approval 12. Has any agency denied approval for the activity described herein or for any activity directly related to the activity described herein. 14. Application is hereby made for authorizations of the activities described herein. I certify that I am familiar with the information contained in the application, and that to | Hardin In or near city or town Cathoun IL 62047 Rome of waterway at location of the activity Onte activity is expected to be completed Indicate the existing work on drawings. Indicate the existing work on drawings of the activity and in the activity was completed Indicate the existing work on drawings of the activity in the interest of the activity of the activity in the activity was completed. Indicate the existing work on drawings of the activities of the activity in the activity of the activity in the activity of the | Str | reet, road, or other descriptiv | e location | | 1-70-25 | and the second of the second o | | | |
| In or near city or town Caihoun IL 62047 Name of waterway at location of the activity unnamed stream 9. Date activity it proposed to commence May 2004 Date activity is expected to be completed 10. Is any portion of the activity for which authorization is sought now complete? 11. List all approvals or certifications required by other federal , interstate, state or local agencies for any structures, construction, discharges, deposits, or other activities escribed in this application. If this form is being used for concurrent application to the Corps of Engineers, Illinois Department of Transportation , and Illinois Enviro Protection Agency, these agencies need not be listed, Issuing Agency 12. Has any agency denied approval for the activity described herein or for any activity directly related to the activity described herein. 12. Has any agency denied approval for the activity described herein or for any activity directly related to the activity described herein. 13. Remarks | In or near city or town Calhoun IL 62047 Name of waterway at location of the activity Unnamed stream 9. Date activity if proposed to commence May 2004 Date activity is expected to be completed Oscember 2005 10. Is any portion of the activity for which authorization is sought now complete? Yes No X If answer is "Yes" give reasons in the remarks section. Month and Year the activity was completed 11. List all approvals or certifications required by other federal, interstate, state or local agencies for any structures, construction, discharges, deposits, or other activities described in this application. If this form is being used for concurrent application to the Corps of Engineers, litinois Department of Transportation, and litinois Environ Protection Agency, these agencies need not be listed, Issuing Agency Type: Approval 12. Has any agency denied approval for the activity described herein or for any activity directly related to the activity described herein. 14. Application is hereby made for authorizations of the activities described herein. I certify that I am familiar with the information contained in the application, and that to | In or near city or town Cathoun IL 62047 Name of waterway at location of the activity County State Zip Code unnamed stream 9. Date activity if proposed to commence May 2004 Date activity is expected to be completed December 2005 10. Is any portion of the activity for which authorization is sought now complete? Yes No. X If answer is "Yes" give reasons in the Indicate the existing work on drawings remarks section. Month and Year the activity was completed 11. List all approvals or certifications required by other federal ; interstate, state or local agencies for any structures, construction, discharges, deposits, or other activities described in this application. If this form is being used for concurrent application to the Corps of Engineers, Illinois Department of Transportation, and Illinois Environ Protection Agency these agencies need not be listed. 12. Has any agency denied approval for the activity described herein or for any activity directly related to the activity described herein. 12. Has any agency denied approval for the activity described herein or for any activity directly related to the activity described herein. 14. Application is hereby made for authorizations of the activities described herein. I certify that I am familiar with the information contained in the application, and that to best of my knowledge and belief, such information is true, complete, and accurate. 14. Application is hereby made for authorizations of the activities described herein. I certify that I am familiar with the information contained in the application, and that to best of my knowledge and belief, such information is true, complete, and accurate. 14. Application is hereby made for authorizations of the activities described herein. I certify that I am familiar with the information contained in the application, and that to best of my knowledge and belief, such information is true, complete. | | | | | g sahijayi a | 120,700,000 | | | |
| Calhoun IL 62047 Name of waterway at location of the activity County State Zip Code 9. Date activity if proposed to commence May 2004 Date activity is expected to be completed December 2005 10. Is any portion of the activity for which authorization is sought now complete? Yes No X if answer is "Yes" give reasons in the remarks section. Month and Year the activity was completed Indicate the existing work on drawing described in this application. If this form is being used for concurrent application to the Corps of Engineers, Illinois Department of Transportation, and Illinois Environ Protection Agency, these agencies need not be listed. Issuing Agency 12. Has any agency denied approval for the activity described herein or for any activity directly related to the activity described herein. 13. Remarks | Calhoun IL 62047 Name of waterway at location of the activity Country State Zip Code unnamed stream 9. Date activity if proposed to commence May 2004 Date activity is expected to be completed December 2005 10. Is any portion of the activity ior which authorization is sought now complete? Yes No X if answer is "Yes" give reasons in the remarks section. Month and Year the activity was completed Indicate the existing work on drawings. 11. Ust all approvals or certifications required by other federal interstate, state or local agencies for any structures, construction, discharges, deposits, or other activities described in this application. If this form is being used for concurrent application to the Corps of Engineers, Illinois Department of Transportation , and Illinois Environ Protection Agency, these agencies need not be listed. Indicate the existing work on drawings are concurrent application to the Corps of Engineers, Illinois Department of Transportation , and Illinois Environ Protection Agency, these agencies need not be listed. Indicate the existing work on drawings in the Corps of Engineers, Illinois Department of Transportation , and Illinois Environ Protection Agency, these agencies need not be listed. Indicate the existing work on drawings in the Corps of Engineers, Illinois Department of Transportation , and Illinois Environ Protection Agency, these agencies need not be listed. Indicate the activity is expected to be completed December 2005 Indicate the activity is expected to be completed December 2005 Indicate the activity is expected to be completed December 2005 Indicate the activity is expected to be completed December 2005 Indicate the activity is expected to be completed December 2005 Indicate the activity is expected to be completed December 2005 Indicate the activity is expected to be completed December 2005 Indicate the activity is expected to be completed December 2005 Indicate the activity is expected to be completed December 2005 Indicate the activity is e | Calhoun IL 62047 County State Zip Code In a calivity if proposed to commence May 2004 Quality if proposed to be completed in the activity if proposed to the completed in the activity of proposed to the proposed of a proposed in the proposed of a proposed in the proposed proposed in the proposed activities described herein. I certify that I am familiar with the information contained in the application, and that to best of my knowledge and belief, such information is true, complete, and accurate. If urther certify that I possess the authority to undertake the proposed activities. | Ha | ardin | | | | Man No | s | ubdiv. No. | Lot |
| County State Zip Code unnamed stream 9. Date activity if proposed to commence May 2004 Date activity is expected to be completed December 2005 10. Is any portion of the activity for which authorization is sought now complete? Yes No X if answer is "res" give reasons in the remarks section. Month and Year the activity was completed Indicate the existing work on drawing 11. List all approvals or certifications required by other federal, interstate, state or local agencies for any structures, construction, discharges, deposits, or other activities described in this application. If this form is being used for concurrent application to the Corps of Engineers, Illinois Department of Transportation, and Illinois Environ Protection Agency, these agencies need not be ilisted. Issuing Agency Type Approval 12. Has any agency denied approval for the activity described herein or for any activity directly related to the activity described herein. 13. Bemarks | County State Zip Code unnamed stream 9. Date activity if proposed to commence May 2004 Date activity is expected to be completed December 2005 10. Is any portion of the activity for which authorization is sought now complete? Yes No X If answer is "res" give reasons in the remarks section. Month and Year the activity was completed 11. List all approvals or certifications required by other federal, interstate, state or local agencies for any structures, construction, discharges, deposits, or other activities described in this application. If this form is being used for concurrent application to the Corps of Engineers, Illinois Department of Transportation, and Illinois Environ Protection Agency, these agencies need not be listed. 12. Has any agency denied approval for the activity described herein or for any activity directly related to the activity described herein. 13. Bernarks 14. Application is hereby made for authorizations of the activities described herein. I certify that I am familiar with the information contained in the application, and that to | Carrity State Zip Code Unnamed stream 9. Date activity if proposed to commence May 2004 Date activity is expected to be completed December 2005. 10. Is any portion of the activity for which authorization is sought now complete? Yes No X If answer is "Yes" give reasons in the Indicate the existing work on drawings, remarks section. Month and Year the activity was completed 11. List all approvals or certifications required by other federal, interstate, state or local agencies for any structures; construction, discharges, deposits, or other activities described in this application. If this form is being used for concurrent application to the Corps of Engineers, illinois Department of Transportation, and illinois Environ Protection Agency, these agencies need not be listed. Issuing Agency Type Approval Identification No. Date of Application Date of Application Date of Application Date of Application Security described herein. 12. Has any agency denied approval for the activity described herein or for any activity directly related to the activity described herein. 14. Application is hereby made for authorizations of the activities described herein. I certify that I am familiar with the information contained in the application, and that to best of my knowledge and belief, such information is true, complete, and accurate. 14. In the certify that I possess the authority to undertake the proposed activities. | | | | | | | u at location of the activ | itro | |
| 9. Date activity it proposed to commence May 2004 Date activity is expected to be completed December 2005 10. Is any portion of the activity for which authorization is sought now complete? Yes No X if answer is "res" give reasons in the remarks section. Month and Year the activity was completed 11. List all approvals or certifications required by other federal interstate, state or local agencies for any structures, construction, discharges, deposits, or other activities described in this application. If this form is being used for concurrent application to the Corps of Engineers, Illinois Department of Transportation, and Illinois Environ Protection Agency, these agencies need not be listed. Identification No. Date of Application | 9. Date activity if proposed to commence May 2004 Date activity is expected to be completed December 2005. 10. Is any portion of the activity for which authorization is sought now complete? Yes No X If answer is "Yes" give reasons in the remarks section. Month and Year the activity was completed Indicate the existing work on drawings. 11. List all approvals or certifications required by other federal , interstate, state or local agencies for any structures, construction, discharges, deposits, or other activities rescribed in this application. If this form is being used for concurrent application to the Corps of Engineers, Illinois Department of Transportation, and Illinois Environ rescribed in this application. If this form is being used for concurrent application to the Corps of Engineers, Illinois Department of Transportation, and Illinois Environ rescribed percentages. It is a suite of Application No. 12. Has any agency denied approval for the activity described herein or for any activity directly related to the activity described herein. 13. Remarks 14. Application is hereby made for authorizations of the activities described herein. I certify that I am familiar with the information contained in the application, and that to | 9. Date activity if proposed to commence May 2004 Date activity is expected to be completed December 2005 10. Is any portion of the activity for which authorization is sought now complete? Yes No X if answer is "Yes" give reasons in the Indicate the existing work an drawings, remarks section. Month and Year the activity was completed 11. List all approvals or certifications required by other federal , interstate, state or local agencies for any structures, construction, discharges, deposits, or other activities described in this application. If this form is being used for concurrent application to the Corps of Engineers, fillinois Department of Transportation, and lilinois Environ Protection Agency, these agencies need not be listed. Issuing Agency Type Approval 12. Has any agency denied approval for the activity described herein or for any activity directly related to the activity described herein. 12. Has any agency denied approval for the activity described herein or for any activity directly related to the activity described herein. 14. Application is hereby made for authorizations of the activities described herein. I certify that I em familiar with the information contained in the application, and that to best of my knowledge and belief, such information is true, complete, and accurate. 14. Application is hereby made for authorizations of the activities described herein. I certify that I em familiar with the information contained in the application, and that to best of my knowledge and belief, such information is true, complete, and accurate. 14. Application is hereby made for authorizations of the activities described herein. I certify that I em familiar with the information contained in the application, and that to best of my knowledge and belief, such information is true, complete, and accurate. | | or near city or town | sa sa 1964 adigi kacamatan kacamatan | 62047 | Selection of the select | MOUTE OF MARKET MET | A Et rooming or win men | | in in the same being a |
| 10. Is any portion of the activity for which authorization is sought now complete? 10. Is any portion of the activity for which authorization is sought now complete? 11. List all approvals or certifications required by other federal, interstate, state of local agencies for any structures, construction, discharges, deposits, or other activities described in this application. If this form is being used for concurrent application to the Corps of Engineers, Illinois Department of Transportation, and Illinois Environed Protection Agency, these agencies need not be listed. 11. List all approvals or certifications required by other federal, interstate, state of local agencies for any structures, construction, discharges, deposits, or other activities described in this application. If this form is being used for concurrent application to the Corps of Engineers, Illinois Department of Transportation, and Illinois Environed Protection Agency, these agencies need not be listed. 12. Has arry agency denied approval for the activity described herein or for any activity directly related to the activity described herein. 12. Has arry agency denied approval for the activity described herein or for any activity directly related to the activity described herein. 13. Remarks | 10. Is any portion of the activity for which authorization is sought now complete? 10. Is any portion of the activity for which authorization is sought now complete? 11. List all approvals or certifications required by other federal, interstate, state or local agencies for any structures, construction, discharges, deposits, or other activities described in this application. If this form is being used for concurrent application to the Corps of Engineers, Illinois Department of Transportation, and Illinois Environ Protection Agency, these agencies need not be listed. 12. Has arry agency denied approval for the activity described herein or for any activity directly related to the activity described herein. 12. Has arry agency denied approval for the activity described herein or for any activity directly related to the activity described herein. 13. Remarks 14. Application is hereby made for authorizations of the activities described herein. I certify that I am familiar with the information contained in the application, and that to | 10. Is any portion of the activity for which authorization is sought now complete? Yes No X if answer is "Yes" give reasons in the remarks section. Month and Year the activity was completed 11. List all approvals or certifications required by other federal , interstate, state or local agencies for any structures, construction, discharges, deposits, or other activities described in this application. If this form is being used for concurrent application to the Corps of Engineers, Illinois Department of Transportation , and Illinois Environ Protection Agency, these agencies need not be listed. 12. Has arry agency denied approval for the activity described herein or for any activity directly related to the activity described herein. 13. Remarks 14. Application is hereby made for authorizations of the activities described herein. I certify that I am familiar with the information contained in the application, and that to best of my knowledge and belief, such information is true, complete, and accurate. 14. If answer is "Yes" give reasons in the indicate in the existing work on drawings. 15. If answer is "Yes" give reasons in the existing work on drawings. 16. It approvates to responsible to existing work on drawings. 17. It is all approvate to existing work on drawings. 18. It approvates to responsible to existing work on drawings. 19. Date of Application. 10. Date of Application. 10. Date of Application. 10. Date of Application. 11. Application is hereby made for authorizations of the activities described herein. I certify that I am familiar with the information contained in the application, and that to best of my knowledge and belief, such information is true, complete, and accurate. 14. Application is hereby made for authorizations of the activities described herein. I certify that I am familiar with the information contained in the application, and that to the proposed activities is a proposed activities. | In C | organization in the first of the first condition | | | | the second of th | | | |
| 10. Is any portion of the activity for which authorization is sought now complete? 10. Is any portion of the activity for which authorization is sought now complete? 11. List all approvals or certifications required by other federal, interstate, state or local agencies for any structures, construction, discharges, deposits, or other activities described in this application. If this form is being used for concurrent application to the Corps of Engineers, Illinois Department of Transportation, and Illinois Environes agencies need not be listed. Protection Agency, these agencies need not be listed. Interstate, state or local agencies for any structures, construction, discharges, deposits, or other activities described in this application. If this form is being used for concurrent application to the Corps of Engineers, Illinois Department of Transportation, and Illinois Environes agencies need not be listed. Protection Agency, these agencies need not be listed. Interstate, state or local agencies for any structures, construction, discharges, deposits, or other activities. Indicate the existing work on drawing transportation, discharges, deposits, or other activities. Indicate the existing work on drawing transportation, discharges, deposits, or other activities. Indicate the existing work on drawing transportation, and illinois Environes. Indicate the existing work on drawing transportation, and the indicate the existing work on drawing transportation. Indicate the existing work on drawing transportation and structures, constructures, constructures | 10. Is any portion of the activity for which authorization is sought now complete? 10. Is any portion of the activity for which authorization is sought now complete? 11. List all approvals or certifications required by other federal, interstate, state or local agencies for any structures, construction, discharges, deposits, or other activities described in this application. If this form is being used for concurrent application to the Corps of Engineers, Illinois Department of Transportation, and Illinois Environ Protection Agency, these agencies need not be listed. 12. Has arry agency denied approval for the activity described herein or for any activity directly related to the activity described herein. 12. Has arry agency denied approval for the activity described herein or for any activity directly related to the activity described herein. 13. Remarks 14. Application is hereby made for authorizations of the activities described herein. I certify that I am familiar with the information contained in the application, and that to | 10. Is any portion of the activity for which authorization is sought now complete? Yes No X if answer is "Yes" give reasons in the remarks section. Month and Year the activity was completed 11. List all approvals or certifications required by other federal , interstate, state or local agencies for any structures, construction, discharges, deposits, or other activities described in this application. If this form is being used for concurrent application to the Corps of Engineers, Illinois Department of Transportation , and Illinois Environ Protection Agency, these agencies need not be listed. 12. Has arry agency denied approval for the activity described herein or for any activity directly related to the activity described herein. 13. Remarks 14. Application is hereby made for authorizations of the activities described herein. I certify that I am familiar with the information contained in the application, and that to best of my knowledge and belief, such information is true, complete, and accurate. 14. If answer is "Yes" give reasons in the indicate in the existing work on drawings. 15. If answer is "Yes" give reasons in the existing work on drawings. 16. It approvates to responsible to existing work on drawings. 17. It is all approvate to existing work on drawings. 18. It approvates to responsible to existing work on drawings. 19. Date of Application. 10. Date of Application. 10. Date of Application. 10. Date of Application. 11. Application is hereby made for authorizations of the activities described herein. I certify that I am familiar with the information contained in the application, and that to best of my knowledge and belief, such information is true, complete, and accurate. 14. Application is hereby made for authorizations of the activities described herein. I certify that I am familiar with the information contained in the application, and that to the proposed activities is a proposed activities. | In d Ca | ainoun IL | | ip Code | | the second of th | | Contractor | |
| 10. Is any portion of the activity for which authorization is sought now complete? 10. Is any portion of the activity for which authorization is sought now complete? 11. List all approvals or certifications required by other federal, interstate, state or local agencies for any structures, construction, discharges, deposits, or other activities described in this application. If this form is being used for concurrent application to the Corps of Engineers, Illinois Department of Transportation, and Illinois Environed Protection Agency, these agencies need not be listed. 12. Has any agency denied approval for the activity described herein or for any activity directly related to the activity described herein. 12. Has any agency denied approval for the activity described herein or for any activity directly related to the activity described herein. 13. Remarks | 10. Is any portion of the activity for which authorization is sought now complete? 10. Is any portion of the activity or which authorization is sought now complete? 11. List all approvals or certifications required by other federal, interstate, state or local agencies for any structures, construction, discharges, deposits, or other activities described in this application. If this form is being used for concurrent application to the Corps of Engineers, illinois Department of Transportation, and illinois Environ Protection Agency, these agencies need not be listed. 12. Has arry agency denied approval for the activity described herein or for any activity directly related to the activity described herein. 12. Has arry agency denied approval for the activity described herein or for any activity directly related to the activity described herein. 13. Remarks 14. Application is hereby made for authorizations of the activities described herein. I certify that I am familiar with the information contained in the application, and that to | 10. Is any portion of the activity for which authorization is sought now complete? Yes No X if answer is "Yes" give reasons in the remarks section. Month and Year the activity was completed 11. List all approvals or certifications required by other federal , interstate, state or local agencies for any structures, construction, discharges, deposits, or other activities described in this application. If this form is being used for concurrent application to the Corps of Engineers, Illinois Department of Transportation , and Illinois Environ Protection Agency, these agencies need not be listed. 12. Has arry agency denied approval for the activity described herein or for any activity directly related to the activity described herein. 13. Remarks 14. Application is hereby made for authorizations of the activities described herein. I certify that I am familiar with the information contained in the application, and that to best of my knowledge and belief, such information is true, complete, and accurate. 14. If answer is "Yes" give reasons in the indicate in the existing work on drawings. 15. If answer is "Yes" give reasons in the existing work on drawings. 16. It approvates to responsible to existing work on drawings. 17. It is all approvate to existing work on drawings. 18. It approvates to responsible to existing work on drawings. 19. Date of Application. 10. Date of Application. 10. Date of Application. 10. Date of Application. 11. Application is hereby made for authorizations of the activities described herein. I certify that I am familiar with the information contained in the application, and that to best of my knowledge and belief, such information is true, complete, and accurate. 14. Application is hereby made for authorizations of the activities described herein. I certify that I am familiar with the information contained in the application, and that to the proposed activities is a proposed activities. | In d Ca | ainoun IL | | ip Code | | the second of th | | | |
| 10. Is any portion of the activity for which authorization is sought few completed. Indicate the existing work on drawing remarks section. Month and Year the activity was completed. 11. List all approvals or certifications required by other federal interstate, state or local agencies for any structures, construction, discharges, deposits, or other activities described in this application. If this form is being used for concurrent application to the Corps of Engineers, Illinois Department of Transportation, and Illinois Environment of Transportation and Illinois Environment of | 10. Is any portion of the activity for which authorization is sought now completed. Indicate the existing work on drawings. remarks section. Month and Year the activity was completed. 11. List all approvals or certifications required by other federal, interstate, state or local agencies for any structures, construction, discharges, deposits, or other activities described in this application. If this form is being used for concurrent application to the Corps of Engineers, Illinois Department of Transportation, and Illnois Environ. Protection Agency, these agencies need not be listed. Issuing Agency. Type Approval 12. Has any agency denied approval for the activity described herein or for any activity directly related to the activity described herein. 12. Has any agency denied approval for the activity described herein or for any activity directly related to the activity described herein. 13. Remarks 14. Application is hereby made for authorizations of the activities described herein. I perify that I em familiar with the information contained in the application, and that to | 10. Is any portion of the activity or which authorization is sought for working termarks section. Month and Year the activity was completed 11. List all approvals or certifications required by other federal, interstate, state or local agencies for any structures, construction, discharges, deposits, or other activities described in this application. If this form is being used for concurrent application to the Corps of Engineers, Illinois Department of Transportation, and Illinois Environ Protection Agency, these agencies need not be listed. Protection Agency Type Approval 12. Has any agency denied approval for the activity described herein or for any activity directly related to the activity described herein. Yes X No (If Yes' explain in remarks) 3. Bernarks 14. Application is hereby made for authorizations of the activities described herein. I perity that I am familiar with the information contained in the application, and that to best of my knowledge and belief, such information is true, complete, and accurate. I further certify that I possess the authority to undertake the proposed activities. | Ca Co | aihoun IL punty State | Z | ip Code | | unnamed stream | | December 2 | 005 |
| 10. Is any portion of the activity for which authorization is sought too compared the remarks section. Month and Year the activity was completed the existing work on drawing remarks section. Month and Year the activity was completed to the Corps of Engineers, construction, discharges, deposits, or other activities described in this application. If this form is being used for concurrent application to the Corps of Engineers, Illinois Department of Transportation, and Illinois Environment of Transportation and Illinois Environment of Tra | Indicate the existing work on drawings. remarks section. Month and Year the activity was completed. 11. List all approvals or certifications required by other federal, interstate, state or local agencies for any structures, construction, discharges, deposits, or other activities described in this application. If this form is being used for concurrent application to the Corps of Engineers, Illinois Department of Transportation, and Illinois Environ. Protection Agency, these agencies need not be listed. Issuing Agency. Type Approval 12. Has any agency denied approval for the activity described herein or for any activity directly related to the activity described herein. Yes X No (If "Yes" explain in remarks) 3. Remarks 14. Application is hereby made for authorizations of the activities described herein. I perify that I em familiar with the information contained in the application, and that to | 10. Is any portion of the activity or which authorization is sought to work authorization is sought to work authorization in the activity was completed 11. List all approvals or certifications required by other federal, interstate, state or local agencies for any structures, construction, discharges, deposits, or other activities in this application. If this form is being used for concurrent application to the Corps of Engineers, Illinois Department of Transportation, and Illinois Environ Protection Agency, these agencies need not be listed. Pate of Acor Issuing Agency Type Approval 12. Has any agency denied approval for the activity described herein or for any activity directly related to the activity described herein. Yes X No (If Yes' explain in remarks) 3. Bernarks 14. Application is hereby made for authorizations of the activities described herein. I perity that I am familiar with the information contained in the application, and that to best of my knowledge and belief, such information is true, complete, and accurate. I further certify that I possess the authority to undertake the proposed activities | Ca Co | aihoun IL punty State | Z | ip Code | | unnamed stream | | December 2 | 005 |
| 11. List all approvals or certifications required by other federal , interstate, state or local agencies for any structures, construction, discharges, deposits, or other activities described in this application. If this form is being used for concurrent application to the Corps of Engineers, Illinois Department of Transportation , and Illinois Environment of Transportation and Illinois Environment of Environment of Transportation and Illinois Environment of Environment of Transportation and Illinois Environment of | 11. List all approvals or certifications required by other federal. Interstate, state or local agencies for any structures, construction, discharges, deposits, or other activities described in this application. If this form is being used for concurrent application to the Corps of Engineers, Illinois Department of Transportation, and Illinois Environ Protection Agency, these agencies need not be listed. Issuing Agency Type Approval 12. Has any agency denied approval for the activity described herein or for any activity directly related to the activity described herein. Yes X No (If "Yes" explain in remarks) 3. Remarks 14. Application is hereby made for authorizations of the activities described herein. I certify that I em familiar with the information contained in the application, and that to | 11. List all approvals or certifications required by other federal, interstate, state or local agencies for any structures, construction, discharges, deposits, or other activities described in this application. If this form is being used for concurrent application to the Corps of Engineers, Illinois Department of Transportation, and Illinois Environ Protection Agency, these agencies need not be listed. Issuing Agency 12. Has arry agency denied approval for the activity described herein or for any activity directly related to the activity described herein. Yes X No (If "Yes" explain in remarks) 3. Remarks 14. Application is hereby made for authorizations of the activities described herein. I certify that I am familiar with the information contained in the application, and that to best of my knowledge and belief, such information is true, complete, and accurate. I further certify that I possess the authority to undertake the proposed activities. | In a Ca Co | alhoun IL purity State e activity if proposed to com | mence May 2004 | | eleto? | unnamed stream Oate activity is ex | pecied to be completed | | |
| described in this application. If this room is being used to concerns a protection Agency, these agencies need not be listed. Protection Agency Type Approval Issuing Agency Type Approval Identification No. Date of Application Date of | described in this application. It mis being used to contain a special protection Agency, these agencies need not be listed. Issuing Agency 12. Has any agency denied approval for the activity described herein or for any activity directly related to the activity described herein. Yes X No (If "Yes" explain in remarks). 3. Remarks 14. Application is hereby made for authorizations of the activities described herein. I certify that I am [amiliar with the information contained in the application, and that to | Protection Agency, these agencies need not be listed. Protection Agency Date of Application Date of App | In Ca Ca Co 9. Date | alhoun IL punty State e activity if proposed to commany portion of the activity for | mence May 2004 which authorization is | sought now con | iplete? | unnamed stream Oate activity is ex | pecied to be completed | If answer is five: | s" give reasons in the |
| Protection Agency, these agencies need not be listed. Issuing Agency I you Approval Itentification No. Date of Application Date of | described in this application. It mis being used to contain a special protection Agency, these agencies need not be listed. Issuing Agency 12. Has any agency denied approval for the activity described herein or for any activity directly related to the activity described herein. Yes X No (If "Yes" explain in remarks). 3. Remarks 14. Application is hereby made for authorizations of the activities described herein. I certify that I am [amiliar with the information contained in the application, and that to | Protection Agency, these agencies need not be listed. Protection Agency Date of Application Date of App | 9 Date | alhoun IL purity State e activity if proposed to comp any portion of the activity for marks section. Month and Y | mence May 2004 which authorization is ear the activity was co | sought now con | | Unnerned stream Date activity is ex | pected to be completed | If answer is "Yes Indicate the exis | s" give reasons in the iling work on drawings |
| Protection Agency, these agencies need not be listed. Issuing Agency Type Approval Identification No. Date of Application Date of | Protection Agency, these agencies need flot be risted. Issuing Agency Type Approval Type Approval Identification No. Date of Application Date of Application Date of Application Date of Application Page of Application Type Approval Type | Protection Agency, these agencies need not be itseld. Issuing Agency Type Approval 12. Has any agency denied approval for the activity described herein or for any activity directly related to the activity described herein. Yes X No (If "Yes" explain in remarks) 3. Remarks 14. Application is hereby made for authorizations of the activities described herein. I certify that I am familiar with the information contained in the application, and that to best of my knowledge and belief, such information is true, complete, and accurate. I further certify that I possess the authority to undertake the proposed activities | 9 Date | alhoun IL punty State e activity if proposed to commany portion of the activity for marks section. Month and Y | mence May 2004 which authorization is fear the activity was co | sought now con impleted | | unnemed stream Date activity is ex | pected to be completed No. X | If answer is "Yes | s" give reasons in the iling work on drawings sits, or other activities |
| Issuing Agency Issuing Agency In a survey and a survey deviced approval for the activity described herein or for any activity directly related to the activity described herein. Yes X No (If "Yes" explain in remarks) 3. Remarks | Issuing Agency Type Approval Identification No. | Issuing Agency Type Approval Identification Ident | 9 Date | alhoun IL punty State e activity if proposed to commany portion of the activity for marks section. Month and Y | mence May 2004 which authorization is fear the activity was co | sought now con impleted | | unnemed stream Date activity is ex | pected to be completed No. X | If answer is "Yes | s" give reasons in the iling work on drawings sits, or other activities |
| 12. Has any agency denied approval for the activity described herein or for any activity directly related to the activity described herein. Yes X No (If "Yes" explain in remarks) 3. Remarks | 12. Has arry agency denied approval for the activity described herein or for any activity directly related to the activity described herein. Yes X No (If "Yes" explain in remarks). 3. Remarks 14. Application is hereby made for authorizations of the activities described herein. I certify that I am familiar with the information contained in the application, and that to | 12. Has any agency denied approval for the activity described herein or for any activity directly related to the activity described herein. Yes X No (If "Yes" explain in remarks) 3. Remarks 14. Application is hereby made for authorizations of the activities described herein. I certify that I em familiar with the information contained in the application, and that to best of my knowledge and belief, such information is true, complete, and accurate. I further certify that I possess the authority to undertake the proposed activities. | 9. Date 10. Is a ren | alhoun IL purity State e activity it proposed to company portion of the activity for marks section. Month and Y stall approvals or certification activity in this application. | mence May 2004 which authorization is ear the activity was constructed by other fet in this form is being use | sought now con impleted interstale | | Unnerned stream Date activity is ex Yes I agencies for any stream in the Corps of Engine | pected to be completed NoX ructures, construction, sers, Illinois Departmen | If answer is "Yes Indicate the exis lischarges, depo of Transportation | s" give reasons in the iling work on drawings sils, or other activities in, and illinois Environ |
| 768 X No (II Yes explain II remarks) 3. Remarks | 3. Remarks 14. Application is hereby made for authorizations of the activities described herein. I pertity that I am familiar with the information contained in the application, and that to | 3. Remarks 14. Application is hereby made for authorizations of the activities described herein. I certify that I em familiar with the information contained in the application, and that to best of my knowledge and belief, such information is true, complete, and accurate. I further certify that I possess the authority to undertake the proposed activities. | 9. Date 10. Is a ren | altoun IL purity State e activity if proposed to comi any portion of the activity for marks section. Month and Y st all approvals or certification secribed in this application. It plection Agency, these agen | mence May 2004 which authorization is ear the activity was constructed by other fer fithis form is being user incies need not be listed | sought now con impleted ideral , interstate ad for concurrent d, | | Unnerned stream Date activity is ex Yes I agencies for any stream in the Corps of Engine | pected to be completed NoX ructures, construction, sers, Illinois Departmen | If answer is "Yes Indicate the exis lischarges, depo of Transportation | s" give reasons in the iling work on drawings sils, or other activities in, and illinois Environ |
| 768 X No (II Yes explain II remarks) 3. Remarks | 3. Remarks 14. Application is hereby made for authorizations of the activities described herein. I pertity that I am familiar with the information contained in the application, and that to | 3. Remarks 14. Application is hereby made for authorizations of the activities described herein. I certify that I em familiar with the information contained in the application, and that to best of my knowledge and belief, such information is true, complete, and accurate. I further certify that I possess the authority to undertake the proposed activities. | 9. Date 10. Is a ren | altoun IL purity State e activity if proposed to comi any portion of the activity for marks section. Month and Y st all approvals or certification secribed in this application. It plection Agency, these agen | mence May 2004 which authorization is ear the activity was constructed by other fer fithis form is being user incies need not be listed | sought now con impleted ideral , interstate ad for concurrent d, | | Unnerned stream Date activity is ex Yes I agencies for any stream in the Corps of Engine | pected to be completed NoX ructures, construction, sers, Illinois Departmen | If answer is "Yes Indicate the exis lischarges, depo of Transportation | s" give reasons in the iling work on drawings sils, or other activities in, and illinois Environ |
| 768 X No (II Yes explain relians) 3. Remarks | 3. Remarks 14. Application is hereby made for authorizations of the activities described herein. I perity that I am familiar with the information contained in the application, and that to | 3. Remarks 14. Application is hereby made for authorizations of the activities described herein. I certify that I em familiar with the information contained in the application, and that to best of my knowledge and belief, such information is true, complete, and accurate. I further certify that I possess the authority to undertake the proposed activities. | 9, Date 10, Is a | altoun IL purity State e activity if proposed to comi any portion of the activity for marks section. Month and Y st all approvals or certification secribed in this application. It plection Agency, these agen | mence May 2004 which authorization is ear the activity was constructed by other fer fithis form is being user incies need not be listed | sought now con impleted ideral , interstate ad for concurrent d, | | Unnerned stream Date activity is ex Yes I agencies for any stream in the Corps of Engine | pected to be completed NoX ructures, construction, sers, Illinois Departmen | If answer is "Yes Indicate the exis lischarges, depo of Transportation | s" give reasons in the iling work on drawings sils, or other activities in, and illinois Environ |
| 3, Remarks | 3. Remarks 14. Application is hereby made for authorizations of the activities described herein. I pertity that I am familiar with the information contained in the application, and that to | 3. Remarks 14. Application is hereby made for authorizations of the activities described herein. I certify that I em familiar with the information contained in the application, and that to best of my knowledge and belief, such information is true, complete, and accurate. I further certify that I possess the authority to undertake the proposed activities. | 9. Date 10. Is a ren | altoun IL purity State e activity if proposed to comi any portion of the activity for marks section. Month and Y st all approvals or certification secribed in this application. It plection Agency, these agen | mence May 2004 which authorization is ear the activity was constructed by other fer fithis form is being user incies need not be listed | sought now con impleted ideral , interstate of for concurrent d, | | Unnerned stream Date activity is ex Yes I agencies for any stream in the Corps of Engine | pected to be completed NoX ructures, construction, sers, Illinois Departmen | If answer is "Yes Indicate the exis lischarges, depo of Transportation | s" give reasons in the iling work on drawings sils, or other activities in, and illinois Environ |
| 3, Remarks | 3. Remarks 14. Application is hereby made for authorizations of the activities described herein. I certify that I am familiar with the information contained in the application, and that to | 3. Remarks 14. Application is hereby made for authorizations of the activities described herein. I certify that I em familiar with the information contained in the application, and that to best of my knowledge and belief, such information is true, complete, and accurate. I further certify that I possess the authority to undertake the proposed activities. | 9. Date 10. Is a ren 11. Us | alhoun IL purity State e activity if proposed to comi any portion of the activity for marks section. Month and Y st all approvals or certificatio scribed in this application. It otection Agency, these agen Issuing Agency | mence May 2004 which authorization is ear the activity was considered by other featibles from is being use actes need not be listed. Type Ap. | sought now con impleted ideral interstate of for concurrent d, poroval | e, state or loca (application to | Unnerned stream Date activity is ex Yes Il agencies for any strict the Corps of Engline Identification No. | pected to be completed No X ructures, construction, sers, illinois Departmen Date o | If answer is "Yes Indicate the exis lischarges, depo of Transportation Application | s" give reasons in the iling work on drawings sils, or other activities in, and illinois Environ |
| | 14. Application is hereby made for authorizations of the activities described herein. I certify that I am familiar with the information contained in the application, and that to | 14. Application is hereby made for authorizations of the activities described herein. I certify that I em familiar with the information contained in the application, and that to best of my knowledge and belief, such information is true, complete, and accurate. I further certify that I possess the authority to undertake the proposed activities | 9. Date 10. Is a ren 11. Us | alhoun IL purity State e activity if proposed to comi any portion of the activity for marks section. Month and Y st all approvals or certificatio scribed in this application. It otection Agency, these agen Issuing Agency | mence May 2004 which authorization is ear the activity was considered by other feathing to be listed. Type: Activity description of the activity description of the activity description. | sought now con impleted socral, interstate ad for concurrent d. socroval | e, state of loca t application to for any activity | Unnerned stream Date activity is ex Yes Il agencies for any strict the Corps of Engline Identification No. | pected to be completed No X ructures, construction, sers, illinois Departmen Date o | If answer is "Yes Indicate the exis lischarges, depo of Transportation Application | s" give reasons in the iling work on drawings sils, or other activities in, and illinois Environ |
| | 14. Application is hereby made for authorizations of the activities described herein. I certify that I am familiar with the information contained in the application, and that to | 14. Application is hereby made for authorizations of the activities described herein. I certify that I em familiar with the information contained in the application, and that to best of my knowledge and belief, such information is true, complete, and accurate. I further certify that I possess the authority to undertake the proposed activities | 9. Date 10. Is a ren 11. Us der | e activity if proposed to company portion of the activity for marks section. Month and Y stall approvals or certification scribed in this application. It becomes agency, these agency as any agency denied approvals any agency denied approvals. | mence May 2004 which authorization is ear the activity was considered by other feathing to be listed. Type: Activity description of the activity description of the activity description. | sought now con impleted socral, interstate ad for concurrent d. socroval | e, state of loca t application to for any activity | Unnerned stream Date activity is ex Yes Il agencies for any strict the Corps of Engline Identification No. | pected to be completed No X ructures, construction, sers, illinois Departmen Date o | If answer is "Yes Indicate the exis lischarges, depo of Transportation Application | s" give reasons in the iling work on drawings sils, or other activities in, and illinois Environ |
| the state that I am familiar usin the internation contained in the application, and that | 1 Cart of a Change and holiet curn intermation is tipe, complete, and deportation | best of my knowledge and belief, such information is true, complete, and further certify that I possess the authority to undertake the proposed activities. | 9 Date 10 Is a 11 Us der Pro | altioun IL purity State e activity it proposed to comp any portion of the activity for marks section. Month and Y st all approvals or certification secribed in this application. It bection Agency, these agen Issuing Agency as any agency denied approv Yes X | mence May 2004 which authorization is ear the activity was considered by other feathing to be listed. Type: Activity description of the activity description of the activity description. | sought now con impleted socral, interstate ad for concurrent d. socroval | e, state of loca t application to for any activity | Unnerned stream Date activity is ex Yes Il agencies for any strict the Corps of Engline Identification No. | pected to be completed No X ructures, construction, sers, illinois Departmen Date o | If answer is "Yes Indicate the exis lischarges, depo of Transportation Application | s" give reasons in the iling work on drawings sils, or other activities in, and illinois Environ |
| the state that I am families using the internation contained in the application, and that I | 1 Cart of a Change and holiet curn intermation is tipe, complete, and deportation | best of my knowledge and belief, such information is true, complete, and further certify that I possess the authority to undertake the proposed activities. | 9 Date 10. Is a 11. Us der Pro | altioun IL purity State e activity it proposed to comp any portion of the activity for marks section. Month and Y st all approvals or certification secribed in this application. It bection Agency, these agen Issuing Agency as any agency denied approv Yes X | mence May 2004 which authorization is ear the activity was considered by other feathing to be listed. Type: Activity description of the activity description of the activity description. | sought now con impleted socral, interstate ad for concurrent d. socroval | e, state of loca t application to for any activity | Unnerned stream Date activity is ex Yes Il agencies for any strict the Corps of Engline Identification No. | pected to be completed No X ructures, construction, sers, illinois Departmen Date o | If answer is "Yes Indicate the exis lischarges, depo of Transportation Application | s" give reasons in the iling work on drawings sils, or other activities in, and illinois Environ |
| the state of the s | 1 Cart of a Change and holiet curn intermation is tipe, complete, and deportation | best of my knowledge and belief, such information is true, complete, and further certify that I possess the authority to undertake the proposed activities. | 9 Date 10. Is a 11. Us der Pro | altioun IL purity State e activity it proposed to comp any portion of the activity for marks section. Month and Y st all approvals or certification secribed in this application. It bection Agency, these agen Issuing Agency as any agency denied approv Yes X | mence May 2004 which authorization is ear the activity was considered by other feathing to be listed. Type: Activity description of the activity description of the activity description. | sought now con impleted socral, interstate ad for concurrent d. socroval | e, state of loca t application to for any activity | Unnerned stream Date activity is ex Yes Il agencies for any strict the Corps of Engline Identification No. | pected to be completed No X ructures, construction, sers, illinois Departmen Date o | If answer is "Yes Indicate the exis lischarges, depo of Transportation Application | s" give reasons in the iling work on drawings sils, or other activities in, and illinois Environ |
| | 1 Cart of a Change and holiet curn intermation is tipe, complete, and deportation | best of my knowledge and belief, such information is true, complete, and further certify that I possess the authority to undertake the proposed activities. | 9. Date 10. Is a 11. Us der Pro | altioun IL purity State e activity it proposed to comp any portion of the activity for marks section. Month and Y st all approvals or certification secribed in this application. It bection Agency, these agen Issuing Agency as any agency denied approv Yes X | mence May 2004 which authorization is ear the activity was considered by other feathing to be listed. Type: Activity description of the activity description of the activity description. | sought now con impleted socral, interstate ad for concurrent d. socroval | e, state of loca t application to for any activity | Unnerned stream Date activity is ex Yes Il agencies for any strict the Corps of Engline Identification No. | pected to be completed No X ructures, construction, sers, illinois Departmen Date o | If answer is "Yes Indicate the exis lischarges, depo of Transportation Application | s" give reasons in the iling work on drawings sils, or other activities in, and illinois Environ |
| 14. Application is hereby made for authorizations of the activities described nerein. I certify that I are failured must be application of the activities described nerein. | 1 Cart of a Change and holiet curn intermation is tipe, complete, and deportation | best of my knowledge and belief, such information is true, complete, and further certify that I possess the authority to undertake the proposed activities. | 9. Date 10. Is a ren 11. Lis der Prr | alhoun IL purity State e activity if proposed to comi any portion of the activity for marks section. Month and Y st all approvals or certification iscribed in this application. I blection Agency, these agen [souting Agency as any agency denied approv Yes X marks | mence May 2004 which authorization is ear the activity was considered by other feath this form is being use acies need not be listed. Type: Application in the control of | sought now con impleted inderel, interstate ad for concurrent d, incroval | e, state of loca t application to transport of the control of the control for any activity | Unnerned stream Date activity is ex Yes I agencies for any stream I the Corps of Engline Identification No. | No X ructures; construction, sers, Illinois Departmen Date o | If answer is "Yes Indicate the exis ilischarges, depot of Transportation Application | s" give reasons in the iting work on drawings sits, or other activities in , and illinois Environ Date of Apor |
| 1 that if an impulation and holiet girn hypermanning is the cultivitie, and deporture. | I further certify that I possess the authority to bridge date are proposed administration. | | 9, Date 10, Is a ren 11, Us der Pro | alhoun IL purity State e activity if proposed to commany portion of the activity for marks section. Month and Y st all approvals or certification scribed in this application. It bection Agency, these agent issuing Agency as any agency denied approving a marks. | mence May 2004 which authorization is fear the activity was co ons required by other fe fithis form is being use noises need not be listed Type: Ap | sought now com completed coderal interstate ad for concurrent ad for concurrent concurrent activities describ | e, state or loca t application to for any activity a) | Unnerned stream Date activity is ex Yes It agencies for any stream to the Corps of Engine Identification No. | No X ructures; construction, sers, Illinois Departmen Date o | If answer is "Yes Indicate the exis ilischarges, depot of Transportation Application | s" give reasons in the iting work on drawings sits, or other activities in , and illinois Environ Date of Apor |
| I further certify that I possess the authority to utilize tend the Proposed during | | | 9. Date 10. Is a 11. LIS der Pri 12. Ha 3. Ren | alhoun IL purity State e activity if proposed to comi any portion of the activity for marks section. Month and Y st all approvals or certification secribed in this application. It otection Agency, these agen Issuing Agency as any agency denied approv Yes X marks | mence May 2004 which authorization is ear the activity was considered by other feating is being use increasing the modern of the lister Type Applications of the list such information is | sought now con impleted ideral interstate of concurrent disproval cribed herein or in optain in remarks | e, state of loca (application to for any activity a) | Unnerned stream Date activity is ex Yes It agencies for any stream to the Corps of Engine Identification No. | No X ructures; construction, sers, Illinois Departmen Date o | If answer is "Yes Indicate the exis ilischarges, depot of Transportation Application | s" give reasons in the iting work on drawings sits, or other activities in , and illinois Environ Date of Apor |
| | 4、集1、1、100000000000000000000000000000000 | | 9 Date 10 Is a 11 LIS der Pri 12 Ha 3, Ren | alhoun IL purity State e activity if proposed to comi any portion of the activity for marks section. Month and Y st all approvals or certification secribed in this application. It otection Agency, these agen Issuing Agency as any agency denied approv Yes X marks | mence May 2004 which authorization is ear the activity was considered by other feating is being use increasing the modern of the lister Type Applications of the list such information is | sought now con impleted ideral interstate of concurrent disproval cribed herein or in optain in remarks | e, state of loca (application to for any activity a) | Unnerned stream Date activity is ex Yes It agencies for any stream to the Corps of Engine Identification No. | No X ructures; construction, sers, Illinois Departmen Date o | If answer is "Yes Indicate the exis ilischarges, depot of Transportation Application | s" give reasons in the iting work on drawings sits, or other activities in , and illinois Environ Date of Apor |
| 分析事:《《李··································· | 28、\$P\$ 1000 中国,中国,中国的国际,中国的共和国的特别,是国际中国的政策,并不开始的国际国际的基础的基础,并且通过的国际中国的国际,不是不开始的基础的 | 사람들은 사람들이 되었다. 그 사람들은 전환 환경 보는 <u>2015년 전환 경우를 보고 있다. 1915년 전환</u> 전환 사람들은 기계 회사 등 전략 수 있다. 1915년 전환 기계 | 9 Date 10 Is a 11 LIS 12 Ha 3, Ren | alhoun IL purity State e activity if proposed to comi any portion of the activity for marks section. Month and Y st all approvals or certification secribed in this application. It otection Agency, these agen Issuing Agency as any agency denied approv Yes X marks | mence May 2004 which authorization is ear the activity was considered by other feating is being use increasing the modern of the lister Type Applications of the list such information is | sought now con impleted ideral interstale id for concurrent id interstale interstale id for concurrent id interstale inte | e, state of loca (application to for any activity a) | Unnerned stream Date activity is ex Yes It agencies for any stream to the Corps of Engine Identification No. | No X ructures; construction, sers, Illinois Departmen Date o | If answer is "Yes Indicate the exis ilischarges, depot of Transportation Application | s" give reasons in the iting work on drawings sits, or other activities in , and illinois Environ Date of Apor |
| | | | 9. Date 10. Is a 11. LIS der Pri 12. Ha 3. Ren | alhoun IL purity State e activity if proposed to comi any portion of the activity for marks section. Month and Y st all approvals or certification secribed in this application. It otection Agency, these agen Issuing Agency as any agency denied approv Yes X marks | mence May 2004 which authorization is ear the activity was considered by other feating is being use increasing the modern of the lister Type Applications of the list such information is | sought now con impleted ideral interstale id for concurrent id interstale interstale id for concurrent id interstale inte | e, state of loca (application to for any activity a) | Unnerned stream Date activity is ex Yes It agencies for any stream to the Corps of Engine Identification No. | No X ructures; construction, sers, Illinois Departmen Date o | If answer is "Yes Indicate the exis ilischarges, depot of Transportation Application | s" give reasons in the iting work on drawings sits, or other activities in , and illinois Environ Date of Apor |





ILLINOIS DEPARTMENT OF LABOR

PREVAILING WAGES FOR CALHOUN COUNTY EFFECTIVE JULY 2005

The Prevailing rates of wages are included in the Contract proposals which are subject to Check Sheet #5 of the Supplemental Specifications and Recurring Special Provisions. The rates have been ascertained and certified by the Illinois Department of Labor for the locality in which the work is to be performed and for each craft or type of work or mechanic needed to execute the work of the Contract. As required by Prevailing Wage Act (820 ILCS 130/0.01, et seq.) and Check Sheet #5 of the Contract, not less than the rates of wages ascertained by the Illinois Department of Labor and as revised during the performance of a Contract shall be paid to all laborers, workers and mechanics performing work under the Contract. Post the scale of wages in a prominent and easily accessible place at the site of work.

If the Illinois Department of Labor revises the prevailing rates of wages to be paid as listed in the specification of rates, the contractor shall post the revised rates of wages and shall pay not less than the revised rates of wages. Current wage rate information shall be obtained by visiting the Illinois Department of Labor web site at http://www.state.il.us/agency/idol/ or by calling 312-793-2814. It is the responsibility of the contractor to review the rates applicable to the work of the contract at regular intervals in order to insure the timely payment of current rates. Provision of this information to the contractor by means of the Illinois Department of Labor web site satisfies the notification of revisions by the Department to the contractor pursuant to the Act, and the contractor agrees that no additional notice is required. The contractor shall notify each of its subcontractors of the revised rates of wages.

Calhoun County Prevailing Wage for November 2005

| Trade Name | TYP | | Base | FRMAN | | | | | Pensn | Vac | Trng |
|--|------------|---|------------------|------------------|------------|------------|-----|-------|----------------|-------|-------|
| ASBESTOS ABT-GEN | ALL | | 22.750 | 23.250 | 1.5 | 1.5 | 2.0 | 4.850 | 6.750 | 0.000 | 0.600 |
| ASBESTOS ABT-MEC | BLD | | 25.290 | 26.290 | 1.5 | 1.5 | 2.0 | 4.450 | 2.500 | 0.000 | 0.250 |
| BOILERMAKER | BLD | | 27.000 | 29.500 | 1.5 | 1.5 | | | 10.21 | | 0.210 |
| BRICK MASON | BLD | | | | 1.5 | 1.5 | 2.0 | | 7.700 | | 0.420 |
| CARPENTER | ALL | | | | 1.5 | 1.5 | | 4.800 | | 0.000 | |
| CEMENT MASON | ALL | | | | 1.5 | 1.5 | 2.0 | | 7.750 | | 0.100 |
| CERAMIC TILE FNSHER | BLD | | 22.040 | | 1.5 | 1.5 | | | 4.100 | | |
| ELECTRIC PWR EQMT OP | ALL | | | 33.960 | | 2.0 | | | 6.070 | | |
| ELECTRIC PWR GRNDMAN | ALL ALL | | | | 1.5 | 2.0 | | | 4.140 7.040 | | 0.160 |
| ELECTRIC PWR LINEMAN ELECTRIC PWR TRK DRV | ALL | | | 33.960 | 1.5 1.5 | 2.0 | | | 4.520 | | 0.100 |
| ELECTRICIAN | ALL | | | 31.040 | 1.5 | 1.5 | | 5.150 | | 0.000 | 0.200 |
| ELECTRONIC SYS TECH | BLD | | | 25.240 | 1.5 | 1.5 | 2.0 | | 4.030 | | 0.250 |
| FLOOR LAYER | BLD | | | 26.780 | | 1.5 | | | 3.500 | | |
| GLAZIER | BLD | | 28.730 | | 2.0 | 2.0 | | | 5.920 | | 0.160 |
| HT/FROST INSULATOR | BLD | | 29.640 | | 1.5 | 1.5 | 2.0 | | 7.860 | | 0.450 |
| IRON WORKER | ALL | | 25.390 | 26.890 | 1.5 | 1.5 | 2.0 | 6.210 | 7.900 | 0.000 | 0.420 |
| LABORER | ALL | | 22.250 | 22.750 | 1.5 | 1.5 | 2.0 | 4.850 | 6.750 | 0.000 | 0.600 |
| MACHINIST | BLD | | 35.630 | 37.630 | 2.0 | 2.0 | 2.0 | 3.880 | 4.750 | 2.460 | 0.000 |
| MARBLE FINISHERS | BLD | | 22.040 | | 1.5 | 1.5 | | | 4.100 | | 0.250 |
| MILLWRIGHT | ALL | | | | 1.5 | 1.5 | | | 3.500 | | 0.350 |
| OPERATING ENGINEER | | | | 26.480 | | 1.5 | | | 10.60 | | |
| OPERATING ENGINEER | | | 24.220 | | 1.5 | 1.5 | | | 10.60 | | |
| OPERATING ENGINEER | ALL | | 19.740 | | 1.5 | 1.5 | | | 10.60 | | 1.000 |
| OPERATING ENGINEER OPERATING ENGINEER | ALL ALL | | 19.800 19.470 | | 1.5 1.5 | 1.5 1.5 | | | 10.60 | | 1.000 |
| OPERATING ENGINEER OPERATING ENGINEER | ALL | | 25.900 | | 1.5 | | | | 10.60 | | |
| OPERATING ENGINEER | | 7 | 26.200 | | 1.5 | 1.5 | | | 10.60 | | 1.000 |
| OPERATING ENGINEER | ALL | • | | | 1.5 | 1.5 | | | 10.60 | | 1.000 |
| PAINTER | BLD | - | | 25.600 | | 1.5 | | | 5.150 | | |
| PAINTER | HWY | | 25.000 | 26.000 | 1.5 | 1.5 | 2.0 | | 5.150 | | 0.350 |
| PAINTER OVER 30FT | BLD | | 25.600 | 26.600 | 1.5 | 1.5 | 2.0 | 4.400 | 5.150 | 0.000 | 0.350 |
| PAINTER PWR EQMT | BLD | | 25.600 | 26.600 | 1.5 | 1.5 | 2.0 | 4.400 | 5.150 | 0.000 | 0.350 |
| PAINTER PWR EQMT | HWY | | | | 1.5 | 1.5 | 2.0 | | 5.150 | | 0.350 |
| PILEDRIVER | ALL | | | 31.230 | | | 2.0 | | 3.500 | | 0.350 |
| PIPEFITTER | BLD | | | 30.250 | | | | | 4.950 | | |
| PLASTERER | BLD | | | | 1.5 | | | | 7.000 | | |
| PLUMBER | BLD | | | 30.250 | | | | | 4.950 5.300 | | |
| ROOFER SHEETMETAL WORKER | BLD BLD | | | 27.250 25.340 | | | | | 6.770 | | |
| SPRINKLER FITTER | BLD | | | 33.080 | | | | | 5.850 | | |
| TERRAZZO FINISHER | BLD | | 30.050 | 0.000 | | | | | 0.000 | | |
| TERRAZZO MASON | BLD | | | 29.850 | | | | | 3.750 | | |
| TRUCK DRIVER | | 1 | 24.905 | | | | | | 3.200 | | |
| TRUCK DRIVER | | | 25.305 | | | | | | 3.200 | | |
| TRUCK DRIVER | ALL | 3 | 25.505 | 0.000 | | 1.5 | 2.0 | 7.000 | 3.200 | 0.000 | 0.000 |
| TRUCK DRIVER | | | 25.755 | 0.000 | | | | | 3.200 | | |
| TRUCK DRIVER | | | 26.505 | 0.000 | | | | | 3.200 | | |
| TRUCK DRIVER | | | 19.924 | 0.000 | | | | | 3.200 | | |
| TRUCK DRIVER | | | 20.244 | 0.000 | | | | | 3.200 | | |
| TRUCK DRIVER | | | 20.404 | 0.000 | | | | | 3.200 | | |
| TRUCK DRIVER | | | 20.604 | 0.000 | | | | | 3.200 | | |
| TRUCK DRIVER | O&C | Э | 21.204 | 0.000 | 1.5 | 1.5 | ∠.0 | 7.000 | 3.200 | 0.000 | 0.000 |

Legend:

M-F>8 (Overtime is required for any hour greater than 8 worked each day, Monday through Friday.

OSA (Overtime is required for every hour worked on Saturday)

OSH (Overtime is required for every hour worked on Sunday and Holidays)

H/W (Health & Welfare Insurance)

Pensn (Pension)

Vac (Vacation)

Trng (Training)

Explanations

CALHOUN COUNTY

The following list is considered as those days for which holiday rates of wages for work performed apply: New Years Day, Memorial/Decoration Day, Fourth of July, Labor Day, Veterans Day, Thanksgiving Day, Christmas Day. Generally, any of these holidays which fall on a Sunday is celebrated on the following Monday. This then makes work performed on that Monday payable at the appropriate overtime rate for holiday pay. Common practice in a given local may alter certain days of celebration such as the day after Thanksgiving for Veterans Day. If in doubt, please check with IDOL.

Oil and chip resealing (O&C) means the application of road oils and liquid asphalt to coat an existing road surface, followed by application of aggregate chips or gravel to coated surface, and subsequent rolling of material to seal the surface.

EXPLANATION OF CLASSES

ASBESTOS - GENERAL - removal of asbestos material/mold and hazardous materials from any place in a building, including mechanical systems where those mechanical systems are to be removed. This includes the removal of asbestos materials/mold and hazardous materials from ductwork or pipes in a building when the building is to be demolished at the time or at some close future date.

ASBESTOS - MECHANICAL - removal of asbestos material from mechanical systems, such as pipes, ducts, and boilers, where the mechanical systems are to remain.

CERAMIC TILE FINISHER AND MARBLE FINISHER

The handling, at the building site, of all sand, cement, tile, marble or stone and all other materials that may be used and installed by [a] tile layer or marble mason. In addition, the grouting, cleaning, sealing, and mixing on the job site, and all other work as required in assisting the setter. The term "Ceramic" is used for naming the classification only and is in no way a limitation of the product handled. Ceramic takes into consideration most hard tiles.

ELECTRONIC SYSTEMS TECHNICIAN

Installation, service and maintenance of low-voltage systems which utilizes the transmission and/or transference of voice, sound, vision, or digital for commercial, education, security and entertainment

purposes for the following: TV monitoring and surveillance, background/foreground music, intercom and telephone interconnect, field programming, inventory control systems, microwave transmission, multi-media, multiplex, radio page, school, intercom and sound burglar alarms and low voltage master clock systems.

Excluded from this classification are energy management systems, life safety systems, supervisory controls and data acquisition systems not intrinsic with the above listed systems, fire alarm systems, nurse call systems and raceways exceeding fifteen feet in length.

TRUCK DRIVER - BUILDING, HEAVY AND HIGHWAY CONSTRUCTION Class 1. Drivers on 2 axle trucks hauling less than 9 ton. Air compressor and welding machines and brooms, including those pulled by separate units, truck driver helpers, warehouse employees, mechanic helpers, greasers and tiremen, pickup trucks when hauling materials, tools, or workers to and from and on-the-job site, and fork lifts up to 6,000 lb. capacity.

- Class 2. Two or three axle trucks hauling more than 9 ton but hauling less than 16 ton. A-frame winch trucks, hydrolift trucks, vactor trucks or similar equipment when used for transportation purposes. Fork lifts over 6,000 lb. capacity, winch trucks, four axle combination units, and ticket writers.
- Class 3. Two, three or four axle trucks hauling 16 ton or more. Drivers on water pulls, articulated dump trucks, mechanics and working forepersons, and dispatchers. Five axle or more combination units.
- Class 4. Low Boy and Oil Distributors.
- Class 5. Drivers who require special protective clothing while employed on hazardous waste work.

TRUCK DRIVER - OIL AND CHIP RESEALING ONLY.

This shall encompass laborers, workers and mechanics who drive contractor or subcontractor owned, leased, or hired pickup, dump, service, or oil distributor trucks. The work includes transporting materials and equipment (including but not limited to, oils, aggregate supplies, parts, machinery and tools) to or from the job site; distributing oil or liquid asphalt and aggregate; stock piling material when in connectin with the actual oil and chip contract. The Truck Driver (Oil & Chip Resealing) wage classification does not include supplier delivered materials.

OPERATING ENGINEERS

GROUP I. Cranes, Dragline, Shovels, Skimmer Scoops, Clamshells or Derrick Boats, Pile Drivers, Crane-Type Backhoes, Asphalt Plant Operators, Concrete Plant Operators, Dredges, Asphalt Spreading Machines, All Locomotives, Cable Ways, or Tower Machines, Hoists, Hydraulic Backhoes, Ditching Machines or Backfiller, Cherrypickers, Overhead Cranes, Roller, Steam or Gas, Concrete Pavers, Excavators, Concrete Breakers, Concrete Pumps, Bulk Cement Plants, Cement Pumps, Derrick-Type Drills, Boat Operators, Motor Graders or Pushcats, Scoops or Tournapulls, Bulldozers, Endloaders or Fork Lifts, Power Blade or Elevating Graders, Winch Cats, Boom or Winch Trucks or Boom Tractors, Pipe Wrapping or Painting Machines, Asphalt Plant Engineer, Journeyman Lubricating Engineer, Drills (other than Derrick Type), Mud Jacks, or Well Drilling Machines, Boring Machines or Track Jacks, Mixers, Conveyors (Two), Air Compressors (Two), Water Pumps regardless of

size (Two), Welding Machines (Two), Siphons or Jets (Two), Winch Heads or Apparatuses (Two), Light Plants (Two), Waterblasters (two), All Tractors regardless of size (straight tractor only), Fireman on Stationary Boilers, Automatic Elevators, Form Grading Machines, Finishing Machines, Power Sub-Grader or Ribbon Machines, Longitudinal Floats, Distributor Operators on Trucks, Winch Heads or Apparatuses (One), Mobil Track air and heaters (two to five), Heavy Equipment Greaser, Relief Operator, Assistant Master Mechanic and Heavy Duty Mechanic, all Operators (except those listed below).

GROUP II. Assistant Operators.

GROUP III. Air Compressors (One), Water Pumps, regardless of Size (One), Waterblasters (one), Welding Machine (One), Mixers (One Bag), Conveyor (One), Siphon or Jet (One), Light Plant (One), Heater (One), Immobile Track Air (One), and Self Propelled Walk-Behind Rollers.

GROUP IV. Asphalt Spreader Oilers, Fireman on Whirlies and Heavy Equipment Oilers, Truck Cranes, Dredges, Monigans, Large Cranes - (Over 65-ton rated capacity) Concrete Plant Oiler, Blacktop Plant Oiler, and Creter Crane Oiler (when required).

GROUP V. Oiler.

GROUP VI. Master Mechanics, Operators on equipment with Booms, including jibs, 100 feet and over, and less than 150 feet long. GROUP VII. Operators on equipment with Booms, including jibs, 150 feet and over, and less than 200 feet long. GROUP VIII. Operators on Equipment with Booms, including jibs, 200 feet and over; Tower Cranes; Whirlie Cranes; and Operator Foreman.

TERRAZZO FINISHER

The handling of all materials used for Mosaic and Terrazzo work including preparing, mixing by hand, by mixing machine or transporting of pre-mixed materials and distributing with shovel, rake, hoe, or pail, all kinds of concrete foundations necessary for Mosaic and Terrazzo work, all cement terrazzo, magnesite terrazzo, Do-O-Tex terrazzo, epoxy matrix ter-razzo, exposed aggregate, rustic or rough washed for exterior or interior of buildings placed either by machine or by hand, and any other kind of mixture of plastics composed of chips or granules when mixed with cement, rubber, neoprene, vinyl, magnesium chloride or any other resinous or chemical substances used for seamless flooring systems, and all other building materials, all similar materials and all precast terrazzo work on jobs, all scratch coat used for Mosaic and Terrazzo work and sub-bed, tar paper and wire mesh (2x2 etc.) or lath. The rubbing, grinding, cleaning and finishing of same either by hand or by machine or by terrazzo resurfacing equipment on new or existing floors. When necessary finishers shall be allowed to assist the mechanics to spread sand bed, lay tarpaper and wire mesh (2x2 etc.) or lath. The finishing of cement floors where additional aggregate of stone is added by spreading or sprinkling on top of the finished base, and troweled or rolled into the finish and then the surface is ground by grinding machines.

Other Classifications of Work:

For definitions of classifications not otherwise set out, the Department generally has on file such definitions which are available. If a task to be performed is not subject to one of the classifications of pay set out, the Department will upon being contacted state which

neighboring county has such a classification and provide such rate, such rate being deemed to exist by reference in this document. If no neighboring county rate applies to the task, the Department shall undertake a special determination, such special determination being then deemed to have existed under this determination. If a project requires these, or any classification not listed, please contact IDOL at 618/993-7271 for wage rates or clarifications.

LANDSCAPING

Landscaping work falls under the existing classifications for laborer, operating engineer and truck driver. The work performed by landscape plantsman and landscape laborer is covered by the existing classification of laborer. The work performed by landscape operators (regardless of equipment used or its size) is covered by the classifications of operating engineer. The work performed by landscape truck drivers (regardless of size of truck driven) is covered by the classifications of truck driver.