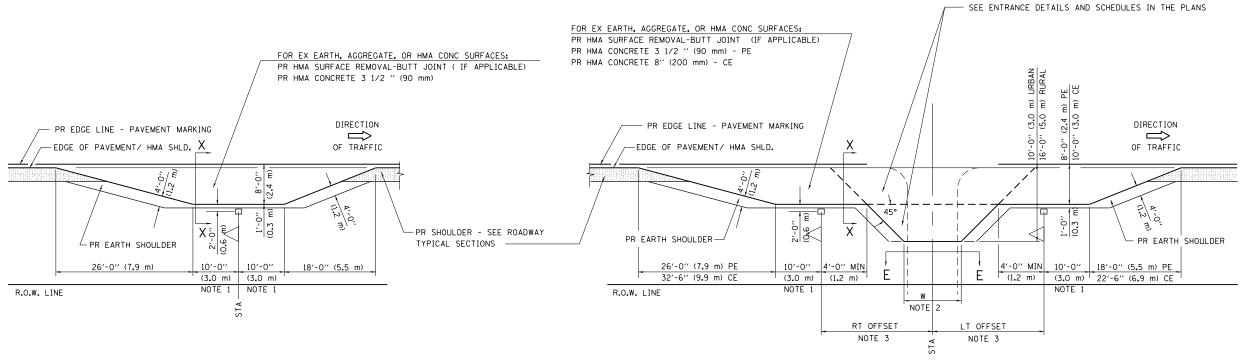
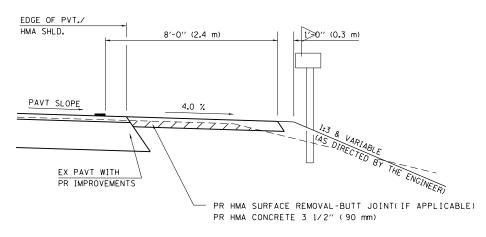
DETAILS OF MAILBOX TURNOUTS



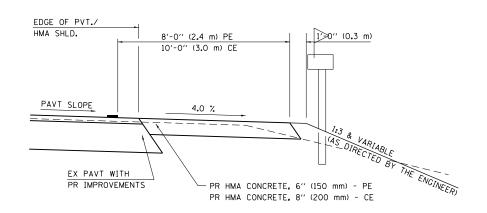
PLAN - MAILBOX TURNOUTS





SECTION X-X THRU MAILBOX TURNOUT ALSO APPLIES TO MAILBOX TURNOUTS COMBINED WITH EX EARTH, AGGREGATE, OR HMA PE & FE

(DETAIL APPLIES WHEN M.B. TURNOUT DOES NOT EXIST. IF EXISTING, TREAT SAME AS ENTRANCE.)



SCALE:

SECTION X-X THRU MAILBOX TURNOUT COMBINED WITH EX HMA CONC & PC CONC PE & CE

(DETAIL APPLIES WHEN M.B. TURNOUT DOES NOT EXIST. IF EXISTING, TREAT SAME AS ENTRANCE.)

NOTE 1 IF MORE THAN ONE MAILBOX IS PRESENT. DIMENSION FROM CENTER OF END MAILBOX.

NOTE 2 FOR ENTRANCE LAYOUT DIMENSIONS AND SECTIONS A-A & E-E REFER TO THE SCHEDULES IN THE PLANS.

NOTE 3 BOTH LT OR RT OFFSETS FOR MAILBOX SHOWN USE OFFSET DIMENSION PER SCHEDULE AND REFER TO LAYOUT SHOWN ON THE PLAN.

> ALL DIMENSIONS ARE IN INCHES (MILLIMETERS) UNLESS OTHERWISE SHOWN.

| FILE NAME = | USER NAME = sparksgw | DESIGNED | - | | REVISED | - | 2/19/03 | JCN |
|---|------------------------------------|----------|------|-------------------|---------|---------|---------|-----|
| c:\pw_work\pwidot\sparksgw\d0401583\D67 | DRAWN | - | CADD | REVISED | - | 4/01/04 | JCN | |
| | PLOT SCALE = 40.0000 '/ in. | CHECKED | - | JCN | REVISED | - | | |
| Default | PLOT DATE = Aug-22-2014 09:54:58AM | DATE | - | FEBRUARY 23, 1999 | REVISED | - | | |

STATE OF ILLINOIS **DEPARTMENT OF TRANSPORTATION**

| PIOTO DETAILO TOTA MOTIVA CITATA ENTRE DOM | | | | | | | F.A.U. RTE. | SECTION | | | |
|--|-------|---|----|---|--------|------|----------------|---------------|---------------|--|--|
| | | | | | | | 8136 | (4) RS-1,I,CR | | | |
| | SHEET | 2 | OF | 4 | SHEETS | STA. | TO STA. | | ILL INOIS FEE | | |

| ILLINOIS FED AID PROJECT | | | | | | | | | |
|--------------------------|---------------|----------|-----------------|--------------|--|--|--|--|--|
| | | CONTRACT | NO. 7 | '2B43 | | | | | |
| 8136 | (4) RS-1,I,CR | MACOUPIN | 92 | 25 | | | | | |
| F.A.U. RTE. | SECTION | COUNTY | TOTAL SHEETS | SHEET NO. | | | | | |