

SIDE VIEW

END VIEW

ELEVATION

6"

6" (150) PIPE DRAIN

OUTSIDE DIA. PLUS 6" (150)

(ALONG SLOPE)

DETAIL OF RE-BARS

HEADWALL FOR BACKSLOPE OUTLET

DETAIL "A'

WELDED WIRE FABRIC

PROPOSED PIPE

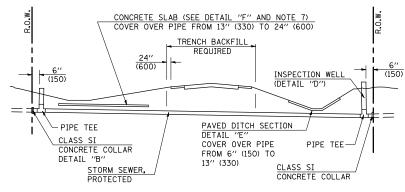
DRAIN

CONCRETE COLLAR

DETAIL "B"

EXISTING FIELD TILE OR
PROPOSED STORM SEWER, SPECIAL
OR STORM SEWER, PROTECTED

CLASS SI COLLAR DETAIL "C"



## METHOD 'B' (2 LANE)

STORM SEWER LESS THAN 2' (600 mm) BELOW DITCH FLOW LINE AND STORM SEWERS CROSSING UNDER PAVEMENT AND PAVED DITCH

12" (300)

12" (300)

(TOE WALL)

#4 (10) RE-BARS @ ± 3" (75) CTS. BEND TO FIT

\*\*\*\*\*

900000

SIDE VIEW

(150)

SIDE

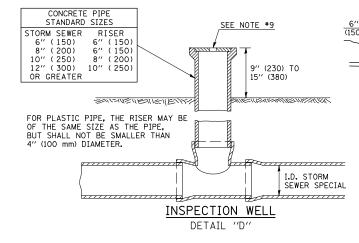
END VIEW

(ALONG SLOPE)

(ALONG SLOPE)

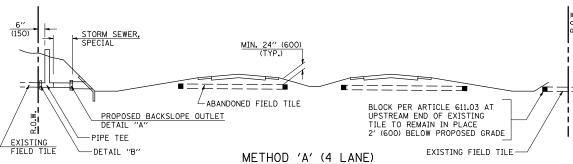
(ALONG SLOPE)

OUTSIDE DIAMETER

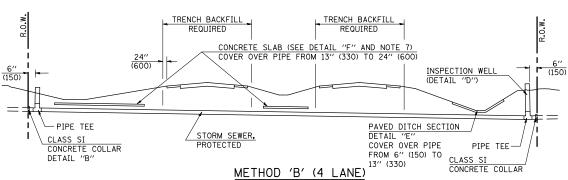


## GENERAL NOTES

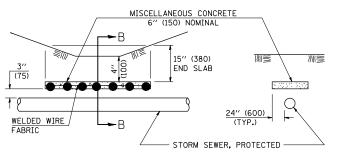
- 1. EXISTING FIELD TILE ENCOUNTERED BY EXPLORATION TRENCH SHALL BE INSPECTED BY THE ENGINEER FOR UNOBSTRUCTED FLOW WITHIN THE LIMITS OF THE RIGHT-OF-WAY.
- 2. ONLY FIELD TILE THAT DOES NOT HAVE SATISFACTORY FLOW AND OR HAS VISIBLE SIGNS OF DETERIORATION (SINK HOLES, ETC.) SHALL BE REPLACED WITHIN THE LIMITS OF THE RIGHT-OF-WAY IN ACCORDANCE
- 3. INSPECTION WELLS SHALL BE CONSTRUCTED APPROXIMATELY 6" (150 mm) INSIDE OF BOTH RIGHT-OF-WAY LINES AT ALL FIELD TILE LOCATIONS.
- 4. EXISTING FIELD TILE ABANDONED UNDER EXISTING PAVEMENTS OR PAVED SHOULDERS SHALL BE FILLED WITH FLOWABLE GROUT AS DIRECTED BY THE ENGINEER. THIS WORK WILL BE PAID FOR ACCORDING TO ARTICLE 109.04.
- 5. NON-CIRCULAR FIELD TILE SHALL BE REPLACED WITH STORM SEWER, SPECIAL OF AT LEAST THE SAME CROSS SECTIONAL AREA. ALL EXISTING FIELD TILE SHALL BE REPLACED WITH STORM SEWER OF THE TYPE REQUIRED FOR THE MINIMUM DEPTH OF COVER,
- 6. THE 6" (150 mm) CONCRETE SLAB OR DITCH LINING SHALL BE POURED THE LENGTH OF THE TRENCH AT ALL DITCH FLOW LINE LOCATIONS WITHIN THE RIGHT-OF-WAY WITH LESS THAN 2' (600 mm) OF EARTH COVER. MISCELLANEOUS CONCRETE SHALL BE USED ACCORDING TO SECTION 611.
- 7. ALL MISCELLANEOUS SLABS, APRONS AND DITCH LININGS SHALL BE REINFORCED WITH WELDED WIRE FABRIC AS SHOWN FOR PAVED DITCH
- 8. HEADWALL FOR BACKSLOPE OUTLET MAY BE USED FOR PIPE DRAIN DIAMETERS UP TO 10" (250 mm). SPECIAL DESIGNS WILL BE REQUIRED
- 9. THE INSPECTION WELL LID FOR P.C.C. PIPE SHALL BE CONSTRUCTED OF 3/8" (10 mm) CAST IRON AND PROVIDED WITH A 1" (25 mm) DIAMETER HOLE IN CENTER. THE LID FOR THE OTHER PIPE MATERIALS SHALL BE A GRATE ASSEMBLY PREFABRICATED FOR AND COMPATIBLE WITH THE PIPE SYSTEM.

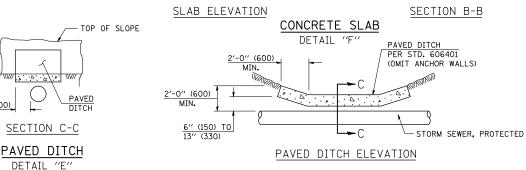


STORM SEWER FLOW LINE ABOVE PROPOSED DITCH FLOW LINE



STORM SEWER LESS THAN 2' (600 mm) BELOW DITCH FLOW LINE AND STORM SEWERS CROSSING UNDER PAVEMENTS AND PAVED DITCHES





Note: All dimensions are in INCHES (millimeters) unless otherwise shown.

## DISTRICT 5 DETAIL NO. 61101011A

DESIGNED REVISED 11/06 FILE NAME = USER NAME = cearlock.jd :\pw\_work\pwidot\cearlock.jd\d0132042\D570594-sht-details.dq DRAWN REVISED LOT SCALE = 40.0000 '/ IN. CHECKED REVISED PLOT DATE = 10/19/2009 DATE REVISED

STATE OF ILLINOIS **DEPARTMENT OF TRANSPORTATION** 

SCALE:

						F.A.P. RTE.	SECTION		COUNTY	TOTAL SHEETS	SHEET NO.
FIELD TILE SYSTEMS (TREATMENT OF EXISTING)					697	46BR		Vermilion	31	19	
								CONTRACT	NO. 7	0594	
	SHEET NO	O. OF	SHEETS	STA.	TO STA.	FED. RO	AD DIST, NO.	ILLINOIS FED. AI	D PROJECT		