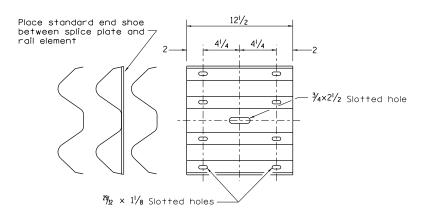
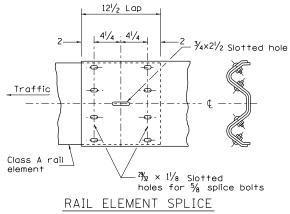
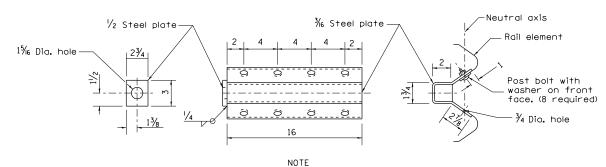
REMOVE AND REERECT STEEL PLATE BEAM GUARDRAIL



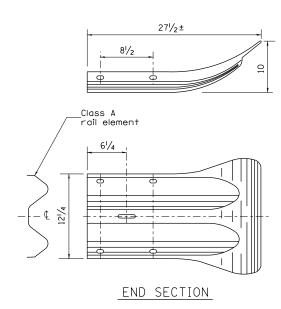
SPLICE PLATE

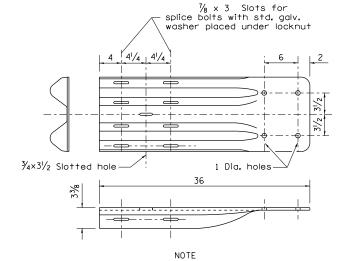




Anchor plate T shall be used to attach cable assembly to guardrail when required on traffic barrier terminals.

ANCHOR PLATE T DETAILS



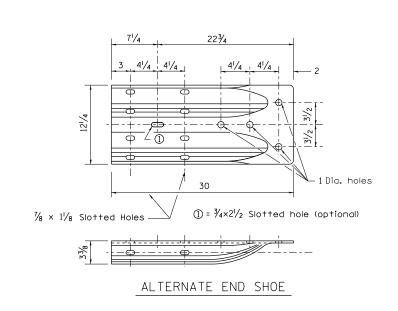


When end shoe is attached to a bridge parapet which has an expansion joint, the bolts shall be provided with a locknut or double nut and shall be tightened only to a point that will allow guardrail movement.

The standard end shoe shall be attached to the concrete with pre-drilled or self-drilling anchor bolts. The anchor cone shall be set flush with the surface of the concrete.

Externally threaded studs protruding from the surface of the concrete will not be permitted. $% \left(1\right) =\left(1\right) \left(1\right) +\left(1\right) \left(1\right) \left(1\right) +\left(1\right) \left(1\right)$

END SHOE



c:\pw.work\pwidot\rundbladerrr\d0232736\ D201310-sht-cover.dgn	ı	FILE NAME =	USER NAME = rundbladerr	DESIGNED -	REVISED - 10-18-11
	I	c:\pw_work\pwidot\rundbladerrr\d0232736\	D201310-sht-cover.dgn	DRAWN -	REVISED -
DIOT DATE - TI O : 10 07 15 15 2012 DATE	I		PLOT SCALE = 40.0000 '/ in.	CHECKED -	REVISED -
PLUI DATE = Thu Oct 10 07:45:45 2013 DATE - REVISED -	l		PLOT DATE = Thu Oct 10 07:45:45 2013	DATE -	REVISED -

STATE OF ILLINOIS
DEPARTMENT OF TRANSPORTATION

						F.A.P RTE. SECTION		COUNTY	TOTAL SHEETS	SHEET NO.	
REGION 2 / DISTRICT 2 STANDARD				650	104	T-3	JoDAVIESS	97	71		
									CONTRACT	NO.	64F74
CALE:	SHEET NO.	OF	SHEETS	STA.	TO STA.	FED. RC	AD DIST. NO.	ILLINOIS FED. AI	D PROJECT		