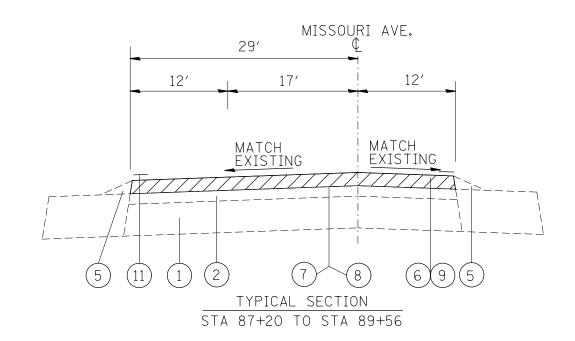
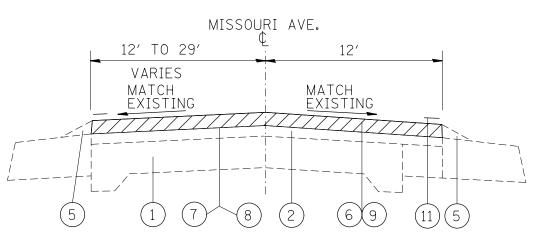
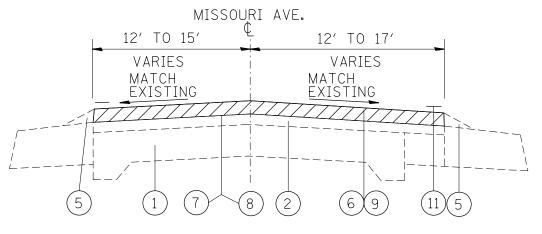


TYPICAL SECTION STA 85+62 TO STA 87+20





TYPICAL SECTION STA 89+56 TO STA 92+08



TYPICAL SECTION
STA 92+08 TO STA 96+55

LEGEND

- 1) EXISTING CONCRETE PAVEMENT, 10"
- 2 EXISTING RESURFACING, 3"
- 3 EXISTING AGGREGATE SHOULDER (WEDGE), TYPE B
- (4) EXISTING PCC GUTTER
- (5) EXISTING HMA SHOULDER
- (6) PROPOSED HOT-MIX ASPHALT SURFACE REMOVAL, 1 1/2"
- (7) PROPOSED BITUMINOUS MATERIALS (PRIME COAT)
- (8) PROPOSED AGGREGATE (PRIME COAT)
- (9) PROPOSED POLYMERIZED HOT-MIX ASPHALT SURFACE COURSE, MIX "D", N90, 1 1/2"

TO STA.

- (10) PROPOSED AGGREGATE SHOULDER (WEDGE), TYPE B
- (11) PROPOSED PAVEMENT MARKING
- (12) PROPOSED A2 SURFACE TREATMENT

		TYPI	ICAL SECT	TIONS
SCALE:	SHEET	0F	SHEETS	STA.
	SCALE:	SCALE: SHEET		SCALE: SHEET OF SHEETS

	TILITHOTE EED A	ID DROJECT		
		CONTRACT	NO. 7	6F67
9094	(1-X)RS-4	MADISON	16	7
F.A.U. RTE.	SECTION	COUNTY	TOTAL SHEETS	SHEET NO.