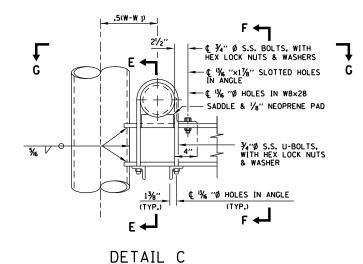
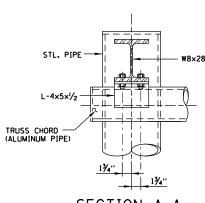
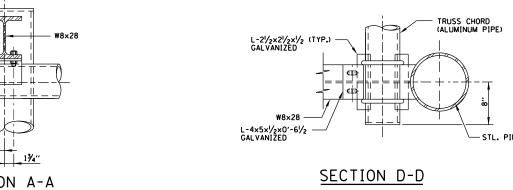


SECTION G-G



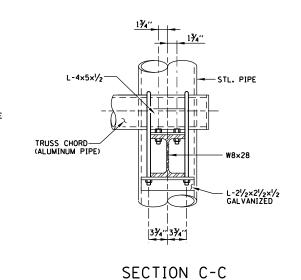


SECTION A-A



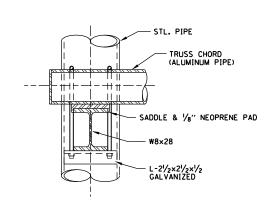
¢ ¾4"Ø S.S. BOLTS, WITH HEX LOCK NUTS & WASHERS C 13/6 "x178" SLOTTED HOLES € 13/6 "Ø HOLES IN W8×28 ¾"Ø S.S. U-BOLTS. -WITH HEX LOCK NUTS & WASHERS € 13%6 "Ø HOLES IN ANGLE (TYP.) L→ c

DETAIL



SECTION F-F

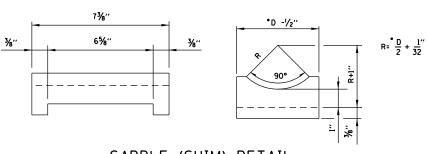
3¾"3¾"



- STL. PIPE

TRUSS CHORD
(ALUMINUM PIPE)

SECTION E-E



SADDLE (SHIM) DETAIL (ALUMINUM)

NOTES:

- 1. FOR LOCATION OF DETAILS A, B, & C, SEE SHEET 1 (OF 2) IN THIS SERIES.
- 2. •D=OUTSIDE DIAMETER OF CHORD

CONTRACT 60I31 SHEET 941 OF 963

SHEET 2 OF 2



OVERHEAD SIGN STRUCTURE SPAN TYPE, ALUMINUM, DETAILS

STANDARD F1-01

