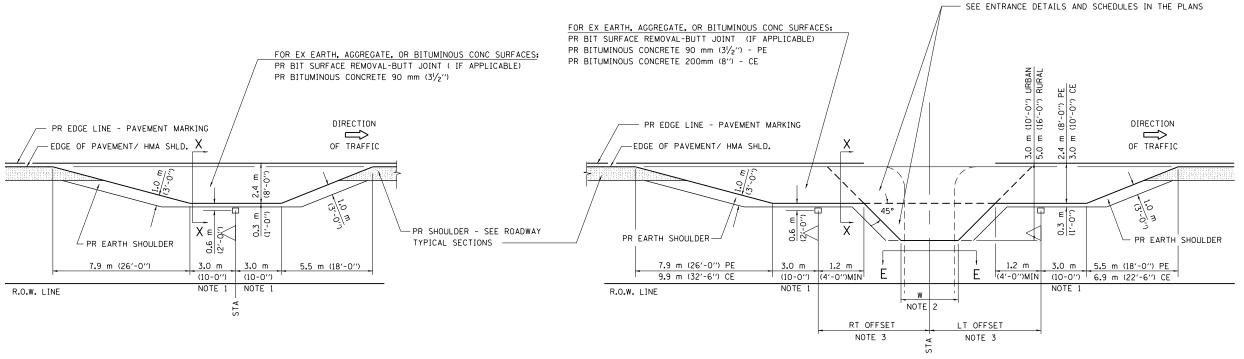
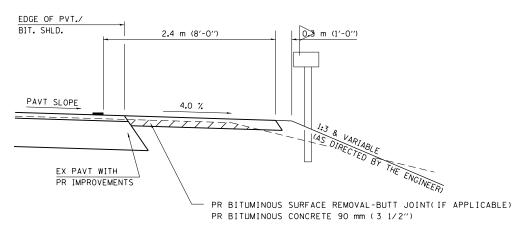
## **DETAILS OF MAILBOX TURNOUTS**



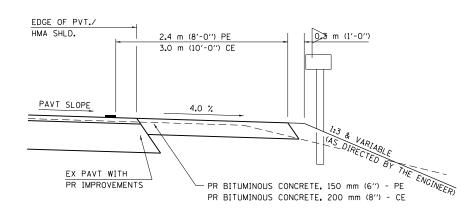
**PLAN - MAILBOX TURNOUTS** 

PLAN - COMBINED MAILBOX TURNOUT WITH TRAILING OR LEADING ENTRANCE



## SECTION X-X THRU MAILBOX TURNOUT ALSO APPLIES TO MAILBOX TURNOUTS COMBINED WITH EX EARTH, AGGREGATE, OR BITUMINOUS PE & FE

( DETAIL APPLIES WHEN M.B. TURNOUT DOES NOT EXIST. IF EXISTING, TREAT SAME AS ENTRANCE.)



NOTE 1 IF MORE THAN ONE MAILBOX IS PRESENT, DIMENSION FROM CENTER OF END MAILBOX.

NOTE 2 FOR ENTRANCE LAYOUT DIMENSIONS AND SECTIONS A-A & E-E REFER TO THE SCHEDULES IN THE PLANS.

NOTE 3 BOTH LT OR RT OFFSETS FOR MAILBOX SHOWN
USE OFFSET DIMENSION PER SCHEDULE AND
REFER TO LAYOUT SHOWN ON THE PLAN.

## SECTION X-X THRU MAILBOX TURNOUT COMBINED WITH EX BITUMINOUS CONC & PC CONC PE & CE

( DETAIL APPLIES WHEN M.B. TURNOUT DOES NOT EXIST. IF EXISTING, TREAT SAME AS ENTRANCE.)

SCALE:

ALL DIMENSIONS ARE IN MILLIMETERS ( INCHES ) UNLESS OTHERWISE SHOWN.

FILE NAME =	USER NAME = sparksgw	DESIGNED	-		REVISED	-	2/19/03	JCN	Ţ	
c:\pw_work\pwidot\sparksgw\d0290859\D67	2F23-sht-details.dgn	DRAWN	-	CADD	REVISED	-	4/01/04	JCN	- - -	
ENT DDD DGN	PLOT SCALE = 40.0000 '/ in.	CHECKED	-	JCN	REVISED	-				
Default PPP.DGN	PLOT DATE = Oct-19-2012 03:56:34PM	DATE	-	FEBRUARY 23, 1999	REVISED	-				

## STATE OF ILLINOIS DEPARTMENT OF TRANSPORTATION

				NT., MAILBOX TER (3P–PROJ.)	F.A.P. RTE.
SHEET	OF	SHEETS	STA.	TO STA.	

F.A.P. RTE.	SECTION	COUNTY	TOTAL SHEETS	SHEET NO.				
••	1(RS),2(RS),S(RS-6)	SANGAMON	116	106				
		CONTRACT	NO. 7	2F23				
TILLINOIS FED. AID PROJECT								