ITEM NO. 06A IDOT LETTING: JANUARY 18, 2019

CONSTRUCTION PLANS

REHABILITATE AIRPORT ENTRANCE ROAD (BASE BID) WITH CONSTRUCT SIDEWALK (ADDITIVE ALTERNATES)

WAUKEGAN PORT DISTRICT WAUKEGAN NATIONAL AIRPORT (UGN) WAUKEGAN, LAKE COUNTY, ILLINOIS

IDA PROJECT NO. UGN-4631

NOTICE TO CONTRACTORS AND BIDDERS

Issue/Description

No

THESE CONSTRUCTION PLANS RELY UPON THE SPECIAL PROVISIONS AND THE SPECIFICATIONS TO PROVIDE FOR A COMPLETE DESCRIPTION OF THE WORK AND CONSTRUCTION REQUIREMENTS. THE PLANS SHALL ONLY BE USED IN COMBINATION WITH ALL CONTRACT DOCUMENTS.

Sheets Changed

Date

By

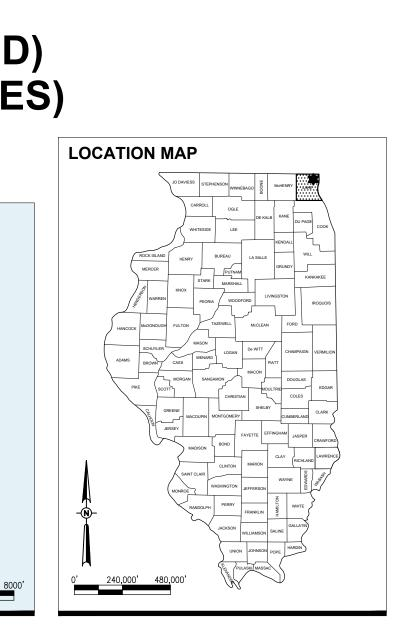
EXP DATE	 NDSAY HENET USMAN OS9464 SO DF ILLING	Date of Plans
	EXP DATE 11/30/19	NOVEMBER 16, 2018

HANSON PROFESSIONAL SERVICES INC. 750 Warrenville Road, Suite 200 Lisle, Illinois 60532 Telephone: 630.990.3800 Fax: 630.990.3801

Ronald M. Hudson, AIC Project Manager

NOVEMBER 16, 2018 Date

WA073 TOTAL SHEETS = 42



WAUKEGAN NATIONAL AIRPORT WAUKEGAN PORT DISTRICT 2601 Plane Rest Drive Waukegan, Illinois 60087 Telephone: 847.244.0055 Fax: 847.244.3813

NOVEMBER 16, 2018

Skip Goss Airport Manager

INDEX OF SHEETS

SHEET NO.	TITLE
01	COVER SHEET
02	SHEET INDEX AND SUMMARY OF QUANTITIES
03	SITE PLAN AND GENERAL NOTES
04	CONSTRUCTION SAFETY NOTES & DETAILS
05	CONSTRUCTION SAFETY AND PHASING PLAN - PHASE 1
06	CONSTRUCTION SAFETY AND PHASING PLAN - PHASE 2 & 3
07	TRAFFIC CONTROL STANDARDS
08	TRAFFIC CONTROL STANDARDS
09	TRAFFIC CONTROL STANDARDS
10	TRAFFIC CONTROL STANDARDS
11	TRAFFIC CONTROL STANDARDS
12	ALIGNMENT DATA TABLE & PAVEMENT LAYOUT
13	TYPICAL SECTION AND PAVEMENT DETAILS
14	STORM WATER POLLUTION PREVENTION PLAN
15	STORM WATER POLLUTION PREVENTION PLAN
16	SWPPP DETAILS
17	REMOVAL PLAN
18	REMOVAL PLAN
19	CRACK REPAIR PLAN STA. 1+00 - 4+50
20	CRACK REPAIR PLAN STA. 4+50 - 9+00
21	CRACK REPAIR PLAN STA. 9+00 - 13+00
22	CRACK REPAIR PLAN STA. 13+00 - 17+00
23	PLAN AND PROFILE STA. 0+00 - 4+50
24	PLAN AND PROFILE STA. 4+50 - 9+00
25	PLAN AND PROFILE STA. 9+00 - 14+00
26	PLAN AND PROFILE STA. 14+00 - 19+00
27	CROSS SECTIONS 1+73 TO 4+00
28	CROSS SECTIONS 4+50 TO 7+00
29	CROSS SECTIONS 7+50 TO 10+00
30	CROSS SECTIONS 10+50 TO 13+00
31	CROSS SECTIONS 13+50 TO 16+00
32	CROSS SECTIONS 16+50 TO 17+03
33	DRAINAGE SCHEDULE & DETAILS
34	MARKING PLAN STA. 0+00 - 9+00
35	MARKING PLAN STA. 9+00 - 16+50
36	LANDSCAPING PLAN
37	LANDSCAPING PLAN
38	SIDEWALK AND CURB DETAILS
39	PERPENDICULAR CURB RAMP STANDARDS
40	SIGN PANEL MOUNTING STANDARDS
41	SIGN PANEL ERECTION STANDARDS
42	TELESCOPING STEEL SIGN SUPPORT STANDARDS

SUMMARY OF QUANTITIES

Item No.	Description	Unit	Base Bid	Additive Alternate No. 1	Additive Alternate No. 2	Total
			Quantity	Quantity	Quantity	Quantity
AR150510	ENGINEER'S FIELD OFFICE	LUMP SUM	1.00	0.00	0.00	1.00
AR150520	MOBILIZATION	LUMP SUM	1.00	0.00	0.00	1.00
AR150530	TRAFFIC MAINTENANCE	LUMP SUM	1.00	0.00	0.00	1.00
AR152410	UNCLASSIFIED EXCAVATION	CUBIC YARD	315.00	0.00	0.00	315.00
AR156510	SILT FENCE	LINEAR FOOT	635.00	0.00	0.00	635.00
AR156520	INLET PROTECTION	EACH	3.00	0.00	0.00	3.00
AR156531	EROSION CONTROL BLANKET	SQUARE YARD	2,399.00	0.00	0.00	2,399.00
AR156533	TEMPORARY SEED AND MULCH	ACRE	0.40	0.00	0.00	0.40
AR201661	CLEAN & SEAL BITUMINOUS CRACKS	LINEAR FOOT	664.00	0.00	0.00	664.00
AR201662	BITUMINOUS SAND MIX	SQUARE YARD	1,486.00	0.00	0.00	1,486.00
AR201663	SAND MIX CRACK REPAIR	LINEAR FOOT	212.00	0.00	0.00	212.00
AR201670	CRACK CONTROL FABRIC	SQUARE YARD	1,621.00	0.00	0.00	1,621.00
AR209607	CRUSHED AGG. BASE COURSE-7"	SQUARE YARD	589.00	0.00	0.00	589.00
AR209609	CRUSHED AGG. BASE COURSE-9"	SQUARE YARD	562.00	0.00	0.00	562.00
AR401613	BIT. SURF. CSE METHOD I, SUPERPAVE	TON	647.00	0.00	0.00	647.00
AR401650	BITUMINOUS PAVEMENT MILLING	SQUARE YARD	6,158.00	0.00	0.00	6,158.00
AR401660	SAW & SEAL BIT. JOINTS	LINEAR FOOT	366.00	0.00	0.00	366.00
AR401665	BITUMINOUS PAVEMENT SAWING	LINEAR FOOT	3,812.00	0.00	0.00	3,812.00
AR401910	REMOVE & REPLACE BIT. PAVEMENT	SQUARE YARD	13.00	0.00	0.00	13.00
AR602510	BITUMINOUS PRIME COAT	GALLON	177.00	0.00	0.00	177.00
AR603510	BITUMINOUS TACK COAT	GALLON	924.00	0.00	0.00	924.00
AR620535	PAVEMENT MARKING-THERMOPLASTIC	SQUARE FOOT	1,093.00	0.00	0.00	1,093.00
AR751411	INLET-TYPE A	EACH	1.00	0.00	0.00	1.00
AR800905	EDGE REPAIR	SQUARE YARD	90.00	0.00	0.00	90.00
AR800907	INFILTRATION TRENCH	LINEAR FOOT	100.00	0.00	0.00	100.00
AR901510	SEEDING	ACRE	0.60	0.00	0.00	0.60
AR905520	TOPSOILING (FROM OFF SITE)	CUBIC YARD	218.00	0.00	0.00	218.00
AS152410	UNCLASSIFIED EXCAVATION	CUBIC YARD	0.00	120.00	0.00	120.00
AS156531	EROSION CONTROL BLANKET	SQUARE YARD	0.00	3,925.00	0.00	3,925.00
AS156533	TEMPORARY SEED AND MULCH	ACRE	0.00	0.10	0.00	0.10
AS208604	4" AGGREGATE BASE COURSE	SQUARE YARD	0.00	396.00	0.00	396.00
AS501604	4" PCC SIDEWALK	SQUARE FOOT	0.00	3,557.00	0.00	3,557.00
AS620535	PAVEMENT MARKING-THERMOPLASTIC	SQUARE FOOT	0.00	310.00	0.00	310.00
AS754904	REMOVE COMB CURB & GUTTER	LINEAR FOOT	0.00	11.00	0.00	11.00
AS754924	REPLACE COMB CURB & GUTTER	LINEAR FOOT	0.00	11.00	0.00	11.00
AS901510	SEEDING	ACRE	0.00	0.10	0.00	0.10
AS905520	TOPSOILING (FROM OFF SITE)	CUBIC YARD	0.00	52.00	0.00	52.00
AS910200	ROADWAY SIGN	EACH	0.00	7.00	0.00	7.00
AS910915	REMOVE ROADWAY SIGN	EACH	0.00	1.00	0.00	1.00
AT152410	UNCLASSIFIED EXCAVATION	CUBIC YARD	0.00	0.00	80.00	80.00
AT156531	EROSION CONTROL BLANKET	SQUARE YARD	0.00	0.00	2,615.00	2,615.00
AT156533	TEMPORARY SEED AND MULCH	ACRE	0.00	0.00	0.10	0.10
AT208604	4" AGGREGATE BASE COURSE	SQUARE YARD	0.00	0.00	289.00	289.00
AT501604	4" PCC SIDEWALK	SQUARE FOOT	0.00	0.00	2,597.00	2,597.00
AT620535	PAVEMENT MARKING-THERMOPLASTIC	SQUARE FOOT	0.00	0.00	60.00	60.00
AT901510	SEEDING	ACRE	0.00	0.00	0.10	0.10
AT905520	TOPSOILING (FROM OFF SITE)	CUBIC YARD	0.00	0.00	40.00	40.00

PAYMENT WILL BE MADE UNDER THE ITEM NUMBERS, DESCRIPTIONS AND UNITS NOTED IN THE ABOVE TABLE IN ACCORDANCE WITH THE BASIS OF PAYMENT FOR EACH RESPECTIVE WORK ITEM NOTED IN THE SPECIAL PROVISIONS, COMPLETED AND ACCEPTED BY THE ENGINEER.

* THE WORK QUANTITIES FOR AR201661 CLEAN AND SEAL BITUMINOUS CRACKS AND AR201663 SAND MIX CRACK REPAIR ASSUME THAT 90 PERCENT OF THE TYPE A CRACKS AND 50 PERCENT OF THE TYPE B CRACKS ARE ELIMINATED DURING THE 2 INCH SURFACE REMOVAL UNDER ITEM AR401650. THE ACTUAL LOCATION AND QUANTITY OF CRACKS TO BE REPAIRED SHALL BE DETERMINED BY THE RESIDENT ENGINEER AFTER MILLING OPERATIONS. CONTRACTOR SHALL PERFORM THE WORK AS DIRECTED BY THE RESIDENT ENGINEER AND SHALL NOT BE ENTITLED TO OR MAKE ANY CLAIM FOR ADDITIONAL COMPENSATION IF THE ACTUAL QUANTITY PERFORMED IS MORE OR LESS THAN THE BID QUANTITY ESTIMATED FOR EACH REPAIR ITEM.



© Copyright Hanson Professional Services 2017

Hanson Professional Services Inc. 750 Warrenville Road Lisle, IL 60532 phone: 630-990-3800 fax: 630-990-3801 Offices Nationwide www.hanson-inc.com

Illinois Licensed Professional Service Corporation #184-001084



WAUKEGAN NATIONAL AIRPORT WAUKEGAN PORT DISTRICT 2601 Plane Rest Drive Waukegan, Illinois 60087 Telepone: 847.244.0055 Fax: 847.244.3813

REHABILITATE AIRPORT ENTRANCE ROAD (BASE BID) WITH CONSTRUCT SIDEWALK (ADDITIVE ALTERNATES)

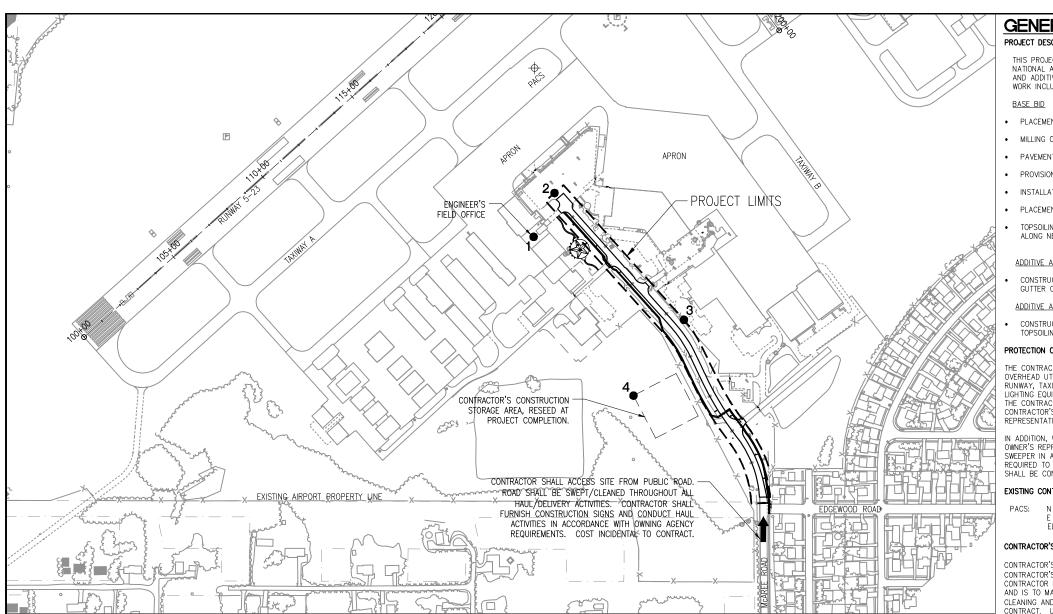
IDA No: UGN-4631

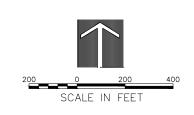
WA073

MARK	DATE	DES	CRIPT	ION			
WARK	DATE	DES	DRN	REV			
ISSUE:	ISSUE:						
PROJECT NO: 17A0077							
CAD FILE: 02-SOQ.DWG							
DESIGN BY: LDH							
DRAWN BY: SCS							
REVIEW	/ED BY:	KMS	10/17	7/18			

SHEET TITLE

SHEET INDEX AND SUMMARY OF QUANTITIES





NOTES:

- 1. WORK MUST BE CONTROLLED.
- MAXIMUM HEIGHT OF CONTRACTOR'S EQUIPMENT 25 FEET FOR ALL WORK, EXCEPT BY PRIOR APPROVAL OF THE ENGINEER (SEE SPECIAL PROVISIONS
- 3. TRAFFIC TO BE MAINTAINED ON ALL AIRPORT ROADWAYS AT ALL TIMES.
- 4. FOR PHASING INFORMATION, SEE PHASING PLAN.



	RUNWAY END COORDINATES							
DESCRIPTION	LATITUDE	LONGITUDE	STATION	ELEVATION				
RUNWAY 5 END	42° 24' 57.07" N	87° 52' 32.19" W	100+00.00	724.7				
RUNWAY 23 END	42° 25' 36.37" N	87° 51' 32.33" W	159+98.75	723.1				
RUNWAY 14 END	42° 25' 39.58" N	87° 52' 22.73" W	237+49.94	727.8				
RUNWAY 14 END	42° 25' 35.65" N	87° 52' 18.90" W	232+59.41	727.6				
RUNWAY 32 END	42° 25' 09.54" N	87° 51' 53.48" W	200+00.00	712.1				

	POINT INFORMATION - PERMANENT OBJECTS											
POINT NO.	DESCRIPTION	MOBILITY	GROUND ELEVATION	OBJECT ELEVATION	LATITUDE	LONGITUDE	RUNWAY 5-23 STATION	RUNWAY 5-23 OFFSET	RUNWAY 5-23 EXIST EL.	RUNWAY 14-32 STATION	RUNWAY 14-32 OFFSET	RUNWAY 14-32 EXIST EL.
1	ENGINEER'S FIELD OFFICE	STATIONARY	705.2	720.2	42° 25' 01.0970" N	87° 52' 07.1904" W	116+73.51	938.6	711.1	199+08.37	1333.6	712.1
2	CONSTRUCTION EQUIPMENT	MOBILE	706.4	731.4	42° 25' 02.8949" N	87° 52' 06.0180" W	118+60.04	860.7	710.7	200+04.57	1155.9	712.1
3	CONSTRUCTION EQUIPMENT	MOBILE	705.7	730.7	42° 24' 57.6458" N	87° 51' 58.8667" W	119+09.07	1614.2	710.5	192+59.82	1031.6	712.1
4	CONSTRUCTION EQUIPMENT	STATIONARY	704.3	729.3	42° 24' 54.5401" N	87° 52' 01.6925" W	115+41.91	1708.9	711.3	191+28.77	1387.4	712.1

GENERAL NOTES PROJECT DESCRIPTION

WORK INCLUDED IS:

- PLACEMENT OF TEMPORARY EROSION CONTROL MEASURES.
- MILLING OF BITUMINOUS (HMA) PAVEMENT.
- PAVEMENT REPLACEMENT AND CRACK REPAIR.
- PROVISION OF REQUIRED UNCLASSIFIED EXCAVATION.
- PLACEMENT OF PAVEMENT MARKINGS.
- ALONG NEW PAVEMENT EDGES.

ADDITIVE ALTERNATE NO.1

- - ADDITIVE ALTERNATE NO.2
- TOPSOILING, AND SEEDING/BLANKET.

PROTECTION OF EXISTING AIRPORT FACILITIES

THE CONTRACTOR IS TO BE RESPONSIBLE FOR THE PROTECTION OF EXISTING UNDERGROUND AND THE CONTRACTOR'S TO BE INESPONDED FOR THE PROTECTION OF LASTING ONDERSTOOD AND OVERHEAD UTILITIES AND LIGHTING EQUIPMENT; DRIVEWAY AND ROAD PAVEMENT AND SHOULDERS; RUNWAY, TAXIWAY AND APRON PAVEMENTS AND SHOULDERS; RUNWAY, TAXIWAY AND ARPORT LIGHTING EQUIPMENT; AND SEEDED AND TURFED AREAS THAT ARE UTILIZED IN OR AFFECTED BY THE CONTRACTOR'S ACTIVITIES. ITEMS DAMAGED BY THE CONTRACTOR ARE TO BE REPAIRED AT CONTRACTOR'S EXPENSE AND TO THE SATISFACTION OF AIRPORT MANAGER AND THE OWNER'S REPRESENTATIVE

IN ADDITION, WHEN CONDITIONS DICTATE OR AS DETERMINED BY THE AIRPORT MANAGER OR THE OWNER'S REPRESENTATIVE, THE CONTRACTOR SHALL BE REQUIRED TO USE A PICK-UP TYPE SWEEPER IN ALL ACTIVE CONSTRUCTION AIRFIELD PAVEMENT AREAS. THE CONTRACTOR WILL BE REQUIRED TO HAVE A SWEEPER AVAILABLE FOR USE AT ALL TIMES. THE COST OF SWEEPING SHALL BE CONSIDERED INCIDENTAL TO THE CONTRACT.

EXISTING CONTROL POINTS

N 2095587.482 SACS 1109729.492 ELEV. 705.1

CONTRACTOR'S ACCESS AND TEMPORARY FACILITIES

CONTRACTOR'S ACCESS TO THE PROJECT WHEN ON AIRPORT PROPERTY IS SHOWN ON THIS SHEET. CONTRACTOR'S ACCESS TO THE AIRPORT ITSELF IS TO BE PROVIDED BY PUBLIC RIGHTS-OF-WAY. THE CONTRACTOR IS TO SECURE ALL NECESSARY PERMITS FOR THE USE OF ANY PUBLIC RIGHTS-OF-WAY AND IS TO MAINTAIN TRAFFIC ON THESE PUBLIC ROADS AT ALL TIMES, WITH THE COSTS OF PERMITTING, CLEANING AND REPAIRING OF PAVEMENT DAMAGED BY CONTRACTOR'S ACTIVITIES INCIDENTAL TO THE CONTRACT. USE OF AND REPAIRS TO ANY PUBLIC FACILITIES ARE TO BE COMPLETED TO THE SATISFACTION OF THE FACILITY'S OWNER.

THE CONTRACTOR IS TO PROVIDE TEMPORARY CONSTRUCTION ROADS WITHIN THE CONSTRUCTION LIMIT LINES AS MAY BE REQUIRED BY HIS ACTIVITIES. HEAVY VEHICLES SHALL NOT CROSS EXISTING PAVEMENT SURFACES EXCEPT AS APPROVED BY THE AIRPORT MANAGER AND THE OWNER'S REPRESENTATIVE. ANY DAMAGE TO PAVEMENTS THAT MAY OCCUR BY THE CONTRACTOR'S ACTIVITIES SHALL BE REPAIRED AT THE CONTRACTOR'S EXPENSE AND TO THE SATISFACTION OF THE AIRPORT MANAGER AND THE OWNER'S REPRESENTATIVE. FOR HAUL ROUTES MADE BY CONTRACTOR THROUGH GRASSED AREAS, CONTRACTOR SHALL GRADE, LEVEL, TOPSOIL, SEED AND MULCH AT THE END OF THE PROJECT, COST INCIDENTAL TO THE CONTRACT

THE CONTRACTOR IS TO PROVIDE AN EQUIPMENT STORAGE AND PARKING AREA AT THE LOCATIONS SHOWN ON THIS SHEET. IT IS THE CONTRACTOR'S RESPONSIBILITY TO MAINTAIN THE ACCESS ROADS AND THE STORAGE AREA DURING CONSTRUCTION AND TO RESTORE THE AREAS AT PROJECT COMPLETION TO CONDITIONS SUITABLE TO THE AIRPORT MANAGER AND THE OWNER'S REPRESENTATIVE. AT THE AIRPORT MANAGER'S DISCRETION. THE TEMPORARY FACILITIES MAY REMAIN, BUT THEY MUST BE LEFT IN CONDITIONS SUITABLE TO THE AIRPORT MANAGER. THE COST OF POVIDING, MAINTAINING AND RESTORING THE TEMPORARY FACILITIES IS INCIDENTAL TO THE CONTRACT.

RESPONSIBILITY FOR EXISTING UTILITIES

THE LOCATION, SIZE AND/OR TYPE OF MATERIAL OF EXISTING UNDERGROUND OR OVERHEAD UTILITIES AS MAY BE INDICATED ON THESE CONSTRUCTION PLANS IS NOT REPRESENTED AS BEING ACCURATE, SUFFICIENT OR COMPLETE. NEITHER THE OWNER NOR THE PROJECT ENGINEER HAVE INDEPENDENTLY VERIFIED THIS INFORMATION AND NEITHER ASSUMES ANY RESPONSIBILITY WHATSOEVER IN RESPECT TO THE ACCURACY, SUFFICIENCY OR COMPLETENESS OF THE INFORMATION AND GIVE NO EXPRESSED OR IMPLIED GUARANTEE THAT ANY CONDITIONS INDICATED ARE REPRESENTATIVE OF ACTUAL CONDITIONS TO BE ENCOUNTERED.

SHALL BE THE CONTRACTOR'S RESPONSIBILITY TO DETERMINE THE ACTUAL LOCATION OF ALL SUCH FACILITIES. INCLUDING SERVICE CONNECTIONS TO UNDERGROUND UTILITIES. PRIOR TO CONSTRUCTION. THE CONTRACTOR SHALL NOTIFY ALL UTILITY COMPANIES AND AGENCIES OF HIS CONSTRUCTION PLANS AND SHALL OBTAIN FROM EACH PARTY DETAILED INFORMATION AND ASSISTANCE RELATIVE TO THE LOCATION O ALL UTILITIES AND THE WORKING SCHEDULE OF ANY REMOVALS OR ADJUSTMENTS REQUIRED OF UTILITY. THE CONTRACTOR SHALL CONTACT J.U.L.I.E. (PHONE 800-892-0123) TO ASSIST IN THE ABOVE.

THE CONTRACTOR SHALL PROTECT ANY FACILITIES TO THE SATISFACTION OF THE UTILITY OR OWNING-AGENCY WITH THE COST OF ANY REQUIRED PROTECTION TO BE INCIDENTAL TO THE CONTRACT. THE EVENT A UTILITY LINE OR SERVICE IS UNEXPECTEDLY ENCOUNTED DURING CONSTRUCTION, THE CONTRACTOR SHALL IMMEDIATELY NOTIFY THE OWNER'S REPRESENTATIVE AND THE UTILITY COMPANY OR AGENCY OF JURISDICTION. ANY SUCH UTILITIES DISTURBED BY THE CONTRACTOR'S OPERATIONS SHALL BE RESTORED TO SERVICE AT ONCE.

THIS PROJECT IS TO REHABILITATE THE AIRPORT ENTRANCE ROAD (MCAREE RD) AT WAUKEGAN NATIONAL AIRPORT INCLUDING. THIS AIRPORT ENTRANCE ROAD PROJECT INCLUDES THE BASE BID AND ADDITIVE ALTERNATES NO. 1 AND NO. 2. AWARD WILL BE MADE PER THE BID PROPOSAL

• INSTALLATION OF AGGREGATES AND BITUMINOUS (HMA) OVERLAY AND SHOULDER.

TOPSOILING, SEEDING AND EROSION CONTROL BLANKET IN ALL DISTURBED AREAS, INCLUDING

CONSTRUCT PCC SIDEWALK, WITH UNCLASSIFIED EXCAVATION, PCC SIDEWALK AND CURB AND GUTTER CONSTRUCTION, ROAD SIGNAGE, TOPSOILING, AND SEEDING/BLANKET

CONSTRUCT PCC SIDEWALK, WITH UNCLASSIFIED EXCAVATION, PCC SIDEWALK CONSTRUCTION,

1	N 2098251.587 E 1112341.241 ELEV. 717.6 (NOT SHOWN)	SACS 2	N 2096854.703 E 1110827.340 ELEV. 709.1 (NOT SHOWN)
	(NOT SHOWN)		(101 5110111)



Copyright Hanson Professional Services 201

Hanson Professional Services Inc. 750 Warrenville Road Lisle, IL 60532 phone: 630-990-3800 fax: 630-990-3801 Offices Nationwide www.hanson-inc.com

Illinois Licensed Professional Service Corporation #184-001084



WAUKEGAN NATIONAL AIRPORT WAUKEGAN PORT DISTRICT 2601 Plane Rest Drive Waukegan, Illinois 60087 Telepone: 847.244.0055 Fax: 847.244.3813

REHABILITATE AIRPORT ENTRANCE ROAD (BASE BID) WITH CONSTRUCT SIDEWALK (ADDITIVE ALTERNATES)

IDA No: UGN-4631

WA073

MARK	DATE	DES	CRIPT	ION	
	DATE	DES	DRN	REV	
ISSUE:					
PROJECT NO: 17A0077					
CAD FILE: 03-SP& NOTES.DWG					
DESIGN BY: LDH					
DRAWN BY: SCS					
REVIEW	/ED BY:	KMS	10/17	7/18	

SHEET TITLE

SITE PLAN AND GENERAL NOTES

CONSTRUCTION SAFETY AND PHASING PLAN NOTES

SAFETY IS REQUIRED

CONSTRUCTION OF THE PROJECT SHALL BE PERFORMED IN ACCORDANCE WITH THE GUIDELINES SPECIFIED IN FAA ADVISORY CIRCULAR 150/5320-2 (CURRENT ISSUE) AND THE AIRPORT VEHICLE OPERATIONS REGULATIONS (SEE WAUKEGAN NATIONAL AIRPORT'S WEBSITE AT http://waukeganairport.com/wp-content/uploads/Ground-Vehicle-Ops-Training.pdf). ANY CONTRACTOR ACTIVITIES REQUIRED FOR PROJECT SAFETY SHALL BE PROVIDED BY THE CONTRACTOR AND INCIDENTAL TO THE CONTRACT. THE CONTRACTOR SHALL MAINTAIN A COPY OF FAA ADVISORY CIRCULAR 150/5370-2F, CURRENT ISSUE, AND THE KUGN AIRPORT VEHICLE OPERATIONS REGULATIONS AT THE PROJECT SITE AT ALL TIMES.

PRIOR TO THE ISSUANCE OF A CONSTRUCTION NOTICE-TO-PROCEED (NTP) BY THE ILLINOIS DIVISION OF AERONAUTICS, THE CONTRACTOR SHALL PREPARE AND SUBJIT A SAFETY PLAN COMPLIANCE DOCUMENT (SPCD) IN ACCORDANCE WITH FAA ADVISORY CIRCULAR 150/5370-2F, PARAGRAPH 204B, OR EQUIVALENT SECTION IN SUBSEQUENT/CURRENT ISSUES. THE SPCD SHALL BE REVIEWED AND APPROVED BY THE AIRPORT MANAGER, WHO WILL THEN SUBMIT THE DOCUMENT TO THE ILLINOIS DIVISION OF AERONAUTICS FOR THEIR APPROVAL PRIOR TO NOTICE TO PROCEED.

SEQUENCE OF CONSTRUCTION

TO MINIMIZE DISRUPTIONS TO AIRPORT OPERATIONS CONSTRUCTION OPERATIONS MUST BE CONTROLLED THROUGHOUT THE PROJECT'S DURATION AND WORK MUST BE COMPLETED EXPEDITIOUSLY. A CONSTRUCTION PHASING PLAN DETAILING THE SEQUENCING OF THE CONTRACTOR'S WORK THROUGHOUT THE PROJECT IS INCLUDED IN THE PLANS. THE CONTRACTOR SHALL PROVIDE HIS WRITTEN ACCEPTANCE OF THE PROJECT CONSTRUCTION SAFETY AND PHASING PLAN AT THE PRE-CONSTRUCTION CONFERENCE. ANY AND ALL CHANGES TO THE CONSTRUCTION SAFETY AND PHASING PLAN THAT MAY BE REQUESTED BY THE CONTRACTOR MUST BE APPROVED BY THE PROJECT ENGINEER AND THE AIRPORT OWNER. IT SHALL BE THE CONTRACTOR'S RESPONSIBILITY TO PROVIDE SUFFICIENT ADVANCE NOTICE OF ANY PROPOSED PHASING CHANGE TO PERMIT CONSIDERATION AND APPROVAL BY THE PROJECT ENGINEER AND THE AIRPORT OWNER. THE CONTRACTOR SHALL NOT BE ENTITLED TO ANY EXTRA COMPENSATION NOR EXTENSION TO THE CONTRACT TIME BECAUSE OF A PHASING CHANGE REQUEST NOR FOR ANY TIME NECESSARY IN RECEIVING THE REQUIRED APPROVALS. THE CONTRACTOR SHALL EXPEDITE WORK AT THOSE PHASES WHEN ACTIVE RUNWAYS, TAXIWAYS, HANGAR ACCESS, APRONS, ROADWAYS OR PARKING LOTS MUST BE CLOSED, TO MINIMIZE THE LENGTH OF TIME THAT AIRPORT OPERATIONS ARE RESTRICTED.

AT THE PRE-CONSTRUCTION CONFERENCE THE CONTRACTOR SHALL PROVIDE A "CONTRACTOR COORDINATION PLAN" THAT COORDINATES HIS WORK WITH THE WORK OF HIS SUBCONTRACTORS AND THE WORK OF OTHER CONTRACTORS OF OTHER ON-GOING AIRPORT PROJECTS.

CONSTRUCTION LIMITS

THE CONTRACTOR SHALL REMAIN WITHIN THE CONSTRUCTION LIMITS SHOWN ON THE PLANS. THE CONTRACTOR SHALL FURNISH MEASURES TO PREVENT EQUIPMENT AND PERSONNEL FROM OPERATING OUTSIDE THESE LIMITS.

TEMPORARY BARRICADES ON AIRFIELD

THE PROJECT WILL REQUIRE THE PLACEMENT OF BARRICADES TO DELINEATE PORTIONS OF THE CONSTRUCTION AREA SINCE THE WORK WILL BE LIMITED TO THE ROADWAY, STANDARD IDOT TRAFFIC CONTROL MEASURES WILL BE REQUIRED. WHENEVER WORKING WITHIN THE PROPOSED CONSTRUCTION AREAS, IT WILL BE THE CONTRACTOR'S RESPONSIBILITY TO PLACE BARRICADES AND OTHER CONTROL DEVICES AS SHOWN IN THE PLANS AND AS DIRECTED BY THE RESIDENT ENGINEER. THE COST OF THESE ITEMS, AND THEIR MAINTENANCE, IS TO BE PAID UNDER ITEM AR150530 TRAFFIC MAINTENANCE. NO RUNWAY, TAXIWAY OR APRON CLOSURES WILL BE ALLOWED AS PART OF THIS PROJECT.

VEHICULAR TRAFFIC CONTROL

CONTRACTOR ACCESS TO THE PROJECT WHEN ON AIRPORT PROPERTY IS SHOWN IN THE PLANS, CONTRACTOR'S ACCESS TO THE AIRPORT ITSELF IS TO BE PROVIDED BY RIGHTS-OF-WAY. THE CONTRACTOR IS TO SECURE ALL NECESSARY PERMITS FOR THE USE OF ANY PUBLIC RIGHTS-OF-WAY AND IS TO MAINTAIN TRAFFIC ON THESE PUBLIC ROADS AT ALL TIMES. WITH THE COSTS OF PERMITTING, CLEANING AND REPAIRING OF PAVEMENT DAMAGED BY THE CONTRACTOR'S ACTIVITIES INCIDENTAL TO THE CONTRACT. USE OF AND REPAIRS TO ANY PUBLIC FACILITIES ARE TO BE COMPLETED TO THE SATISFACTION OF THE FACILITY'S OWNER.

THE CONTRACTOR IS TO PROVIDE TEMPORARY CONSTRUCTION ROADS WITHIN THE CONSTRUCTION LIMIT LINES AS MAY BE REQUIRED BY HIS ACTIVITIES. THE CONTRACTOR MAY MAKE USE OF ANY EXISTING HAUL ROUTES WITHIN THE PROJECT LIMITS, BUT SHALL REPAIR/MAINTAIN SAME DURING CONSTRUCTION, AND SHALL REMOVE THE EXISTING HAUL ROLLTES AT PROJECT END. IF DIRECTED BY THE RESIDENT ENGINEER, HEAVY VEHICLES SHALL NOT CROSS EXISTING PAVEMENT SURFACES EXCEPT AS APPROVED BY THE AIRPORT OWNER AND THE RESIDENT ENGINEER. ANY DAMAGE TO PAVEMENTS THAT MAY OCCUR BY THE CONTRACTOR'S ACTIVITIES SHALL BE REPAIRED AT THE CONTRACTOR'S EXPENSE AND TO THE SATISFACTION OF THE AIRPORT OWNER AND THE RESIDENT ENGINEER. FOR HAUL ROUTES MADE BY THE CONTRACTOR THROUGH GRASSED AREAS OR EXISTING HAULS USED BY THE CONTRACTOR, CONTRACTOR SHALL REMOVE, GRADE LEVEL TOPSOIL SEED AND MULCH AT THE END OF THE PROJECT: COST INCIDENTAL TO THE CONTRACT.

CONTRACTOR IS TO PROVIDE AN EQUIPMENT STORAGE AND PARKING AREA AT THE LOCATIONS SHOWN IN THE PLANS. IT IS THE CONTRACTOR'S RESPONSIBILITY TO MAINTAIN ACCESS ROADS AND THE STORAGE AREA DURING CONSTRUCTION AND TO RESTORE AREAS AT PROJECT COMPLETION TO CONDITIONS SUITABLE TO THE AIRPORT OWNER AND THE RESIDENT ENGINEER. AT THE AIRPORT OWNER'S DISCRETION, THE TEMPORARY FACILITIES MAY REMAIN, BUT THEY MUST BE LEFT IN CONDITIONS SUITABLE TO THE AIRPORT OWNER. THE COST OF PROVIDING, MAINTAINING AND RESTORING THE TEMPORARY FACILITIES IS INCIDENTAL TO THE CONTRACT

THE CONTRACTOR SHALL FRECT AND MAINTAIN, AT NO COST TO THE CONTRACT, DIRECTIONAL AND INFORMATIONAL SIGNS FOR THE CONTRACTOR'S ACCESS ROUTES AT THE EXISTING CONSTRUCTION ENTRANCES AND FOR THE CONTRACTOR'S ROUTE WITHIN THE AIRPORT OPERATIONS AREA, AS NOTED ON THE PLANS OR AS DIRECTED BY THE RESIDENT ENGINEER

IT SHALL BE THE CONTRACTOR'S RESPONSIBILITY TO PROVIDE AND PLACE ROAD WARNING SIGNS AND BARRICADES ON THE EXISTING ROADWAYS PRIOR TO THE START OF CONSTRUCTION IN THE VICINITY. THE CONTRACTOR SHALL PROVIDE, INSTALL AND RELOCATE THE ITEMS AS REQUIRED. THE COST OF THIS WORK IS TO BE PAID UNDER TRAFFIC MAINTENANCE, AR150530.

CONTRACTOR SHALL PROVIDE, INSTALL AND REMOVE ALL TRAFFIC CONTROL ITEMS WHEN CONSTRUCTION ACTIVITIES ARE WITHIN 15 FEET OF AN ACTIVE ROADWAY EDGE OR AS REQUIRED BY THE SITE PLAN. COST OF THIS WORK IS TO BE PAID UNDER TRAFFIC MAINTENANCE, AR15053C

AIRFIELD OPERATIONAL SAFETY DURING CONSTRUCTION

THE CONTRACTOR SHALL NOT HAVE ACCESS TO ANY PART OF THE ACTIVE AIRFIELD (RUNWAYS, TAXIWAYS OR APRONS) FOR ANY EQUIPMENT OR PERSONNEL WITHOUT THE APPROVAL OF THE RESIDENT ENGINEER AND THE AIRPORT OWNER. ACTIVITIES WITHIN THE AIRPORT OPERATIONS AREA (AOA) ARE SUBJECT TO FEDERAL ACCESS CONTROL. BECAUSE OF THE HIGH REQUIREMENTS FOR AIRPORT SECURITY AND SAFETY, THE FOLLOWING REQUIREMENTS MUST BE ADHERED TO:

- ALL EMPLOYEES OF THE CONTRACTOR SHALL PARK THEIR PERSONAL VEHICLES IN THE DESIGNATED EQUIPMENT PARKING AND STORAGE AREA. EACH PERSON OR VEHICLE ENTERING THE CONTRACTOR AREA SHALL DO SO IN ACCORDANCE WITH THE POLICIES AND PROCEDURES OF THE AIRPORT OWNER. THE CONTRACTOR WILL TRANSPORT THE WORKERS FROM THE PARKING AREAS TO THE WORK AREA. ONLY CONTRACTOR VEHICLES WILL BE ALLOWED OUTSIDE OF THE PROPOSED EQUIPMENT STORAGE AND PARKING AREAS.
- SHOULD ANY CONTRACTOR PERSONNEL BE IDENTIFIED AS NONCOMPLIANT WITH ANY VEHICLE DRIVING SAFETY REQUIREMENTS IN THIS PROJECT SAFETY PLAN OR IN THE AIRPORT VEHICLE OPERATIONS REGULATIONS, SUCH DRIVERS SHALL BE PENALIZED BY RESCISSION OF THEIR ON-AIRPORT DRIVING PRIVILEGES, AND THEIR ACCESS TO THE CONSTRUCTION LIMIT AREA WHEN OPERATING VEHICLES SHALL BE REVOKED.
- THE CONTRACTOR WILL BE REQUIRED TO BE IN TWO-WAY RADIO CONTACT WITH THE WAUKEGAN AIR TRAFFIC CONTROL TOWER GROUND CONTROL (121.65 MHZ) WHENEVER HIS WORK ENTERS THE AIRPORT OPERATIONS AREA (AOA). THIS WILL KEEP THE CONTRACTOR IN CONSTANT CONTACT WITH FAA PERSONNEL AND ENABLE THE FAA PERSONNEL TO IMMEDIATELY CONTACT THE CONTRACTOR IN CASE OF AN AERONAUTICAL EMERGENCY THAT WOULD REQUIRE ACTION THE CONTRACTOR AND/OR HIS PERSONNEL. THE PROVISION OF RADIO EQUIPMENT BY THE CONTRACTOR FOR THIS PURPOSE SHALL BE INCIDENTAL TO THE CONTRACT.
- . THE CONTRACTOR SHALL COORDINATE GATE SECURITY THROUGH THE RESIDENT ENGINEER WITH THE AIRPORT OWNER AIRPORT SECURITY SHALL BE MAINTAINED AT ALL TIMES.

THE CONTRACTOR SHALL REMAIN WITHIN THE CONSTRUCTION LIMITS LINE SHOWN IN THE PLANS. WHEN OUTSIDE THE CONSTRUCTION LIMITS LINE, ALL CONTRACTOR ACTIVITIES SHALL REMAIN MORE THAN 200 FEET FROM THE CENTERLINE AND 300 FEET FROM THE END OF ACTIVE RUNWAY 14-32, AND 250 FEET FROM THE CENTERLINE AND 1,000 FEET FROM THE END OF ACTIVE RUNWAY 5-23. FOR WORK NEAR TAXIWAYS AND APRONS, THE CONTRACTOR'S PERSONNEL AND EQUIPMENT MUST REMAIN AT LEAST 44.5 FEET FROM ACTIVE CATEGORY I TAXIWAYS, 65.5 FEET FROM ACTIVE CATEGORY II TAXIWAY CENTERLINES, AND 93 FEET FROM ACTIVE CATEGORY III TAXIWAY CENTERLINES, 44.5 FEET FROM ACTIVE T-HANGAR TAXILANE CENTERLINES, AND TEN (10) FEET FROM ACTIVE APRON EDGES. WHEN CONSTRUCTION OPERATIONS MUST BE CONDUCTED WITHIN THESE SEPARATIONS, THE PAVEMENT MUST BE CLOSED TO AIRCRAFT ACTIVITY BY THE CONTRACTOR BY PROVIDING TEMPORARY BARRICADES AS SHOWN IN THE PLANS, AND IN THE CASE OF RUNWAY PAVEMENTS, CLOSED RUNWAY MARKERS, NO CLOSURE OF ANY RUNWAY WILL BE PERMITTED FOR THIS PROJECT, EXCEPT AS NOTED ELSEWHERE IN THIS PARAGRAPH.

THE PROJECT DOES NOT INCLUDE THE CLOSING OF ANY RUNWAY, TAXIWAY, APRON, OR OTHER AIRPORT PAVEMENTS AT ANY TIME DURING THE PROJECT. SHOULD THE CONTRACTOR REQUEST, AND THE AIRPORT OWNER AGREE TO ANY PAVEMENT CLOSING, THE FOLLOWING SHALL APPLY:

- SUCH CLOSING SHALL HAVE BEEN PRIOR APPROVED THROUGH THE SUBMITTAL AND APPROVAL OF A REVISED CONSTRUCTION SAFETY AND PHASING PLAN.
- FOR RUNWAYS, THE CONTRACTOR SHALL, AT HIS EXPENSE, PLACE, OPERATE, AND MAINTAIN THE LIGHTED RUNWAY CLOSURE MARKERS FURNISHED BY THE AIRPORT OWNER, AS DETAILED IN THE PLANS
- TO MINIMIZE DISRUPTION TO AIRCRAFT OPERATIONS ASSOCIATED WITH THE RUNWAY CLOSURE, CONSTRUCTION WORK MUST BE COMPLETED EXPEDITIOUSLY RUNWAY CLOSINGS SHALL ONLY BE PERMITTED BY PRIOIR AUTHORIZATION OF THE RESIDENT ENGINEER AND THE AIRPORT OWNER, AND IN ACCORDANCE WITH THE REVISED CONSTRUCTION SAFETY AND PHASING PLAN.
- THE CONTRACTOR, AT HIS EXPENSE, SHALL FURNISH, PLACE, MAINTAIN, RELOCATE, AND REMOVE TEMPORARY BARRICADES ON AIRFIELD RUNWAYS, TAXIWAYS, AND OTHER PAVEMENTS SURFACES AS SHOWN AND DETAILED IN THE CONSTRUCTION PLANS, OR AS DIRECTED BY THE RESIDENT ENGINEER.
- WHEN THE RUNWAY IS TO BE CLOSED, THE AIRPORT OWNER WILL DE-ENERGIZE AIRPORT/RUNWAY NAVAIDS, AND AIRFIELD LIGHTING POWER AND CONTROL CIRCUITS WHEN REQUIRED BY THE CONTRACTOR'S ACTIVITIES. THE CONTRACTOR SHALL NOT PROCEED WITH FURTHER WORK UNTIL AFTER THE REQUIRED CHANGES TO THE AIRPORT POWER AND CONTROL CIRCUITS HAVE BEEN MADE BY THE AIRPORT OWNER.

THE CONTRACTOR SHALL KEEP ALL OF HIS EQUIPMENT AND PERSONNEL AT LEAST 15 FEET FROM THE EDGE OF ANY ACTIVE ROADWAY OR AUTO PARKING PAVEMENT. WHEN HIS ACTIVITIES REQUIRE WORKING WITHIN 15 FEET OF THE ROAD/PAVEMENT EDGE, THE CONTRACTOR SHALL PROVIDE FOR TRAFFIC CONTROL IN ACCORDANCE WITH IDOT SPECIFICATIONS (HIGHWAY STANDARDS).

OPEN TRENCHES, EXCAVATIONS AND STOCKPILED MATERIAL AT THE CONSTRUCTION SITE SHALL BE DELINEATED WITH THE USE OF BARRICADES DURING HOURS OF RESTRICTED VISIBILITY AND /OR DARKNESS NO OPEN TRENCHES SHALL BE ALLOWED WITHIN THE RUNWAY SAFETY AREA (RSA) OR THE TAXIWAY SAFETY AREA (TSA) WHEN THE RUNWAY OR TAXIWAY IS OPEN TO AIR TRAFFIC (INCLUDING OVERNIGHT). THE RSA IS DEFINED AS 75 FEET FROM THE CENTERLINE AND 300 FEET FROM THE END OF RUNWAY 14-32, AND 250 FEET FROM THE CENTERLINE AND 1,000 FEET FROM THE END OF RUNWAY 5-23. THE TSA IS MEASURED AT 24.5 FEET FROM THE CATEGORY II TAXIWAY CENTERLINE, AND 59 FEET FROM THE CATEGORY III TAXIWAY CENTERLINE, AND 59 FEET FROM THE CATEGORY III TAXIWAY CENTERLINE, AND 24.5 FEET FROM THE T-HANGAR TAXILANE CENTERLINE. NO VERTICAL DROP OF GREATER THAN 3-INCHES IN HEIGHT FROM PAVEMENT EDGE TO EARTH GRADE OR EARTH GRADE WITHIN THE RSA OR TSA WILL BE PERMITTED WHEN THE RUNWAY OR TAXIWAY IS OPEN TO AIR TRAFFIC. THE CONTRACTOR WILL HAVE STEEL PLATES ON-SITE TO ALLOW FOR THE RAPID COVERING OF TRENCHES OR EARTH DROPS IN THE EVENT OF UNEXPECTED WORK STOPPAGES FOR WEATHER OR AIRPORT EMERGENCIES.

WHEN NOT IN USE AND DURING NONWORKING HOURS, CONTRACTOR'S EQUIPMENT SHALL BE PARKED WITHIN THE CONTRACTOR'S EQUIPMENT STORAGE AND PARKING WILL BE RESPONSIBLE FOR MAINTAINING THE CONSTRUCTION ENTRANCE IN GOOD CONDITION. THE CONSTRUCTION SAFETY AND PHASING PLAN. THE CONTRACTOR WILL BE RESPONSIBLE FOR MAINTAINING THE CONSTRUCTION ENTRANCE IN GOOD CONDITION. THE CONST OF MAINTAINING THE CONSTRUCTION ENTRANCE IS TO BE NCIDENTAL TO THE CONTRACT. THE CONTRACTOR SHALL PROTECT ALL EXISTING PAVEMENT EDGES FROM DAMAGE FROM CONSTRUCTION EQUIPMENT AND HAUL VEHICLES.

AT NO TIME SHALL THE CONTRACTOR OPERATE OR PARK EQUIPMENT SO AS TO OBSTRUCT AN ACTIVE RUNWAY APPROACH SURFACE.

BEFORE REOPENING ROADWAYS, THE CONTRACTOR SHALL INSPECT AND CLEAN, AS NECESSARY, THE PAVEMENT TO ASSURE THAT NO MATERIALS OR OBJECTS HAT MAY DAMAGE AIRCRAFT OR VEHICLES REMAIN. ANY REQUIRED CLEANING SHALL BE TO THE SATISFACTION OF THE RESIDENT ENGINEER AND AIRPORT OWNER AND IS INCIDENTAL TO THE CONTRACT.

CONTRACTOR'S EQUIPMENT SHALL EXTEND NO HIGHER THAN 25 FEET. CRANES SHALL NOT BE USED DURING INSTRUMENT WEATHER CONDITIONS OR AT NIGHT. CRANES SHALL BE LOWERED WHEN NOT IN USE.

ALL WORK SHALL BE COMPLETED IN ACCORDANCE WITH THE APPROVED PROJECT SAFETY PLAN, ISSUED BY THE ILLINOIS DIVISION OF AERONAUTICS.

FAILURE TO USE THESE PRESCRIBED PROCEDURES OR ADHERE TO THE SAFETY REQUIREMENTS WILL RESULT IN THE SUSPENSION OF WORK.

NOTIFICATIONS BY CONTRACTOR

THE CONTRACTOR MUST NOTIFY THE RESIDENT ENGINEER AND THE AIRPORT OWNER THREE (3) DAYS IN ADVANCE OF ANY REQUIRED PARTIAL OR COMPLETE CLOSING OF ANY TAXIWAY OR APRON. THE DATE, TIME AND SCHEDULED DURATION OF THE CLOSING MUST BE APPROVED BY THE RESIDENT ENGINEER AND THE AIRPORT OWNER. THE CONTRACTOR SHALL NOTIFY THE RESIDENT ENGINEER AND AIRPORT OWNER THREE (3) DAYS IN ADVANCE OF THE CONTRACTOR'S CLOSING OF OTHER ACTIVE ROADWAYS, AIRFIELD OR ROADWAY LIGHTING CIRCUITS, OR OTHER AIRPORT FACILITIES.

CONTRACTOR'S USE OF SITE

AT NO TIME SHALL THE CONTRACTOR CONDUCT ANY ACTIVITIES OR OPERATE OR PARK FOUIPMENT SO AS TO OBSTRUCT ACTIVE PART 77 AIRPORT IMAGINARY SURFACES. WORK WITHIN THE RUNWAY PROTECTION ZONE (RPZ), AS DELINEATED IN THE PLANS, SHALL ONLY BE PERMITTED AS FOLLOWS.

- ALL WORK SHALL BE LIMITED TO THOSE AREAS WITHIN THE CONSTRUCTION LIMIT LINE SHOWN ON THE CONSTRUCTION SAFETY AND PHASING PLAN INCLUDING ALL MEN. EQUIPMENT. AND MATERIALS/HAUL VEHICLES.
- START OF ANY WORK SHALL BE PREVIOUSLY NOTIFIED AND PRIOR APPROVED BY THE RESIDENT ENGINEER AND THE AIRPORT OWNER.

THE CONTRACTOR IS RESPONSIBLE FOR RESTORATION OF THE WORK AREA PRIOR TO BEGINNING WORK AT A NEW LOCATION.

UTILITY OUTAGES AND SHUTDOWNS

THE CONTRACTOR SHALL PROVIDE 72 HOURS PRIOR NOTICE OF ANY OUTAGES OR SHUTDOWNS TO THE OWNER AND THE AGENCY OWNING THE AFFECTED UTILITY. THE CONTRACTOR SHALL PROVIDE ANY TEMPORARY CONNECTIONS OR OTHER MEASURES AS MAY BE REQUIRED TO MAINTAIN SERVICE AS MAY BE REQUIRED BY THE OWNING AGENCY AT NO COST TO THE OWNER.

ALL NOTES AND DETAILS SHOWN ON THE CONSTRUCTION SAFETY AND PHASING PLAN ARE APPLICABLE TO THIS PROJECT.

ALL WORK SHALL BE COMPLETED IN ACCORDANCE WITH THE APPROVED PROJECT CONSTRUCTION AND PHASING PLAN, ISSUED BY THE ILLINOIS DIVISION OF AERONAUTICS. FAILURE TO USE THESE PRESCRIBED PROCEDURES OR ADHERE TO THE SAFETY REQUIREMENTS WILL RESULT IN THE SUSPENSION OF WORK.



Copyright Hanson Professiona

Hanson Professional Services Inc. 750 Warrenville Road Lisle, IL 60532 phone: 630-990-3800 fax: 630-990-3801 Offices Nationwide www.hanson-inc.com

Illinois Licensed Professional Service Corporation #184-001084



WAUKEGAN NATIONAL AIRPORT WAUKEGAN PORT DISTRICT 2601 Plane Rest Drive Waukegan, Illinois 60087 Telepone: 847.244.0055 Fax: 847.244.3813

REHABILITATE AIRPORT ENTRANCE ROAD (BASE BID) WITH CONSTRUCT SIDEWALK (ADDITIVE ALTERNATES)

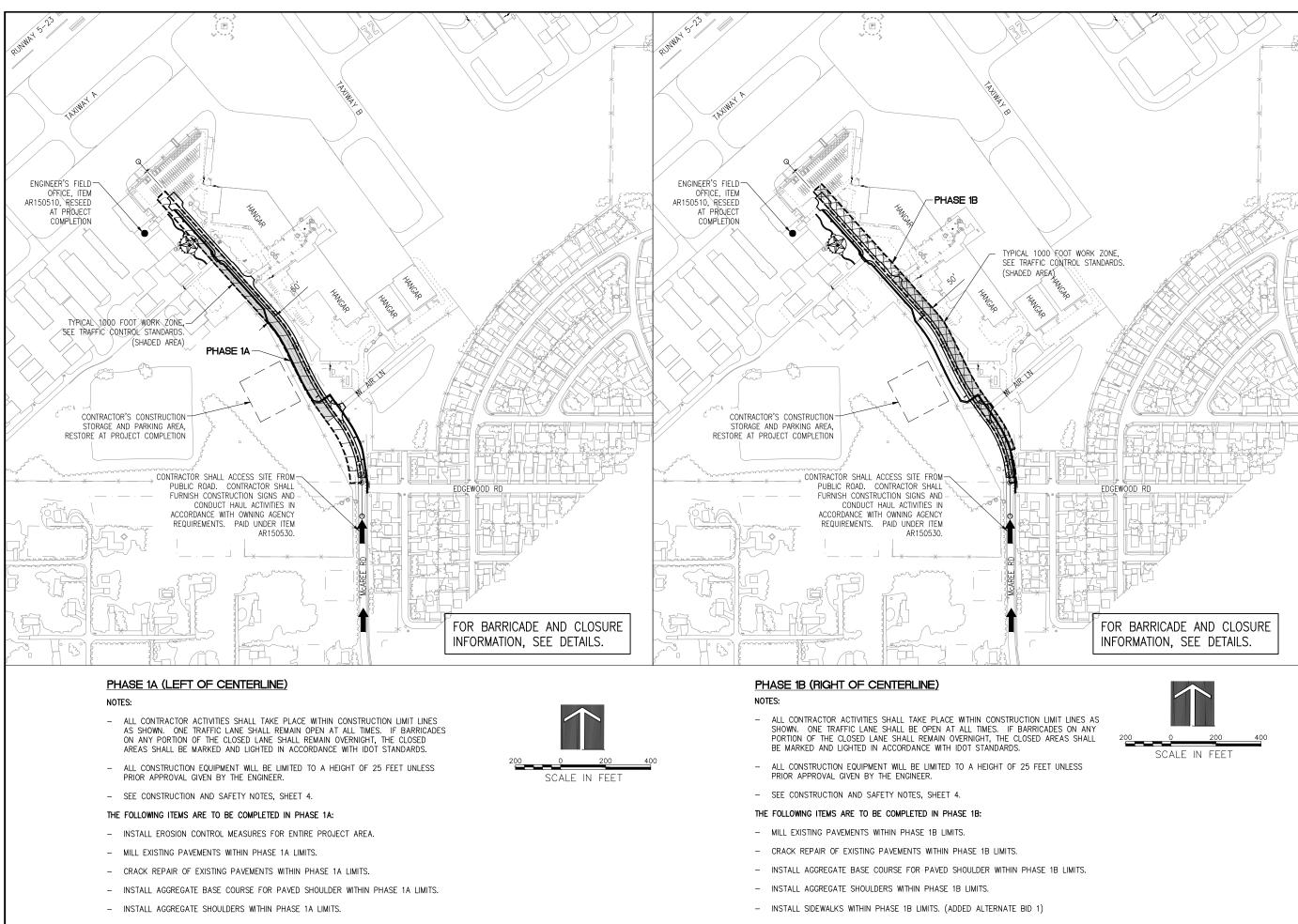
IDA No: UGN-4631

WA073

	ARK	DATE	DES	CRIPT	ION		
Ľ		DAIL	DES	DRN	REV		
IS	ISSUE:						
Ρ	PROJECT NO: 17A0077						
С	CAD FILE: 04-SAFNOTES.DWG						
DESIGN BY: LDH							
D	DRAWN BY: SCS						
R	EVIEW	/ED BY:	KMS	10/17	7/18		

SHEET TITLE

CONSTRUCTION **SAFETY NOTES &** DETAILS



- INSTALL SIDEWALKS WITHIN PHASE 1A LIMITS. (ADDED ALTERNATE BIDS 1 & 2)



© Copyright Hanson Professional Services 201

Hanson Professional Services Inc. 750 Warrenville Road Lisle, IL 60532 phone: 630-990-3800 fax: 630-990-3801 Offices Nationwide www.hanson-inc.com

Illinois Licensed Professional Service Corporation #184-001084



WAUKEGAN NATIONAL AIRPORT WAUKEGAN PORT DISTRICT 2601 Plane Rest Drive Waukegan, Illinois 60087 Telepone: 847.244.0055 Fax: 847.244.3813

REHABILITATE AIRPORT ENTRANCE ROAD (BASE BID) WITH CONSTRUCT SIDEWALK (ADDITIVE ALTERNATES)

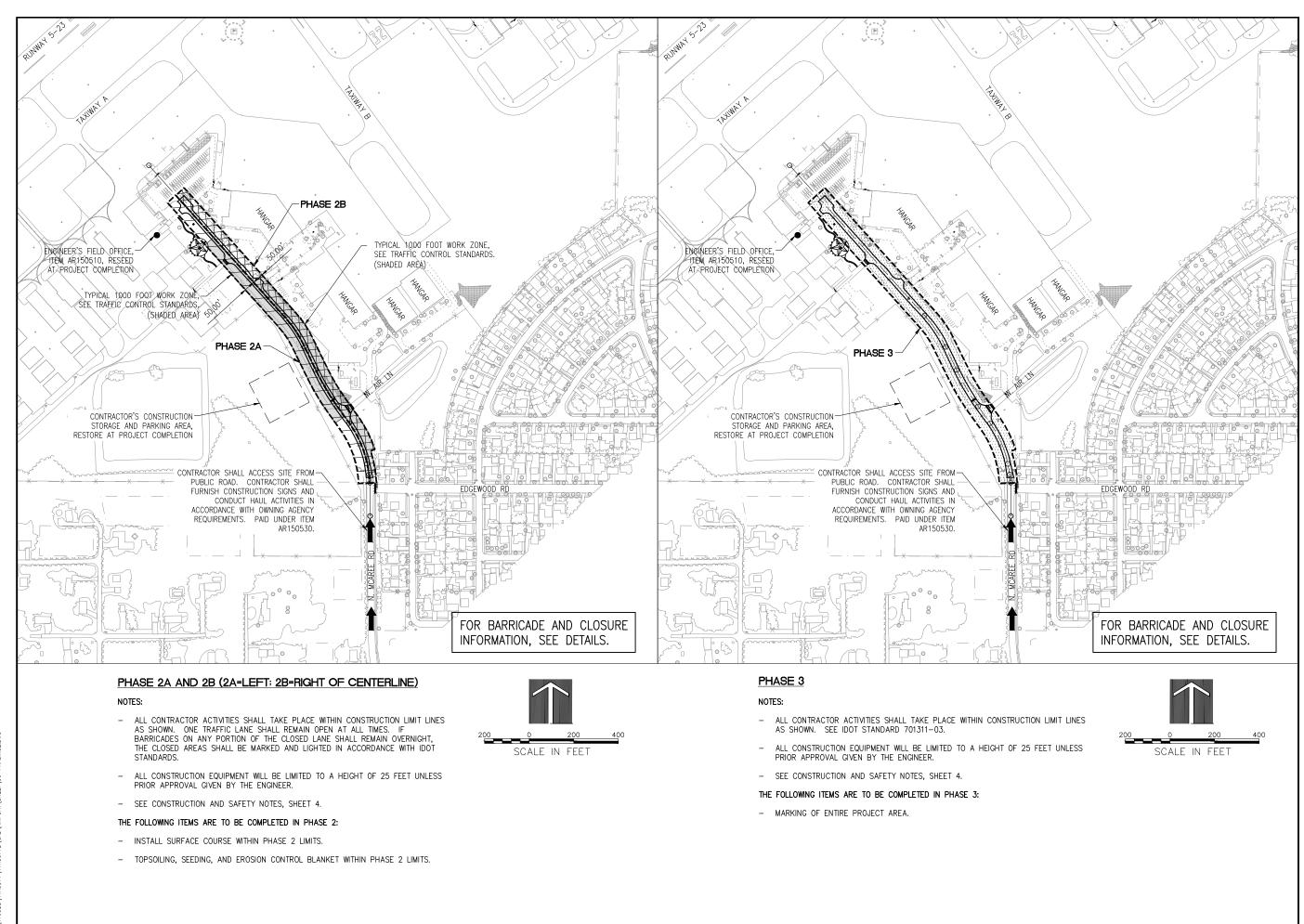
IDA No: UGN-4631

WA073



SHEET TITLE

CONSTRUCTION SAFETY AND PHASING PLAN -PHASE 1



NOV 21, 2018 12:03 PM SPIT201394



© Copyright Hanson Professional Services 2017

Hanson Professional Services Inc. 750 Warrenville Road Lisle, IL 60532 phone: 630-990-3800 fax: 630-990-3801 Offices Nationwide www.hanson-inc.com

Illinois Licensed Professional Service Corporation #184-001084



WAUKEGAN NATIONAL AIRPORT WAUKEGAN PORT DISTRICT 2601 Plane Rest Drive Waukegan, Illinois 60087 Telepone: 847.244.0055 Fax: 847.244.3813

REHABILITATE AIRPORT ENTRANCE ROAD (BASE BID) WITH CONSTRUCT SIDEWALK (ADDITIVE ALTERNATES)

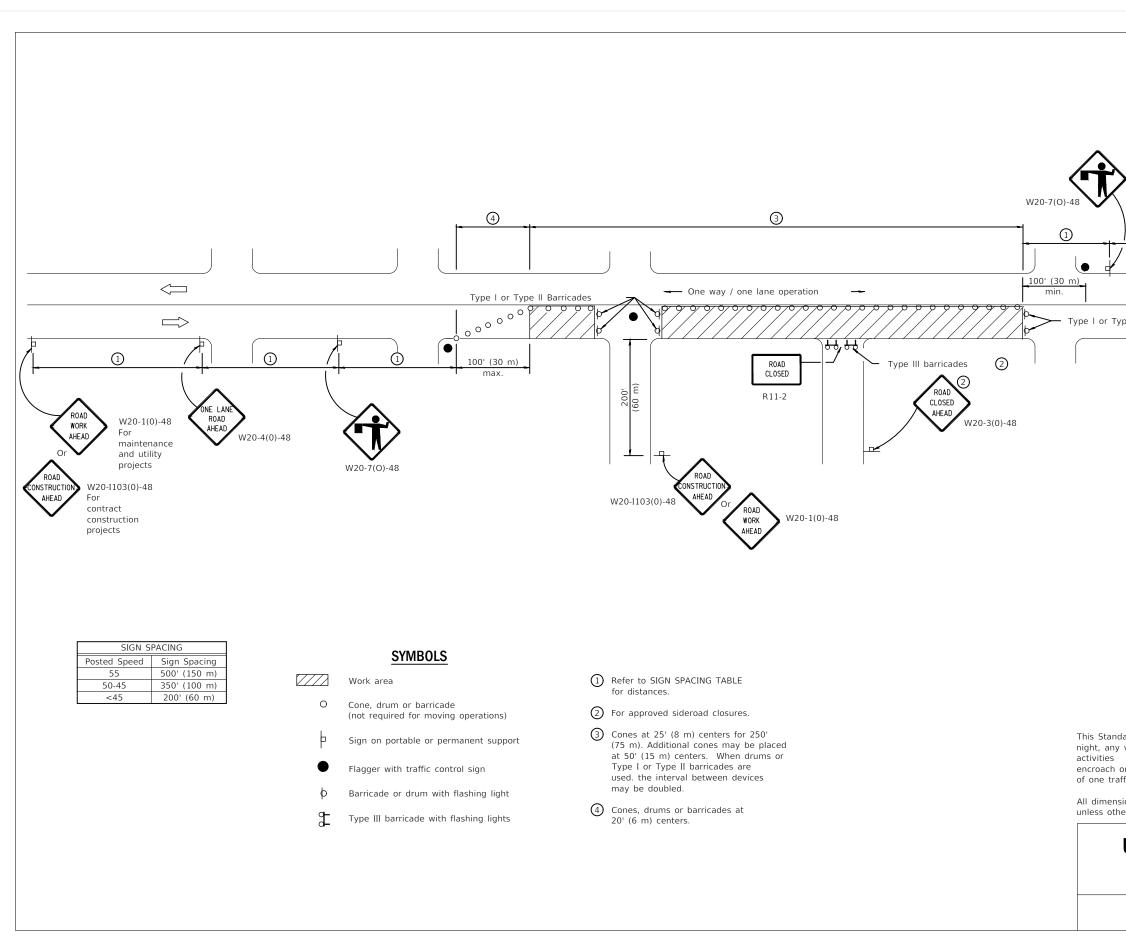
IDA No: UGN-4631

WA073



SHEET TITLE

CONSTRUCTION SAFETY AND PHASING PLAN -PHASE 2 & 3



W20-4(0)-48 (1) (1) (1) (1) (1) (1) (1) (1) (1) (1)	0-1(0)-48 ROAD WORK AHEAD Or CONSTRUCTION AHEAD W20-1103(0)-48 1
GENERAL NOTI ard is used where at any ti vehicle, equipment, workers in the pavement requiring t	me, day or 5 or their
fic lane in an urban area. ions are in inches (millimete erwise shown.	ers)
URBAN LANE C 2L, 2W, UND	
STANDARD 701	501-06



Hanson Professional Services Inc. 750 Warrenville Road Lisle, IL 60532 phone: 630-990-3800 fax: 630-990-3801 Offices Nationwide www.hanson-inc.com

Illinois Licensed Professional Service Corporation #184-001084



WAUKEGAN NATIONAL AIRPORT WAUKEGAN PORT DISTRICT 2601 Plane Rest Drive Waukegan, Illinois 60087 Telepone: 847.244.0055 Fax: 847.244.3813

REHABILITATE AIRPORT ENTRANCE ROAD (BASE BID) WITH CONSTRUCT SIDEWALK (ADDITIVE ALTERNATES)

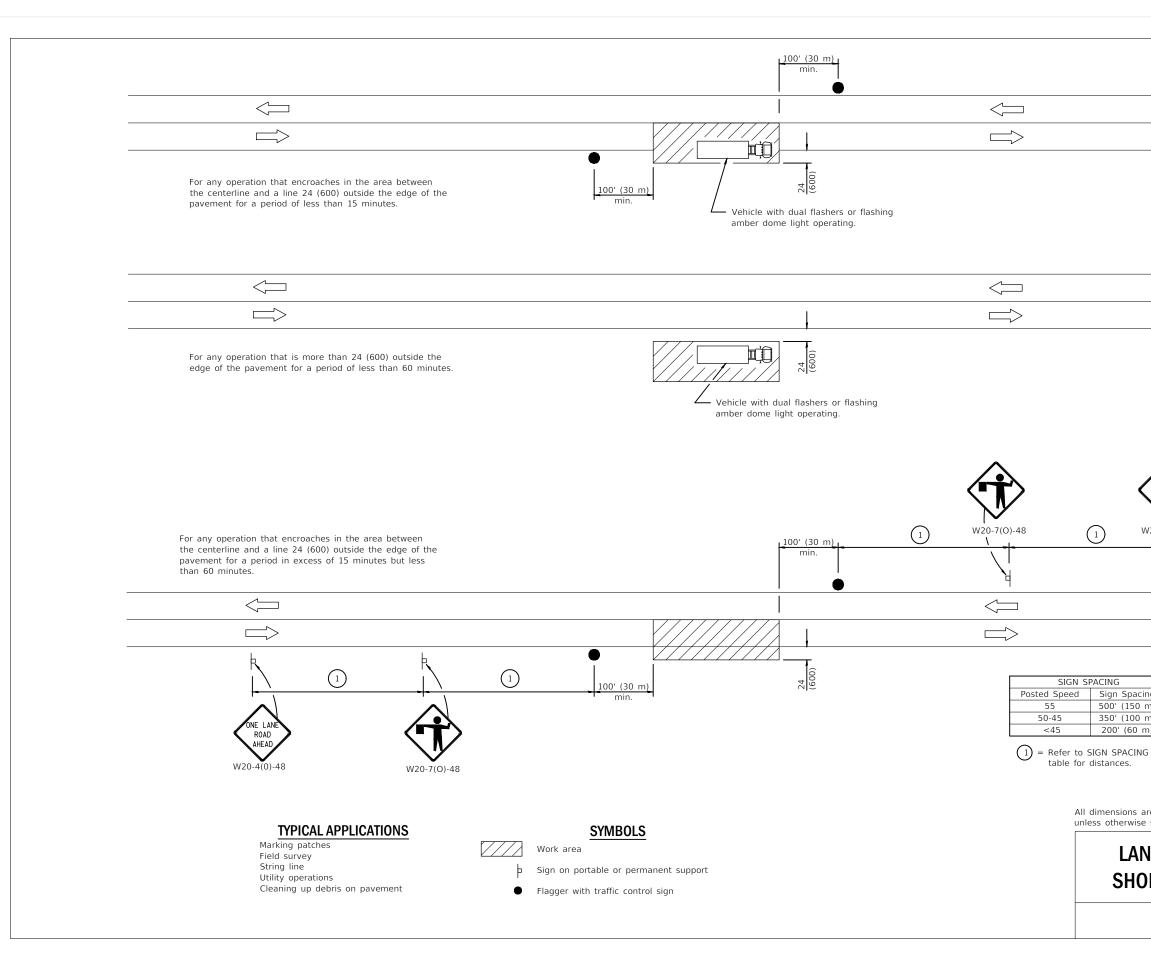
IDA No: UGN-4631

WA073

MARK	MARK DATE DESCRIPTION					
WARK	DATE	DES	DRN	REV		
ISSUE:						
PROJECT NO: 17A0077						
CAD FILE: 07-TRAFFIC.DWG						
DESIGN BY: LDH						
DRAWN	DRAWN BY: SCS					
REVIEW	/ED BY:	KMS	10/17	7/18		

SHEET TITLE

TRAFFIC CONTROL STANDARDS





© Copyright Hanson Professional Services 2017

Hanson Professional Services Inc. 750 Warrenville Road Lisle, IL 60532 phone: 630-990-3800 fax: 630-990-3801 Offices Nationwide www.hanson-inc.com

Illinois Licensed Professional Service Corporation #184-001084



WAUKEGAN NATIONAL AIRPORT WAUKEGAN PORT DISTRICT 2601 Plane Rest Drive Waukegan, Illinois 60087 Telepone: 847.244.0055 Fax: 847.244.3813

REHABILITATE AIRPORT ENTRANCE ROAD (BASE BID) WITH CONSTRUCT SIDEWALK (ADDITIVE ALTERNATES)

IDA No: UGN-4631

WA073

MARK	DATE	DES	CRIPT	ION			
WARK	DATE	DES	DRN	REV			
ISSUE:							
PROJEC	PROJECT NO: 17A0077						
CAD FILE: 08-TRAFFIC.DWG							
DESIGN BY: LDH							
DRAWN	DRAWN BY: SCS						
REVIEW	/ED BY:	KMS	10/17	7/18			

SHEET TITLE

TRAFFIC CONTROL STANDARDS

. W20-4(0)-48

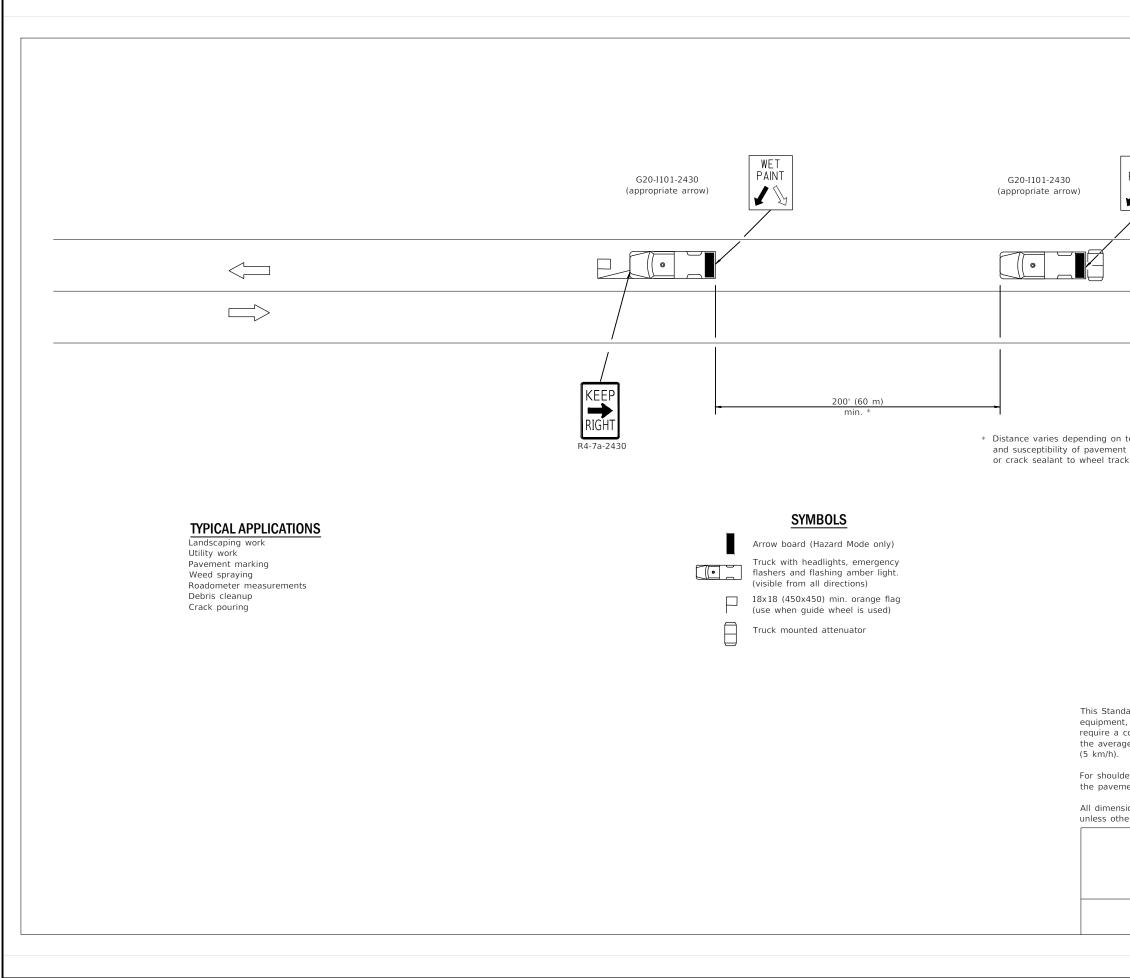
HF A

Spacing						
(150 m)						
(100 m)						
(60 m)						

All dimensions are in inches (millimeters) unless otherwise shown.

LANE CLOSURE, 2L, 2W, SHORT TIME OPERATIONS

STANDARD 701301-04



OWG

	©
	Ha 75 Lis ph fa Oi w
WET PAINT	IIIi Pr #1
	W W 26 W
	Te Fa
terrain t marking :king.	REH ENT WITI (ADE IDA I WAC
	-
GENERAL NOTES dard is used where any vehicle, t, workers or their activities will continuous moving operation where ge speed is greater than 3 mph	N IS PF
der operations not encroaching on nent, use DETAIL A, Standard 701426.	
sions are in inches (millimeters) erwise shown.	RE
LANE CLOSURE 2L, 2W MOVING OPERATIONS- DAY ONLY	T
STANDARD 701311-03	
	-



Copyright Hanson Professional Services 2017

Hanson Professional Services Inc. 750 Warrenville Road Lisle, IL 60532 bhone: 630-990-3800 ax: 630-990-3801 ffices Nationwide www.hanson-inc.com

linois Licensed Professional Service Corporation #184-001084



WAUKEGAN NATIONAL AIRPORT WAUKEGAN PORT DISTRICT 2601 Plane Rest Drive Waukegan, Illinois 60087 Telepone: 847.244.0055 Fax: 847.244.3813

HABILITATE AIRPORT TRANCE ROAD (BASE BID) TH CONSTRUCT SIDEWALK DITIVE ALTERNATES)

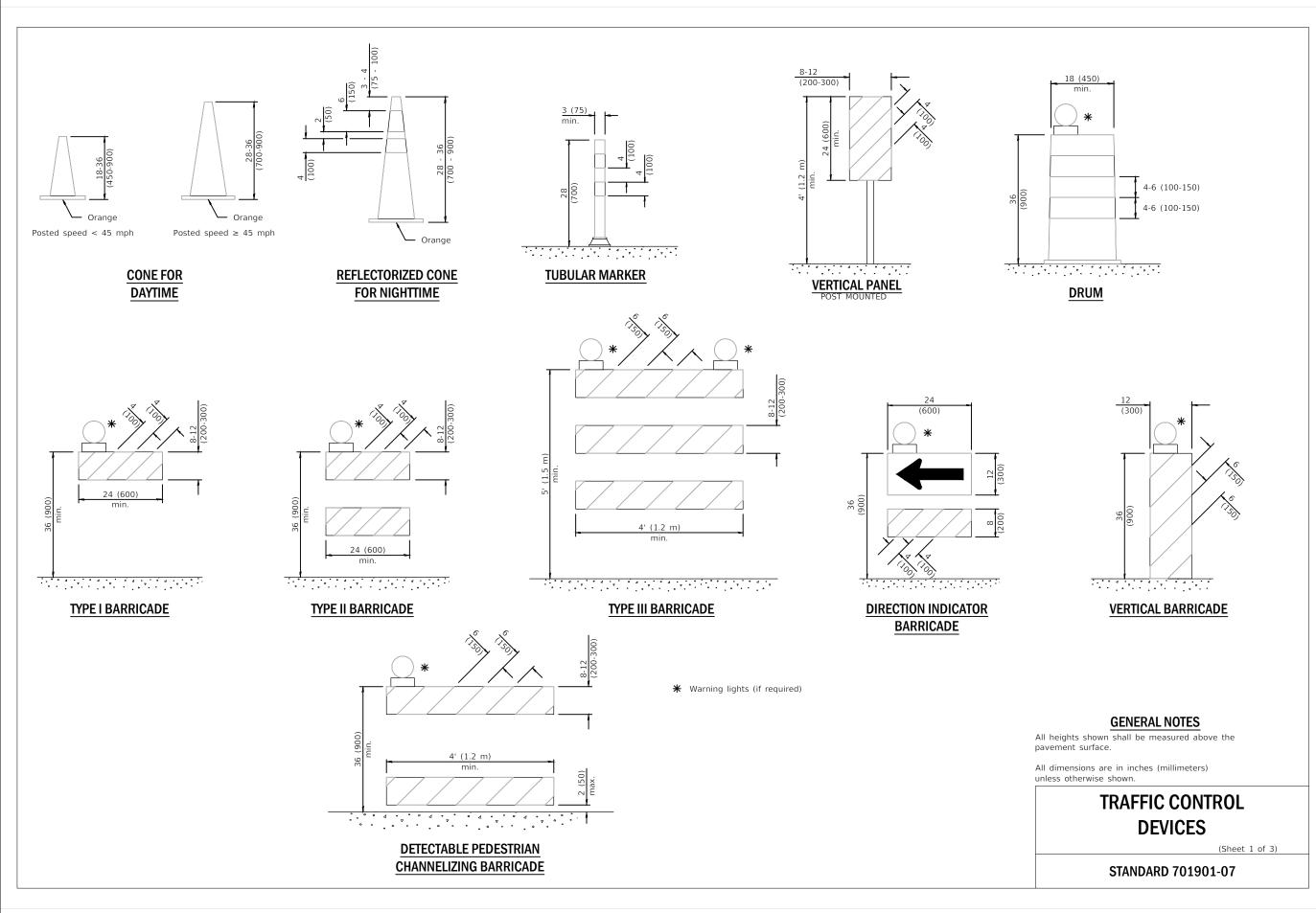
No: UGN-4631

073

	MARK	DATE	DESCRIPTION		
	WARK	DATE	DES	DRN	REV
i	SSUE:				
F	PROJEC	CT NO: 1	7A007	7	
0	CAD FIL	.E: 09-TF	RAFFI	C.DWC	3
Ē	DESIGN	BY: LD	н		
ĺ	DRAWN	BY: SC	S		
F	REVIEW	/ED BY:	KMS	10/17	7/18

HEET TITLE

TRAFFIC CONTROL STANDARDS



21, 2018 12:05 PM SPITZ01394 UOBS\17A0077\17A0077D\CAD\v NOV



© Copyright Hanson Professional Services 2017

Hanson Professional Services Inc. 750 Warrenville Road Lisle, IL 60532 phone: 630-990-3800 fax: 630-990-3801 Offices Nationwide www.hanson-inc.com

Illinois Licensed Professional Service Corporation #184-001084



WAUKEGAN NATIONAL AIRPORT WAUKEGAN PORT DISTRICT 2601 Plane Rest Drive Waukegan, Illinois 60087 Telepone: 847.244.0055 Fax: 847.244.3813

REHABILITATE AIRPORT ENTRANCE ROAD (BASE BID) WITH CONSTRUCT SIDEWALK (ADDITIVE ALTERNATES)

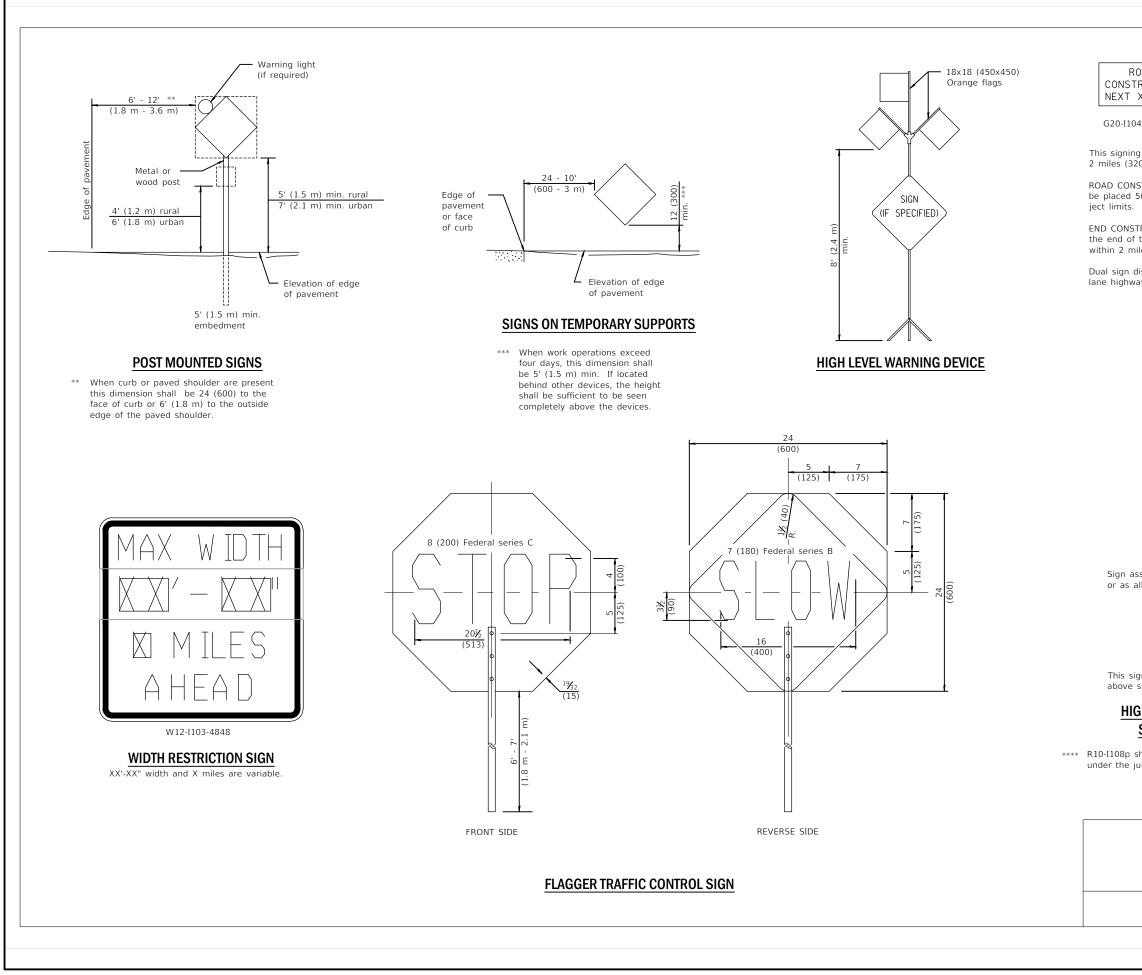
IDA No: UGN-4631

WA073

MARK	DATE	DES	CRIPT	ION
WARK	DATE	DES	DRN	REV
ISSUE:				
PROJEC	CT NO: 1	7A007	7	
CAD FIL	.E: 10-TF	RAFFIC	C.DWC	3
DESIGN	BY: LD	н		
DRAWN	BY: SC	S		
REVIEW	/ED BY:	KMS	10/17	7/18

SHEET TITLE

TRAFFIC CONTROL STANDARDS



OAD RUCTION END X MILES CONSTRUCTION				
4(0)-6036 G20-I105(0)-6024				
g is required for all projects 200 m) or more in length.				
STRUCTION NEXT X MILES sign shall 500' (150 m) in advance of pro-				
TRUCTION sign shall be erected at the job unless another job is iles (3200 m).				
lisplays shall be utilized on multi- ays.				
WORK LIMIT SIGNING				
WORK ZONE 005550 W21-1115(0)-3618				
SPEED LIMIT XX				
PHOTO ENFORCED R10-I108p-3618 ****				
\$XXX FINE MINIMUM R2-1106p-3618				
ssembly as shown on Standards allowed by District Operations.				
END WORK ZONE SPEED LIMIT gn shall be used when the				
sign assembly is used. GHWAY CONSTRUCTION				
SPEED ZONE SIGNS				
shall only be used along roadways uristiction of the State.				
TRAFFIC CONTROL				
DEVICES				
(Sheet 2 of 3) STANDARD 701901-07				



© Copyright Hanson Professional Services 2017

Hanson Professional Services Inc. 750 Warrenville Road Lisle, II. 60532 phone: 630-990-3800 fax: 630-990-3801 Offices Nationwide www.hanson-inc.com

Illinois Licensed Professional Service Corporation #184-001084



WAUKEGAN NATIONAL AIRPORT WAUKEGAN PORT DISTRICT 2601 Plane Rest Drive Waukegan, Illinois 60087 Telepone: 847.244.0055 Fax: 847.244.3813

REHABILITATE AIRPORT ENTRANCE ROAD (BASE BID) WITH CONSTRUCT SIDEWALK (ADDITIVE ALTERNATES)

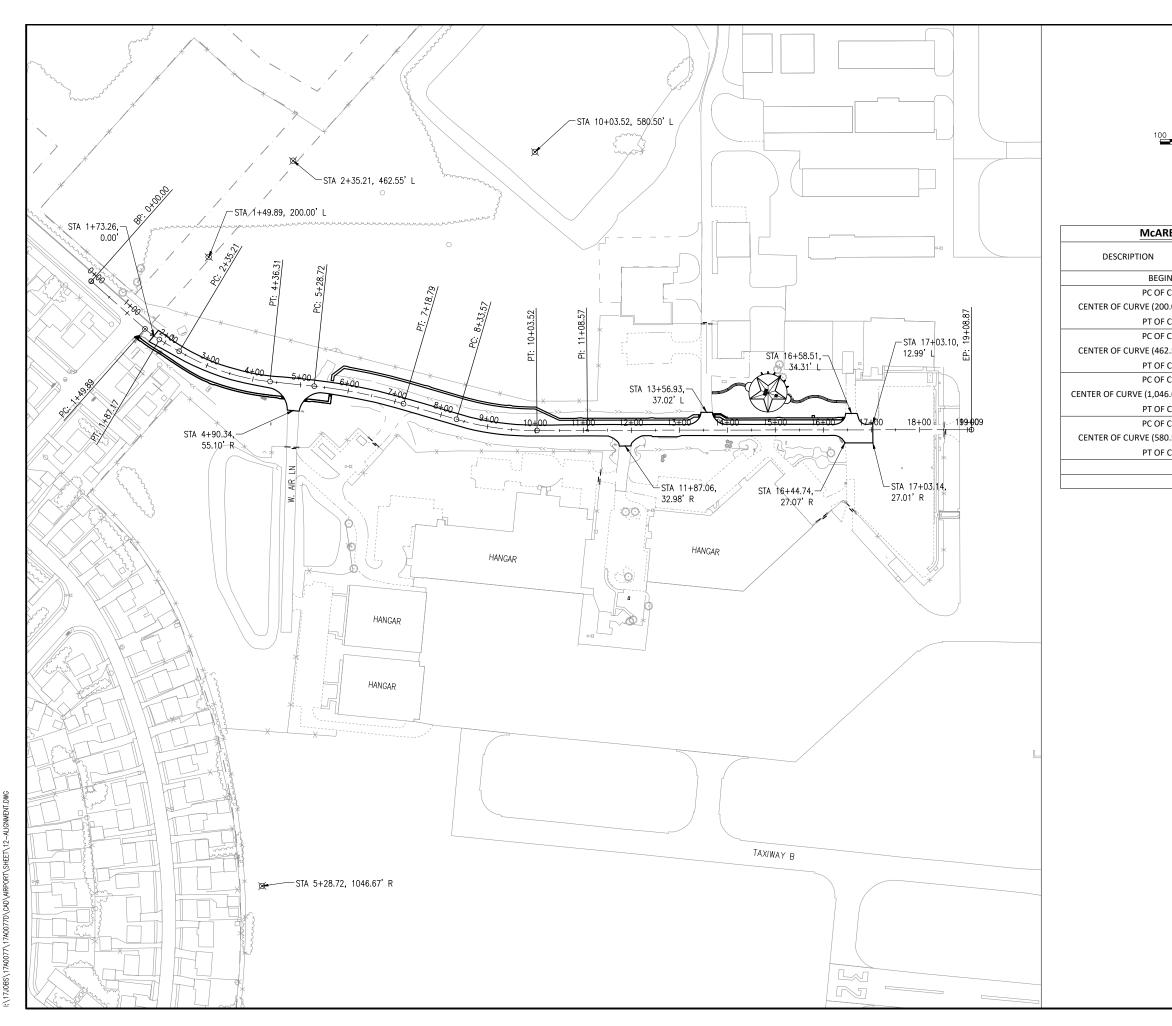
IDA No: UGN-4631

WA073

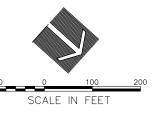
MARK	DATE	DES	CRIPT	ION
WARK	DATE	DES	DRN	REV
ISSUE:				
PROJEC	CT NO: 1	7A007	7	
CAD FIL	.E: 11-TF	RAFFIC	C.DWC	3
DESIGN	BY: LD	Н		
DRAWN	BY: SC	S		
REVIEW	/ED BY:	KMS	10/17	7/18

SHEET TITLE

TRAFFIC CONTROL STANDARDS



NOV 21, 2018 12:06 PM SPITZ01394 I:\17J0BS\17A0077\17A0077D\CAD\AIRPORT\SHEET\12-ALIC



MCAREE ROAD ALIGNMENT DATA						
TION	STATION	PROJECT COORDINATES				
TION	STATION	NORTHING	EASTING			
BEGINNING	0+00.00	2093627.426	1110683.619			
PC OF CURVE	1+49.89	2093777.314	1110682.971			
JRVE (200.00' R)	1+49.89	2093776.450	1110482.973			
PT OF CURVE	1+87.17	2093814.361	1110679.347			
PC OF CURVE	2+35.21	2093861.530	1110670.241			
JRVE (462.55' R)	2+35.21	2093773.851	1110216.077			
PT OF CURVE	4+36.31	2094044.671	1110591.056			
PC OF CURVE	5+28.72	2094119.585	1110536.951			
VE (1,046.67' R)	5+28.72	2094732.402	1111385.463			
PT OF CURVE	7+18.79	2094282.903	1110440.228			
PC OF CURVE	8+33.57	2094386.551	1110390.939			
JRVE (580.50' R)	10+03.52	2094137.251	1109866.697			
PT OF CURVE	10+03.52	2094527.239	1110296.685			
PI	11+08.57	2094605.054	1110226.109			
END	19+08.87	2095200.958	1109691.903			



© Copyright Hanson Professional Services 2017

Hanson Professional Services Inc. 750 Warrenville Road Lisle, IL 60532 phone: 630-990-3800 fax: 630-990-3801 Offices Nationwide www.hanson-inc.com

Illinois Licensed Professional Service Corporation #184-001084




WAUKEGAN NATIONAL AIRPORT WAUKEGAN PORT DISTRICT 2601 Plane Rest Drive Waukegan, Illinois 60087 Telepone: 847.244.0055 Fax: 847.244.3813

REHABILITATE AIRPORT ENTRANCE ROAD (BASE BID) WITH CONSTRUCT SIDEWALK (ADDITIVE ALTERNATES)

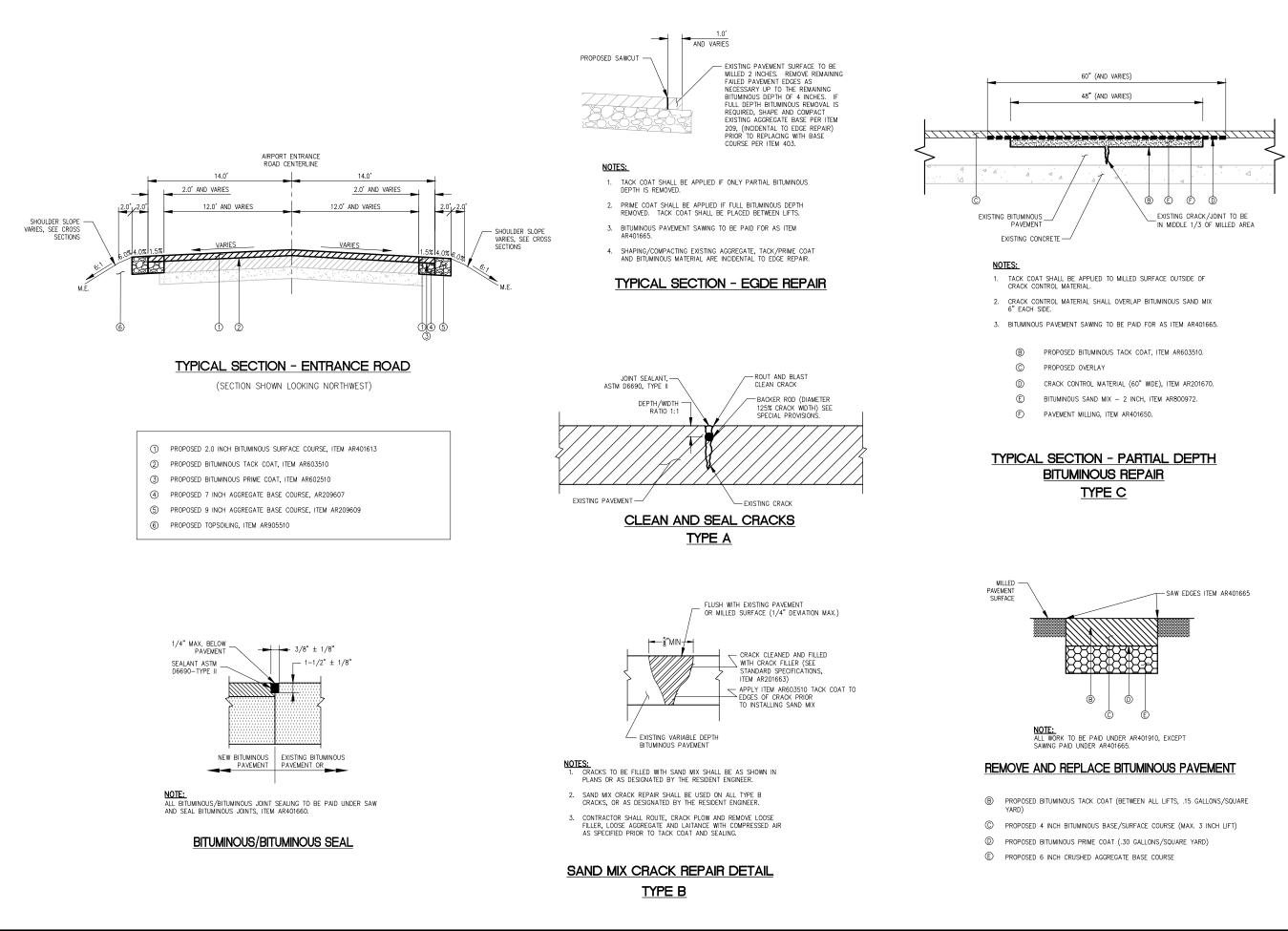
IDA No: UGN-4631

WA073



SHEET TITLE

ALIGNMENT DATA TABLE & PAVEMENT LAYOUT



(2)



© Copyright Hanson Professional Services 2017

Hanson Professional Services Inc. 750 Warrenville Road Lisle, IL 60532 phone: 630-990-3800 fax: 630-990-3801 Offices Nationwide www.hanson-inc.com

Illinois Licensed Professional Service Corporation #184-001084



WAUKEGAN NATIONAL AIRPORT WAUKEGAN PORT DISTRICT 2601 Plane Rest Drive Waukegan, Illinois 60087 Telepone: 847.244.0055 Fax: 847.244.3813

REHABILITATE AIRPORT ENTRANCE ROAD (BASE BID) WITH CONSTRUCT SIDEWALK (ADDITIVE ALTERNATES)

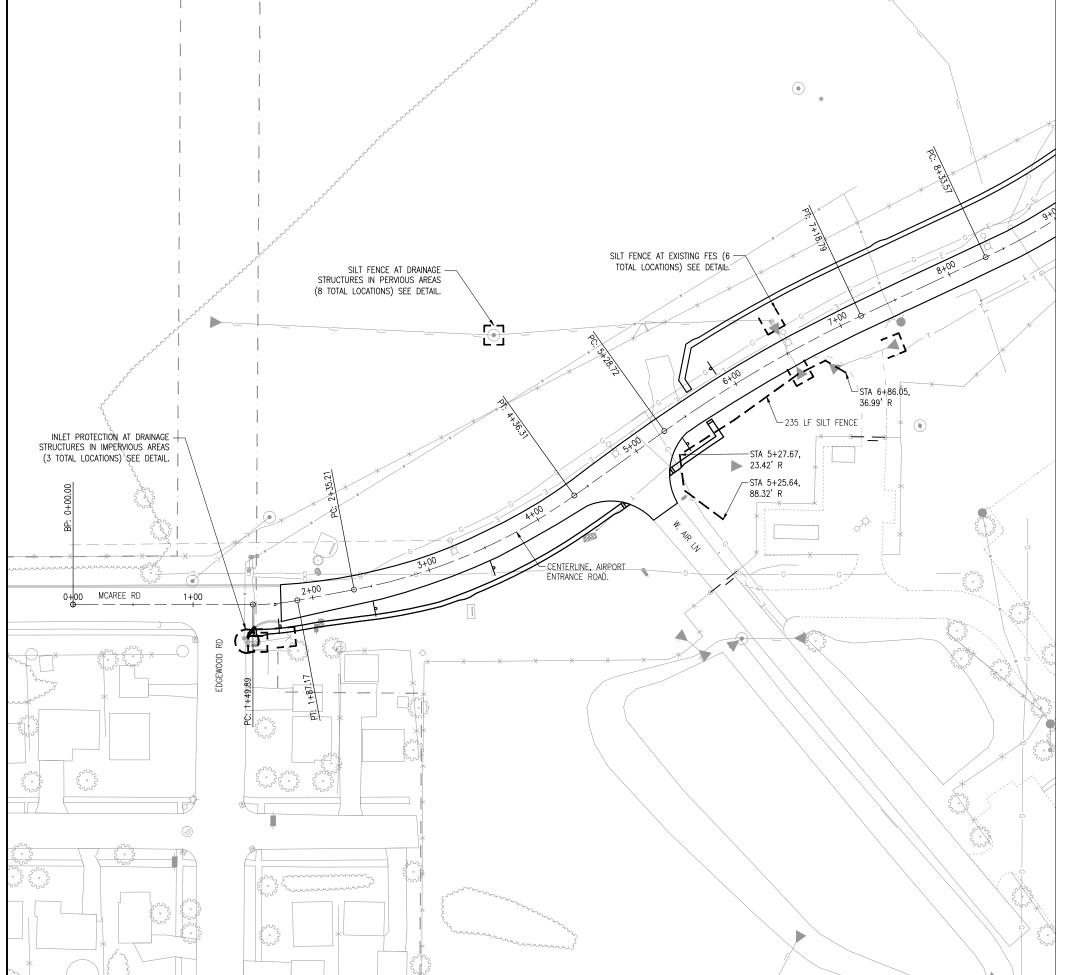
IDA No: UGN-4631

WA073

					1
					1
					1
					1
MARK	DATE	DES	CRIPT	ION	
MARK	DATE	DES	DRN	REV	1
SSUE:					
ROJE	CT NO: 1	7A007	7		
CAD FIL	E: 13-T	/PICA	L SEC	(2).D\	٨
DESIGN	BY: LD	н			-
DRAWN	BY: SC	s			-
REVIEW	/ED BY:	KMS	10/17	7/18	-
					-

SHEET TITLE

TYPICAL SECTION AND PAVEMENT DETAILS



SPITZ01394 077D\CAD\A PM 7 NOV CI LEGEND ノフ くノ _ _

1. INSTALLATION OF SOIL EROSION AND SEDIMENT CONTROL SE/SC MEASURES INCLUDING SELECTIVE VEGETATION REMOVAL FOR SILT FENCE INSTALLATION.

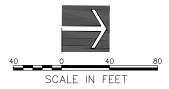
ITEMS.

5. PERMANENT SEED AND PLACE EROSION CONTROL BLANKET IN AREAS AFTER GRADING AS COMPLETED.

7. REMOVE ALL TEMPORARY SE/SC MEASURES AFTER THE SITE IS STABILIZED WITH VEGETATION.

RAINFALL EVENT.

COMPLETION.



- PROPOSED SILT FENCE AT STRUCTURESLLLDLDLDLDD</
 - PROPOSED INLET PROTECTION AT STRUCTURES LOCATED IN IMPERVIOUS AREAS
 - PROPOSED SILT FENCE AT FES

CONSTRUCTION SEQUENCING:

2. SILT FENCE INSTALLATION.

3. SITE WORK INCLUDING EXCAVATION, PAVING AND DRAINAGE

4. GRADE AS SHOWN IN PLANS.

6. PERMANENTLY STABILIZE AREAS.

NOTES: SOIL EROSION AND SEDIMENT CONTROL MAINTENANCE MUST OCCUR, AT A MINIMUM, EVERY WEEK OR AFTER EVERY 1/2 INCH OR GREATER

CONTRACTOR IS RESPONSIBLE FOR ALL SITE MAINTENANCE UNTIL THE SITE IS TURNED OVER. THIS INCLUDES MOWING WHERE VEGETATION HAS BEGUN TO GROW BEFORE SUBSTANTIAL



© Copyright Hanson Professional Services 2017

Hanson Professional Services Inc. 750 Warrenville Road Lisle, IL 60532 phone: 630-990-3800 fax: 630-990-3801 Offices Nationwide www.hanson-inc.com

Illinois Licensed Professional Service Corporation #184-001084




WAUKEGAN NATIONAL AIRPORT WAUKEGAN PORT DISTRICT 2601 Plane Rest Drive Waukegan, Illinois 60087 Telepone: 847.244.0055 Fax: 847.244.3813

REHABILITATE AIRPORT ENTRANCE ROAD (BASE BID) WITH CONSTRUCT SIDEWALK (ADDITIVE ALTERNATES)

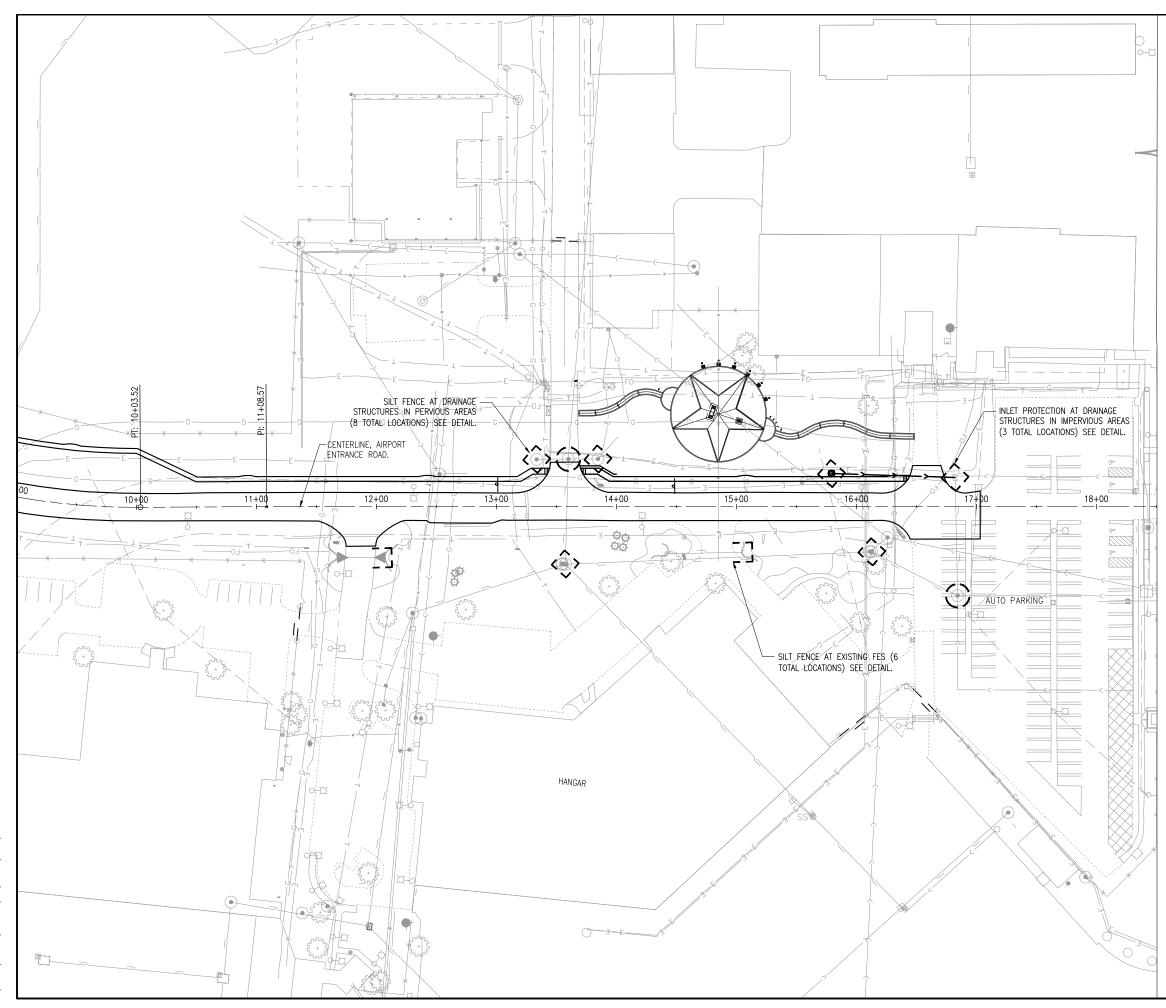
IDA No: UGN-4631

WA073




SHEET TITLE

STORM WATER POLLUTION PREVENTION PLAN



NOV 21, 2018 12:09 PM SPITZ01394 I:\17J0BS\17A0077\17A0077D\CAD\AIRPORT\SHEET\14-5





© Copyright Hanson Professional Services 2017

Hanson Professional Services Inc. 750 Warrenville Road Lisle, IL 60532 phone: 630-990-3800 fax: 630-990-3801 Offices Nationwide www.hanson-inc.com

Illinois Licensed Professional Service Corporation #184-001084




WAUKEGAN NATIONAL AIRPORT WAUKEGAN PORT DISTRICT 2601 Plane Rest Drive Waukegan, Illinois 60087 Telepone: 847.244.0055 Fax: 847.244.3813

REHABILITATE AIRPORT ENTRANCE ROAD (BASE BID) WITH CONSTRUCT SIDEWALK (ADDITIVE ALTERNATES)

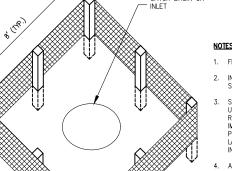
IDA No: UGN-4631

WA073



SHEET TITLE

STORM WATER POLLUTION PREVENTION PLAN



INSTALLATION: 1. REMOVE GRATE

3. REPLACE GRATE

3. INLET BASKET IS AVAILABLE TO FIT ROUND, RECTANGULAR, BEEHIVE OR CURB INLET CASTINGS.

5. FILTER FABRIC SHALL HAVE A GRAB TENSILE STRENGTH OF A LEAST 100 LBS FOR NON WOVEN.

9. PAYMENT FOR INLET PROTECTION MAINTENANCE SHALL BE INCIDENTAL TO INLET PROTECTION

4. FILTER FABRIC SHALL HAVE AN APPARENT OPENING SIZE (AOS) OF AT LEAST 70 SIEVE FOR NONWOVEN

6. POLYESTER OUTER REINFORCEMENT BAG SHALL HAVE FABRIC WITH A WEIGHT OF 4.55 OZ/SQYD +/- 15 PERCENT.

INLET PROTECTION AT MANHOLES IN IMPERVIOUS AREAS

CATCH BASIN OR

NOTES:

CONCRETE STRUCTURE

2. DROP FLEXSTORM INLET FILTER ONTO LOAD BEARING LIP OF CASTING OR

FILTER FABRIC INLET PROTECTION SHALL CONSIST OF INLET BASKET AND FABRIC INSERT, FLEXSTORM CATCH-IT BY ADVANCED DRAINAGE SYSTEMS, FLOGARD TEMPORARY INLET FILTER BY OLDCASTLE, OR APPROVED EQUAL.

2. DEVICE SHALL BE EQUIPPED WITH AN OVERFLOW FEATURE SO DRAINAGE TO INLET IS NOT COMPLETELY BLOCKED IF DEVICE IS FULL OF SILT.

FRAME CONSTRUCTION SHALL HAVE A TENSILE STRENGTH OF AT LEAST 58,000 PSI AND A YIELD STRENGTH OF AT LEAST 36,000

MAINTENANCE SHALL BE PERFORMED AS NEEDED. REMOVE SILT FROM FABRIC INSERT WHEN 50% OF CAPACITY IS REACHED. REMOVE SILT FROM INTERIOR AND EXTERIOR OF INLET DAM WHEN 50% OF DAM HEIGHT IS REACHED.

- NOTES: 1. FILTER FABRIC SHALL BE EMBEDDED 8" INTO THE SOIL
- 2. INSPECTION SHALL BE FREQUENT AND REPAIR/REPLACEMENT SHALL BE MADE PROMPTLY AS NEEDED.
- SILT FENCE SHALL BE REMOVED WHEN IT HAS SERVED ITS USEFULNESS AT THE DIRECTION OF THE AIRPORT REPRESENTATIVE OR OWNER SO AS NOT TO BLOCK OR IMPEDE STORM FLOW OR DRAINAGE. CONTRACTOR SHALL PLACE SEED AND MULCH AROUND STRUCTURES PER LANDSCAPING PLAN. COST OF REMOVAL SHALL B
- INCLUDED IN THE CONTRACT UNIT PRICE FOR SILT FENCE
- AREAS DISTURBED OUTSIDE OF CONSTRUCTION LIMITS DURING PLACEMENT OF INLET PROTECTION TO BE RE-GRADED, SEEDED AND MULCHED, COST INCIDENTAL TO
- 5. FENCE AND POSTS SHALL BE REMOVED WHEN DIRECTED AT PROJECT END.
- 6. PAID UNDER AR156510 SILT FENCE

SILT FENCE AT MANHOLES IN PERVIOUS AREAS

WIRE AND FILTER FABRIC

- FENCE POST SHALL BE EITHER STEEL "T" LINE POST OR HARDWOOD POST WITH A MINIMUM SECTIONAL AREA OF 2.0 SQUARE INCHES. A CARPENTER'S (NOMINAL) 2"x2" POST WILL MEET SPECIFICATIONS.
- 2. TOP AND BOTTOM WIRE OF WIRE FABRIC SHALL BE MINIMUM GAGE NO. 9. INTERMEDIATE WIRES OF THE WIRE FABRIC SHALL BE MINIMUM GAGE NO. 11.
- WIRE FABRIC SHALL BE SECURELY FASTENED TO FENCE POSTS WITH NO. 9 GAGE WIRE MINIMUM. FOUR (4) FASTENERS PER POST REQUIRED.
- FILTER FABRIC SHALL BE SECURELY FASTENED TO WIRE FABRIC AND POSTS WITH TIES OR STAPLES SPACED AT 12" APART AT THE TOP, MIDDLE AND BOTTOM.
- 5. WHEN TWO SECTIONS OF FILTER FABRIC MEET, THEY SHALL BE OVERLAPPED BY 6" AND FOLDED AND ATTACHED TO THE WIRE FABRIC AT A POST.
- 6. FILTER FABRIC SHALL BE IN ACCORDANCE WITH SPECIAL PROVISIONS WITH APPARENT OPENING SIZE (AOS) OF AT LEAST 40 FOR NONWOVEN AND WOVEN (OR MAXIMUM OF 0.60mm) THE FABRIC MUST MEET THE APPLICABLE STANDARDS OF AASHTO 288-00 (Article IV, Section B.1.;1.f.i, AS AMENDED), OR EQUIVALENT.
- 7. A MAXIMUM OF 5 FEET IS USED FOR POST-TO-POST SPACING.
- 8. SOIL DISTURBANCE SHALL BE CONDUCTED IN SUCH A MANNER AS TO MINIMIZE EROSION. SOIL STABILIZATION MEASURES SHALL CONSIDER THE TIME OF YEAR, SITE CONDITIONS AND THE USE OF TEMPORARY OR PERMANENT MEASURES.
- 9. ALL STORM SEWERS THAT ARE OR WILL BE FUNCTIONING DURING CONSTRUCTION SHALL BE PROTECTED BY AN APPROPRIATE SEDIMENT CONTROL MEASURE.
- 10. SILT FENCE SHALL BE INSTALLED PRIOR TO ANY GRADING WORK IN THE AREA TO BE PROTECTED. PERIODIC INSPECTION SHALL BE PERFORMED AND REQUIRED MAINTENANCE SHALL BE PROVIDED AFTER EACH RAIN EVENT.
- 11. MAINTENANCE SHALL BE PERFORMED AS NEEDED AND MATERIAL REMOVED AND REPLACED WHEN BULGES DEVELOP IN THE SILT FENCE.
- 12. IF DEWATERING SERVICES ARE USED, ADJOINING PROPERTIES AND DISCHARGE LOCATIONS SHALL BE PROTECTED FROM EROSION. DISCHARGES SHALL BE ROUTED THROUGH AN EFFECTIVE SEDIMENT CONTROL MEASURE (E.G. SEDIMENT TRAP, SEDIMENT BASIN, OR OTHER APPROPRIATE
- 13. FENCE POSTS SHALL BE REMOVED WHEN DIRECTED AT PROJECT END.
- 14. THE EROSION CONTROL MEASURES INDICATED ON THE PLANS ARE THE MINIMUM REQUIREMENTS. ADDITIONAL MEASURES MAY BE REQUIRED, AS DIRECTED BY THE ENGINEER OR GOVERNING AGENCY.

SEDIMENTATION AND EROSION CONTROL NOTES:

- AREAS
- EQUIVALENT PRECIPITATION.
- CONTROL MEASURES
- E. TEMPORARY DIVERSIONS SHALL BE CONSTRUCTED AS NECESSARY TO DIRECT ALL RUNOFF FROM HYDROLOGICALLY DISTURBED AREAS TO AN APPROPRIATE SEDIMENT TRAP OR BASIN.
- G. ALL STOCKPILES SHALL HAVE APPROPRIATE MEASURES TO PREVENT EROSION. STOCKPILES SHALL NOT BE PLACED IN FLOOD PRONE AREAS OR WETLANDS AND DESIGNATED BUFFERS.
- I. APPROPRIATE EROSION CONTROL BLANKET SHALL BE INSTALLED ON ALL INTERIOR DETENTION BASIN SIDE SLOPES BETWEEN THE NORMAL WATER LEVEL AND HIGH WATER LEVEL.
- CONTROL MEASURE.
- OF DEWATERING ACTIVITIES.

- ACHIEVED OR AFTER THE TEMPORARY MEASURES ARE NO LONGER NEEDED.
- REQUIRED, AS DIRECTED BY THE ENGINEER, ENFORCEMENT OFFICER, OR OTHER GOVERNING AGENCY.

STORM WATER POLLUTION PREVENTION NOTES

THE CONTRACTOR SHALL IMPLEMENT ALL PROVISIONS OF THE CONTRACT DOCUMENTS TO ASSURE THAT STORM WATER POLLUTION PREVENTION ITEMS ARE CONSTRUCTED AND MAINTAINED IN A TIMELY MANNER. SEDIMENTATION MUST NOT BE TRANSPORTED OFF THE CONSTRUCTION SITE. PERMANENT DRAINAGE FEATURES AND VEGETATIVE MEASURES SHALL BE PROVIDED AS SOON AS POSSIBLE.

THE MAINTENANCE OF ALL STORM WATER POLLUTION PREVENTION MEASURES IS INCIDENTAL TO THE ASSOCIATED ITEM.

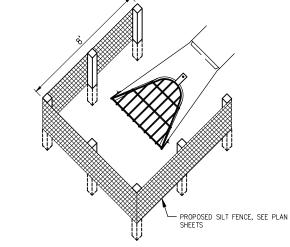
POLLUTION PREVENTION MEASURES

THE CONTRACTOR SHALL BE REQUIRED TO IMPLEMENT AND MAINTAIN STORM WATER POLLUTION PREVENTION PRACTICES AND MEASURES PRIOR TO THE STRIPPING OF EXISTING VEGETATION WHEREVER POSSIBLE AND AS SOON AS CONSTRUCTION PERMITS IN OTHER AREAS. POLILITION CONTROL MEASURES STALL BE IN ACCORDANCE WITH THE CONTRACT DOCUMENTS, INCLUDING THESE CONSTRUCTION PERMISS IN OTHER AREAS. POLLUTION CONTROL MEASURES SOL AND AS SOUN AS CONSTRUCTION PLANS, AND WITH STANDARDS AND SPECIFICATIONS FOR SOLL REGISTOR AND SEDIMENT CONTROL, ILLINOIS ENVIRONMENTAL PROTECTION AGENCY, CURRENT ISSUE. THE CONTRACTOR SHALL ADJUST HIS OPERATIONS AND IMPLEMENT POLLUTION CONTROL MEASURES SO THAT NO RUNOFF FROM STRIPPED AREAS WILL LEAVE THE CONSTRUCTION SITE OTHER AND AS TO THE POLLUTION CONTROL MEASURES FOR THE POLLUTION CONTROL MEASURES SO THAT NO RUNOFF FROM STRIPPED AREAS WILL LEAVE THE CONSTRUCTION SITE OTHER AND AS TO THE POLLUTION CONTROL MEASURES FOR THE POLLUTION CONTROL FOR THAN THROUGH SEDIMENT TRAPS OR OTHER SUITABLE CONTROL MEASURES.

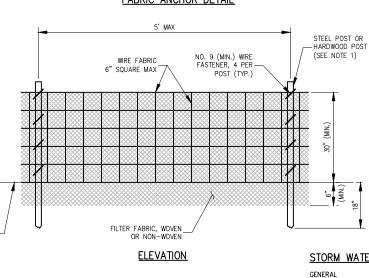
POLLUTION CONTROL ITEMS SHALL BE PROVIDED AS NOTED ON THE STORM WATER POLLUTION PREVENTION PLAN AND IN THE STORM WATER POLLUTION PERVENTION DETAILS AND AS DIRECTED BY THE ENGINEER. THE LIMITS OF SUCH MEASURES SHALL BE STAKED BY THE CONTRACTOR PRIOR TO THE COMMENCEMENT OF CONSTRUCTION. SUCH LIMITS MAY BE ADJUSTED BY THE ENGINEER TO ACCOUNT FOR ACTUAL SITE CONTRACTOR PRIOR TO THE COMMENCEMENT OF CONSTRUCTION. SUCH LIMITS MAY BE ADJUSTED BY THE ENGINEER TO ACCOUNT FOR ACTUAL SITE CONTRACTOR PRIOR TO THE CONSTRUCTION. ADDITIONAL COMPENSATION FOR MEASURES EXCEEDING THE PLAN QUANTITIES WILL BE PAID FOR AT THE CONTRACT UNIT PRICE FOR EACH ITEM

THE CONTRACTOR IS TO MAINTAIN AND ADJUST, REPAIR OR REPLACE ALL POLLUTION PREVENTION MEASURES AS REQUIRED OR AS DIRECTED BY THE ENGINEER UNTIL PERMANENT VEGETATION HAS BEEN ESTABLISHED. MAINTENANCE OF POLLUTION CONTROL MEASURES IS TO BE PROVIDED AT NO ADDITIONAL COST TO THE CONTRACT.

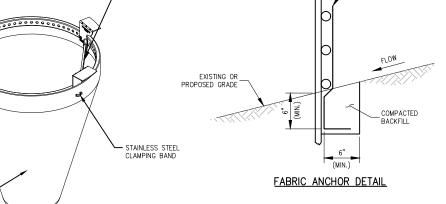
ADDITIONAL STORMWATER POLLUTION PREVENTION MEASURES ARE EXISTING ON SITE LOCATED AT DRAINAGE FACILITIES AND ALONG THE PROPERTY LINE



SILT FENCE PLACEMENT AT FLARED END SECTIONS (FES)



FILTER FABRI



11 GAUGE STEEL SUSPENSION SYSTEM

INLET FILTER

LIFT HANDLES

EXISTING OF

PROPOSED GRADE

NOTES:

STANDARD 2"

2-PLY REPLACEABLE SEDIMENT BAGS WITH GEOTEXTILE FILTER FABRIC

OVERFLOW AREA

A. SEDIMENT CONTROL MEASURES SHALL BE INSTALLED PRIOR TO THE COMMENCEMENT OF HYDROLOGIC DISTURBANCE OF UPLAND

B. FOR THOSE DEVELOPMENTS THAT REQUIRE A DESIGNATED EROSION CONTROL INSPECTOR (DECI), INSPECTIONS AND DOCUMENTATION SHALL BE PERFORMED, AT A MINIMUM:
 UPON COMPLETION OF SEDIMENT AND RUNOFF CONTROL MEASURES (INCLUDING PERIMETER CONTROLS AND DIVERSIONS), PRIOR TO PROCEEDING WITH ANY OTHER EARTH DISTURBANCE OR GRADING.
 AFTER EVERY SEVEN (2) CALENDAR DAYS OR STORM EVENT WITH GREATER THAN 0.5 INCH OF RAINFALL OR LIQUID

C. SOIL DISTURBANCE SHALL BE CONDUCTED IN SUCH A MANNER AS TO MINIMIZE EROSION. IF STRIPPING, CLEARING, GRADING, OR LANDSCAPING ARE TO BE DONE IN PHASES, THE PERMITTEE SHALL PLAN FOR APPROPRIATE SOIL EROSION AND SEDIMENT

D. A STABILIZED MAT OF CRUSHED STONE MEETING IDOT GRADATION CA-01 UNDERLAIN WITH FILTER FABRIC AND IN ACCORDANCE WITH THE ILLINOIS URBAN MANUAL, OR OTHER APPROPRIATE MEASURE(S) AS APPROVED BY THE ENFORCEMENT OFFICER, SHALL BE INSTALLED AT ANY POINT WHERE TRAFFIC WILL BE ENTERING OR LEAVING A CONSTRUCTION SITE. SEDIMENT OR SOIL REACHING AN IMPROVED PUBLIC RIGHT OF WAY, STREET, ALLEY OR PARKING AREA SHALL BE REMOVED BY SCRAPING OR STREET CLEANING AS ACCUMULATIONS WARRANT AND TRANSPORTED TO A CONTROLLED SEDIMENT DISPOSAL AREA.

F. DISTURBED AREAS SHALL BE STABILIZED WITH TEMPORARY OR PERMANENT MEASURES WITHIN SEVEN (7) CALENDAR DAYS FOLLOWING THE END OF ACTIVE HYDROLOGIC DISTURBANCE OR REDISTURBANCE.

H. SLOPES STEEPER THAN 3H:1V SHALL BE STABILIZED WITH APPROPRIATE MEASURES AS APPROVED BY THE ENFORCEMENT OFFICER.

J. STORM SEWERS THAT ARE OR WILL BE FUNCTIONING DURING CONSTRUCTION SHALL BE PROTECTED BY AN APPROPRIATE SEDIMENT

K. IF DEWATERING SERVICES ARE USED, ADJOINING PROPERTIES AND DISCHARGE LOCATIONS SHALL BE PROTECTED FROM EROSION AD SEDMENTATION. DISCHARGES SHALL BE ROUTED THROUGH AN APPROVED ANIONIC POLYMER DEWATERING SYSTEM OR A SIMILAR MEASURE AS APPROVED BY THE ENFORCEMENT OFFICER. DEWATERING SYSTEMS SHOULD BE INSPECTED DAILY DURING OPERATIONAL PERIODS. THE ENFORCEMENT OFFICER, OR APPROVED REPRESENTATIVE, MUST BE PRESENT AT THE COMMENCEMENT

L. IF INSTALLED SOIL EROSION AND SEDIMENT CONTROL MEASURES DO NOT MINIMIZE SEDIMENT LEAVING THE DEVELOPMENT SITE, ADDITIONAL MEASURES SUCH AS ANIONIC POLYMERS OR FILTRATION SYSTEMS MAY BE REQUIRED BY THE ENFORCEMENT OFFICER.

M. ALL TEMPORARY AND PERMANENT EROSION CONTROL MEASURES MUST BE MAINTAINED AND REPAIRED AS NEEDED. THE PROPERTY OWNER SHALL BE ULTIMATELY RESPONSIBLE FOR MAINTENANCE AND REPAIR.

N. ALL TEMPORARY SEDIMENT CONTROL MEASURES SHALL BE REMOVED WITHIN 30 DAYS AFTER FINAL SITE STABILIZATION IS

O. THE EROSION CONTROL MEASURES INDICATED ON THE PLANS ARE THE MINIMUM REQUIREMENTS. ADDITIONAL MEASURES MAY BE



Copyright Hanson Professional Services 20

Hanson Professional Services Inc. 750 Warrenville Road Lisle, IL 60532 phone: 630-990-3800 fax: 630-990-3801 Offices Nationwide www.hanson-inc.con

Illinois Licensed Professional Service Corporation #184-001084



WAUKEGAN NATIONAL AIRPORT WAUKEGAN PORT DISTRICT 2601 Plane Rest Drive Waukegan, Illinois 60087 Telepone: 847.244.0055 Fax: 847.244.3813

REHABILITATE AIRPORT ENTRANCE ROAD (BASE BID) WITH CONSTRUCT SIDEWALK (ADDITIVE ALTERNATES)

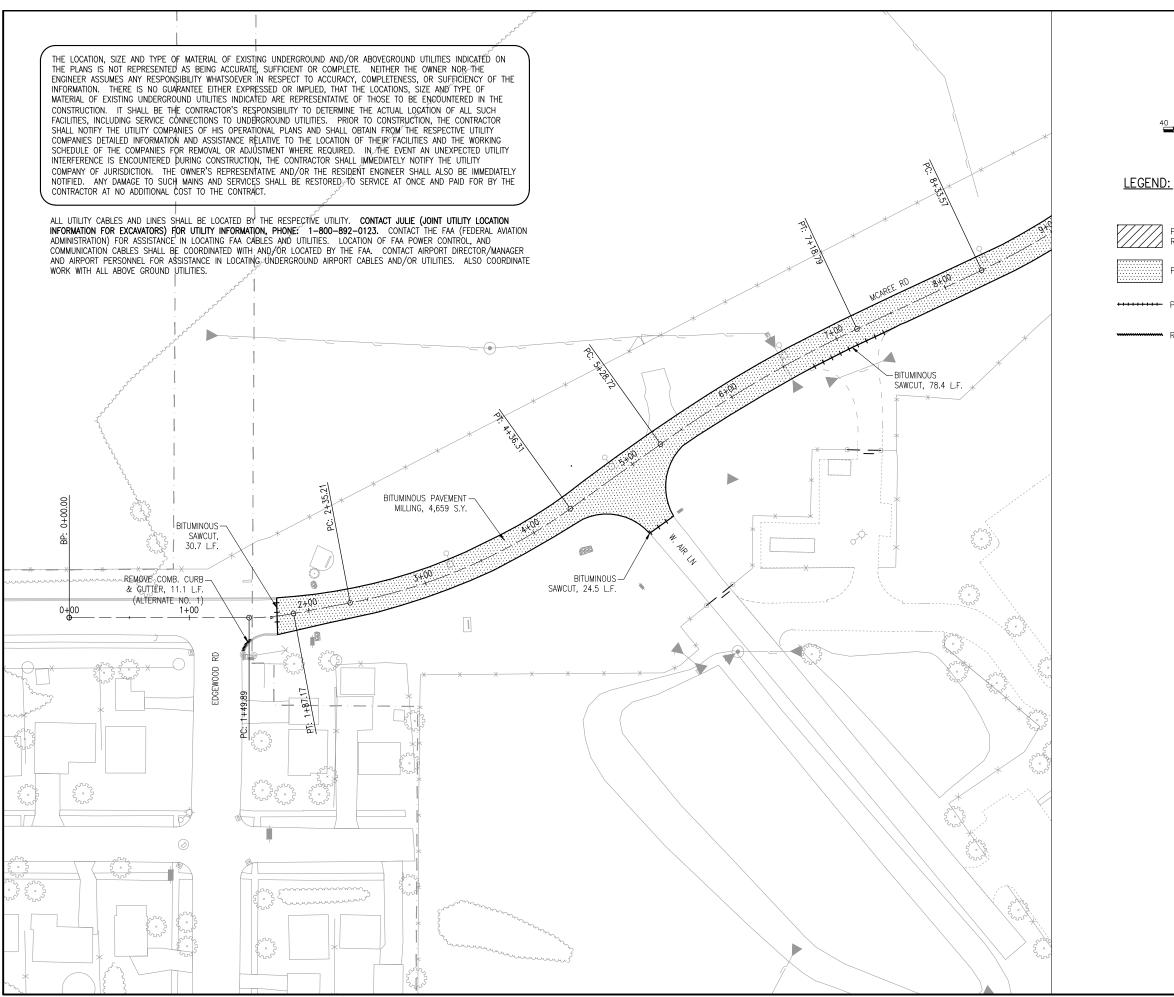
IDA No: UGN-4631

WA073

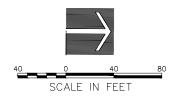
MARK	DATE	DES	CRIPT	ION
WIARK	DATE	DES	DRN	REV
ISSUE:				
PROJEC	CT NO: 1	7A007	7	
CAD FIL	.E: 16-S\	NPPP	DET.D	DWG
DESIGN	BY: LD	н		
DRAWN	BY: SC	S		
REVIEW	/ED BY:	KMS	10/17	7/18

SHEET TITLE

SWPPP DETAILS



PM No I





PROPOSED REMOVE AND REPLACE BITUMINOUS PAVEMENT

PROPOSED MILLING

++++++++++ PROPOSED BITUMINOUS PAVEMENT SAWING

REMOVE COMB. CURB & GUTTER



© Copyright Hanson Professional Services 201

Hanson Professional Services Inc. 750 Warrenville Road Lisle, IL 60532 phone: 630-990-3800 fax: 630-990-3801 Offices Nationwide www.hanson-inc.com

Illinois Licensed Professional Service Corporation #184-001084




WAUKEGAN NATIONAL AIRPORT WAUKEGAN PORT DISTRICT 2601 Plane Rest Drive Waukegan, Illinois 60087 Telepone: 847.244.0055 Fax: 847.244.3813

REHABILITATE AIRPORT ENTRANCE ROAD (BASE BID) WITH CONSTRUCT SIDEWALK (ADDITIVE ALTERNATES)

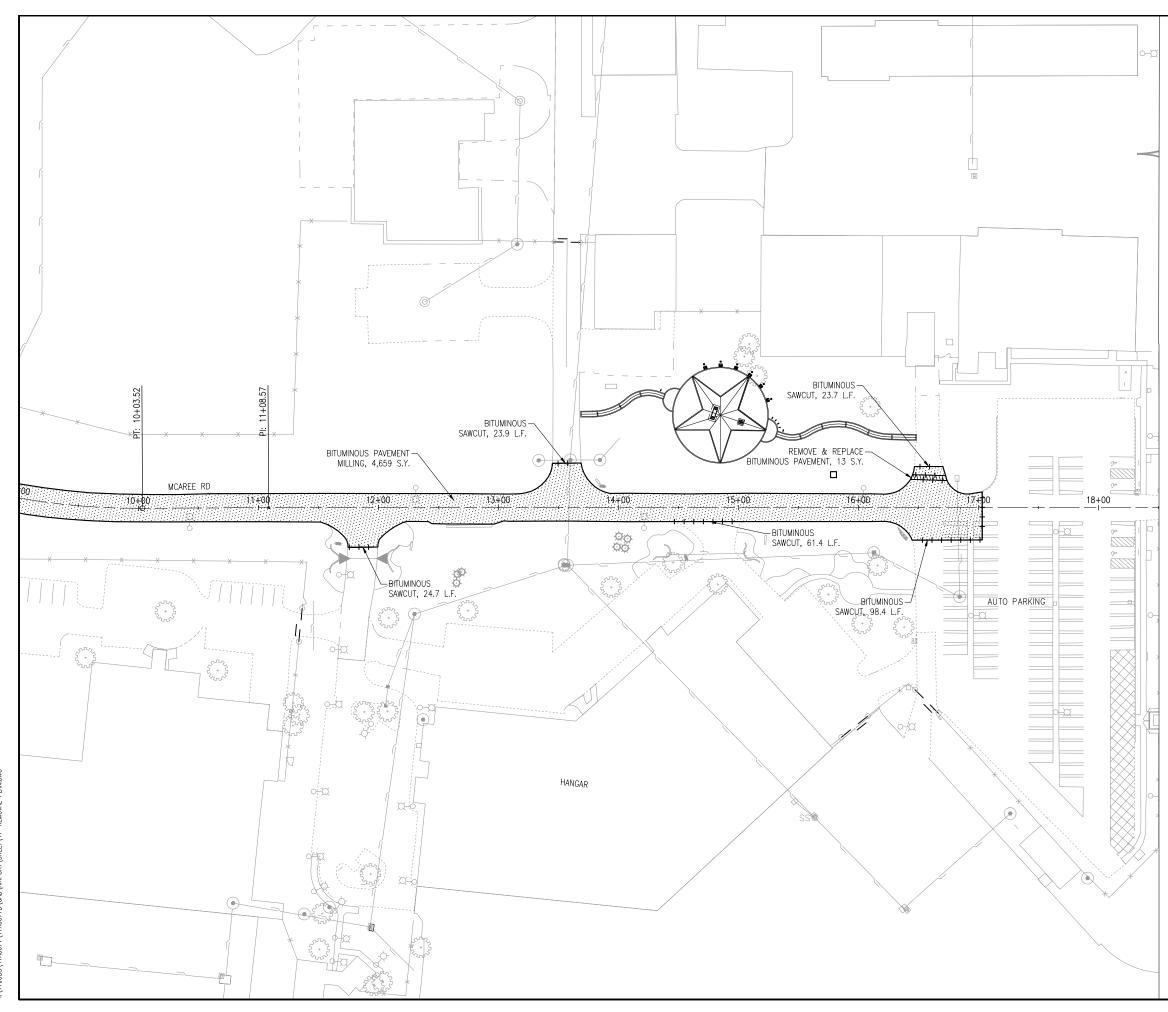
IDA No: UGN-4631

WA073



SHEET TITLE

REMOVAL PLAN





SEE LEGEND, SHEET 17



© Copyright Hanson Professional Services 2017

Hanson Professional Services Inc. 750 Warrenville Road Lisle, IL 60532 phone: 630-990-3800 fax: 630-990-3801 Offices Nationwide www.hanson-inc.com

Illinois Licensed Professional Service Corporation #184-001084



WAUKEGAN NATIONAL AIRPORT WAUKEGAN PORT DISTRICT 2601 Plane Rest Drive Waukegan, Illinois 60087 Telepone: 847.244.0055 Fax: 847.244.3813

REHABILITATE AIRPORT ENTRANCE ROAD (BASE BID) WITH CONSTRUCT SIDEWALK (ADDITIVE ALTERNATES)

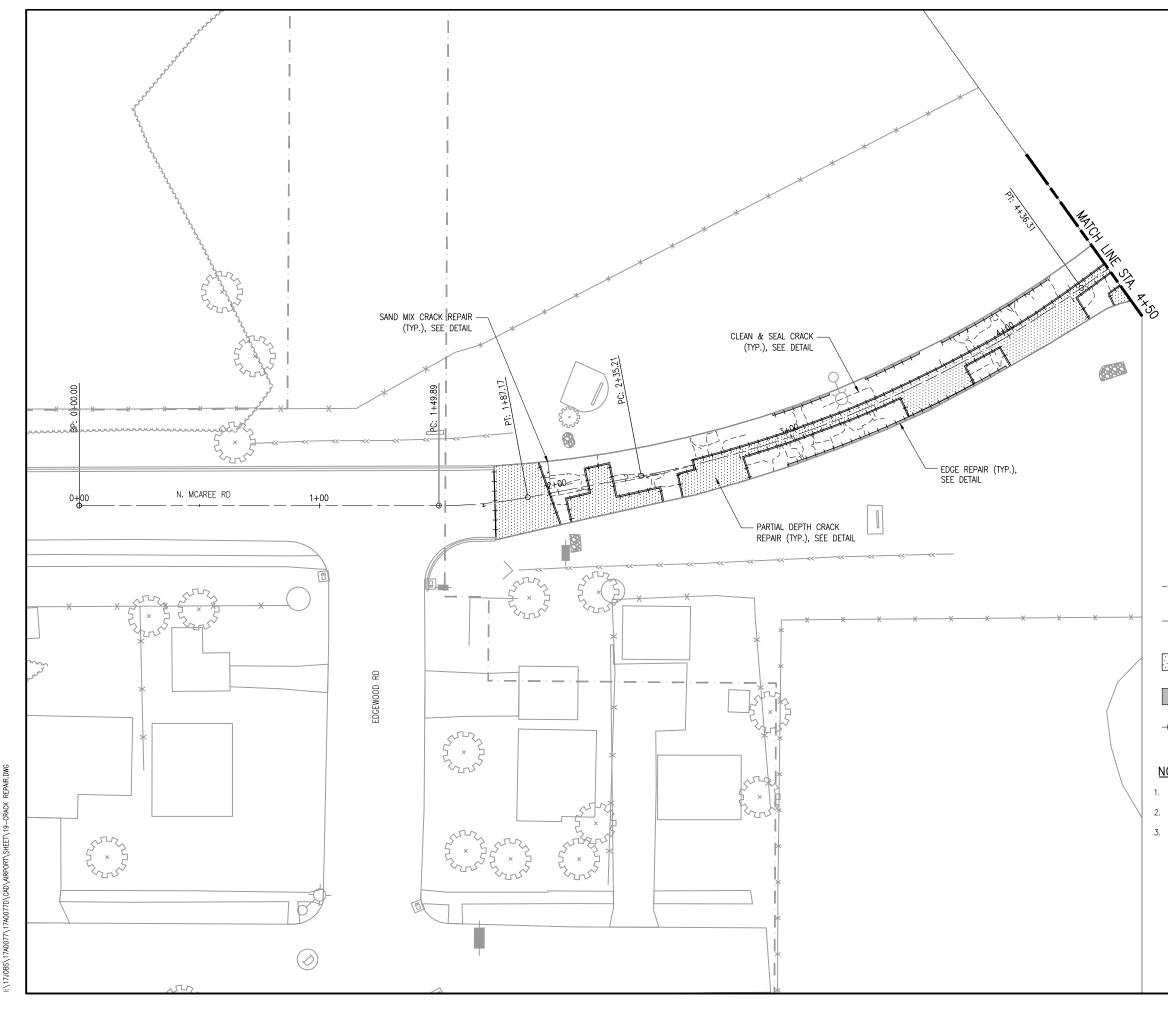
IDA No: UGN-4631

WA073

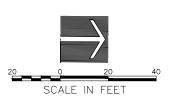


SHEET TITLE

REMOVAL PLAN



5 PM SPITZ01394 17A0077D\CAD\AI 18 12:13 17A0077\1 21, 201 JOBS\17 NOV ::



LEGEND

---- CLEAN AND SEAL, TYPE A CRACK

SAND MIX AND CRACK REPAIR, TYPE B CRACK

PARTIAL DEPTH REPAIR, TYPE C CRACK AND ALLIGATOR CRACKING AREAS

PAVEMENT EDGE REPAIR

<u>NOTES</u>

1. FOR ALIGNMENT DATA TABLE SEE SHEET 12.

2. FOR CRACK REPAIR DETAILS SEE SHEET 13.

3. THE WORK QUANTITIES FOR AR201661 CLEAN AND SEAL BITUMINOUS CRACKS AND AR201663 SAND MIX CRACK REPAIR ASSUME THAT 90 PERCENT OF THE TYPE A CRACKS AND 50 PERCENT OF THE TYPE B CRACKS ARE ELIMINATED DURING THE 2 INCH SURFACE REMOVAL UNDER ITEM AR401650. THE ACTUAL LOCATION AND QUANTITY OF CRACKS TO BE REPAIRED SHALL BE DETERMINED BY THE RESIDENT ENGINEER AFTER MILLING OPERATIONS. CONTRACTOR SHALL PERFORM THE WORK AS DIRECTED BY THE RESIDENT ENGINEER AND SHALL NOT BE ENTITLED TO OR MAKE ANY CLAIM FOR ADDITIONAL COMPENSATION IF THE ACTUAL QUANTITY PERFORMED IS MORE OR LESS THAN THE BID QUANTITY ESTIMATED FOR EACH REPAIR ITEM.



© Copyright Hanson Professional Services 2017

Hanson Professional Services Inc. 750 Warrenville Road Lisle, IL 60532 phone: 630-990-3800 fax: 630-990-3801 Offices Nationwide www.hanson-inc.com

Illinois Licensed Professional Service Corporation #184-001084




WAUKEGAN NATIONAL AIRPORT WAUKEGAN PORT DISTRICT 2601 Plane Rest Drive Waukegan, Illinois 60087 Telepone: 847.244.0055 Fax: 847.244.3813

REHABILITATE AIRPORT ENTRANCE ROAD (BASE BID) WITH CONSTRUCT SIDEWALK (ADDITIVE ALTERNATES)

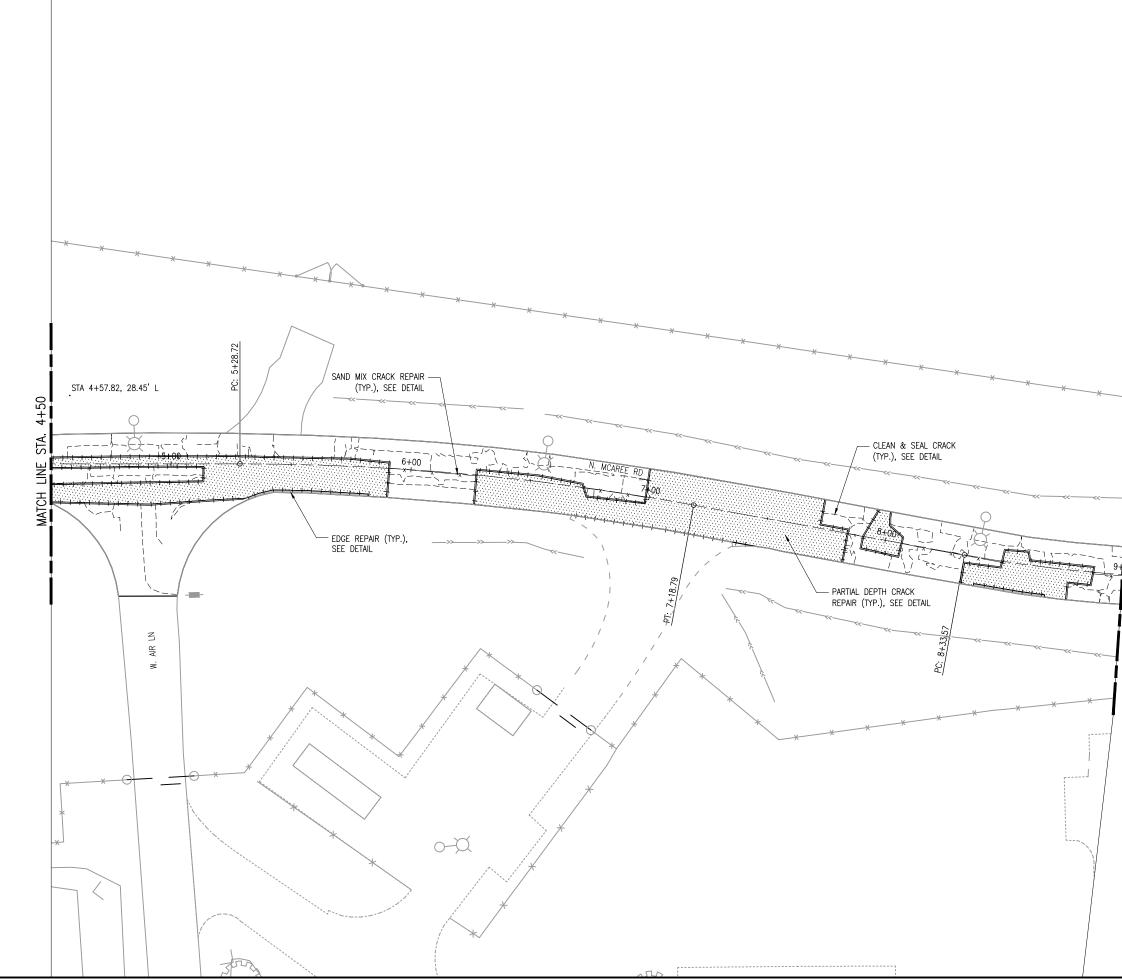
IDA No: UGN-4631

WA073



SHEET TITLE

CRACK REPAIR PLAN STA. 1+00 - 4+50





FOR NOTES AND LEGEND, SEE SHEET 19.



© Copyright Hanson Professional Services 2017

Hanson Professional Services Inc. 750 Warrenville Road Lisle, IL 60532 phone: 630-990-3800 fax: 630-990-3801 Offices Nationwide www.hanson-inc.com

Illinois Licensed Professional Service Corporation #184-001084



WAUKEGAN NATIONAL AIRPORT WAUKEGAN PORT DISTRICT 2601 Plane Rest Drive Waukegan, Illinois 60087 Telepone: 847.244.0055 Fax: 847.244.3813

REHABILITATE AIRPORT ENTRANCE ROAD (BASE BID) WITH CONSTRUCT SIDEWALK (ADDITIVE ALTERNATES)

IDA No: UGN-4631

WA073

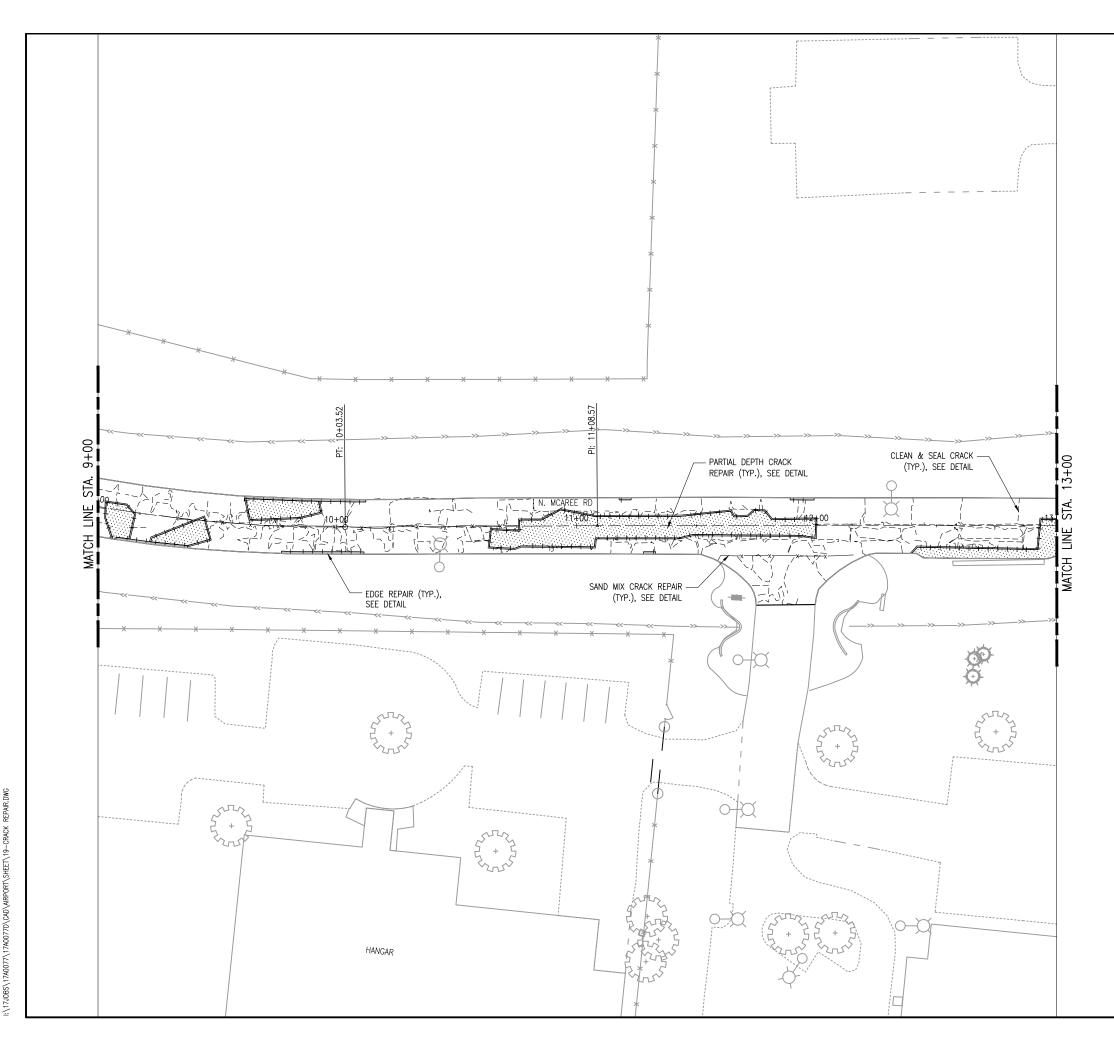
 MARK
 DATE
 DESCRIPTION

 MARK
 DATE
 DESCRIPTION

 DESCRIPTION
 DESCRIPARIN

SHEET TITLE

CRACK REPAIR PLAN STA. 4+50 - 9+00



NOV 21, 2018 12:14 PM SPIT201394 I:\17J0BS\17A0077\17A0077D\CAD\AIRPORT\SHEET\19-CRACK R



FOR NOTES AND LEGEND, SEE SHEET 19.



© Copyright Hanson Professional Services 2017

Hanson Professional Services Inc. 750 Warrenville Road Lisle, IL 60532 phone: 630-990-3800 fax: 630-990-3801 Offices Nationwide www.hanson-inc.com

Illinois Licensed Professional Service Corporation #184-001084




WAUKEGAN NATIONAL AIRPORT WAUKEGAN PORT DISTRICT 2601 Plane Rest Drive Waukegan, Illinois 60087 Telepone: 847.244.0055 Fax: 847.244.3813

REHABILITATE AIRPORT ENTRANCE ROAD (BASE BID) WITH CONSTRUCT SIDEWALK (ADDITIVE ALTERNATES)

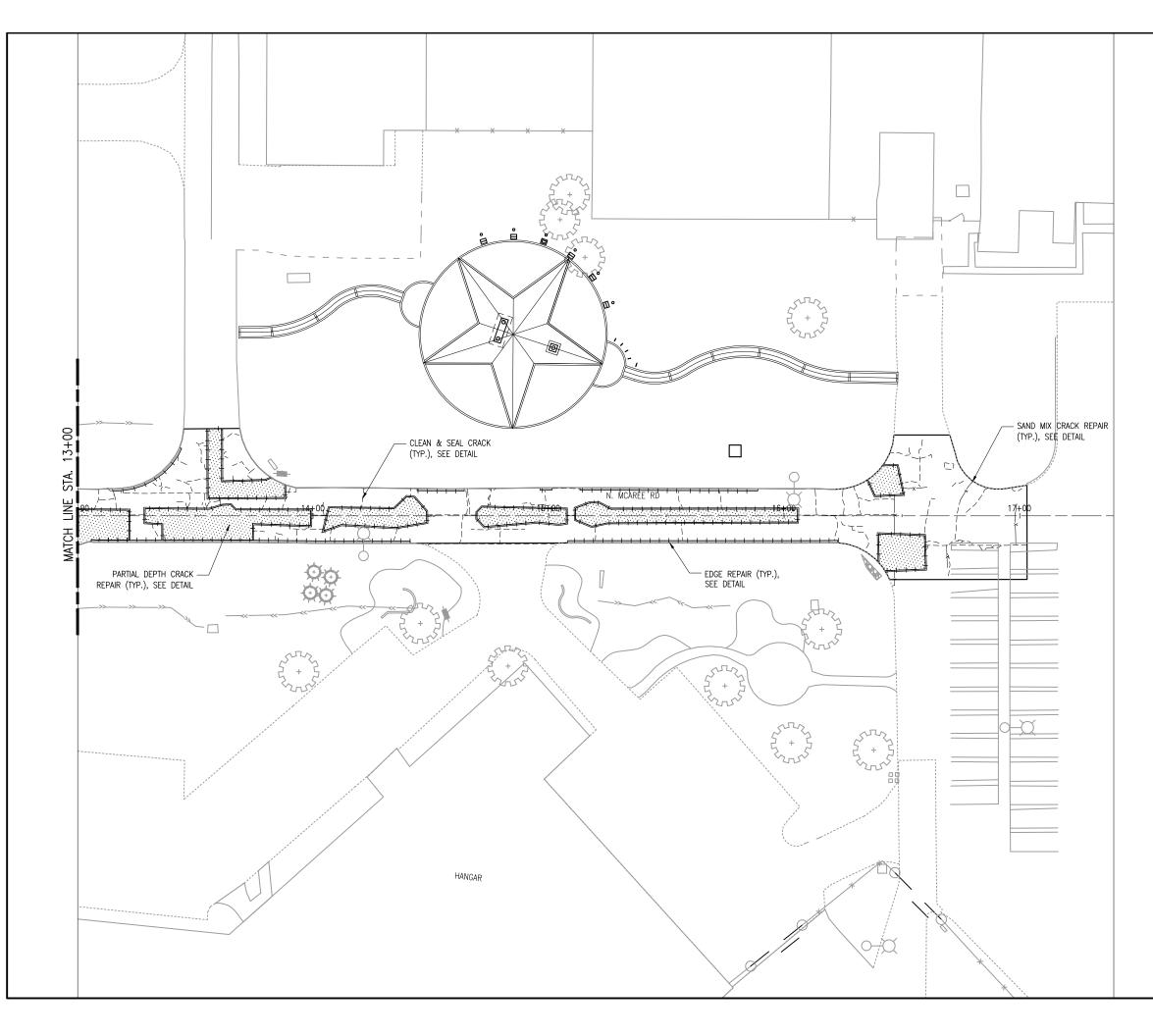
IDA No: UGN-4631

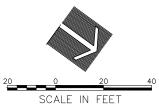
WA073



SHEET TITLE

CRACK REPAIR PLAN STA. 9+00 - 13+00





FOR NOTES AND LEGEND, SEE SHEET 19.



© Copyright Hanson Professional Services 2017

Hanson Professional Services Inc. 750 Warrenville Road Lisle, IL 60532 phone: 630-990-3800 fax: 630-990-3801 Offices Nationwide www.hanson-inc.com

Illinois Licensed Professional Service Corporation #184-001084




WAUKEGAN NATIONAL AIRPORT WAUKEGAN PORT DISTRICT 2601 Plane Rest Drive Waukegan, Illinois 60087 Telepone: 847.244.0055 Fax: 847.244.3813

REHABILITATE AIRPORT ENTRANCE ROAD (BASE BID) WITH CONSTRUCT SIDEWALK (ADDITIVE ALTERNATES)

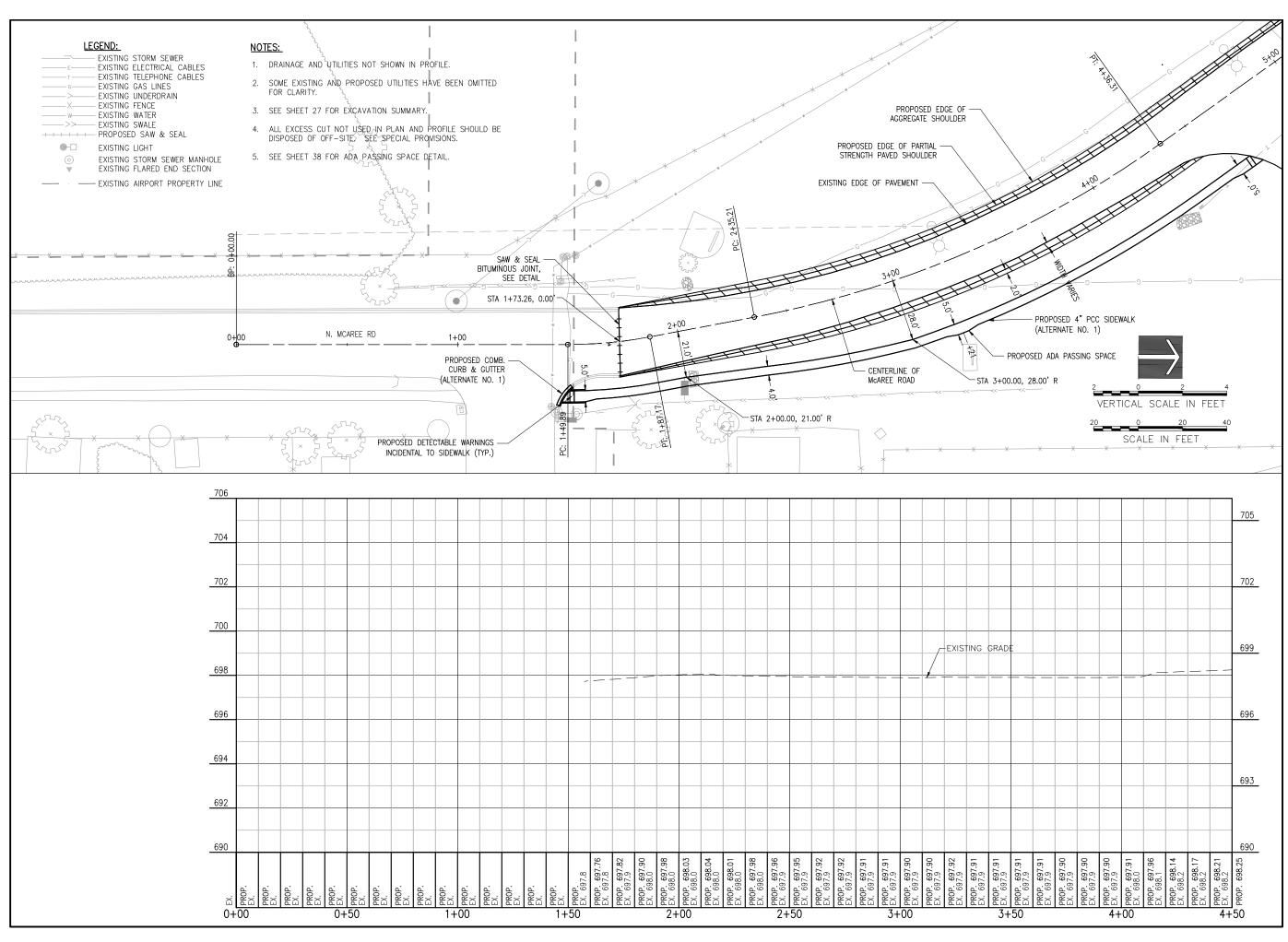
IDA No: UGN-4631

WA073



SHEET TITLE

CRACK REPAIR PLAN STA. 13+00 - 17+00



NOV 21, 2018 12:16 PM SPITZ01394 I:\17J0BS\17A0077\17A0077D\CAD\AIRPORT\SHEET\23-P&PROFII



© Copyright Hanson Professional Services 2017

Hanson Professional Services Inc. 750 Warrenville Road Lisle, IL 60532 phone: 630-990-3800 fax: 630-990-3801 Offices Nationwide www.hanson-inc.com

Illinois Licensed Professional Service Corporation #184-001084



WAUKEGAN NATIONAL AIRPORT WAUKEGAN PORT DISTRICT 2601 Plane Rest Drive Waukegan, Illinois 60087 Telepone: 847.244.0055 Fax: 847.244.3813

REHABILITATE AIRPORT ENTRANCE ROAD (BASE BID) WITH CONSTRUCT SIDEWALK (ADDITIVE ALTERNATES)

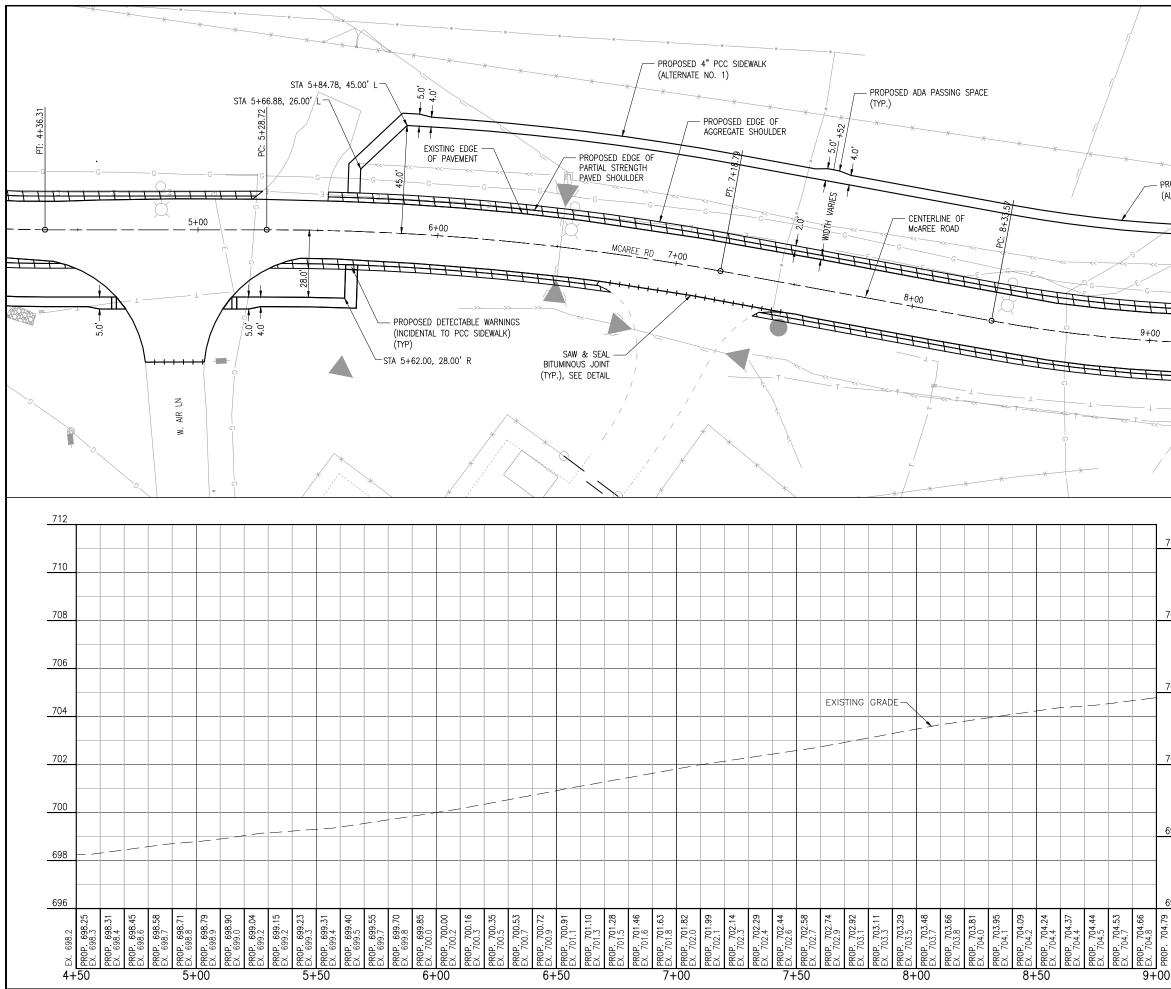
IDA No: UGN-4631

WA073

MARK	DATE	DES	CRIPT	ION
	DAIL	DES	DRN	REV
ISSUE:				
PROJEC	CT NO: 1	7A007	7	
CAD FIL	E: 23-P8	&PROI	FILE.D	WG
DESIGN	BY: LD	н		
DRAWN	BY: SC	S		
REVIEW	/ED BY:	KMS	10/17	7/18

SHEET TITLE

PLAN AND PROFILE STA. 0+00 - 4+50



NOV 21, 2018 12:16 PM SPITZ01394 I:\17J0BS\17A0077\17A0077D\CAD\AIRPORT\SHEET\23-P&PROFILE.

	2 20	VERTIC	OCAL SC	2 ALE IN ALTE 20	RNATEB	4 D NO. 40	1 ALTE
	_	S	CALE I	N FEE	T		
	FC PROPOSI (ALTERN	ATE NO.	\$C ASIDEWA 1)	IDEND, S	EE SHEE	T 23.	*
			- <u>5</u> -	4-4.			- Ka
/			E	▲ 	- E		DT. 10+0
							45.0'
Ŧ	++	+		++	ŤŦ	Ŀŀ	Ŧ
+0 +	0						10
E	++			/ + +	\mp	È	ĒĒ
Т						1	`\
		⊥ /⊤<-	T	_ 1	— T -	<	1
						×	_*
/					/		
	711						
	700						
	708						
	705						
	702						
	702						
	699						
	696						
×	04.79						
.X. /04.8	PROP. 704.79						



© Copyright Hanson Professional Services 2017

Hanson Professional Services Inc. 750 Warrenville Road Lisle, IL 60532 phone: 630-990-3800 fax: 630-990-3801 Offices Nationwide www.hanson-inc.com

Illinois Licensed Professional Service Corporation #184-001084



WAUKEGAN NATIONAL AIRPORT WAUKEGAN PORT DISTRICT 2601 Plane Rest Drive Waukegan, Illinois 60087 Telepone: 847.244.0055 Fax: 847.244.3813

REHABILITATE AIRPORT ENTRANCE ROAD (BASE BID) WITH CONSTRUCT SIDEWALK (ADDITIVE ALTERNATES)

IDA No: UGN-4631

WA073

 MARK
 DATE
 DESCRIPTION

 MARK
 DATE
 DESCRIPTION

 DESUBLE
 DESCRIPTION
 REV

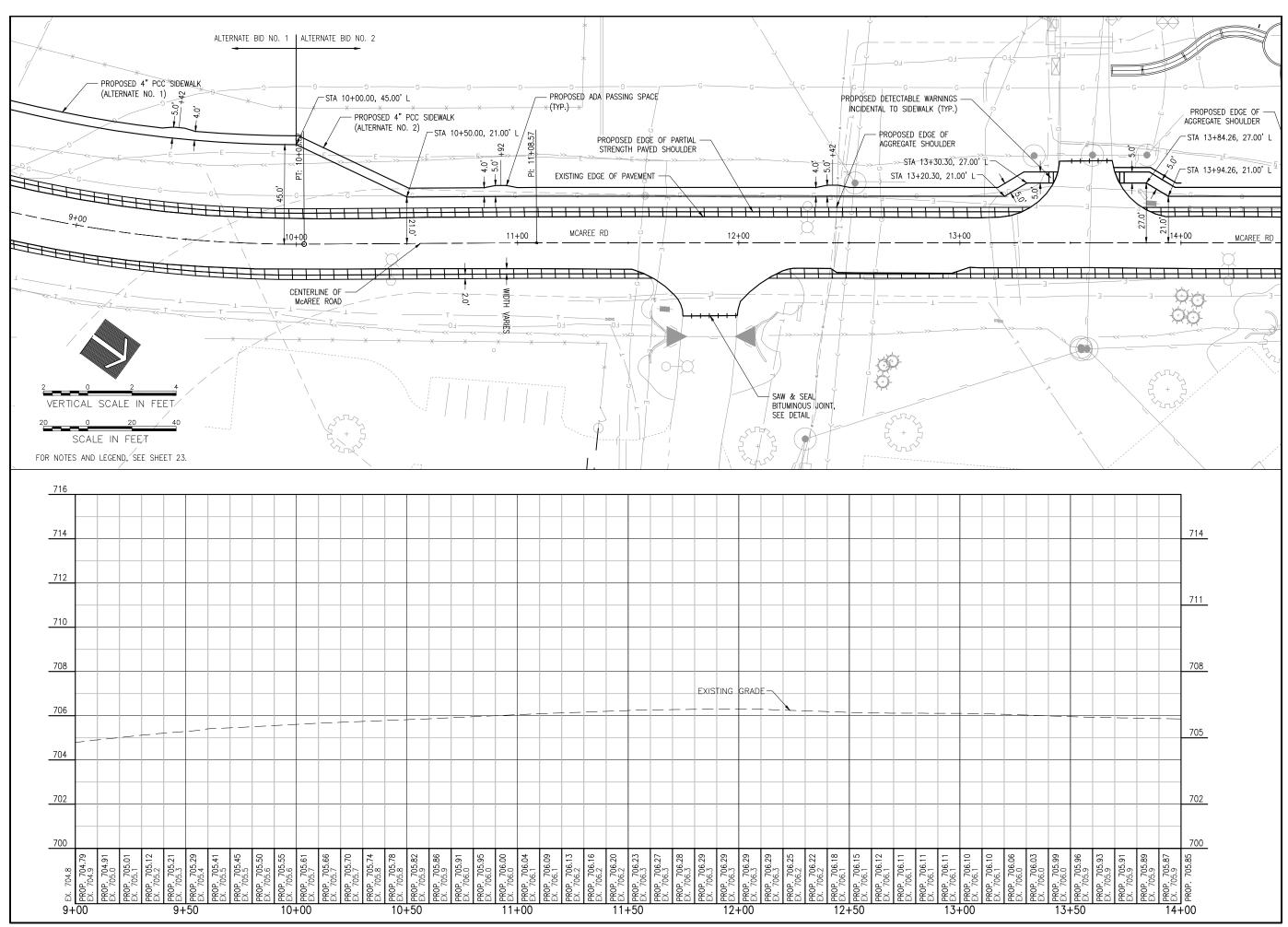
 SSUE:
 PROJECT NO: 17A0077
 CAD FILE: 23-P&PROFILE.DWG

 DESIGN BY:
 LDH
 DRAWN BY: SCS

 REVIEWED BY:
 KMS
 10/17/18

SHEET TITLE

PLAN AND PROFILE STA. 4+50 - 9+00





© Copyright Hanson Professional Services 2017

Hanson Professional Services Inc. 750 Warrenville Road Lisle, IL 60532 phone: 630-990-3800 fax: 630-990-3801 Offices Nationwide www.hanson-inc.com

Illinois Licensed Professional Service Corporation #184-001084



WAUKEGAN NATIONAL AIRPORT WAUKEGAN PORT DISTRICT 2601 Plane Rest Drive Waukegan, Illinois 60087 Telepone: 847.244.0055 Fax: 847.244.3813

REHABILITATE AIRPORT ENTRANCE ROAD (BASE BID) WITH CONSTRUCT SIDEWALK (ADDITIVE ALTERNATES)

IDA No: UGN-4631

WA073

 MARK
 DATE
 DESCRIPTION DES

 MARK
 DATE
 DESCRIPTION DES

 MARK
 DATE
 DESCRIPTION DES

 DATE
 DESCRIPTION DES
 DRN

 REVIEWED BY:
 LDH

 DRAWN BY:
 SCS


 REVIEWED BY:
 KMS
 10/17/18

SHEET TITLE

PLAN AND PROFILE STA. 9+00 - 14+00



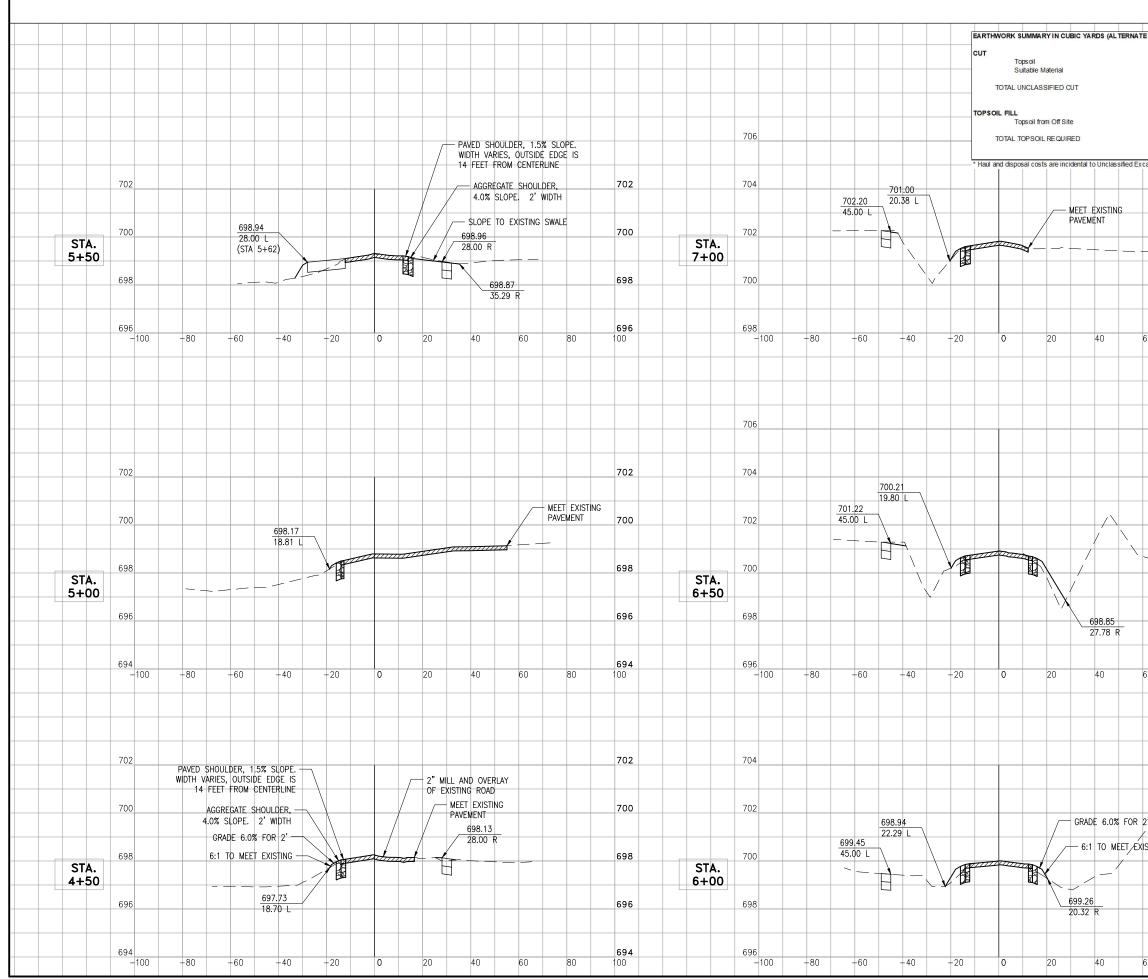
PROPOSED EDGE OF AGGREGATE SHOULDER STA 13+84.26, 27.00' L STA 13+94.26, 21.00' L	PROPOSED ADA PASSING SPACE PROPOSED EDGE OF PARTIAL STRENGTH PAVED SHOULDER STRUCTU	PROPOSED 4" PCC SIDEWALK (ALTERNATE NO. 2) PROPOSED DETECTABLE WARNINGS INCIDENTAL TO SIDEWALK (TYP.) SED CONCRETE A TI INLET TURE, INCIDENTAL INFILTRATION TRENCH 100.0 L.F. @ 0.15% C C C C C C C C C C C C C C C C C C C
	15+00 16+00 16+00 CENTERLINE OF MCAREE ROAD EXISTING EDGE OF PAVEMENT	
2 0 2 4 VERTICAL SCALE IN FEET 20 0 20 40 SCALE IN FEET FOR NOTES AND LEGEND, SEE SHEET 23 716		AUTO PARKING
714 1 1 1 712 1 1 1		
710		EXISTING GRADE-
706		
702 705.9 705.9 705.9 700 705.8 85.7 705.8 85.0 700 705.8 85.0 705.8 85.0 700 705.8 85.0 705.8 85.0 705.10 705.8 85.0 705.8 85.0 705.10 705.8 86.0 705.0 85.0 705.1 705.10 705.10 86.0 705.0 85.0 705.1 105.1	EX. 705.75.76 PROP. 705.65 PROP. 705.65 PROP. 705.65 PROP. 705.61 PROP. 705.61 PROP. 705.61 PROP. 705.61 PROP. 705.56 PROP. 705.56 PROP. 705.56 PROP. 705.55 PROP. 705.55 P	Ex. 705.05 FROP. 705.16 FROP. 705.16 PROP. 705.76 FROP. 705.66 FROP. 705.66 PROP. 705.66 FROP. 705.66 FROP. 705.66 PROP. 705.05 FROP. 705.05 FROP. 705.06 PROP. 705.05 FROP. 705.06 FROP. 705.06 PROP. 705.06 FROP. 705.06 FROP. 705.07 PROP. 705.06 FROP. 705.06 FROP. 705.06 PROP. 705.06 FROP. 705.06 FROP. 705.06 PROP. 705.06 FROP. 705.06 FROP. 705.06 PROP. 705.06 FROP. 706.06 FROP. 706.06 PROP. 706.66 FROP. 706.30 FROP. 706.30 PROP. 706.66 FROP. 706.30 FROP. 706.30 PROP. 706.66 FROP. 706.30 FROP. 706.30 PROP. 706.61 FROP. 706.30 FROP. 706.30 PROP. 706.70 FROP. 706.30 FROP. 706.30 PROP. 706.70 FROP. 706.30 FRO
2 2 2 2 2 2 2 2 2 2 2 2 2 2 2 2 2 2 2	$\frac{1}{12} + \frac{1}{12} $	$\frac{1}{10+50} \frac{1}{10+50} \frac{1}$



26

																EARTHWO	ORK SU	MMARY	IN CU	BIC YAR	DS		
	702												702			сит	Top	soil					
	702												, 02					able Mat	erial				
	700												700			то	TAL UN	CLASSIF	FIEDC	UT			
									697. / 19.3	57 2 R													
	698			<u>697</u> 18.	7.21 .73 L		min		697. 24.0	41/			698			TOPSOIL		soil from	Off Sit	e			
							2			_/						то							
STA.	696									↓/ 			696										
2+50																* Haul and	disposa	al costs a	are inci	dental to	Unclassif	ed Exc	cava
	694												694		700							69	97.62
																		697.23	<u></u>			/ 17	7.50 69 [.]
	692 	-80	-60	-40	0	-20	0	20		40	60	80	692 100	STA	698			27.59 L					/ 28.
														4+0	696								J
	702		2" M	IILL AND DF EXISTI	overla Ing Roai					VED SHOULD OTH VARIES, FEET FROM	DER, 1.59 OUTSIDE	SLOPE.	702		694 100	-80	-60	-40		-20	0	20	
		WIDTH V	SHOULDER, 1.5 ARIES, OUTSIDI	E EDGE	IS \			/	/ 14	FEET FROM								-40		20		20	
	700		FEET FROM C			$\downarrow \downarrow$		/		4.0% SLOF	°E. 2'V	/IDTH	700										
			.0% SLOPE. GRADE 6.0%	2' WIDTH	н 🛝					GRADE 6.0													
	698		6:1 TO MEET				- And - Contraction			5./ TO MEET / 697.41 21.00 R	EXISTIN	<u>،</u>	698		700		2.0	% TO MEET	+			+	
				-+		УШ			$\backslash /$	21.00 1								EXISTING 697.47	\pm			+	
STA.	696		69	96.83 1.59 L	\nearrow				697.48				696	STA	698			20.85 L		- Part		=	
2+00	694								18.64 R				694	3+5	696				-	<u>H</u>		† Ħ	<u>}</u>
	692												692		694								
	-100	-80	-60	-40	0	-20	0	20		40	60	80	100		-100	-80	-60	-40	-	-20	0	20	
	702												702										
	700												700		700							<u> </u>	— 1.0 EX
									ET EXIST	ING								697	.52			+/+	69 28
STA.	698					~~~							698	STA	698 •			16.9	99 L \	TATATA			/ 28
1+73				-+										3+0	0							$+ \blacksquare$]
	696												696		696								
	694				_					40			694		694					20			
	-100	-80	-60	-40	U	-20	0	20		40	60	80	100		-100	-80	-60	-40	-	-20	0	20	

1			1		-	
						HANSON
						-
						© Copyright Hanson Professional Services 2017
240						
75						Hanson Professional Services Inc. 750 Warrenville Road
	315					Lisle, IL 60532 phone: 630-990-3800
						fax: 630-990-3801 Offices Nationwide
						www.hanson-inc.com
010						Illinois Licensed Professional Service Corporation
218						#184-001084
	218					
						WAUKEGAN NATIONAL AIRPORT
						AIRPORT
I						
_		70	0			WAUKEGAN NATIONAL AIRPORT WAUKEGAN PORT DISTRICT
						2601 Plane Rest Drive Waukegan, Illinois 60087
						Telepone: 847.244.0055
_		69	8			Fax: 847.244.3813
		69	16			
			-			
		69				
60	80	100				
_						
		_				REHABILITATE AIRPORT
						ENTRANCE ROAD (BASE BID)
						WITH CONSTRUCT SIDEWALK
		70	00			(ADDITIVE ALTERNATES)
						IDA No: UGN-4631
	97.17 3.56 R	69	8			WA073
/						
		69	6			
60	80	69 100				
00						
_						
						MARK DATE DESCRIPTION DES DRN REV
						ISSUE:
_						PROJECT NO: 17A0077 CAD FILE: 27-CROSSSECTIONS.DWG
ET		70	0			DESIGN BY: LDH 05/22/18
-						DRAWN BY: LDH 05/22/18 REVIEWED BY: KMS 10/17/18
.34		69	8			SHEET TITLE
20 R						
						CROSS SECTIONS
		69	16			1+73 TO 4+00
						1.70104.00
60	80	69 100				
						27



SPITZ01394 077D\CAD\AI

PM

21, 2018 12:19 7JOBS\17A0077\1

NOV CI

E BID #1)						© Copyrig
	55					1
	42	97				Hanson I 750 War Lisle, IL 6 phone: 6 fax: 630- Offices N
		19	706			www.har
cavation.						Professio #184-00
			704			
			700			
	_		702			WAUKE
			700			WAUKE 2601 Pla Waukega Telepone Fax: 847
60	80		698 100			
						_
			706			_
			704			REHABIL ENTRANG WITH CO (ADDITIV
						IDA No: U
			702			WA073
<u> </u>			700			
						-
			698			_
60	80		696 100			
						-
						MARK ISSUE:
			704			PROJEC CAD FIL DESIGN
						DESIGN DRAWN REVIEW
2'/			702			SHEET
ISTING			700			-
			,			CROS
			698			4+50
						_
60	80		696 100			_



© Copyright Hanson Professional Services 2017

Hanson Professional Services Inc. 750 Warrenville Road Lisle, IL 60532 phone: 630-990-3800 fax: 630-990-3801 Offices Nationwide www.hanson-inc.com

Illinois Licensed Professional Service Corporation #184-001084



WAUKEGAN NATIONAL AIRPORT WAUKEGAN PORT DISTRICT 2601 Plane Rest Drive Waukegan, Illinois 60087 Telepone: 847.244.0055 Fax: 847.244.3813

REHABILITATE AIRPORT ENTRANCE ROAD (BASE BID) WITH CONSTRUCT SIDEWALK (ADDITIVE ALTERNATES)

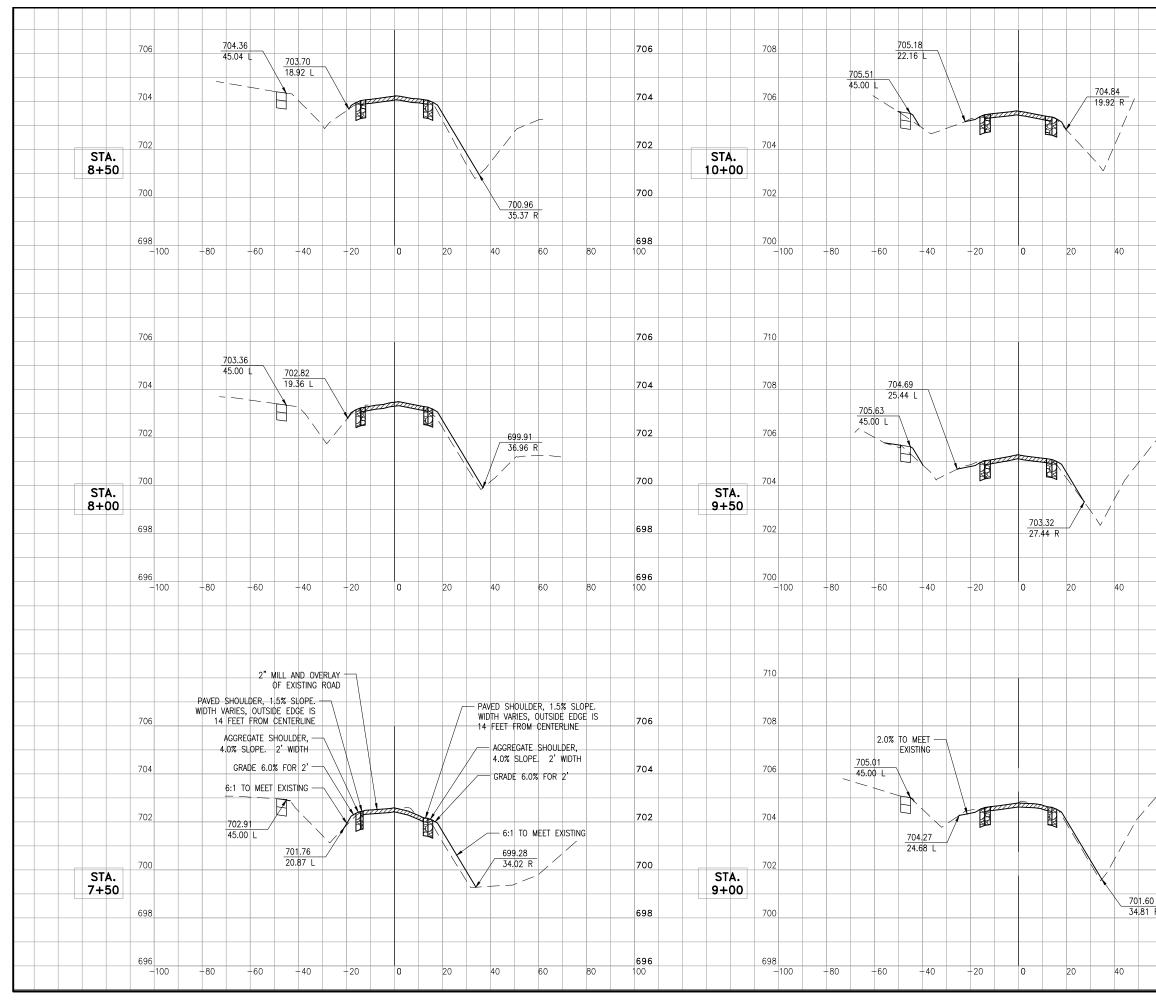
IDA No: UGN-4631

MARK DATE DESCRIPTION DES DRN REV DESCRIPTION MARK DATE DESCRIPTION

CAD FILE: 27-CROSSSECTIONS.DWG DESIGN BY: LDH 05/22/2018 DRAWN BY: LDH 05/22/18 REVIEWED BY: KMS 10/17/18

SHEET TITLE

CROSS SECTIONS 4+50 TO 7+00



NOV 21, 2018 12:19 PM SPIT201394 1:\17J0BS\17A0077\17A0077D\CAD\AIRPORT\SHEET\27-CROSSSECT

_					 	
			_			
_			708			
			706			
			,			
_						
			704			
			700			
-			702			
_						
			700			
	60	80	100			
_						
			710			
_					 	
			708			
			70-			
A			706			
			704			
-						
_			702			
-			700			
_	60	80	700 00			
_						
_			710		 	
			708			
_						
			706			
	Y					
_			704			
_						
			702			
			_			
٦			700			
			600			
_	60	80	698 00			



© Copyright Hanson Professional Services 2017

Hanson Professional Services Inc. 750 Warrenville Road Lisle, IL 60532 phone: 630-990-3800 fax: 630-990-3801 Offices Nationwide www.hanson-inc.com

Illinois Licensed Professional Service Corporation #184-001084



WAUKEGAN NATIONAL AIRPORT WAUKEGAN PORT DISTRICT 2601 Plane Rest Drive Waukegan, Illinois 60087 Telepone: 847.244.0055 Fax: 847.244.3813

REHABILITATE AIRPORT ENTRANCE ROAD (BASE BID) WITH CONSTRUCT SIDEWALK (ADDITIVE ALTERNATES)

IDA No: UGN-4631

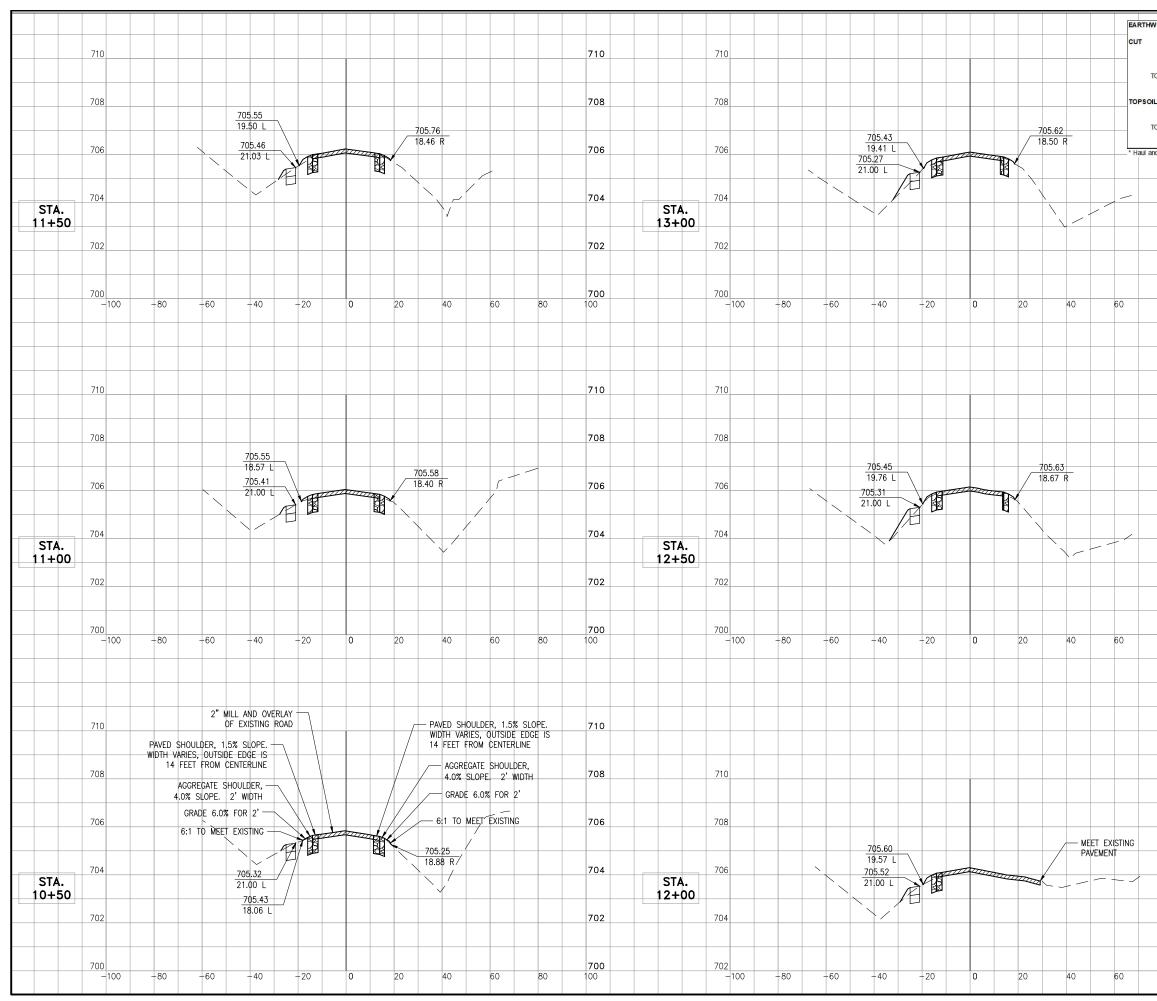
WA073

MARK DATE DESCRIPTION DESCRIPTION DES DRN REV ISSUE: PROJECT NO: 17A0077 CAD FILE: 27-CROSSECTIONS.DWG DESIGN BY: LDH 05/22/18 DEAMIN BY: LDH 05/22/18

DRAWN BY: LDH 05/22/18 REVIEWED BY: KMS 10/17/18

SHEET TITLE

CROSS SECTIONS 7+50 TO 10+00



NOV 21, 2018 12:19 PM SPITZ01394 I:\17J0BS\17A0077\17A0077D\CAD\AIRPORT\SHEFT\27-CROSSSE

-										
	RK SUN	MARY I		YARD	S (ALTE	RNATE I	BID 2)			
	Topso	oil ble Mate	rial					43 22		
0	TAL UNC							22		65
	FILL									
	Topso	oil from (Off Site					13		
0	TAL TOP	SOIL RE	QUIRE)						13
d	disposal	costs ar	e incide	ntal to U	nclassifi	ed Excav	vation.		_	
									_	
			704							
			702							
			, 02							
									_	
	80		700 00						_	
									_	
									_	
			710							
									_	
			708						_	
									_	
			706						_	
			704							
			702							
									_	
	80		700 00						_	
									_	
									_	
									_	
			710							
			708						_	
			706							
			704							
			702							
	80		00							



© Copyright Hanson Professional Services 2017

Hanson Professional Services Inc. 750 Warrenville Road Lisle, IL 60532 phone: 630-990-3800 fax: 630-990-3801 Offices Nationwide www.hanson-inc.com

Illinois Licensed Professional Service Corporation #184-001084




WAUKEGAN NATIONAL AIRPORT WAUKEGAN PORT DISTRICT 2601 Plane Rest Drive Waukegan, Illinois 60087 Telepone: 847.244.0055 Fax: 847.244.3813

REHABILITATE AIRPORT ENTRANCE ROAD (BASE BID) WITH CONSTRUCT SIDEWALK (ADDITIVE ALTERNATES)

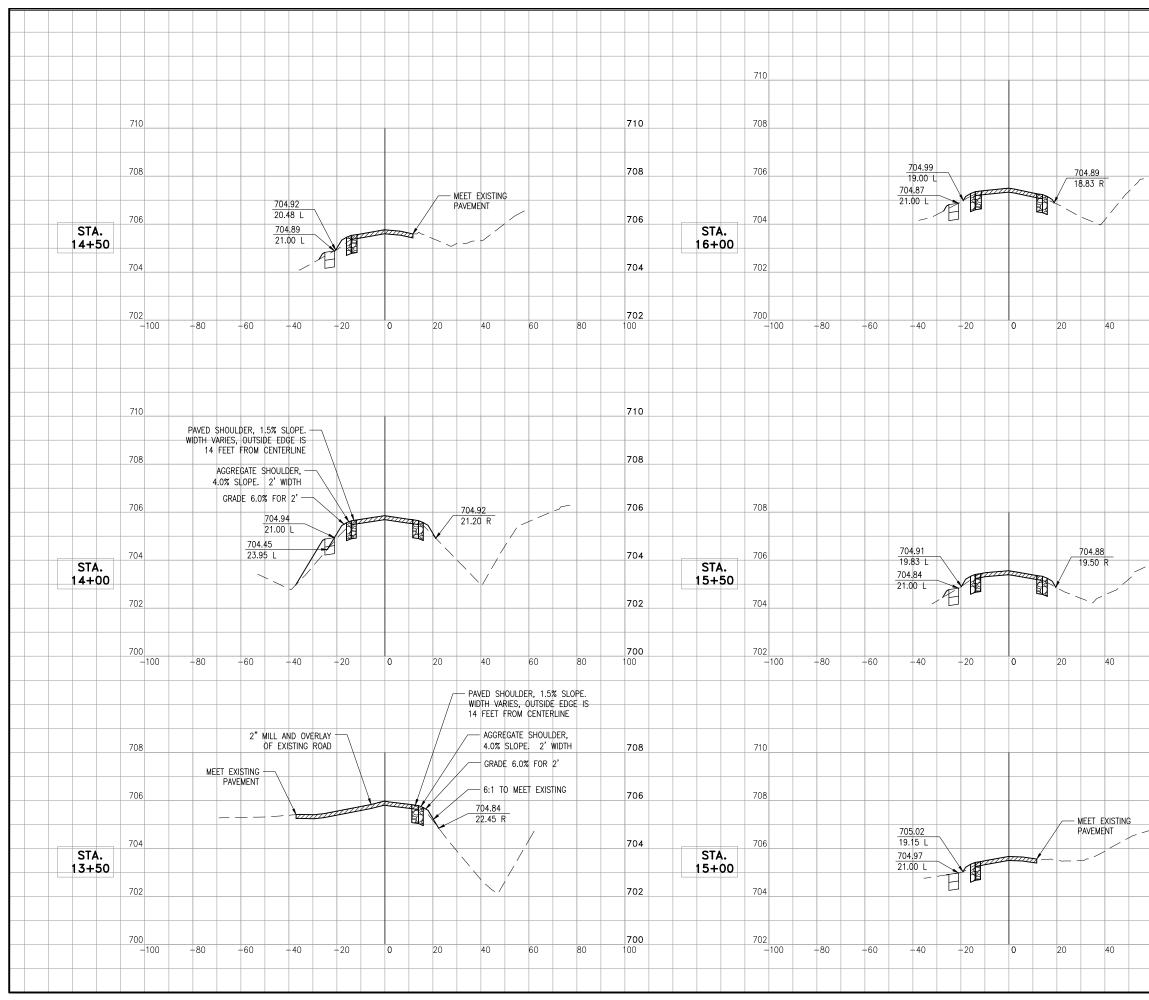
IDA No: UGN-4631

WA073



SHEET TITLE

CROSS SECTIONS 10+50 TO 13+00



SPITZ01394 077D\CAD\AI PM NOV 21, 2018 12:19 F

					•
					 Copyright Hanson Professional Services 201
			710		Hanson Professional Services Inc.
					750 Warrenville Road Lisle, IL 60532
			708		phone: 630-990-3800 - fax: 630-990-3801 Offices Nationwide
					www.hanson-inc.com
			706		Illinois Licensed Professional Service Corporation #184-001084
			704		WAUKEGAN
					WAUKEGAN NATIONAL AIRPORT
			702		WAUKEGAN NATIONAL AIRPORT WAUKEGAN PORT DISTRICT
					2601 Plane Rest Drive Waukegan, Illinois 60087
			700		Telepone: 847.244.0055 Fax: 847.244.3813
	60	80	100		
					_
					_
					REHABILITATE AIRPORT
					ENTRANCE ROAD (BASE BID WITH CONSTRUCT SIDEWAL
			708		(ADDITIVE ALTERNATES)
					IDA No: UGN-4631
			706		WA073
					_
			704		
			702		
	60	80	100		
			710		MARK DATE DESCRIPTION
			710		ISSUE:
					PROJECT NO: 17A0077 CAD FILE: 27-CROSSSECTIONS.I
			708		DESIGN BY: LDH 05/22/18 DRAWN BY: LDH 05/22/18 REVIEWED BY: KMS 10/17/18
_	-		706		SHEET TITLE
			704		CROSS SECTIONS
					13+50 TO 16+00
	60	80	702		-



PORT BASE BID) SIDEWALK ATES)

SECTIONS.DWG

31

																_
																+
																+
															 _	+
																+
																-
																-
															 	_
	710								710							_
																+
	708				/ MEET E	EXISTING			708						_	+
				1											_	+
STA.	706			J	<u> </u>				706							-
17+03	704								704							+
	704								704							+
	702								702							1
	-100	-80 -60	-40 -	20 0	20	40	60	80	100							
	710								710							
	708		_		2* Of	MILL AND	OVERLAY ROAD		708							+
		MEET EXISTING PAVEMENT					MEET EXISTING PAVEMENT									+
STA.	706		-				PAVEMENT		706							+
STA. 16+50					the second second	<u> </u>										+
	704								704							+
	700								700							+
	702	-80 -60	-40 -	20 0	20	40	60	80	702							+
					1 I	1		- I - I	1 I I	 1 1	1 1	 	 	 . I.	 1	

						-
						-
_						
						-
						-
						-
						ŀ
						-
						-
						-
						-
		 	 	 		-
						[
						-
		 	 			-
		 	 	 		-
						-
						-
						-
						-
						F



© Copyright Hanson Professional Services 2017

Hanson Professional Services Inc. 750 Warrenville Road Lisle, IL 60532 phone: 630-990-3800 fax: 630-990-3801 Offices Nationwide www.hanson-inc.com

Illinois Licensed Professional Service Corporation #184-001084




WAUKEGAN NATIONAL AIRPORT WAUKEGAN PORT DISTRICT 2601 Plane Rest Drive Waukegan, Illinois 60087 Telepone: 847.244.0055 Fax: 847.244.3813

REHABILITATE AIRPORT ENTRANCE ROAD (BASE BID) WITH CONSTRUCT SIDEWALK (ADDITIVE ALTERNATES)

IDA No: UGN-4631

WA073



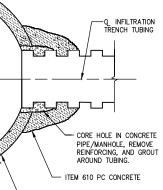
PROJECT NO: 17A0077 CAD FILE: 27-CROSSSECTIONS.DWG DESIGN BY: LDH 05/22/18 DRAWN BY: LDH 05/22/18 REVIEWED BY: KMS 10/17/18

SHEET TITLE

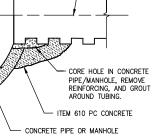
CROSS SECTIONS 16+50 TO 17+03

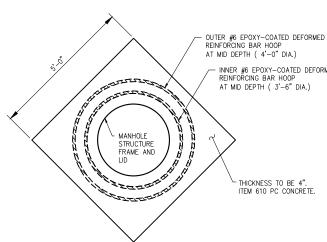
DWG.

STORM SEWER CONCRETE COLLAR AND GROUT CONNECTION



CONCRETE PIPE OR MANHOLE





1. HOOP REINFORCEMENT REQUIRED AND SHALL BE ONE PIECE

2. CONCRETE COLLAR IS INCIDENTAL TO INLET

CONSTRUCTION HAVING A MINIMUM LAP LENGTH OF 2'-0".

CONCRETE COLLAR AT INLET

INNER #6 EPOXY-COATED DEFORMED REINFORCING BAR HOOP AT MID DEPTH (3'-6" DIA.)

INFILTRATION TRENCH SCHEDULE

Structure	Station	Offset	t	Туре	Rim El.	Rim El. Invert El.		Pipe Pay Length	Size	Туре	Slope %
S1	15+79.18	27.5	LT	Inlet - Type A	704.50*	NW	703.41				
								100.0	6.0	PVC	0.15
S2	16+82.13	24.3	LT	Existing Manhole		SE	703.26				

* THIS ELEVATION REPRESENTS THE TOP OF THE FRAME, NOT THE TOP OF THE BEEHIVE GRATE.

STRUCTURE SCHEDULE

Structure	Structure	Diameter	Frame Height	Grate Diameter	Frame Type	Cover/Grate
Number	Туре	"D" (in.)	(in.)	(in.)	(Neenah) *	(Neenah) *
S1	Inlet - Type A	24	3-15/16	22	R-2560-D1	R-1690

* OTHER COMPARABLE MANUFACTURERS ARE ACCEPTABLE.

FRAMING NOTES

- COARSE AGGREGATE, IDOT CA-1

SPECIAL PROVISIONS)

ASTM D-1785 SCHEDULE 80 PVC PIPE, PERFORATED TO AASHTO M278 WITH

FABRIC SOCK, 6 INCH DIAMETER (SEE

_ FILTER FABRIC

ENVELOPE (SEE

SPECIAL PROVISIONS)

- SEPARATE PAYMENT FOR COARSE AND FINE AGGREGATES, FILTER FABRIC ENVELOPE, PVC PIPE, AND FABRIC SOCK WILL NOT BE MADE BUT SHALL BE INCLUDED IN THE CONTRACT UNIT PRICE PER LINEAR FOOT OF INFILTRATION TOPOLOGIES. TRENCH.

<u>NOTES</u>

FINISHED GRADE

DEPTH VARIES (SEE SCHEDULE)

INFILTRATION TRENCH

- 4. SEE SPECIAL PROVISIONS.



2. DO NOT COMPACT SOIL PLACED ABOVE THE AGGREGATE.



1'-6"



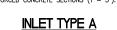
3'-0"

1. UNSUITABLE MATERIAL ENCOUNTERED DURING PLACEMENT OF BEDDING SHALL BE REMOVED AND REPLACED.

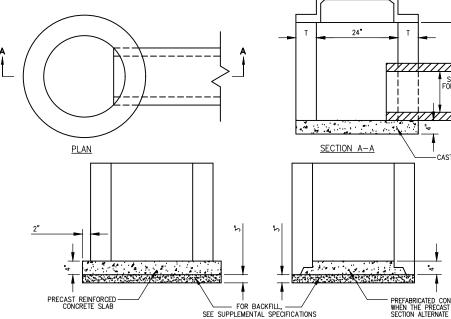




ALTERNATE METHODS



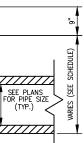
(IDOT STANDARD 602301)





4" TOPSOIL

-FRAME AND GRATE



-CAST-IN-PLACE CONCRETE

PREFABRICATED CONCRETE SLAB. WHEN THE PRECAST REINFORCED CONCRETE SECTION ALTERNATE IS USED.



© Copyright Hanson Professional Services 2017

Hanson Professional Services Inc. 750 Warrenville Road Lisle, IL 60532 phone: 630-990-3800 fax: 630-990-3801 Offices Nationwide www.hanson-inc.com

Illinois Licensed Professional Service Corporation #184-001084



WAUKEGAN NATIONAL AIRPORT WAUKEGAN PORT DISTRICT 2601 Plane Rest Drive Waukegan, Illinois 60087 Telepone: 847.244.0055 Fax: 847.244.3813

REHABILITATE AIRPORT ENTRANCE ROAD (BASE BID) WITH CONSTRUCT SIDEWALK (ADDITIVE ALTERNATES)

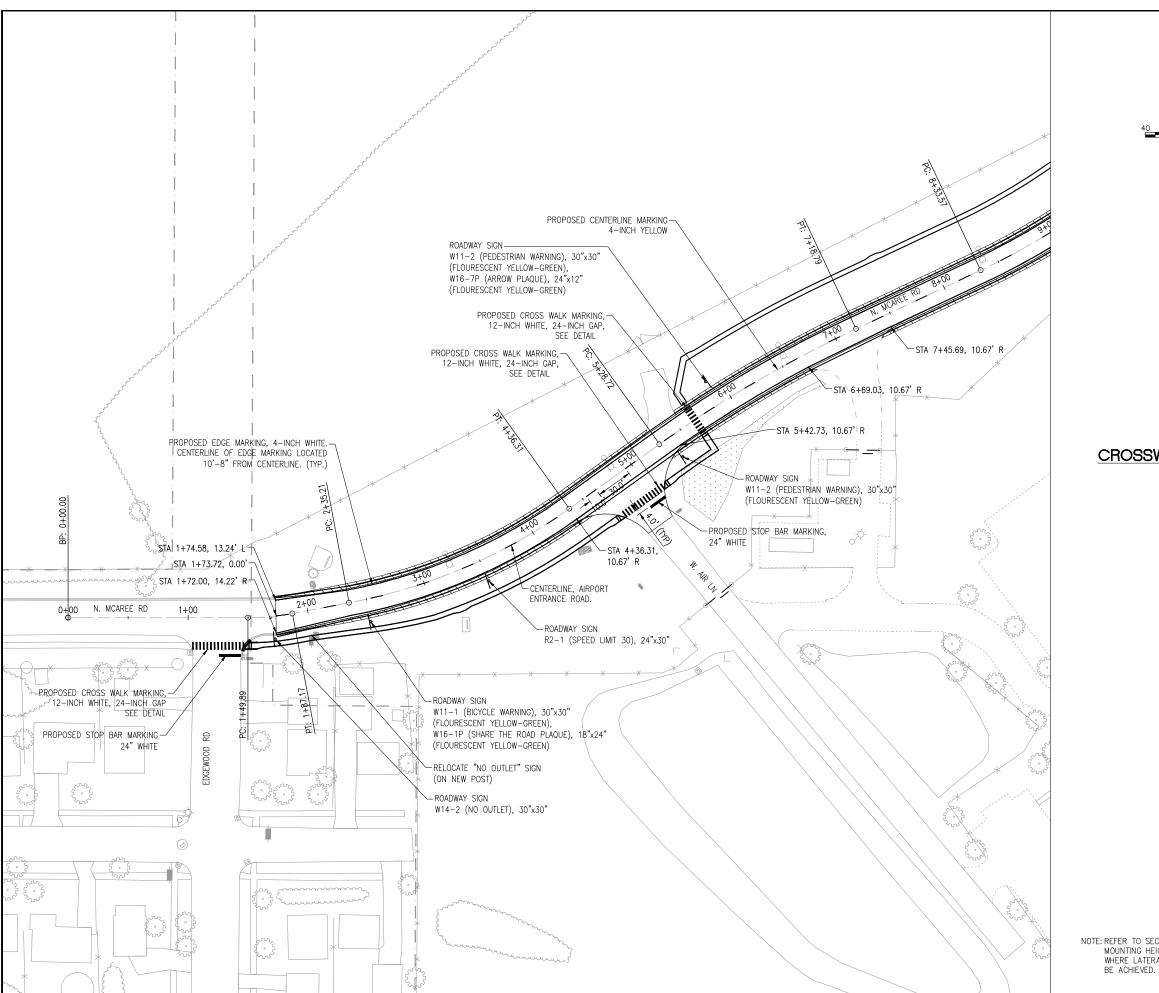
IDA No: UGN-4631

WA073

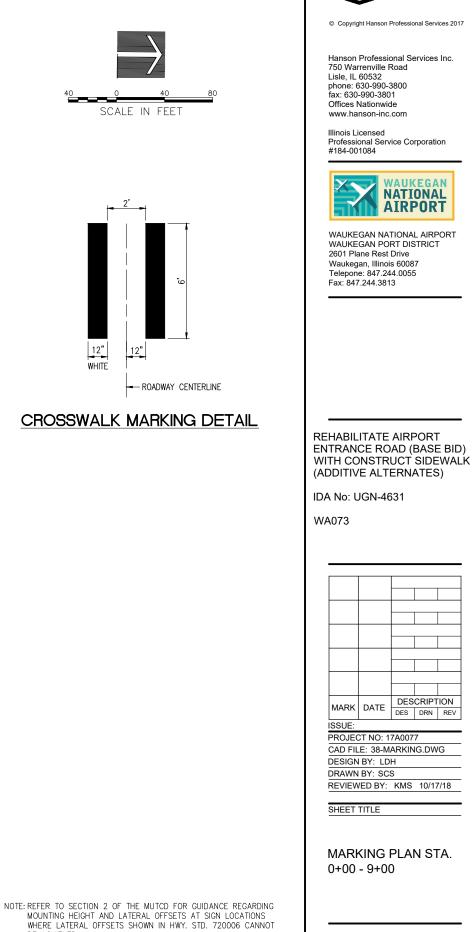
MARK	DATE	DES	CRIPT	ION
WIARK	DATE	DES	DRN	REV
ISSUE:				
PROJEC	CT NO: 1	7A007	7	
CAD FIL	E: 37-DI	RAIAN	GE DI	ET.DW
DESIGN	BY: LD	н		
DRAWN	BY: SC	S		
REVIEW	/ED BY:	KMS	10/17	7/18

SHEET TITLE

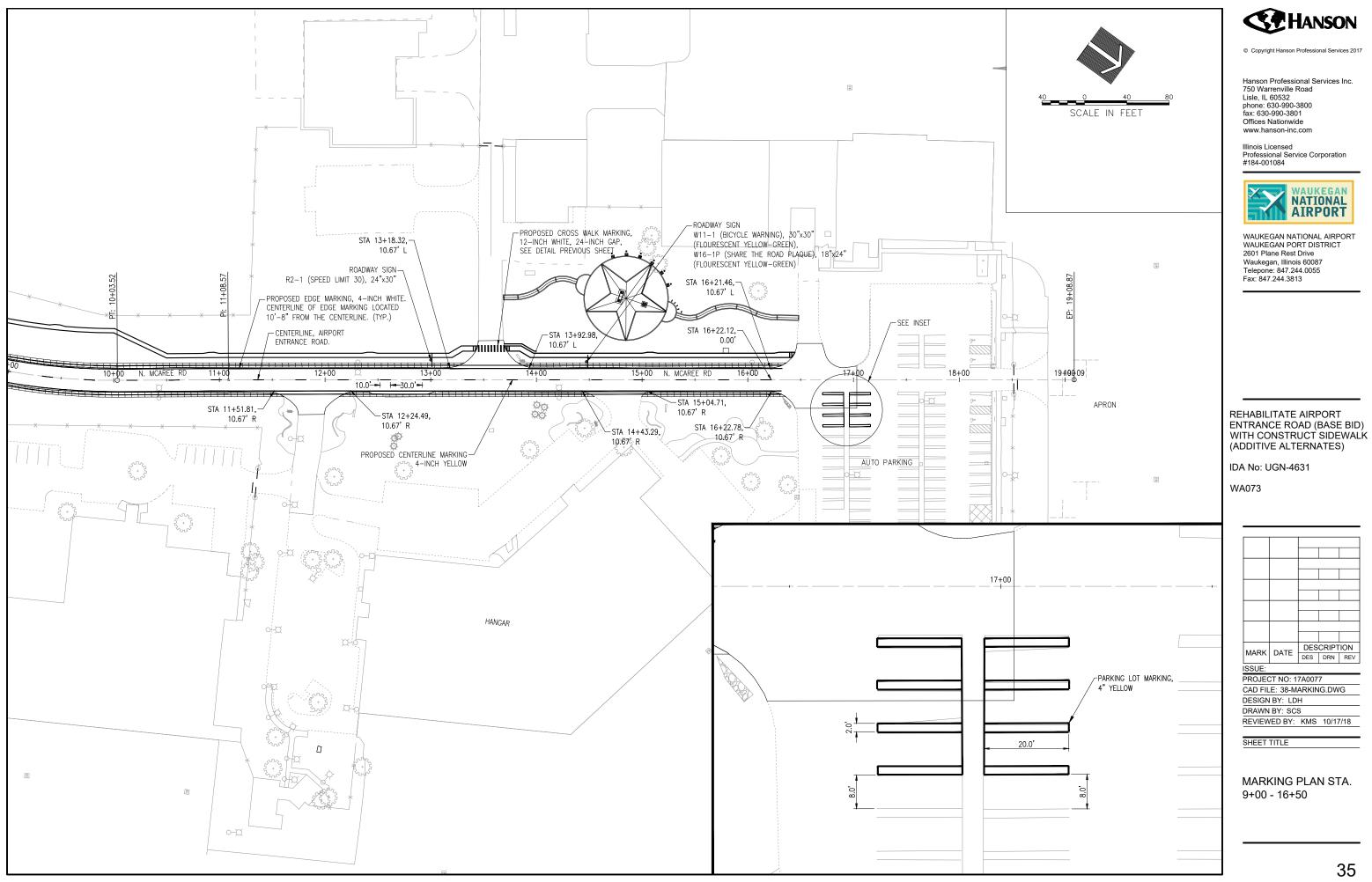
DRAINAGE SCHEDULE & DETAILS



PM SPITZ01394 17A0077D\CAD\AI 21, 2018 12:21 7.10BS\17A0077\1 NOV 1



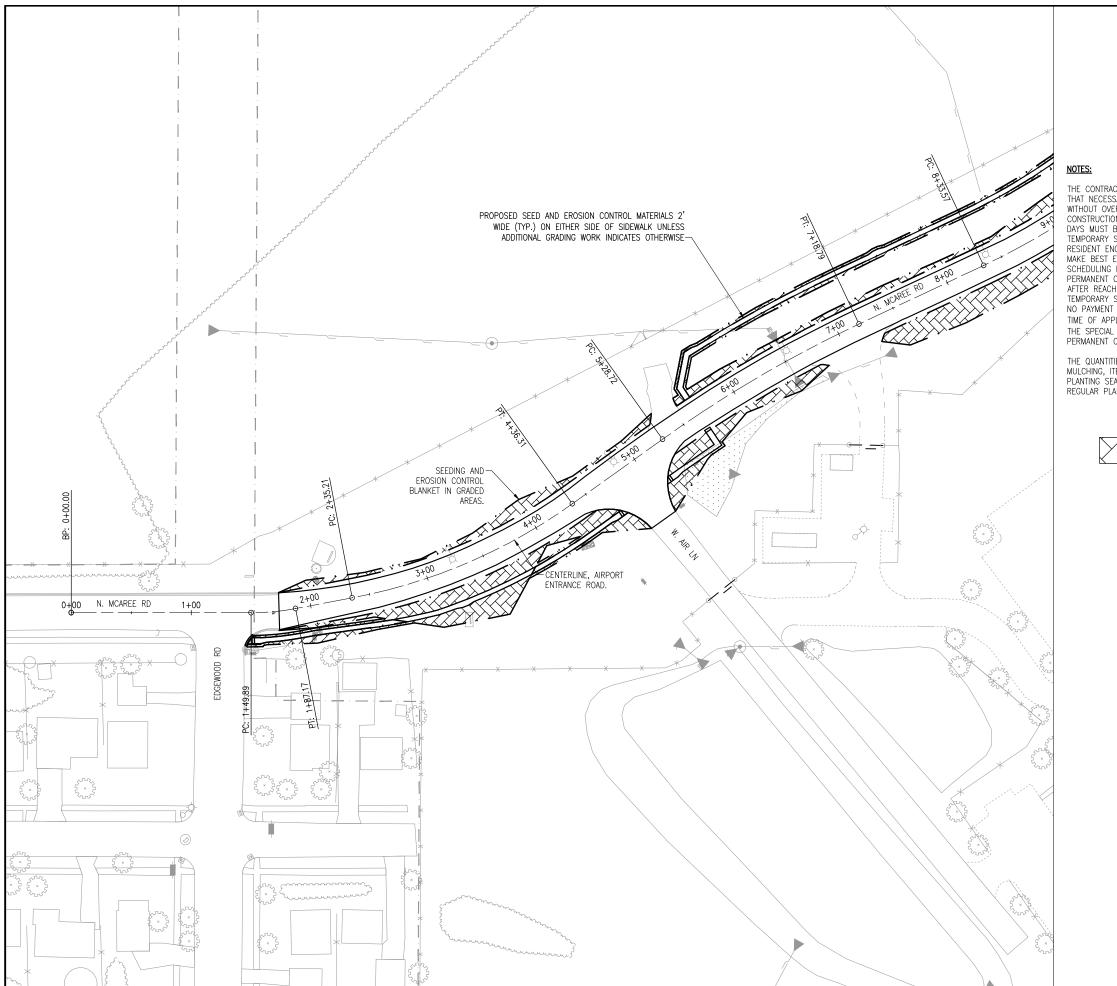
CHANSON



PM SPITZ01394 17A0077D\CAD\AH

/ 21, 2018 12:22 7J0BS\17A0077\1

Nov ::



NOV 21, 2018 12:23 PM SPIT201394 I:\17J0BS\17A0077\17A0077D\CAD\AIRPORT\SHEET\40THE CONTRACTOR SHALL LIMIT THE ACREAGE OF DISTURBED GROUND TO ONLY THAT NECESSARY FOR THE CONDUCT OF AN EFFICIENT CONSTRUCTION PROCESS WITHOUT OVER-EXPOSING NON-VEGETATED AREAS. ANY DISTURBED AREA OF CONSTRUCTION THAT WILL NOT BE REWORKED FOR A PERIOD LONGER THAN 14 DAYS MUST BE SEEDED OR MULCHED, WITH EITHER PERMANENT SEEDING, OR TEMPORARY SEEDING AND MULCHING, ITEM AR156533, AFTER APPROVAL BY THE RESIDENT ENGINEER OF THIS PROPOSED ACTION. THE CONTRACTOR SHALL MAKE BEST EFFORT TO REDUCE THE NEED FOR TEMPORARY COVERING BY SCHEDULING HIS EARTHWORK ACTIVITIES IN A PROPER SEQUENCE AND APPLY PERMANENT COVERING AT THE EARLIEST POSSIBLE DATE, WITHIN 14 DAYS, AFTER REACHING FINAL GRADE. OUTSIDE THE RECULAR PLANTING SEASON, TEMPORARY SEED AND MULCH SHALL BE PLACED AS STATED HERE. HOWEVER, NO PAYMENT FOR TEMPORARY SEEDING AND MULCHING WILL BE MADE IF THE TIME OF APPLICATION IS WITHIN THE REGULAR PLANTING SEASON(S) STATED IN THE SPECIAL PROVISIONS. DURING THE REGULAR PLANTING SEASON(S), ONLY PERMANENT COVERING SHALL BE PAID.

THE QUANTITIES SHOWN INCLUDE THE ESTIMATED TEMPORARY SEEDING AND MULCHING, ITEM AR156533, THAT MAY BE PLACED OUTSIDE THE REGULAR PLANTING SEASON. TEMPORARY SEEDING AND MULCHING PLACED DURING THE REGULAR PLANTING SEASON IS INCIDENTAL TO THE CONTRACT.



<]	
/		

SEEDING AND EROSION CONTROL BLANKET



© Copyright Hanson Professional Services 2017

Hanson Professional Services Inc. 750 Warrenville Road Lisle, IL 60532 phone: 630-990-3800 fax: 630-990-3801 Offices Nationwide www.hanson-inc.com

Illinois Licensed Professional Service Corporation #184-001084




WAUKEGAN NATIONAL AIRPORT WAUKEGAN PORT DISTRICT 2601 Plane Rest Drive Waukegan, Illinois 60087 Telepone: 847.244.0055 Fax: 847.244.3813

REHABILITATE AIRPORT ENTRANCE ROAD (BASE BID) WITH CONSTRUCT SIDEWALK (ADDITIVE ALTERNATES)

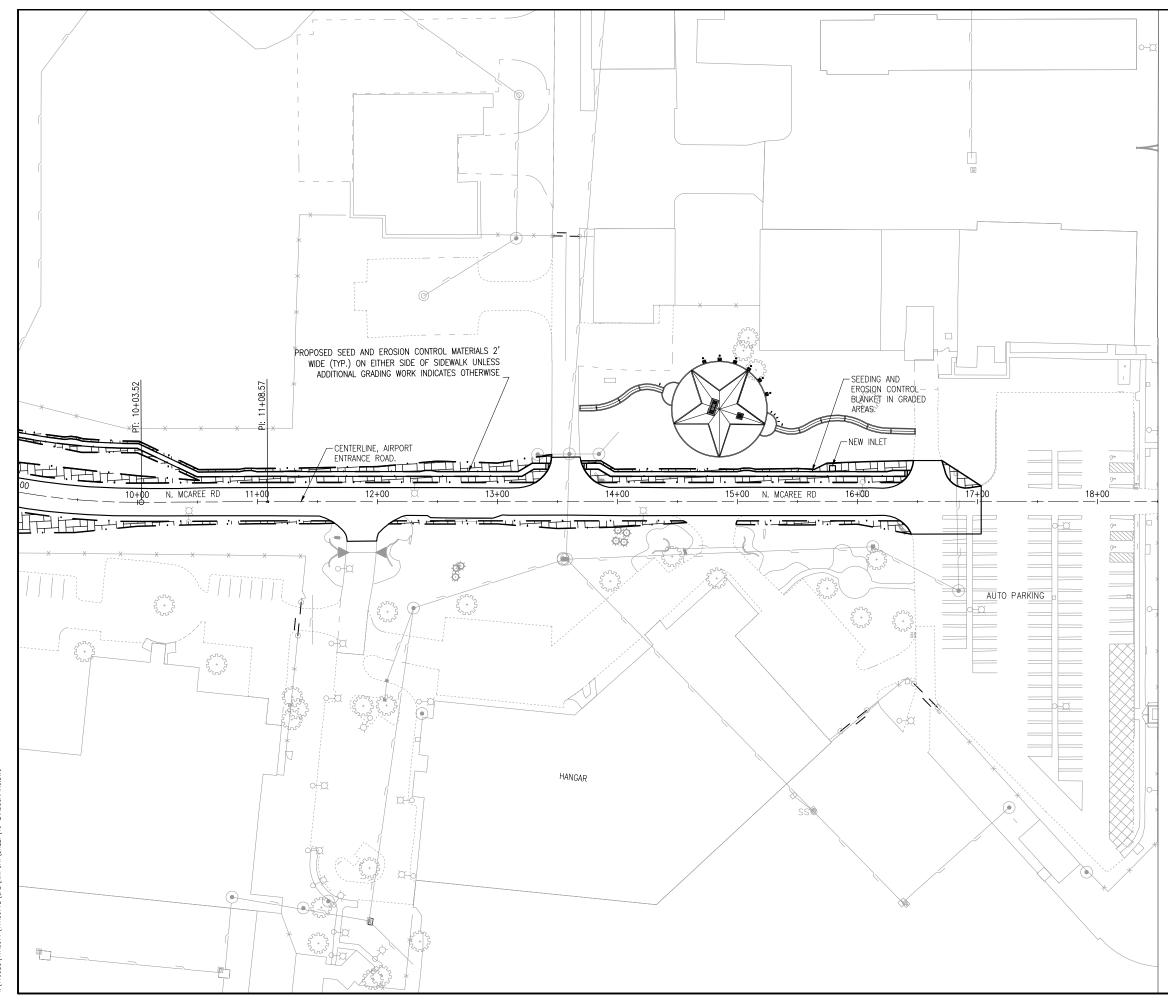
IDA No: UGN-4631

WA073

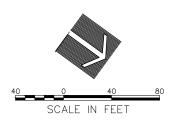


SHEET TITLE

LANDSCAPING PLAN



NOV 21, 2018 12:23 PM SPITZ01394 I:\17J0BS\17A0077\17A0077D\CAD\AIRPORT\SHEET\40-LANDSCAPI





© Copyright Hanson Professional Services 2017

Hanson Professional Services Inc. 750 Warrenville Road Lisle, IL 60532 phone: 630-990-3800 fax: 630-990-3801 Offices Nationwide www.hanson-inc.com

Illinois Licensed Professional Service Corporation #184-001084




WAUKEGAN NATIONAL AIRPORT WAUKEGAN PORT DISTRICT 2601 Plane Rest Drive Waukegan, Illinois 60087 Telepone: 847.244.0055 Fax: 847.244.3813

REHABILITATE AIRPORT ENTRANCE ROAD (BASE BID) WITH CONSTRUCT SIDEWALK (ADDITIVE ALTERNATES)

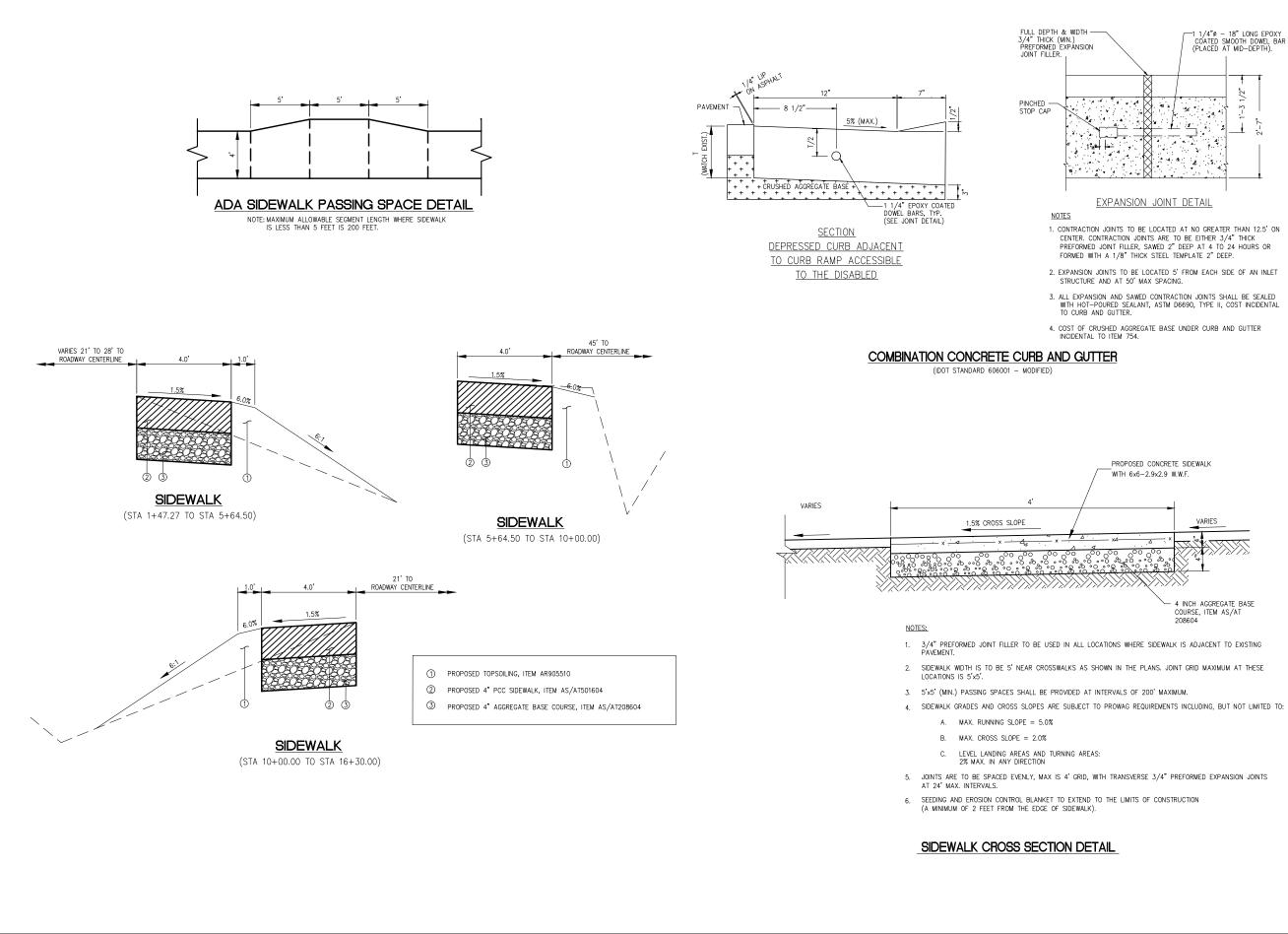
IDA No: UGN-4631

WA073



SHEET TITLE

LANDSCAPING PLAN





© Copyright Hanson Professional Services 201

Hanson Professional Services Inc. 750 Warrenville Road Lisle, IL 60532 phone: 630-990-3800 fax: 630-990-3801 Offices Nationwide www.hanson-inc.com

Illinois Licensed Professional Service Corporation #184-001084



WAUKEGAN NATIONAL AIRPORT WAUKEGAN PORT DISTRICT 2601 Plane Rest Drive Waukegan, Illinois 60087 Telepone: 847.244.0055 Fax: 847.244.3813

REHABILITATE AIRPORT ENTRANCE ROAD (BASE BID) WITH CONSTRUCT SIDEWALK (ADDITIVE ALTERNATES)

IDA No: UGN-4631

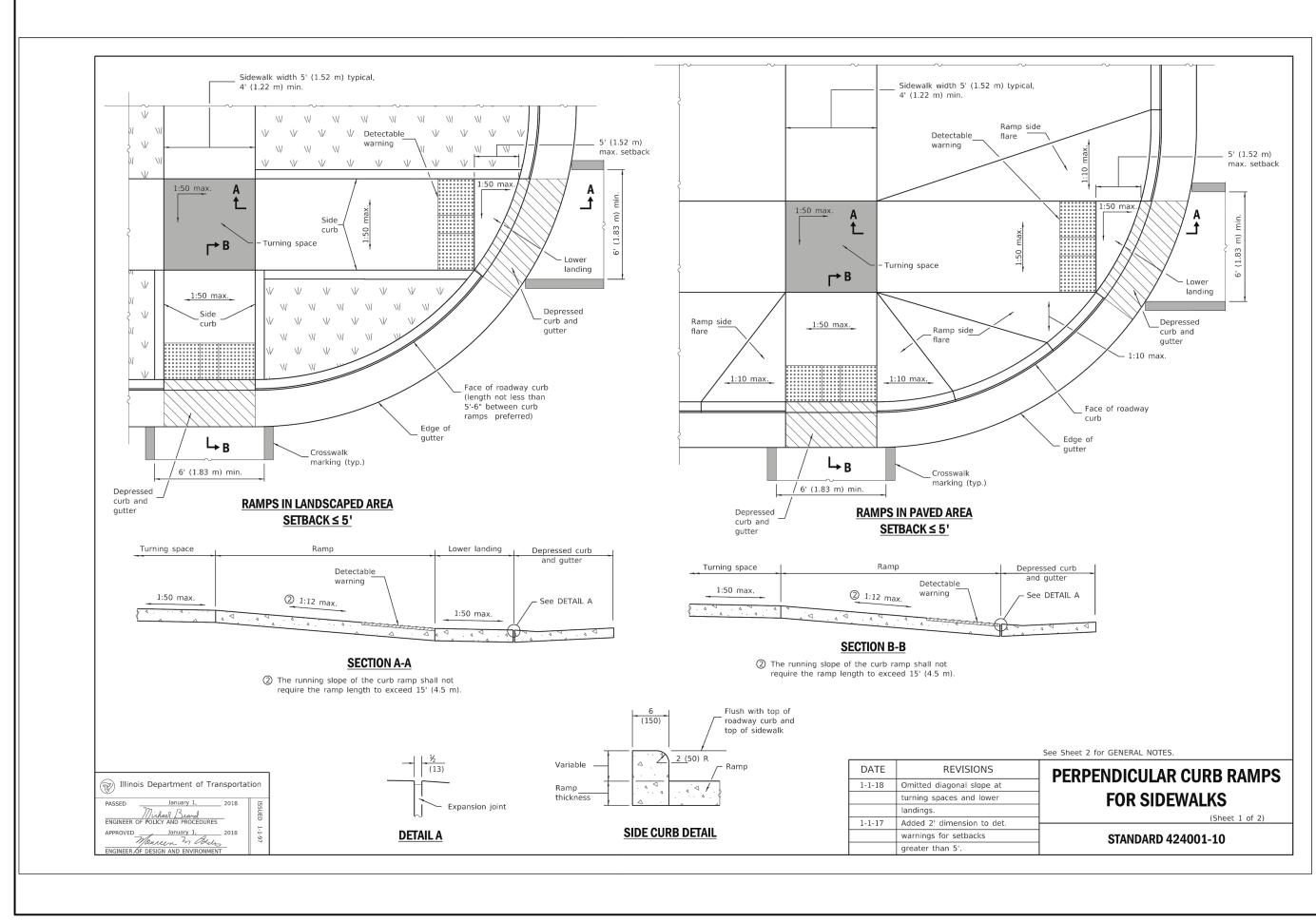
WA073



REVIEWED BY: KMS 10/17/18

SHEET TITLE

SIDEWALK AND CURB DETAILS



NOV 21, 2018 12:24 PM SPITZ01394 I:\17J0BS\17A0077\17A0077D\CAD\AIRPORT\SHEET\42-HWYSTD-



© Copyright Hanson Professional Services 2018

Hanson Professional Services Inc. 750 Warrenville Road Lisle, IL 60532 phone: 630-990-3800 fax: 630-990-3801 Offices Nationwide www.hanson-inc.com

Illinois Licensed Professional Service Corporation #184-001084



WAUKEGAN NATIONAL AIRPORT WAUKEGAN PORT DISTRICT 2601 Plane Rest Drive Waukegan, Illinois 60087 Telepone: 847.244.0055 Fax: 847.244.3813

REHABILITATE AIRPORT ENTRANCE ROAD

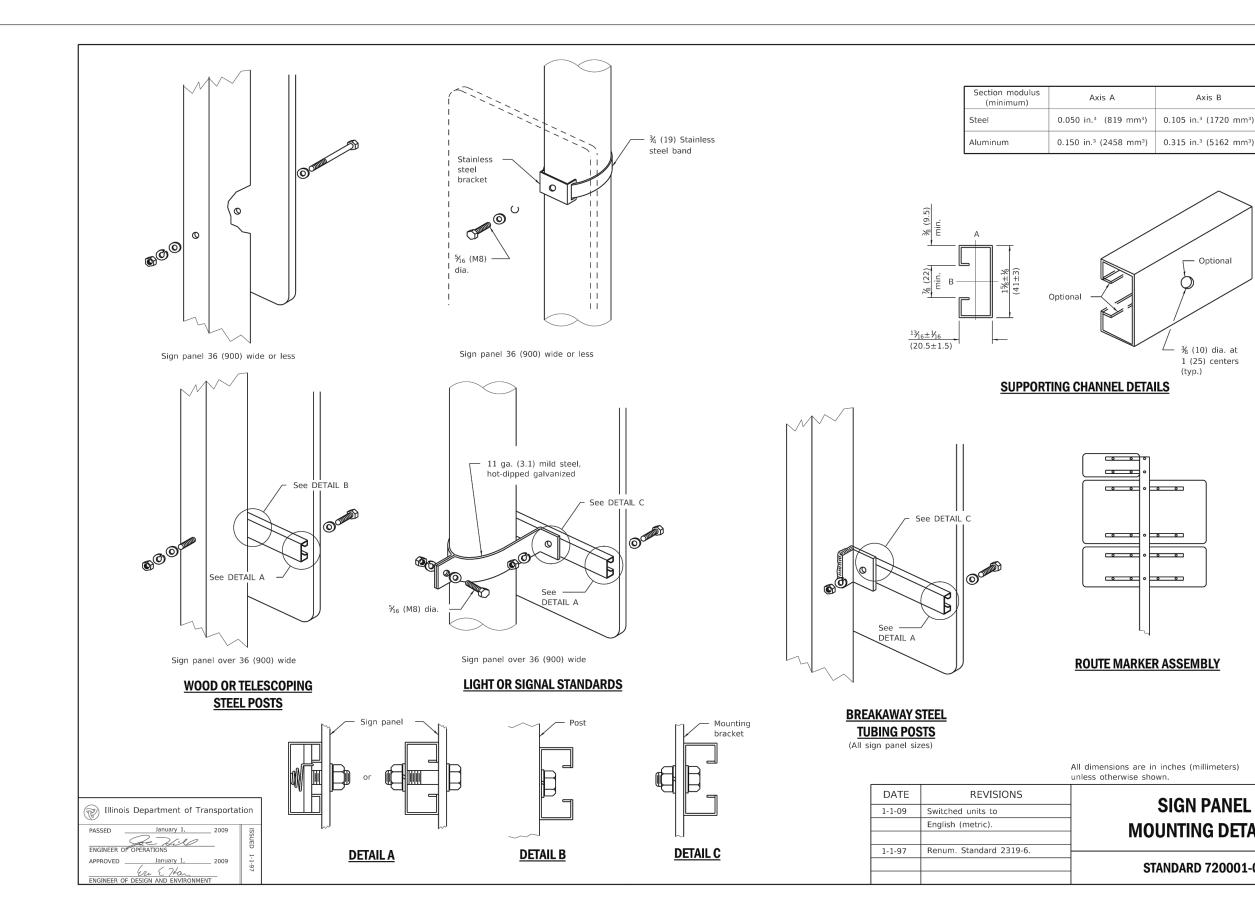
IDA No: UGN-4631

WA073

MARK	DATE	DESCRIPTION			
WARK	DATE	DES	DRN	REV	
ISSUE:	ISSUE:				
PROJEC	PROJECT NO: 17A0077				
CAD FILE: 42-HWYSTD-01.DWG					
DESIGN BY: KMA					
DRAWN	DRAWN BY: MWH				
REVIEWED BY: KMA 10/17/18					

SHEET TITLE

PERPENDICULAR CURB RAMP STANDARDS



	Axis B		
∂ mm³)	0.105 in. ³ (1720 mm ³)		
8 mm³)	0.315 in. ³ (5162 mm ³)		

MOUNTING DETAILS

STANDARD 720001-01



© Copyright Hanson Professional Services 2018

Hanson Professional Services Inc. 750 Warrenville Road Lisle, IL 60532 phone: 630-990-3800 fax: 630-990-3801 Offices Nationwide www.hanson-inc.com

Illinois Licensed Professional Service Corporation #184-001084



WAUKEGAN NATIONAL AIRPORT WAUKEGAN PORT DISTRICT 2601 Plane Rest Drive Waukegan, Illinois 60087 Telepone: 847.244.0055 Fax: 847.244.3813

REHABILITATE AIRPORT ENTRANCE ROAD

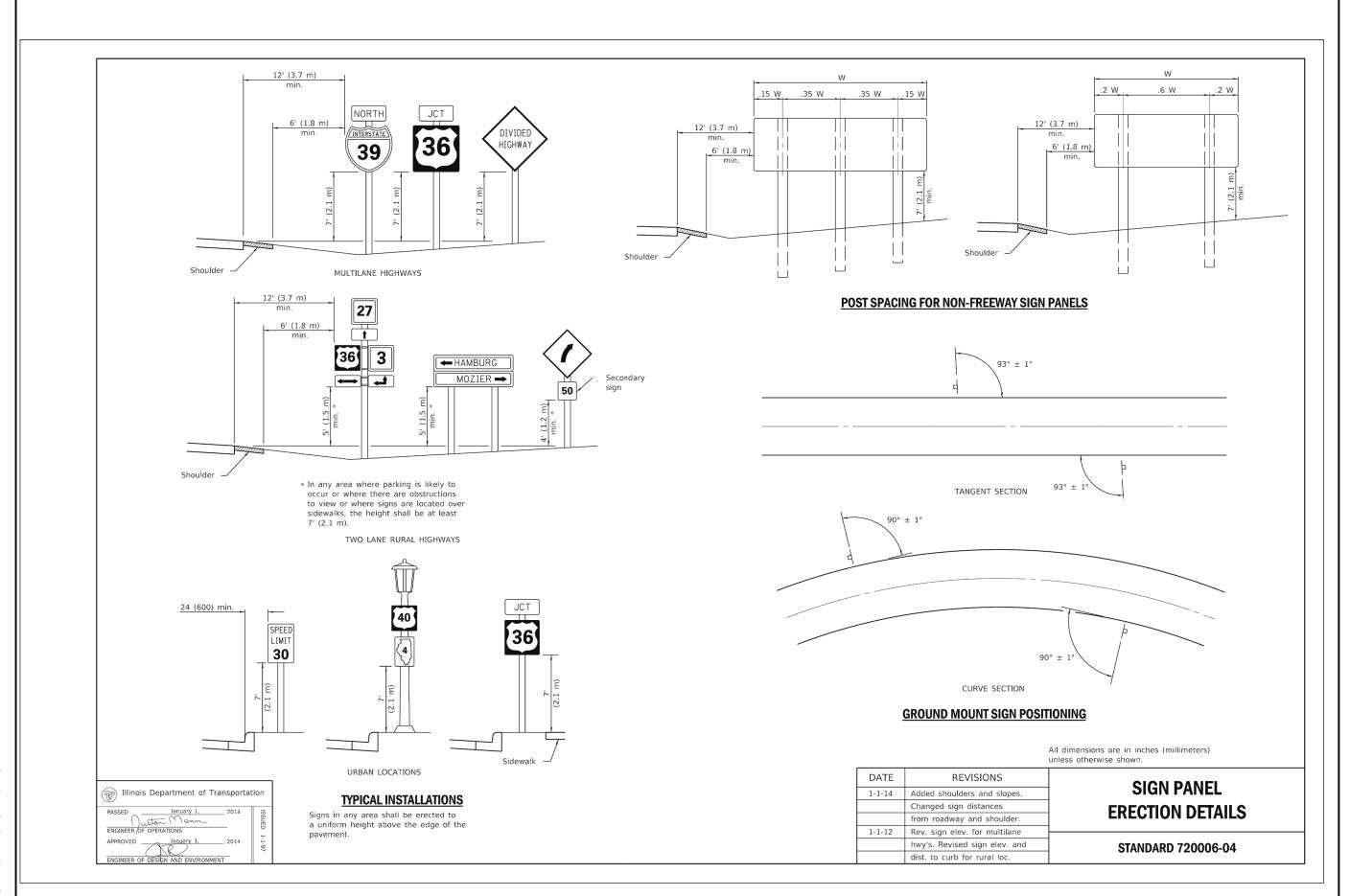
IDA No: UGN-4631

WA073

MARK	DATE	DESCRIPTION			
WARK	DATE	DES	-	REV	
ISSUE:	ISSUE:				
PROJEC	PROJECT NO: 17A0077				
CAD FILE: 43-HWYSTD-02.DWG					
DESIGN BY: KMA					
DRAWN BY: MWH					
REVIEWED BY: KMA 10/17/18					

SHEET TITLE

SIGN PANEL MOUNTING STANDARDS





© Copyright Hanson Professional Services 2018

Hanson Professional Services Inc. 750 Warrenville Road Lisle, IL 60532 phone: 630-990-3800 fax: 630-990-3801 Offices Nationwide www.hanson-inc.com

Illinois Licensed Professional Service Corporation #184-001084



WAUKEGAN NATIONAL AIRPORT WAUKEGAN PORT DISTRICT 2601 Plane Rest Drive Waukegan, Illinois 60087 Telepone: 847.244.0055 Fax: 847.244.3813

REHABILITATE AIRPORT ENTRANCE ROAD

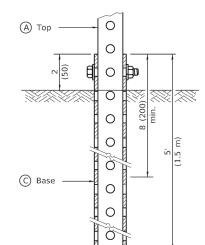
IDA No: UGN-4631

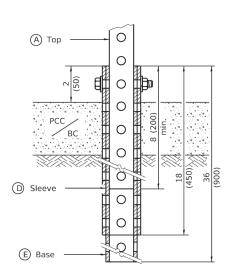
WA073

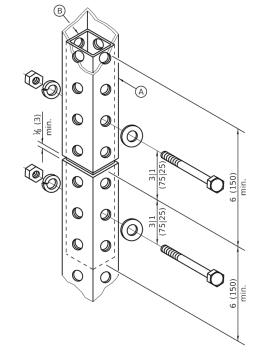
MARK	DATE	DESCRIPTION			
IVIARE	DATE	DES	DRN	REV	
ISSUE:					
PROJEC	PROJECT NO: 17A0077				
CAD FILE: 44-HWYSTD-02.DWG					
DESIGN BY: KMA					
DRAWN BY: MWH					
REVIEWED BY: KMA 10/17/18					

SHEET TITLE

SIGN PANEL ERECTION STANDARDS







GROUND MOUNT DETAIL

PAVEMENT MOUNT DETAIL

SPLICE DETAIL

A 2 x 2 x var. (51 x 51 var.) (B) $1\frac{3}{4} \times 1\frac{3}{4} \times 12$ (44 × 44 × 300) (C) $2\frac{1}{4} \times 2\frac{1}{4} \times 60$ (57 x 57 x 1500) D 2½ x 2½ x 18 (64 x 64 x 450) (E) 2¼ × 2¼ × 36) (57 × 57 × 900)

			unless otherwise shown.
	DATE	REVISIONS	
Illinois Department of Transportation	1-1-09	Switched units to	TELES
PASSED January 1, 2009		English (metric).	SIG
Se fill SUE			510
ENGINEER OF OPERATIONS	1-1-07	New Standard. Used to	
APPROVED January 1, 2009		be part of Standard	STAN
ENGINEER OF DESIGN AND ENVIRONMENT		720006.	

8 NOV 21, 2018 12:26 PM SPITZ01394 I:\17J0BS\17A0077\17A0077D\CAD\A

OWG



© Copyright Hanson Professional Services 2018

Hanson Professional Services Inc. 750 Warrenville Road Lisle, IL 60532 phone: 630-990-3800 fax: 630-990-3801 Offices Nationwide www.hanson-inc.com

Illinois Licensed Professional Service Corporation #184-001084



WAUKEGAN NATIONAL AIRPORT WAUKEGAN PORT DISTRICT 2601 Plane Rest Drive Waukegan, Illinois 60087 Telepone: 847.244.0055 Fax: 847.244.3813

REHABILITATE AIRPORT ENTRANCE ROAD

IDA No: UGN-4631

WA073

MARK	DATE	DESCRIPTION		
		DES	DRN	REV
ISSUE:				
PROJEC	CT NO: 1	7A007	7	
CAD FILE: 45-HWYSTD-02.DWG				
DESIGN BY: KMA				
DRAWN BY: MWH				
REVIEW	/ED BY:	KMA	10/17	7/18

SHEET TITLE

TELESCOPING STEEL SIGN SUPPORT STANDARDS

GENERAL NOTES

All bolts ¾ (M10) hex head zinc or cadmium plated.

All dimensions are in inches (millimeters)

ESCOPING STEEL IGN SUPPORT

ANDARD 728001-01