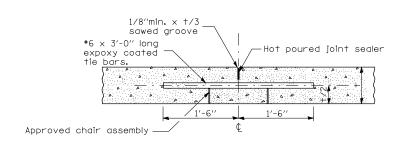
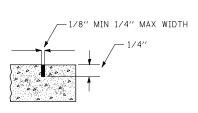


PLAN

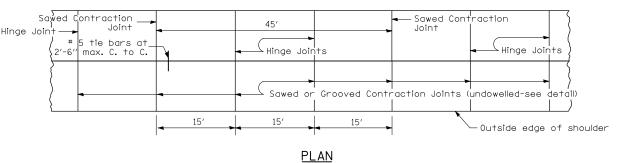
EXISTING JOINTED PORTLAND CEMENT CONCRETE PAVEMENT



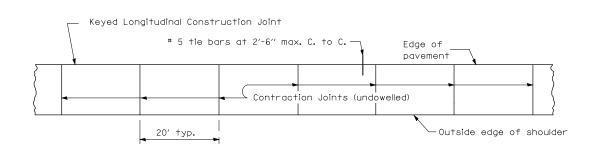
DETAIL OF HINGE JOINT



DETAIL OF
Sawed or Grooved
Contraction Joint
For
TYPICAL P.C.C. PAVED SHOULDER



TYPICAL P.C.C. PAVED SHOULDER ADJACENT TO JOINTED PAVEMENT



PLAN

TYPICAL P.C.C. PAVED SHOULDER ADJACENT TO CONTINUOUSLY REINFORCED PAVEMENT

GENERAL NOTE

#4 tie bars may be used when the pavement is less than 9" thick.

FILE NAME =	USER NAME = bucklesjj	DESIGNED -	REVISED -	DETAILS OF EXISTING JOINTED P.C.C. PAVEMENT (HINGE-JOINTED)		F.A.I.	SECTION	COUNTY TOTAL SHEET	
c:\pw_work\pwidot\bucklesjj\d0239130\D57	0878-sht-details.dgn	DRAWN -	REVISED -	STATE OF ILLINOIS	AND ADJACENT P.C.C. SHOULDER		39	57(2,3,4)PATCHING-1	MCLEAN 16 16
	PLOT SCALE = 40.00000 '/ IN.	CHECKED -	REVISED -	DEPARTMENT OF TRANSPORTATION					CONTRACT NO. 70878
	PLOT DATE = 10/19/2010	DATE -	REVISED -	SCAI	SCALE: N/A	SHEET NO. 1 OF 1 SHEETS STA. N/A TO STA. N/A		ILLINOIS FED. AID PROJECT	