03-03-2017 LETTING ITEM 036

FOR INDEX OF SHEETS, SEE SHEET NO. 2

STATE OF ILLINOIS

DEPARTMENT OF TRANSPORTATION

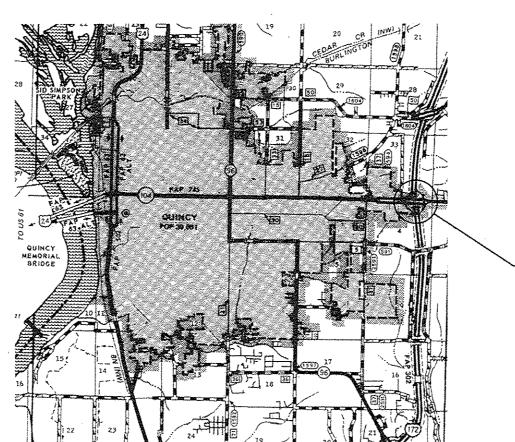
DIVISION OF HIGHWAYS

PROPOSED BRIDGE REPAIRS

FAI 172 (I-172) SECTION (1-5) BRR, BJR

BRIDGE REPAIRS ADAMS COUNTY

C-96-022-17



D-96-022-17


LOCATION OF SECTION INDICATED THUS: --

PROJECT LOCATION - SN 001-0047 IL 104 OVER 1-172 EAST EDGE OF QUINCY

STATE OF ILLINOIS

PRINTED BY THE AUTHORITY OF THE STATE OF ILLINOIS

DIRECTOR OF DOG Cam Darelopnon



ENGINEERING SCALES. REDUCED SIZED PLANS WILL NOT CONFORM TO STANDARD SCALES. IN MAKING MEASUREMENTS ON REDUCED PLANS, THE ABOVE SCALES MAY BE USED.

JOINT UTILITY LOCATION INFORMATION FOR EXCAVATION 1-800-892-0123

BRIDGE MAINTENANCE ENGINEER - BRANDON DUDLEY (217) 785-9290 BRIDGE INSPECTION ENGINEER - DAVE COPENBARGER (217) 785-5306

GROSS LENGTH = 220 FT = 0.04 MI NET LENGTH = 220 FT = 0.04 MI

CONTRACT NO. 72J60



INDEX OF SHEETS

1 COVER SHEET 2 INDEX, STANDARDS, GENERAL NOTES, SIGNATURES, & SUMMARY OF QUANTITIES 3-6 BRIDGE PLANS - SN 001-0047

HIGHWAY STANDARDS

000001-06 001006 701101-05 701106-02 701400-09 701406-11 701601-09 701901-06

GENERAL NOTES:

STATE OF ILLINOIS DEPARTMENT OF TRANSPORTATION **DIVISION OF HIGHWAYS** DISTRICT 6

ENGINEER OF OPERATIONS

EXAMINED December

n Muhambeau
ENGINEER OF PROJECT IMPLEMENTATION

12 20 16

NOT PROGRAM DEVELOPMENT

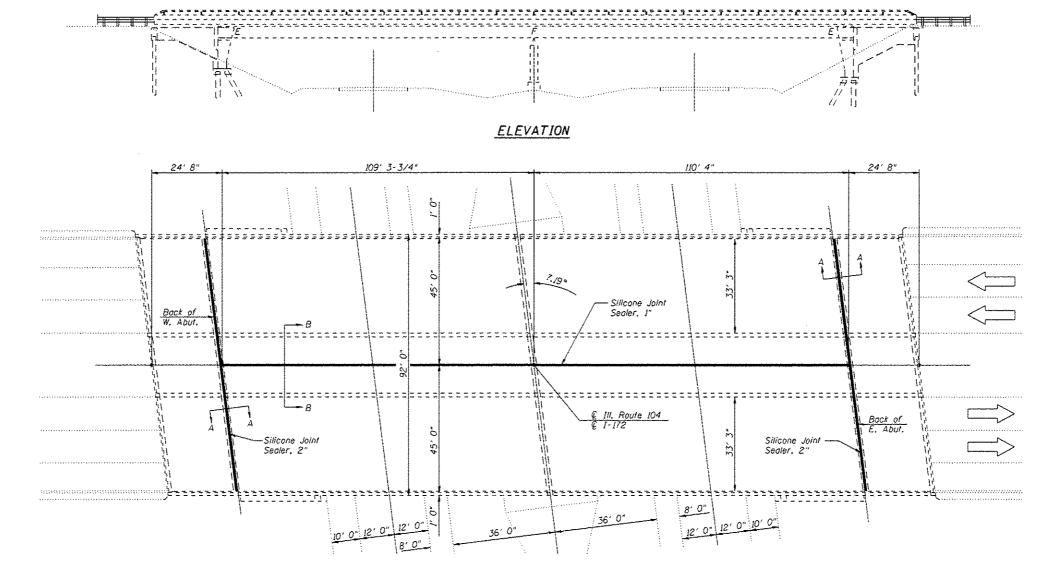
			URBAN	100% STATE
		1	1	BRIDGE
CODE		}	TOTAL	0014
NO.	ITEM	UNIT	QUANTITY	ADAMS
new treestand				
67100100	MOBILIZATION	L SUM	1	1
70100700	TRAFFIC CONTROL AND PROTECTION, STANDARD 701406	L SUM	. 1	1
70102630	TRAFFIC CONTROL AND PROTECTION, STANDARD 701601	L SUM	1	1
Z0012754	STRUCTURAL REPAIR OF CONCRETE (DEPTH EQUAL TO OR LESS THAN 5 INCHES)	SQ FT	500	500
70001004	SILICONE JOINT SEALER, 1"	FOOT	220	220
Z0021904	SILICONG JUDY SEALER, I	1 7001	220	220
Z0021908	SILICONE JOINT SEALER, 2"	FOOT	186	186
		<u> </u>		•
od to annual to an				
			·	
				······································
	. , , , , , , , , , , , , , , , , , , ,			
-				
			<u> </u>	
	-			
Perture				w
- Annual Control of Co				
			ļi	
		-	-	
L	L	<u> </u>	L	

6-01012-0000 100% STATE

FILE NAME .	USER NAME . dudleybm	DESIGNED -	REVISEO -
O:\OPERATIONS\Bridges\Bridgeplans_EAD\7	J68 - 8818847 substructure repair/planshest	eorawn -	REVISED -
	PLCT SCALE . 188.0888 '/ in.	CHECKED -	REVISED -
Default	PLOT DATE . 12/12/2016	DATE -	REVISED -

SCALE:

INDEX OF SHEETS, STANDARDS, GENERAL NOTES,	F.A.I. RTE.	SECTION	COUNTY	TOTAL	SHEET NO.	
SIGNATURES, & SUMMARY OF QUANTITITES	172	(1-5) BRR, BJR	ADAMS	6	2	
SIGNATURES, & SUMMART OF WARTHING			CONTRAC	NO.	72J60	
SHEET OF SHEETS STA. TO STA.	ILLINOIS FED. AID PROJECT					



GENERAL NOTES:

PLAN DIMENSIONS AND DETAILS RELATIVE TO EXISTING PLANS ARE SUBJECT TO NOMINAL CONSTRUCTION VARIATIONS. THE CONTRACTOR SHALL FIELD VERIFY EXISTING DIMENSIONS AND DETAILS AFFECTING NEW CONSTRUCTION AND MAKE NECESSARY APPROVED ADJUSTMENTS PRIOR TO CONSTRUCTION OF OR ORDERING OF MATERIALS. SUCH VARIATIONS SHALL NOT BE CAUSE FOR ADDITIONAL COMPENSATION FOR A CHANGE IN THE SCOPE OF WORK, HOWEVER, THE CONTRACTOR WILL BE PAID FOR THE QUANTITY ACTUALLY FURNISHED AT THE UNIT PRICE BID FOR THE WORK.

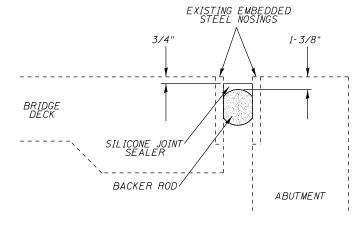
EXISTING REINFORCEMENT BARS EXTENDING INTO THE REMOVAL AREA SHALL BE CLEANED, STRAIGHTENED. AND INCORPORATED INTO THE NEW CONSTRUCTION. ANY REINFORCEMENT BARS THAT ARE DAMAGED DURING CONCRETE REMOVAL SHALL BE REPLACED WITH AN APPROVED BAR SPLICER OR ANCHORAGE SYSTEM, COST INCLUDED WITH CONCRETE REMOVAL.

PLAN

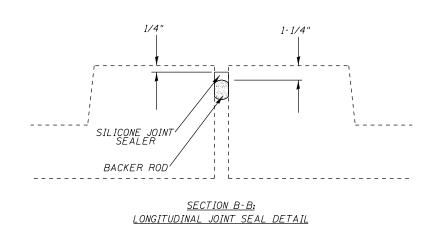


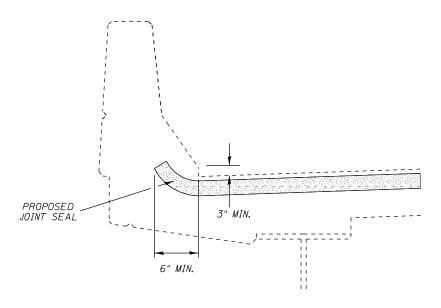
BILL OF MATERI	AL	
ITEM	UNIT	OUANTITY
SILICONE JOINT SEALER, 2"	FOOT	186
SILICONE JOINT SEALER. I"	FOOT	220
STRUCTURAL REPAIR OF CONCRETE	SO. FT.	500
(DEPTH EQUAL TO OR LESS THAN 5")		

FILE NAME :	USER NAME = dualoyba	DESIGNED -	REVISED -			BRIDGE PLAN & ELEVATION		A.I. SECTION	COUNTY TOTAL SHEET	
On OPERATIONS \ 8 ridges \ 8 ridgeplans . CAO\ ?	2360 - 0010047 substructure repair/plansheet	H O RAWN -	REVISED -	STATE OF ILLINOIS	1 1 1 1 1 1 1 1 1 1 1 1 1 1 1 1 1 1 1 1				172 (1-5) BRR. (BJR ADAMS 6 3
	PLOT SCALE . 190,8968 1/ In.	CHECKED ~	REVISED -	DEPARTMENT OF TRANSPORTATION	SN 001-0047				CONTRACT NO. 72J60	
Default	PL01 DATE * 12/13/2016	DATE -	REVISED -		SCALC: SHEET 1 OF 4 SHEETS STA, TO STA.		TO STA.	ILLR	NOIS FED. AID PROJECT	



<u>SECTION A-A:</u> <u>SILICONE JOINT SEALER DETAIL</u>





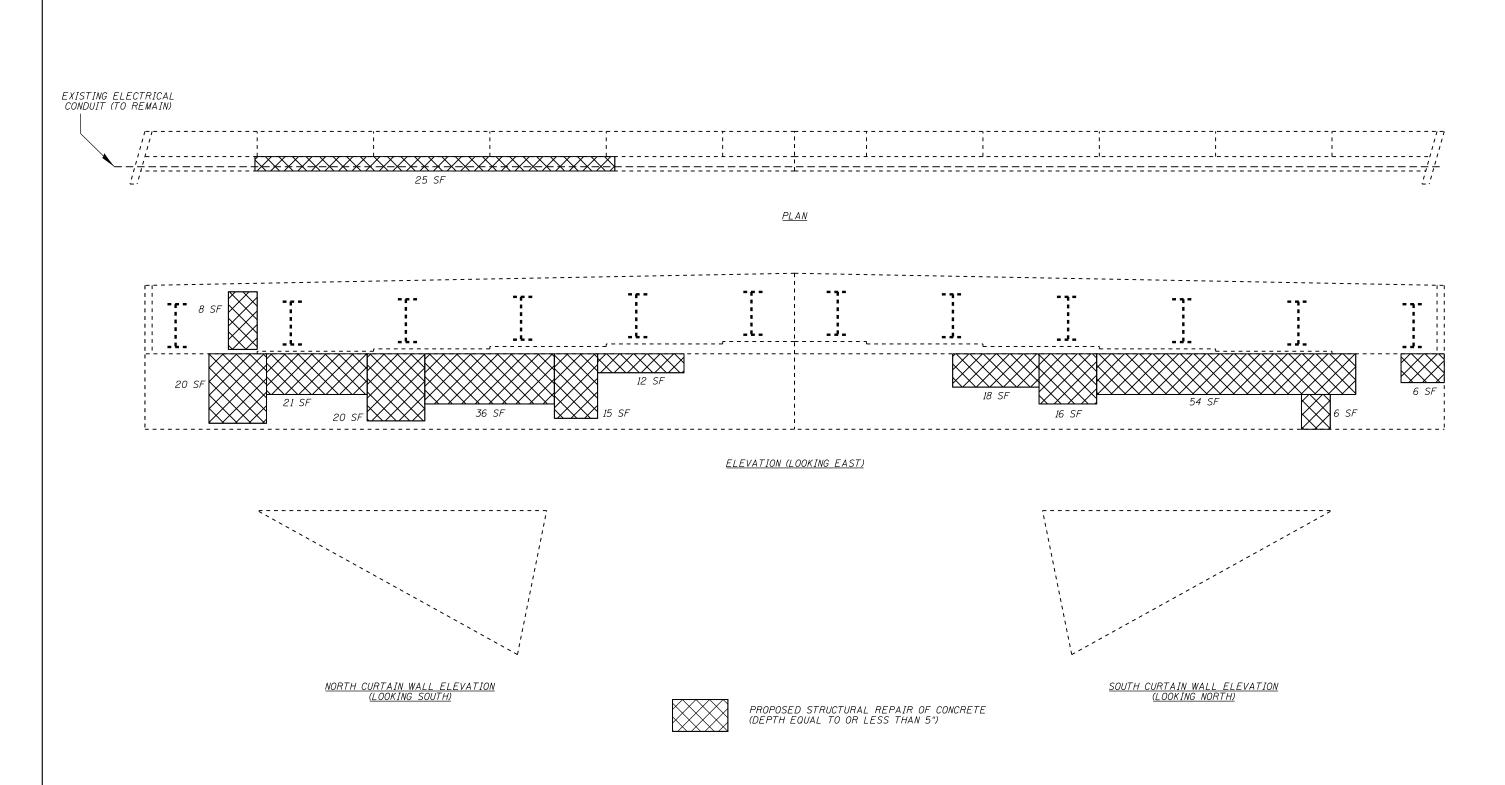
TYPICAL PARAPET CROSS SECTION:

JOINT SEALER END TREATMENT

NOTES.

- REMOVAL OF EXISTING SILICONE EXPANSION JOINTS SHALL BE INCLUDED IN THE COST OF SILICONE JOINT SEAL.
- JOINT WIDTHS SPECIFIED IN PLANS ARE AT 50° F. THE CONTRACTOR SHALL INSTALL BACKER ROD HAVING A DIAMETER 25% GREATER THAN THE JOINT OPENING AT THE TIME OF INSTALLATION.

FI	ILE NAME =	USER NAME = dudleybm	DESIGNED -	REVISED -			JOINT REPAIR DETAILS		F.A.I. RTE.	SECTION	COUNTY	TOTAL SHEET SHEETS NO.
0:	:\OPERATIONS\Bridges\Bridgeplans_CAD\72	J60 - 0010047 substructure repair\plansheet.		REVISED -	STATE OF ILLINOIS		SN 001-0047		172	(1-5) BRR, BJR	ADAMS	6 4
		PLOT SCALE = 100.0000 '/ in.	CHECKED -	REVISED -	DEPARTMENT OF TRANSPORTATION	3N 001-0047					CONTRACT	NO. 72J60
De	efault	PLOT DATE = 12/13/2016	DATE -	REVISED -		SCALE: SHEET 2 OF 4 SHEETS STA. TO STA.		ILLINOIS FED		ED. AID PROJECT		

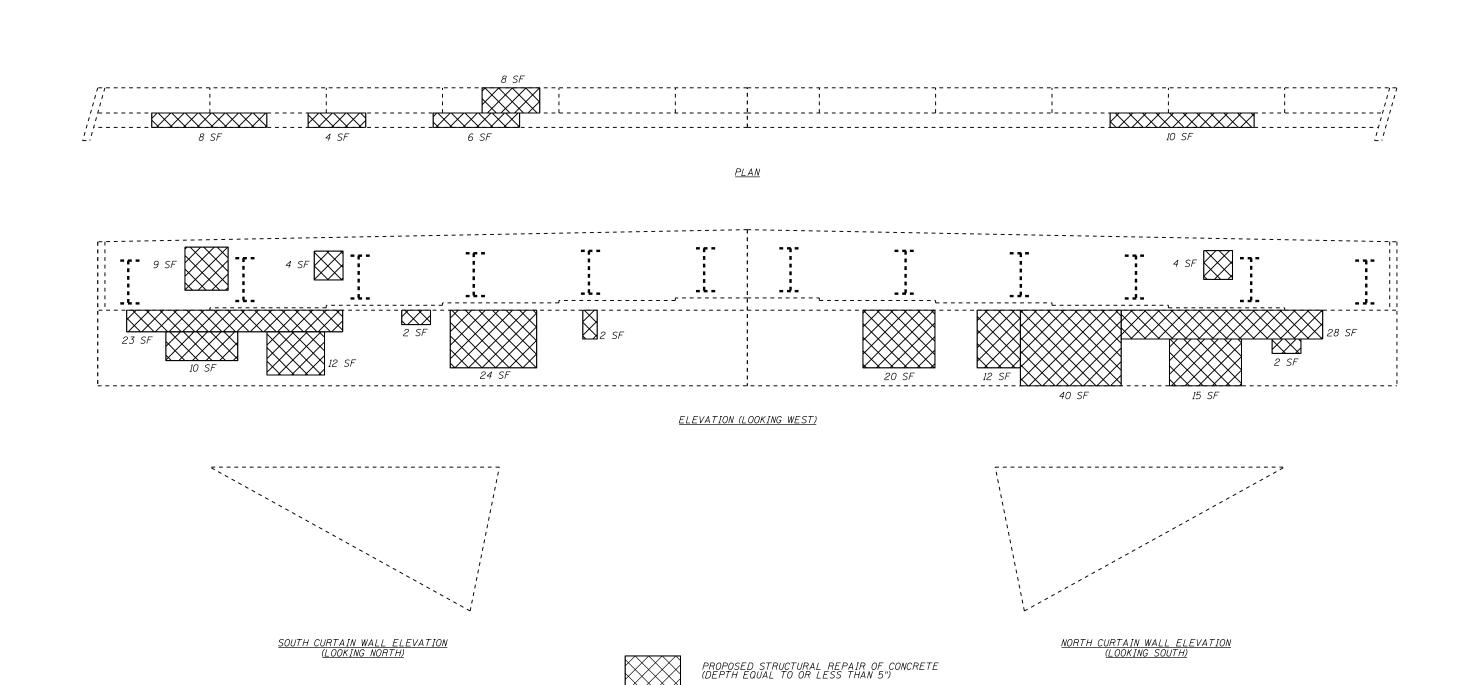


NOTE

EXISTING ELECTRICAL CONDUIT WHICH INTERFERES WITH CONCRETE REPAIRS SHALL BE DETACHED FROM THE ABUTMENT AND TEMPORARILY SUPPORTED WHILE REPAIRS ARE UNDERTAKEN. UPON COMPLETION OF THE REPAIRS, THE CONDUIT SHALL BE RE-ATTACHED TO THE ABUTMENT TO THE SATISFACTION OF THE ENGINEER. ANY NEW FASTENERS OR HARDWARE REQUIRED SHALL BE APPROVED BY THE ENGINEER. ALL COSTS ASSOCIATED WITH THIS NOTE SHALL BE INCLUDED IN THE BID PRICE FOR STRUCTURAL REPAIR OF CONCRETE.

EXISTING CONDUIT ON THE FACE OF THE WEST ABUTMENT IS NOT SHOWN AND WILL BE PERMANENTLY REMOVED BY IDOT PRIOR TO THE START OF CONSTRUCTION.

Γ	FILE NAME =	USER NAME = dudleybm	DESIGNED -	REVISED -			EAST ABUTMENT REPAIR DETAILS	F.A.I. RTF	SECTION	COUNTY	TOTAL SHEET
	0:\OPERATIONS\Bridges\Bridgeplans_CAD\72	J60 - 0010047 substructure repair\planshee	tag⊕RAWN –	REVISED -	STATE OF ILLINOIS			172	(1-5) BRR. BJR	ADAMS	6 5
		PLOT SCALE = 100.0000 '/ in.	CHECKED -	REVISED -	DEPARTMENT OF TRANSPORTATION		SN 001-0047			CONTRACT	NO. 72J60
	Default	PLOT DATE = 12/13/2016	DATE -	REVISED -		SCALE: SHEET 3 OF 4 SHEETS STA. TO STA.			ILLINOIS FED.	AID PROJECT	



NOTE

EXISTING ELECTRICAL CONDUIT WHICH INTERFERES WITH CONCRETE REPAIRS SHALL BE DETACHED FROM THE ABUTMENT AND TEMPORARILY SUPPORTED WHILE REPAIRS ARE UNDERTAKEN. UPON COMPLETION OF THE REPAIRS, THE CONDUIT SHALL BE RE-ATTACHED TO THE ABUTMENT TO THE SATISFACTION OF THE ENGINEER. ANY NEW FASTENERS OR HARDWARE REQUIRED SHALL BE APPROVED BY THE ENGINEER. ALL COSTS ASSOCIATED WITH THIS NOTE SHALL BE INCLUDED IN THE BID PRICE FOR STRUCTURAL REPAIR OF CONCRETE.

EXISTING CONDUIT ON THE FACE OF THE WEST ABUTMENT IS NOT SHOWN AND WILL BE PERMANENTLY REMOVED BY IDOT PRIOR TO THE START OF CONSTRUCTION.

FILE NAME =	USER NAME = dudleybm	DESIGNED -	REVISED -			WEST ABUTMENT REPAIR DETAILS	F.A.I. RTF	SECTION	COUNTY	TOTAL SHEET
0:\OPERATIONS\Bridges\Bridgeplans_CAD\72	J60 - 0010047 substructure repair\plansheet	.d⊕RAWN -	REVISED -	STATE OF ILLINOIS			172	(1-5) BRR. BJR	ADAMS	6 6
	PLOT SCALE = 100.0000 ' / in.	CHECKED -	REVISED -	DEPARTMENT OF TRANSPORTATION	SN 001-0047				CONTRACT	T NO. 72J60
Default	PLOT DATE = 12/13/2016	DATE -	REVISED -		SCALE: SHEET 4 OF 4 SHEETS STA. TO STA.			ILLINOIS FED.	AID PROJECT	