INDEX OF SHEETS 03-04-2016 LETTING ITEM 031

STATE OF ILLINOIS

DEPARTMENT OF TRANSPORTATION


DIVISION OF HIGHWAYS

PROPOSED HIGHWAY PLANS

F.A.P. ROUTE 649 (IL 17)
SECTION (108BR-1)BP
STRUCTURAL STEEL CLEANING AND PAINTING
LIVINGSTON COUNTY

C-93-121-15

S.N. 053-0026
STA. 56 + 16.00
OVER THE
VERMILLION RIVER
1.3 MILES EAST
OF IL 23



COVER SHEET

0

0

0

0

GENERAL NOTES
SUMMARY OF QUANTITIES

TYPICAL SECTIONS

PAVEMENT STRIPING

STANDARDS

TRAFFIC CONTROL DEVICES

TEMPORARY CONCRETE BARRIER

000001-06

701001-02

701006-05

701201-04

701206-03

701321-14

701901-04

TRAFFIC CONTROL AND PROTECTION DETAILS TEMPORARY INFORMATION SIGNING

STRUCTURE PLANS FOR STRUCTURE NO. 053-0026

STANDARD SYMBOLS, ABBREVIATIONS AND PATTERNS

OFF-ROAD OPERATIONS 2L, 2W, MORE THAN 15' (4.5 m) AWAY

LANE CLOSURE, 2L, 2W, DAY ONLY, FOR SPEEDS ≥ 45 MPH

LANE CLOSURE, 2L, 2W, BRIDGE REPAIR WITH BARRIER

LANE CLOSURE, 2L, 2W, NIGHT ONLY, FOR SPEEDS≥ 45 MPH

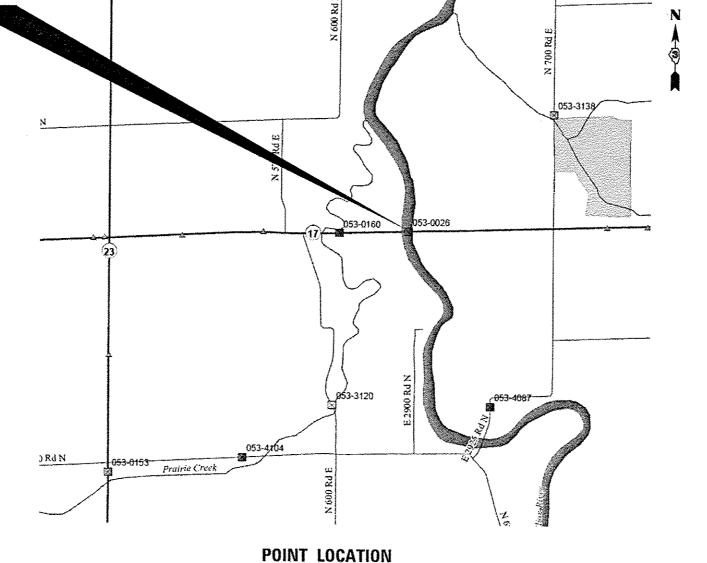
OFF-ROAD OPERATIONS 2L, 2W, 15' (4.5 m) TO 24" (600 mm) FROM

FULL SIZE PLANS HAVE BEEN PREPARED USING STANDARD ENGINEERING SCALES. REDUCED SIZED PLANS WILL NOT CONFORM TO STANDARD SCALES. IN MAKING MEASUREMENTS ON REDUCED PLANS, THE ABOVE SCALES MAY BE USED.

J.U.L.I.E.
JOINT UTILITY LOCATION INFORMATION FOR EXCAVATION
1-800-892-0123
OR 811

PROJECT ENGINEER: JOE KANNEL P.E. UNIT CHIEF: RON WOODSHANK TOWNSHIP: NEWTOWN

CONTRACT NO. 66E89



RTE. SECTION COUNTY TOTAL SHEETS NO.

649 (1088R-1)BP LIVINGSTON 13 1

RELIMOIS CONTRACT NO. 66E89

D-93-059-15



MINOR ARTERIAL

F.A.P. 649


2013

ADT | 1450

P.V. 89.66%

S.U. 6.21%

M.U. 4.14%



PRINTED BY THE AUTHORITY OF THE STATE OF ILLINOIS

COMMITMENTS

GENERAL NOTES

- 1. STRUCTURE NO. 053-0026 SHALL BE DESIGNATED AS "LOCATION I".
- 2. PLAN DIMENSIONS AND DETAILS RELATIVE TO EXISTING PLANS ARE SUBJECT TO NOMINAL CONSTRUCTION VARIATIONS. THE CONTRACTOR SHALL FIELD VERIFY EXISTING DIMENSIONS AND DETAILS AFFECTING NEW CONSTRUCTION AND MAKE NECESSARY APPROVED ADJUSTMENTS PRIOR TO CONSTRUCTION OR ORDERING OF MATERIALS. SUCH VARIATIONS SHALL NOT BE CAUSE FOR ADDITIONAL COMPENSATION FOR A CHANGE IN SCOPE OF WORK; HOWEVER, THE CONTRACTOR WILL BE PAID FOR THE QUANTITY ACTUALLY FURNISHED AT THE UNIT PRICE BID FOR THE WORK.
- THE SSPC-OPI "PAINTING CONTRACTOR CERTIFICATIONS" WILL BE REQUIRED FOR THIS PROJECT.
- 4. CLEANING AND PAINTING OF EXISTING STRUCTURAL STEEL SHALL BE AS SPECIFIED IN THE SPECIAL PROVISION FOR "CLEANING AND PAINTING EXISTING STEEL STRUCTURES" AND AS SPECIFIED BELOW.
 - O) ALL EXISTING STRUCTURAL STEEL, (INCLUDING BEAMS, DIPHRAGMS, CROSS/LATERAL FRAMING WHEN PRESENT, BEARING ASSEMBLIES AND ALL OTHER ASSOCIATED STEEL COMPONENTS SHALL BE CLEANED PER "NEAR WHITE BLAST CLEANING - SSPC-SP-10."
 - ALL EXISTING STRUCTURAL STEEL SHALL BE PAINTED PER THE REQUIREMENTS OF "PAINT SYSTEM 1 - OZ/E/U".
 - 1) THE FINAL FINISH COAT FOR ALL INTERIOR STRUCTURAL STEEL BE "GRAY, MUNSELL NO. 5B 7/1".
 - 2) FINISH COAT FOR EXTERIOR FACE, BOTTOM FLANGE AND BEARING ASSEMBLIES OF THE FASCIA BEAMS SHALL BE "GREEN, MUNSELL NO. 7.5G 4/8.
- 5. THE CONTRACTOR SHALL BE REQUIRED TO SECURE WASTE CONTAINERS THAT REMAIN ON THE JOB SITE. THIS WILL ENTAIL THAT ALL WASTE CONTAINERS CAN NOT BE MOVED OR OPENED DURING NON-WORKING HOURS.
- (p. WORKING DAYS SHALL BE CHARGED UNTIL THE CONTRACTOR/SUBCONTRACTOR LISCENSED TO DISPOSE OF LEAD PAINT RESIDUES HAS REMOVED THE WASTE MATERIAL FROM THE JOB SITE ACCORDING TO ALL FEDERAL, STATE AND LOCAL LAWS AND ORDINANCES. IF THE LISCENSED CONTRACTOR OR SUBCONTRACTOR FAILS TO DISPOSE OF THE LEAD PAINT RESIDUES ON OR BEFORE THE SPECIFIED COMPLETION DATE, LIQUIDATED DAMAGES SHALL BE CHARGED PER CALENDAR DAY ACCORDING TO ARTICLE 109.09 OF THE STANDARD SPECIFICATIONS UNTIL SUCH TIME THAT ALL PAINT RESIDUE MATERIALS HAVE BEEN PROPERLY REMOVED AND DISPOSED OF.

STATE OF ILLINOIS
DEPARTMENT OF TRANSPORTATION
DISTRICT THREE
AS BUILT INFORMATION

SUPERVISING CONSTRUCTION FIELD ENGINEER

RESIDENT ENGINEER / TECHNICIAN

START & END DATES
OF CONSTRUCTION:

INSPECTORS:

SCALE:

DATE: December 15, 2015

PREPARED BY:

DISTRICT STUDIES & PLANS ENGINEER

EXAMINED BY:

TO STA.

DISTRICT CONSTRUCTION ENGINEER

DISTRICT MATERIALS ENGINEER

DISTRICT OPERATIONS ENGINEER

REV.

LICE MADE 4	USER NAME + DIRESCHE	DESTONED - CAL	HEAIZED -
pv;\\lu84E8IQINTEG.;ttino:s.gov:PWIQQT\Do	tuments/1001 Offices/Oistrict 3/Projects/036	EBRXXXII oto \ 93668 EUbht-details.dgn	REVISED -
	PLOT SCALE * 100.0000 1/ 10.	CHECKED - RW	REVISED -
Oafault	PLOT DATE = 12/15/2015	DATE ~ 7/20/15	REVISED -

STATE OF ILLINOIS
DEPARTMENT OF TRANSPORTATION

GENERAL NOTES

SHEET I OF 1 SHEETS STA.

ATION CONTROL AND PROTECTION, STANDARD 701321 CONTROL AND PROTECTION, STANDARD 701201 CONTROL AND PROTECTION, STANDARD 701206 RY BRIDGE TRAFFIC SIGNALS NE PAVEMENT MARKING REMOVAL RY CONCRETE BARRIER	LSUM EACH LSUM EACH SO FT	TOTAL OUANTITY 1 1 1 1 1 1 1 1 1	BRIDGE PAINT O 100% STATE BRIDGE 0014 S.N. 053-002
CONTROL AND PROTECTION, STANDARD 701321 CONTROL AND PROTECTION, STANDARD 701201 CONTROL AND PROTECTION, STANDARD 701206 RY BRIDGE TRAFFIC SIGNALS NE PAVEMENT MARKING REMOVAL	LSUM EACH LSUM LSUM EACH SQ FT	OUANTITY 1 1 1 1	BRIDGE 0014 S. N. 053-002
CONTROL AND PROTECTION, STANDARD 701321 CONTROL AND PROTECTION, STANDARD 701201 CONTROL AND PROTECTION, STANDARD 701206 RY BRIDGE TRAFFIC SIGNALS NE PAVEMENT MARKING REMOVAL	LSUM EACH LSUM LSUM EACH SQ FT	OUANTITY 1 1 1 1	0014 S. N. 053-002
CONTROL AND PROTECTION, STANDARD 701321 CONTROL AND PROTECTION, STANDARD 701201 CONTROL AND PROTECTION, STANDARD 701206 RY BRIDGE TRAFFIC SIGNALS NE PAVEMENT MARKING REMOVAL	LSUM EACH LSUM LSUM EACH SQ FT	OUANTITY 1 1 1 1	S. N. 053-002 1 1 1
CONTROL AND PROTECTION, STANDARD 701321 CONTROL AND PROTECTION, STANDARD 701201 CONTROL AND PROTECTION, STANDARD 701206 RY BRIDGE TRAFFIC SIGNALS NE PAVEMENT MARKING REMOVAL	LSUM EACH LSUM LSUM EACH SQ FT	1 1 1	1
CONTROL AND PROTECTION, STANDARD 701321 CONTROL AND PROTECTION, STANDARD 701201 CONTROL AND PROTECTION, STANDARD 701206 RY BRIDGE TRAFFIC SIGNALS NE PAVEMENT MARKING REMOVAL	EACH LSUM LSUM EACH SO FT	1 1 1	1
CONTROL AND PROTECTION. STANDARD 701201 CONTROL AND PROTECTION. STANDARD 701206 RY BRIDGE TRAFFIC SIGNALS NE PAVEMENT MARKING REMOVAL	LSUM LSUM EACH SQ FT	1 1	1
CONTROL AND PROTECTION. STANDARD 701206 RY BRIDGE TRAFFIC SIGNALS NE PAVEMENT MARKING REMOVAL	LSUM EACH	1	1
CONTROL AND PROTECTION. STANDARD 701206 RY BRIDGE TRAFFIC SIGNALS NE PAVEMENT MARKING REMOVAL	EACH SO FT	1	1
NE PAVEMENT MARKING REMOVAL	SO FT		
		916	916
RY CONCRETE BARRIER	E007		
	- FVV1	763	763
E TEMPORARY CONCRETE BARRIER	FOOT	763	763
ATTENUATORS, TEMPORARY (NON- REDIRECTIVE, NARROW), TEST LEVEL 3	EACH	2	2
ATTENUATORS, RELOCATE (NON- REDIRECTIVE, NARROW), TEST LEVEL 3	EACH	2	2
D URETHANE PAVEMENT MARKING - LINE 4"	F00T	1142	1142
D URETHANE PAVEMENT MARKING - LINE 6"	FOOT	222	222
T MARKING REMOVAL	SO FT	111	111
CLEANING AND PAINTING WARRANTY NUMBER 1	LSUM	1	1
	ATTENUATORS, RELOCATE (NON- REDIRECTIVE, NARROW), TEST LEVEL 3 D URETHANE PAVEMENT MARKING - LINE 4" URETHANE PAVEMENT MARKING - LINE 6" HT MARKING REMOVAL CLEANING AND PAINTING WARRANTY NUMBER 1	D URETHANE PAVEMENT MARKING - LINE 4" D URETHANE PAVEMENT MARKING - LINE 6" FOOT IT MARKING REMOVAL SO FT	ID URETHANE PAVEMENT MARKING - LINE 4" TO URETHANE PAVEMENT MARKING - LINE 6" FOOT 222 IT MARKING REMOVAL SO FT 111

SCALE:

STATE OF ILLINOIS
DEPARTMENT OF TRANSPORTATION

SUMMARY OF QUANTITIES

SHEET 1 OF 2 SHEETS STA. TO STA.

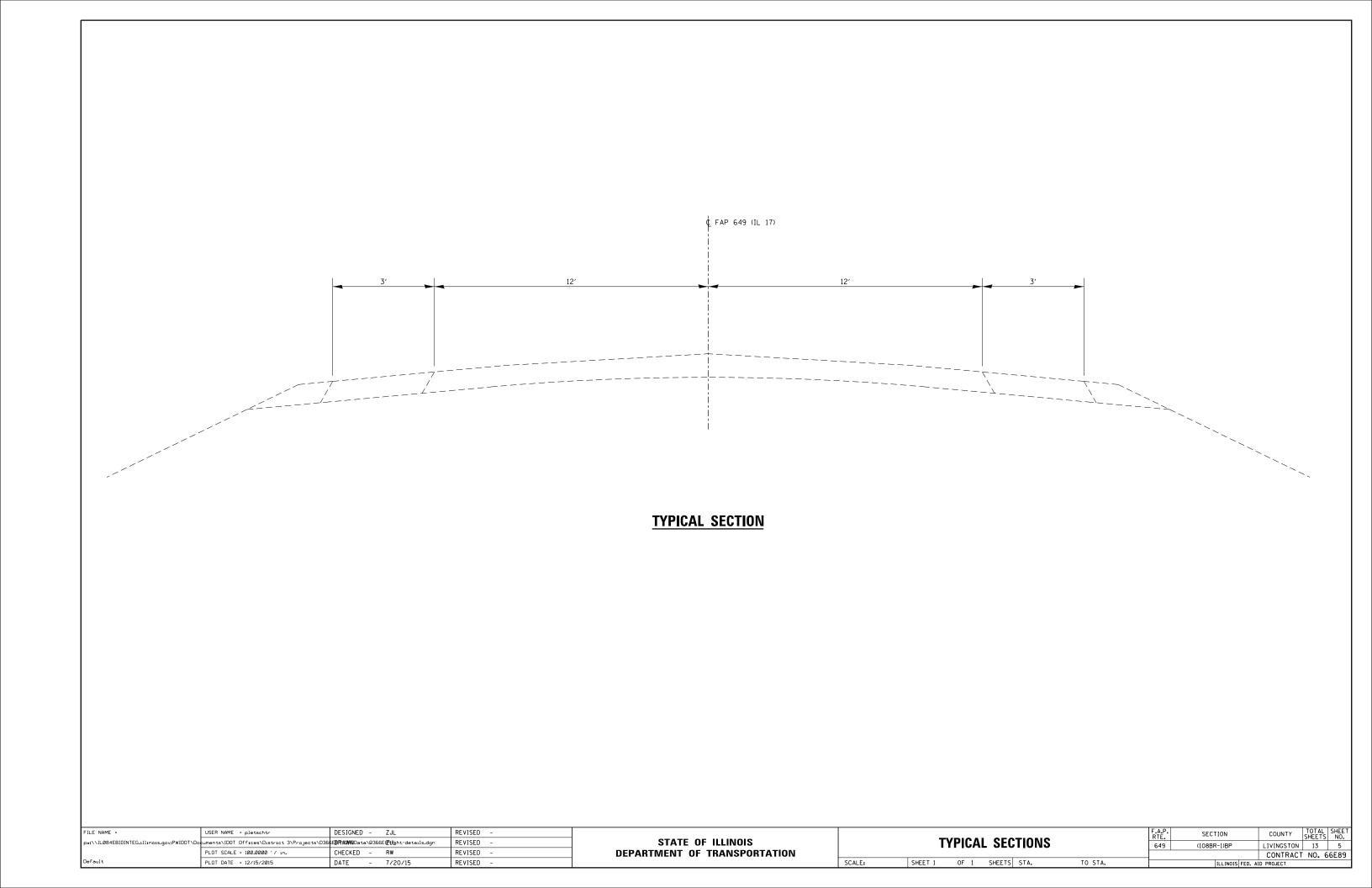
CONSTR. CODE

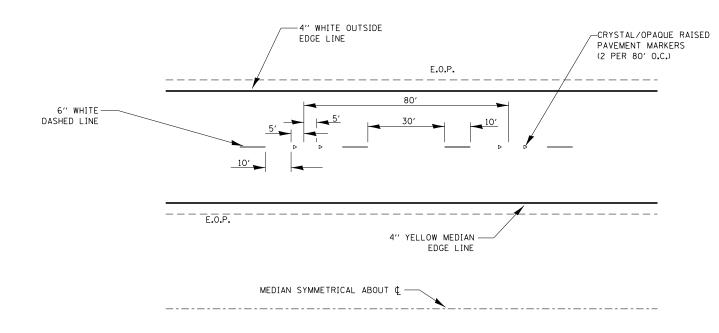
				CONSTR. CODE
				BRIDGE PAINT ONLY
·····				100% STATE
***				BRIDGE
CODE		**	TOTAL	0014
NO.	Į TEM	UNIT	QUANTITY	S.N. 053-0026
	NON-			
X5060601	CONTAINMENT AND DISPOSAL OF LEAD PAINT CLEANING RESIDUES NO. 1	LSUM	1	1
Z0010501	CLEANING AND PAINTING STEEL BRIDGE NO. 1	LSUM	1	1

2

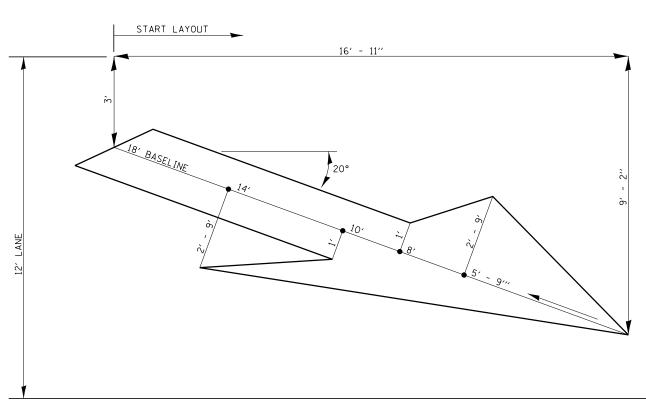
-	PLE HAME :	USER MAME = woodshankel	DESIGNED - ZJL	REVISED -	i
-	p=:\\[\C084E8101NT[f]]TM10183480J\\/:=q	weents/1801 Offices/District 3/Projects/036	EBRAWNOota\0356E@Ubht-doterls.dgn	REVISED -	
		FLOT SCALE = 100.00000 '/ in,	CHECKED - RW	REVISED ~	
	Default	PLOT DATE = 12/16/2015	DATE - 7/20/15	REVISED -	
					-

SCALE:



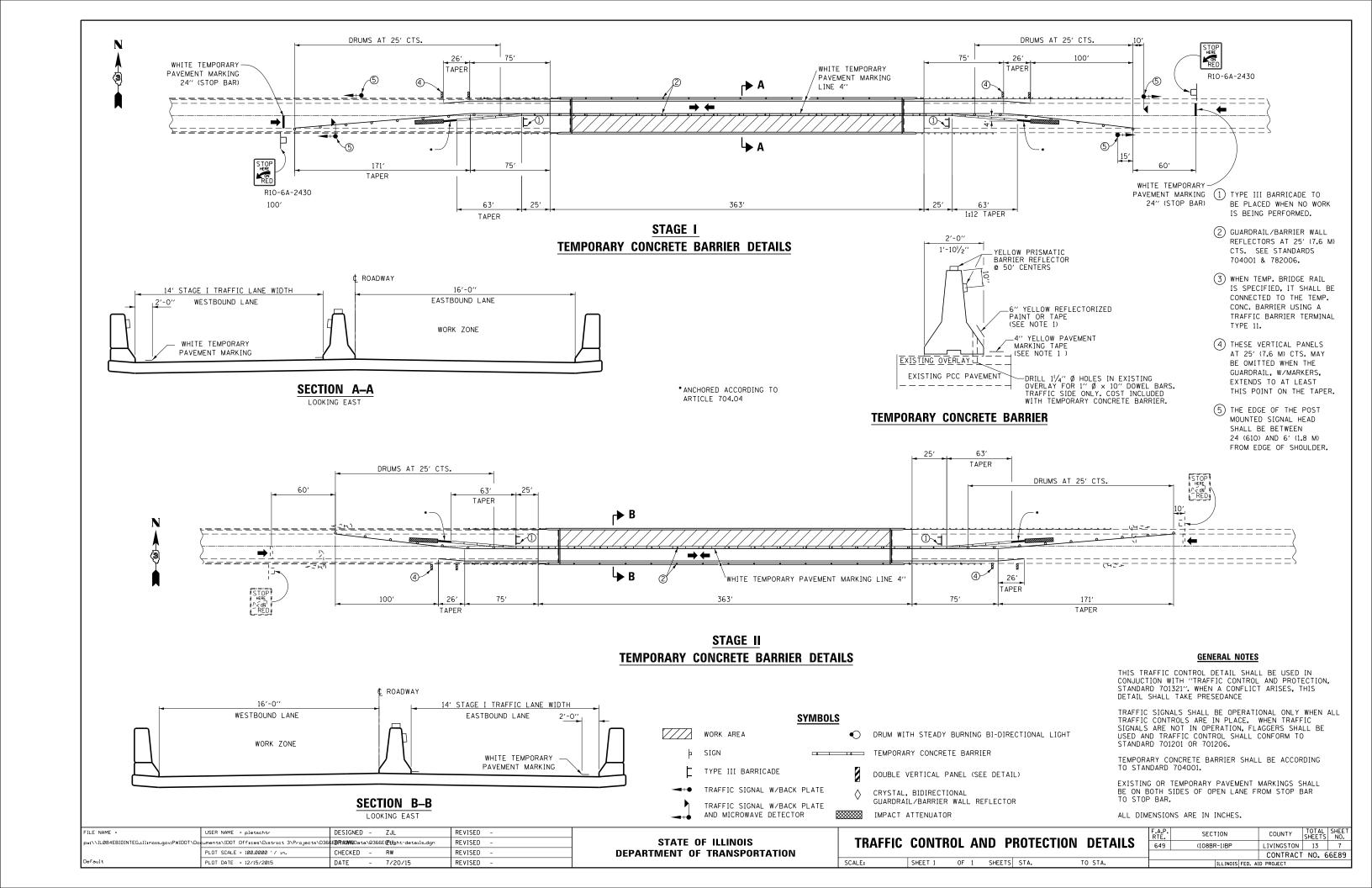


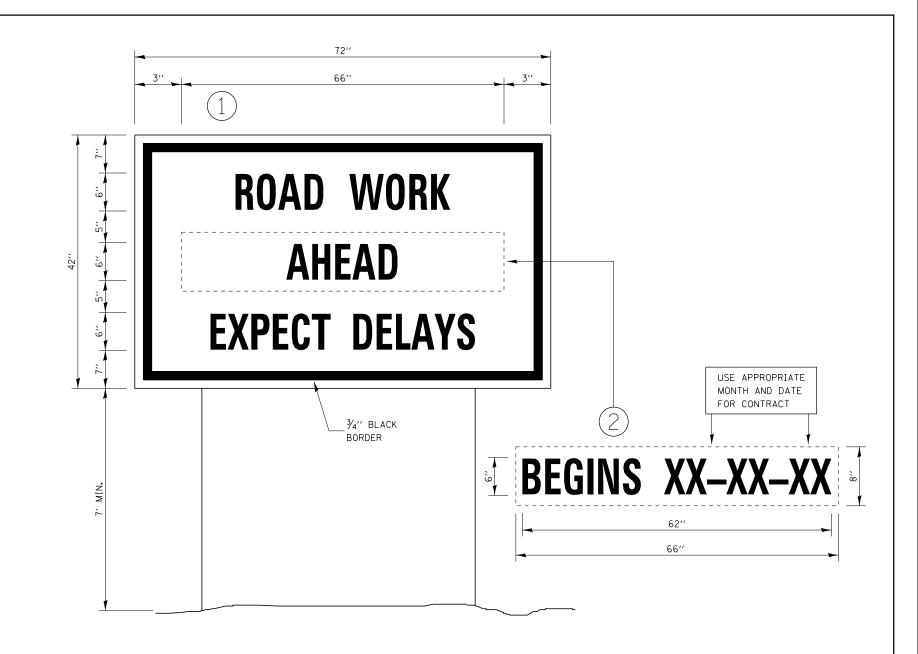
TYPICAL PAVEMENT MARKINGS



LARGE MERGE ARROWS 42 Sq. Ft.

FILE NAME =	USER NAME = pletschtr	DESIGNED - ZJL	REVISED -				F.A.P.	SECTION	COUNTY TOTAL SHEET
pw:\\ILØ84EBIDINTEG.ıllınoıs.gov:PWIDOT\D	ocuments\IDOT Offices\District 3\Projects\[366E BRXXWN Data\8366E &9Hs ht-details.dgn	REVISED -	STATE OF ILLINOIS		PAVEMENT STRIPING	649	(108BR-1)BP	LIVINGSTON 13 6
	PLOT SCALE = 100.0000 '/ in.	CHECKED - RW	REVISED -	DEPARTMENT OF TRANSPORTATION					CONTRACT NO. 66E89
Default	PLOT DATE = 12/15/2015	DATE - 7/20/15	REVISED -		SCALE:	SHEET 1 OF 1 SHEETS STA. TO STA.		ILLINOIS FED.	AID PROJECT





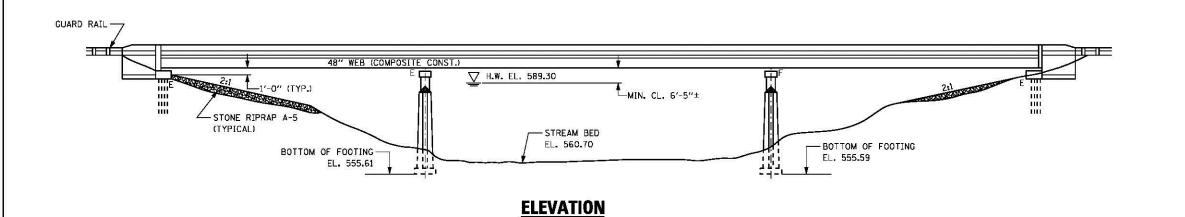
TEMPORARY INFORMATION SIGNING

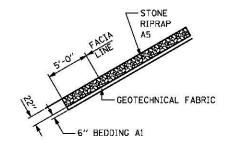
NOTES:

- 1. USE 6" D BLACK LETTERING ON FLOURESENT ORANGE BACKGROUND.
- 2. ERECT SIGNS AT LOCATIONS IN ADVANCE OF THE "ROAD CONSTRUCTION AHEAD" SIGNS AS DIRECTED BY THE ENGINEER.
- 3. ERECT SIGN (1) WITH INSTALLED PANEL (2) A MINIMUM OF ONE WEEK PRIOR TO THE START OF THE LANE CLOSURE.
- 4. REMOVE PANEL 2 ON THAT DATE.
- 5. SEE SPECIAL PROVISION "TEMPORARY INFORMATION SIGNING" FOR ADDITIONAL INFORMATION.
- 6. WILL BE PAID FOR PER SO FT AS "TEMPORARY INFORMATION SIGNING".

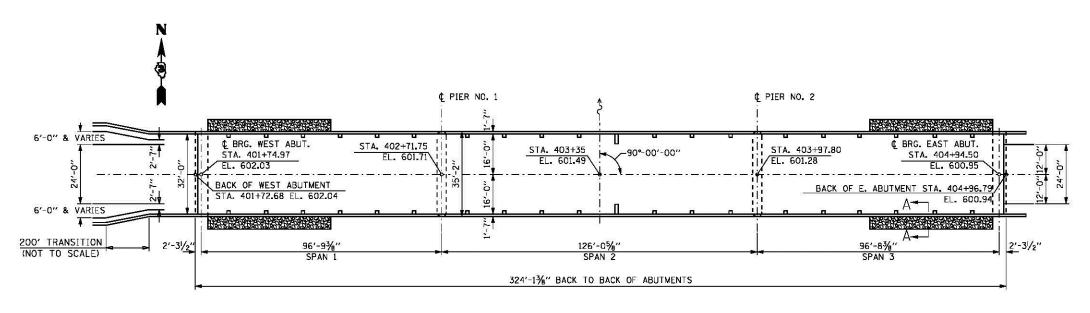
 EACH SIGN = 21 SQ FT AND THE DATE PANEL ② WILL NOT BE MEASURED SEPARATELY FOR PAYMENT.

FILE NAME =	USER NAME = pletschtr	DESIGNED - ZJL	REVISED -	OTATE OF HIMMOR		TERROODADY INCODRAATION	OLOBUBIO	RTE.	SECTION	COUNTY	SHEETS	NO.
pw:\\IL084EBIDINTEG.:111:no1s.gov:PWIDOT\Do	cuments\IDOT Offices\District 3\Projects\D36	EBRXXXXIData\8366E29Usht-details.dgn	REVISED -	STATE OF ILLINOIS		TEMPORARY INFORMATION	SIGNING	649	(108BR-1)BP	LIVINGSTON	1 13	8
	PLOT SCALE = 100.0000 ' / in.	CHECKED - RW	REVISED -	DEPARTMENT OF TRANSPORTATION						CONTRAC	T NO. 66	6E89
Default	PLOT DATE = 12/15/2015	DATE - 7/20/15	REVISED -		SCALE:	SHEET 1 OF 1 SHEETS STA.	TO STA.		ILLINOIS FED. A	ID PROJECT		





SECTION A-A



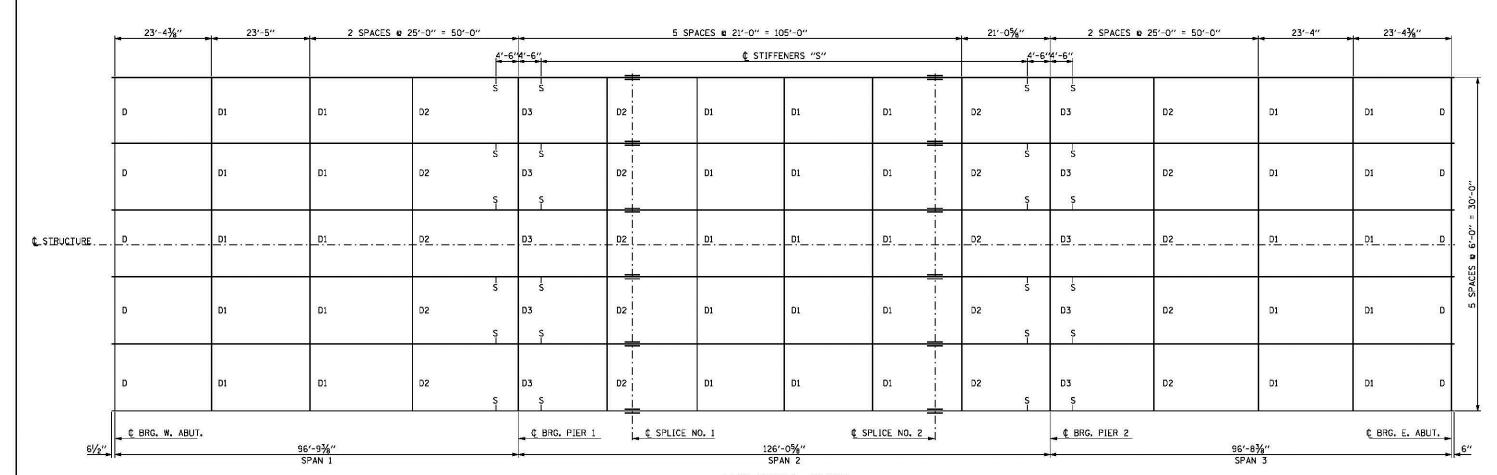
PLAN

NON

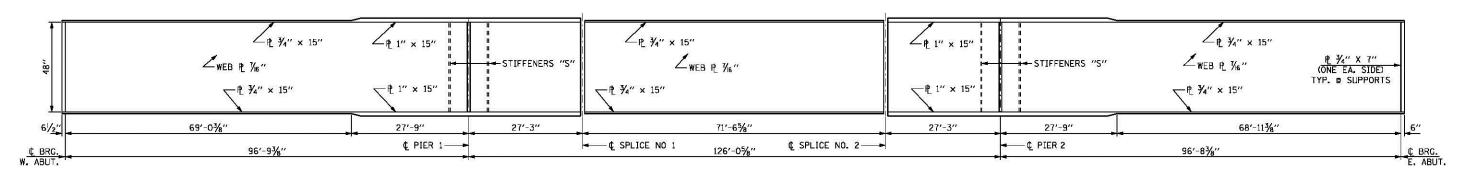
TOTAL BILL OF MATERIAL

ITEM	UNIT	053-0026	TOTAL
CLEANING AND PAINTING STEEL BRIDGE NO. I	L SUM	1	1
CONTAINMENT AND DISPOSAL OF NON-LEAD PAINT CLEANING RESIDUES NO. 1	L SUM	T	1

FILE NAME =	USER NAME = pletaphtr	DESIGNED - ZJL	REVISED -	WALLESTY LELAN MATERIA PROPERT MENTHANDANA	GI	FNFRAL F	NAK	ΔND	ELEVATIO	N FOR	F.A.P.	SECTION	COUNTY	TOTAL SHEET
pwi\\(LB84EBIQ(NTEG.:11:nois.gov;PWI	7 C. C. P. M. C.	cts\036EBRXXWQCata\8366EEUbht-details.dgn		STATE OF ILLINOIS	31				. 053-0026		649	(108BR-1)BP	LASALLE	13 9
	PLOT SCALE = 188.9888 '/ an.	CHECKED - RW	REVISED -	DEPARTMENT OF TRANSPORTATION		SIN	JUIUN	E IAC	. 033-0020	J			CONTRAC	CT NO. 66E89
Default	PLOT DATE = 12/15/2015	DATE - 7/16/15	REVISED -		SCALE:	SHEET 1	OF 5	SHEETS	STA. 401+74.97	TO STA.404+94.50		ILLINOIS FED.	LID PROJECT	

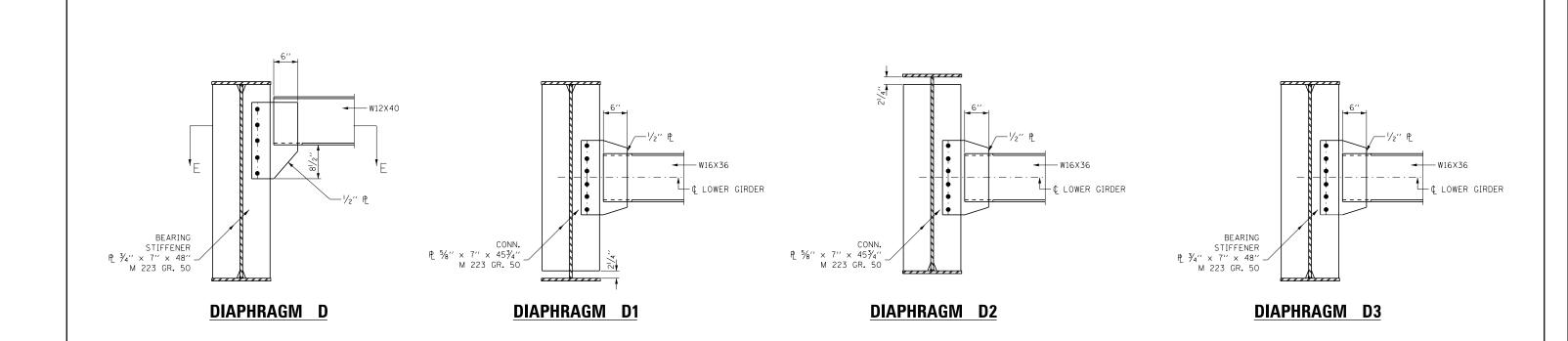


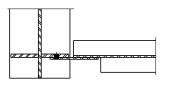
FRAMING PLAN



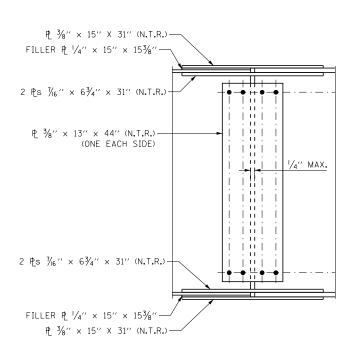
GIRDER ELEVATION

CONTROL STATE AND CONTROL OF THE CON	USER NAME = pletaphtr	DESIGNED - ZJL	REVISED -	SOLUTION LOCAL MARKET M	T2	RUCTU	RAL S	STFFL	DETAILS	FOR	RTE.	SECTION	COUNTY	SHEET	S SHEE	j.
	numenta\IDDT Offices\District 3\Projects\036		REVISED -	STATE OF ILLINOIS	<u> </u>				. 053-0026		649	(108BR-1)BP	LASALLE	13	10	ᇧ
	PLOT SCALE = 188.8888 '/ an.	CHECKED - RW	REVISED -	DEPARTMENT OF TRANSPORTATION		SINU	GIUNI						CONTRAC	CT NO.	66E8	9
Default	PLOT DATE = 12/15/2015	DATE - 7/16/15	REVISED -		SCALE	SHEET 2	0F 5	SHEETS	S STA. 401+74.97	TO STA. 404+94.50		ILLINOIS FE	D. AID PROJECT			

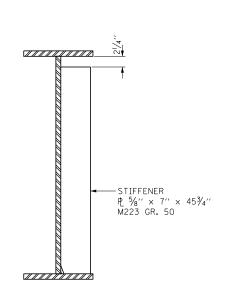




SECTION E-E

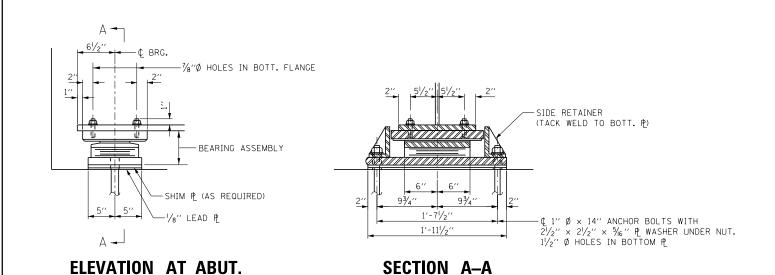


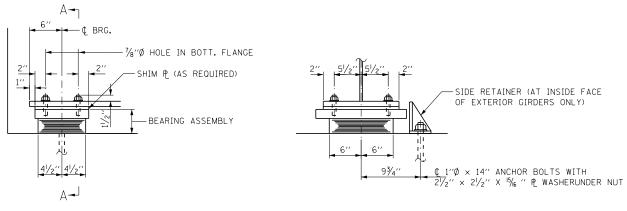
FIELD SPLICE DETAIL



STIFFENER S

FILE NAME =	USER NAME = pletschtr	DESIGNED - ZJL	REVISED -		STR	UCTURAL	L STEEL	DETAILS	FOR	RTE.	SECTION	COUNTY	SHEETS NO.	.'
pw:\\IL084EBIDINTEG.:llinois.gov:PWIDOT\Do	cuments\IDOT Offices\District 3\Projects\	D366EBRXXXXXData\9366E29Hsht-details.dgn	REVISED -	STATE OF ILLINOIS						649	(108BR-1)BP	LASALLE	13 11	7
	PLOT SCALE = 100.0000 '/ in.	CHECKED - RW	REVISED -	DEPARTMENT OF TRANSPORTATION		SIKUUIL	UKE NU	. 053–0026				CONTRACT	NO. 66E89	϶ͳ
Default	PLOT DATE = 12/15/2015	DATE - 7/16/15	REVISED -		SCALE: S	SHEET 3 OF	5 SHEET	S STA. 401+74.97	TO STA.404+94.50		ILLINOIS FED. A	AID PROJECT		

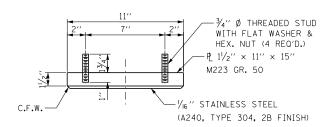




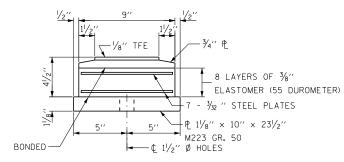
ELEVATION AT ABUT.

SECTION A-A

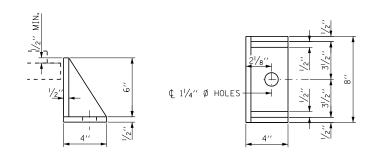
TYPE II TFE ELASTOMERIC EXP. BRG. AT W. ABUT.



TOP BEARING ASSEMBLY

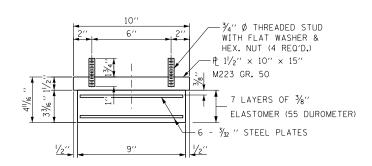


BOTTOM BEARING ASSEMBLY

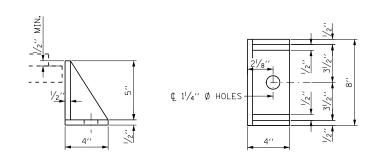


W. ABUT.

TYPE I ELASTOMERIC EXP. BRG. AT E. ABUT.



BEARING ASSEMBLY

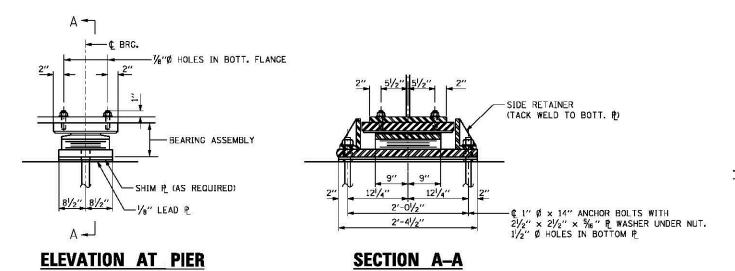


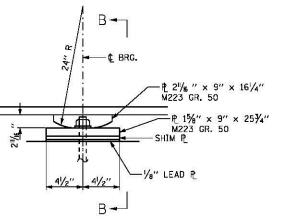
SIDE RETAINER

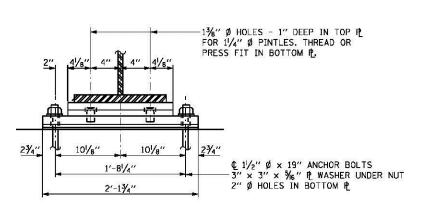
E ABUT.

SIDE RETAINER

FILE NAME =	USER NAME = pletschtr	DESIGNED - ZJL	REVISED -			BEARING DETAILS FOR	F.A.P. RTF.	SECTION	COUNTY SH	TOTAL SHEET SHEETS NO.
pw:\\ILØ84EBIDINTEG.:llinois.gov:PWIDOT	Documents\IDOT Offices\District 3\Projects\	ND366EBRXXXXXXData\8366E&9Hsht-details.dgn	REVISED -	STATE OF ILLINOIS			649	(108BR-1)BP	LASALLE	13 12
	PLOT SCALE = 100.0000 ' / in.	CHECKED - RW	REVISED -	DEPARTMENT OF TRANSPORTATION		STRUCTURE NO. 053-0026			CONTRACT I	NO. 66E89
Default	PLOT DATE = 12/15/2015	DATE - 7/16/15	REVISED -		SCALE:	SHEET 4 OF 5 SHEETS STA. 401+74.97 TO STA. 404+94.50		ILLINOIS FED. AI	ID PROJECT	



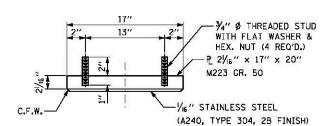




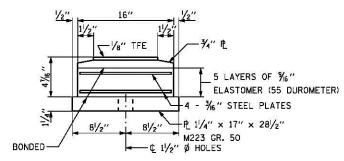
SECTION B-B

TYPE II TFE ELASTOMERIC EXP. BRG. AT PIER NO. 1

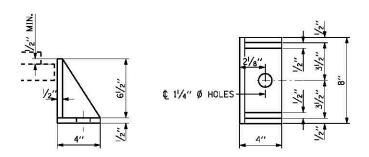




TOP BEARING ASSEMBLY

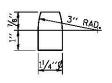


BOTTOM BEARING ASSEMBLY



SIDE RETAINER

ELEVATION AT PIER



PINTLE

FILE NAME =	USER NAME = pletaphtr	DESIGNED - ZJL	REVISED -			BEARING DETAILS FOR		F.A.P. RTE.	SECTION	COUNTY TOTAL SHE
pwi\\(L884EBIO(NTEG.:)\(\)inois.gov/PWIOOT\(\)	·	0366EBR)KMIOoto\8366E@Ubht-details.dgn	REVISED -	STATE OF ILLINOIS		STRUCTURE NO. 053-0026	•	649	(108BR-1)BP	LASALLE 13 1
	PLOT SCALE = 188.8888 '/ an.	CHECKED - RW	REVISED -	DEPARTMENT OF TRANSPORTATION						CONTRACT NO. 66E6
Default	PLOT DATE = 12/15/2915	DATE - 7/16/15	REVISED -		SCALE:	SHEET 5 OF 5 SHEETS STA. 401+74.97 TO S	STA. 404+94.50		ILLINOIS FED. A	ID PROJECT