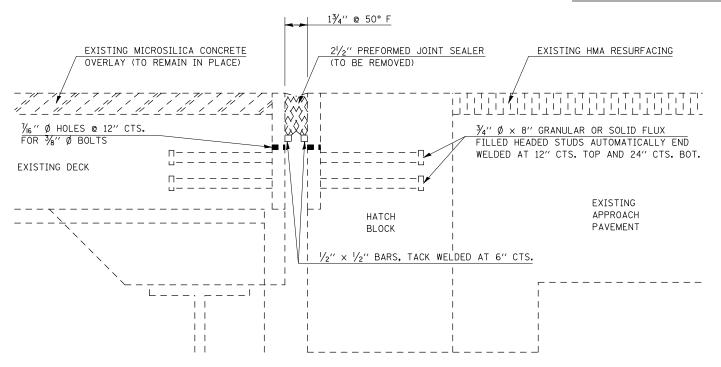
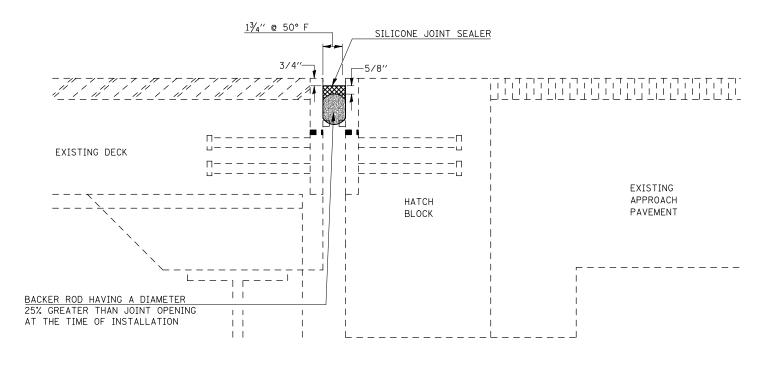
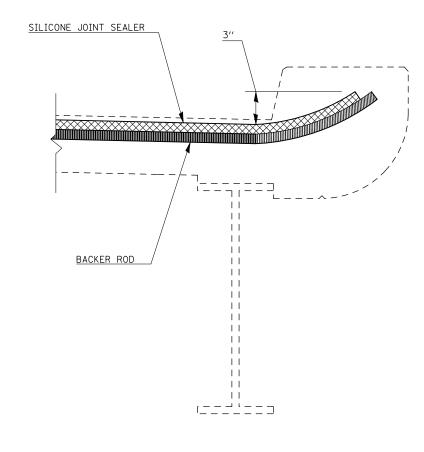
JOINT REPAIR DETAILS S.N. 010-0198 & 010-0199



SECTION AT EXISTING JOINT



SECTION AT PROPOSED JOINT



SECTION AT CURB

NOT

THE EXISTING JOINT MATERIAL SHALL BE REMOVED AND STEEL ARMORING SHALL BE CLEANED PRIOR TO INSTALLING THE SILICONE JOINT SEALER. COST TO BE INCLUDED WITH SILICONE JOINT SEALER.

BILL OF MATERIALS

ITEM	UNIT	TOTAL
SILICONE JOINT SEALER	FOOT	175.0

* CHAMPAIGN & DOUGLAS

FILE NAME =	USER NAME = shererJm	DESIGNED - GMS	REVISED -			JOINT REPAIR D	DETAILS		RTE.	SECTION	COUNTY	SHEETS	NO.
c:\pw_work\PWIDOT\SHERERJM\dØ134546\D57	Ø251-sht-structures.dgn	DRAWN - GMS	REVISED -	STATE OF ILLINOIS		C N 010 0100 &	010 0100		57	(21-28,21-10-29,10-30)RS-1	*	115	85
	PLOT SCALE = 40.0001 '/ IN.	CHECKED -	REVISED -	DEPARTMENT OF TRANSPORTATION	S.N. 010-0198 & 010-0199				CONTRACT NO. 70251				0251
	PLOT DATE = 12/9/2009	DATE -	REVISED -		SCALE:	SHEET NO. 2 OF 5 SHEETS	STA.	TO STA.		ILLINOIS FED. AID	PROJECT		