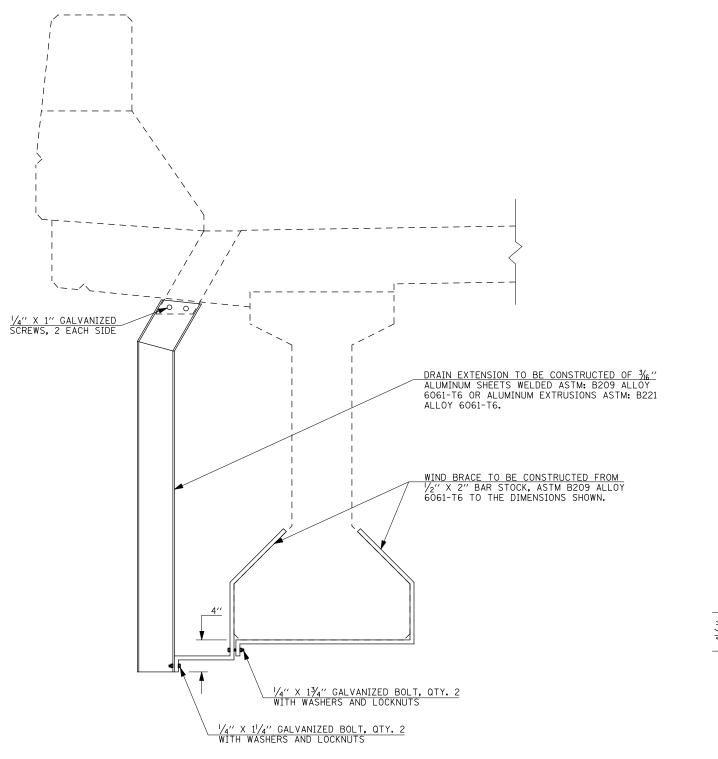
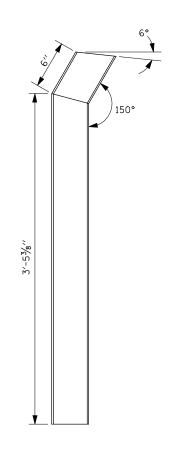
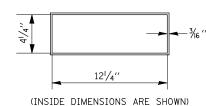
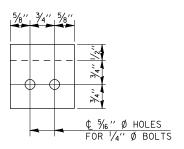
## **DETAIL OF DRAIN EXTENSION S.N. 021–2010 & 021–2011**



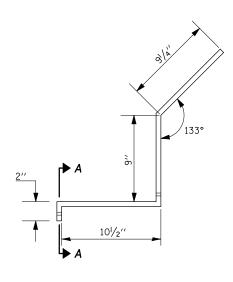


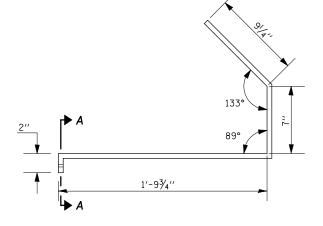


EXTENSION DETAILS



SECTION A-A





WIND BRACE DETAILS

\* CHAMPAIGN & DOUGLAS

FILE NAME =	USER NAME = shererjm	DESIGNED - GMS	REVISED -			DETAIL OF DRAIN	FXTENSION		RTF.	SECTION	COUNTY	SHEETS	NO.
c:\pw_work\PWIDOT\SHERERJM\dØ134	46\D5 <sup>1</sup> 0251-sht-structures.dgn	DRAWN - GMS	REVISED -	STATE OF ILLINOIS					57	(21-28-21-10-29-10-30)RS-1	*	115	95
1	PLOT SCALE = 40,0001 // IN.	CHECKED -	REVISED -	DEPARTMENT OF TRANSPORTATION	S.N. 021–2010 & 021–2011					CONTRACT NO. 70251			
	PLOT DATE = 12/9/2009	DATE -	REVISED -		SCALE:	SHEET NO. 9 OF 18 SHEETS	STA.	TO STA.		ILLINOIS FED. AII	D PROJECT		