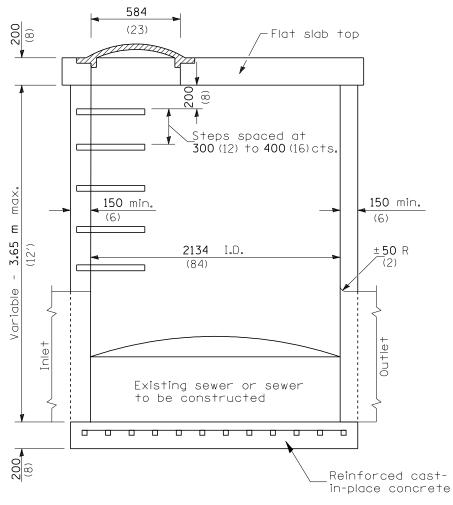
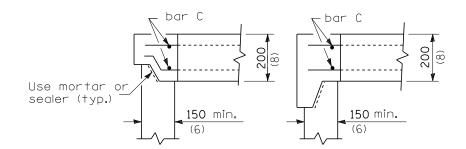
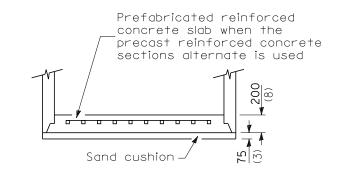
DETAIL OF RESTRICTED DEPTH MANHOLE 7' DIAMETER, TYPE 8 GRATE

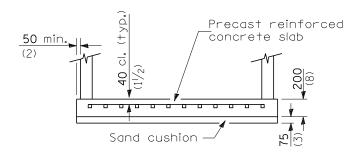






ALTERNATE JOINT CONFIGURATIONS





ALTERNATE BOTTOM SLAB

GENERAL NOTES

Depth of manhole shall be verified in the field by the Engineer. $\,$

Joint configuration and dimensions of flat slab top shall match and fit the riser joint detail.

Lifting devices shall be approved by the Engineer.

See Standard 602701 for details of cast iron steps.

All dimensions are in millimeters (inches) unless otherwise shown.

	ALIERNATE MATERIALS FOR WALLS	(min)		
	Concrete Masonry Units	125 (5)		
	Precast Reinforced Concrete Sections	100 (4)		
	Cast-in-Place Concrete	150 (6)		

FILE NAME =	USER NAME = collierbw	DESIGNED -	REVISED -		DETAIL OF RESTRICTED DEPTH MANHOLE WITH TYPE 8 GRATE					F.A.I.	SECTION	COUNTY	TOTAL SHEE SHEETS NO.	1	
c:\projects\d501407 (v8)\70643_details.dg	h	DRAWN -	REVISED -	STATE OF ILLINOIS						74	FY08 HSIP	••	172 73	1	
	PLOT SCALE = 40.0000 ' / IN.	CHECKED -	REVISED -	DEPARTMENT OF TRANSPORTATION						- · · ·	7 7 7 7 7 7 7 7 7 7 7 7 7 7 7 7 7 7 7 7	CONTRACT NO. 70643		1	
	PLOT DATE = 12/20/2007	DATE -	REVISED -							FED. ROAD D	IST. NO. ILLINOIS FE	D. AID PROJECT		1	