\*Granular or solid flux filled headed studs conforming to Article 1006.32 of the Std. Specs., automatically end welded.

after forms are removed, typ.

(EXTRUDED) RAIL

DPN

SMR

h.t. duong

DPN/SMR

DESIGNED

CHECKED

DRAWN

CHECKED

#### STATE OF ILLINOIS DEPARTMENT OF TRANSPORTATION

ROUTE NO.	SECTION	COUNTY		TOTAL SHEETS	SHEET NO.	SHEET NO. 13
FAI 74	(57-22) BR-3	McLEAN		42	24	24 SHEETS
FED. ROAD DIST. NO. 7		ILLINOIS	FED. AID PROJECT-			

Contract #70672

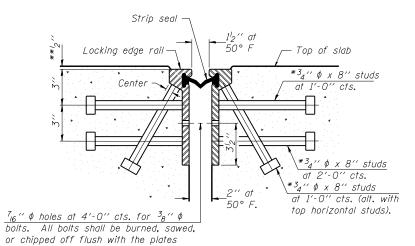
#### Notes:

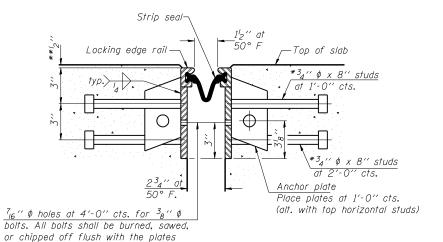
The strip seal shall be made continuous and shall have a minimum thickness of  $\frac{1}{4}$ ". The configuration of the strip seal shall match the configuration of the Locking Edge Rails. Open or "webbed" strip seal gland configurations are not permitted. The gland shall be sized for a maximum rated movement of 4 inches.

The height and thickness of the Locking Edge Rails shown are minimum dimensions. The actual configuration of the Locking Edge Rails and matching strip seal may vary from manufacturer to manufacturer. Flanged edge rails will not be allowed. Locking Edge Rails may be spliced at slope discontinuities and stage construction joints.

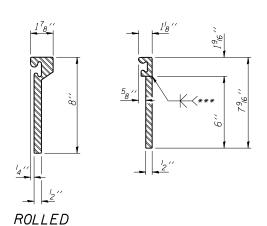
The manufacturer's recommended installation methods shall be followed. The joint opening and deck dimensions detailed on the superstructure are based on a rolled rail expansion joint. If the Contractor elects to use the welded rail expansion joint, the opening and deck dimensions shall be modified according to the dimensions detailed on this sheet. Required modifications shall be made at no additional cost to the State.

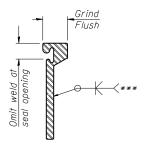
All steel components shall be galvanized after fabrication according to Article 520.03 of the Standard Specifications.





# SECTION THRU ROLLED RAIL JOINT





\*\*\*Back gouge not required if complete joint penetration is verified by mock-up.

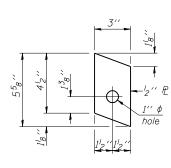
LOCKING EDGE

RAIL SPLICE

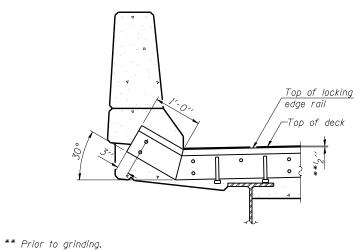
The inside of the locking edge rail groove shall be free of weld residue.

# SECTION THRU WELDED RAIL JOINT

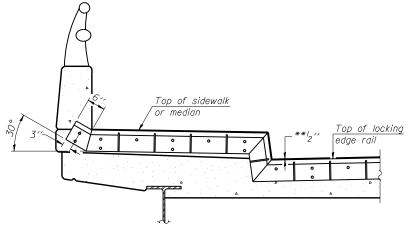
after forms are removed, typ.







AT PARAPET

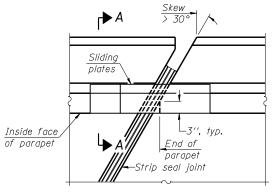



#### AT SIDEWALK OR MEDIAN

Shorter plates with a single row of studs at 12" cts. may be necessary on medians which are shallower than 9". See manufacturer's recommendation.

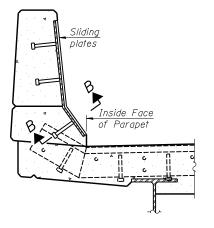
### LOCKING EDGE RAILS

WELDED RAIL





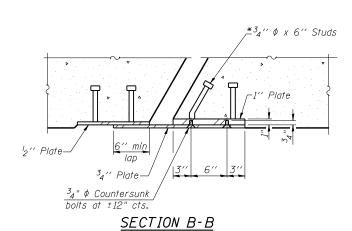
# <u>PLAN</u>



SECTION A-A

POINT BLOCK DETAILS (for skews > 30°)

## TYPICAL END TREATMENTS



<u>BILL OF MATERIAL</u>							
Item	Unit	Total					
Preformed Joint Strip Seal	Foot	84					

MODIFIED PREFORMED JOINT STRIP SEAL F.A.I. RT. 74 - SEC. (57-22)BR-3 MCLEAN COUNTY STATION 1039+00 STRUCTURE NO. 057-0125 (E.B.)