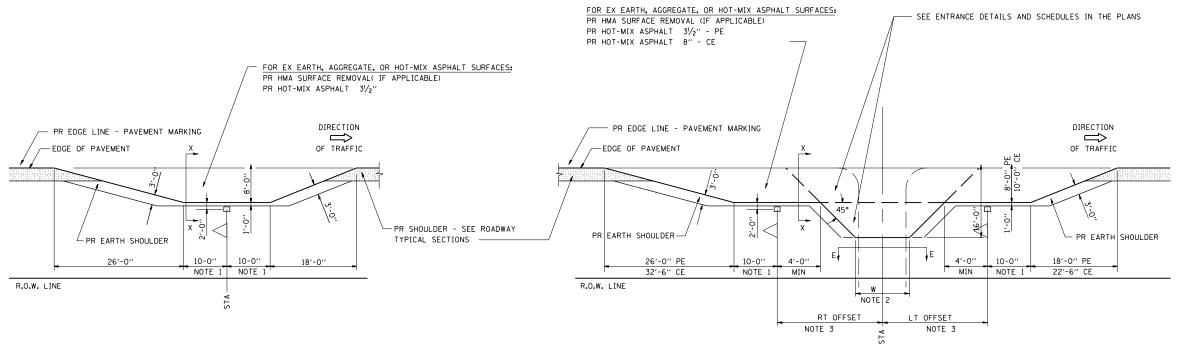
CONTRACT NO. 72943 Ri

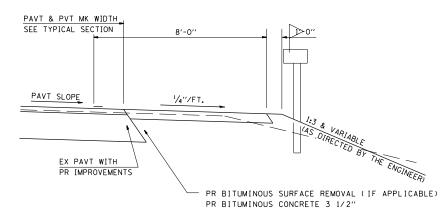
3	F.A.U. RTE.	SECTION	(OUNTY	SHEETS	SHEET NO.
	•	11RS-8		ADAMS	64	54
	STA.			STA.		
	FED. RC	AD DIST. NO.	ILLINOIS	FED. AIC	PROJEC	T

• 7810 & 7825 (IL 96)

DETAILS OF MAILBOX TURNOUTS

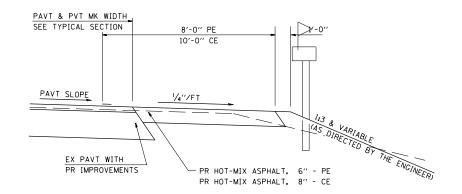


PLAN - COMBINED MAILBOX TURNOUT WITH TRAILING OR LEADING ENTRANCE



PLAN - MAILBOX TURNOUTS

SECTION X-X THRU MAILBOX TURNOUT
ALSO APPLIES TO MAILBOX TURNOUTS COMBINED WITH
EX EARTH, AGGREGATE, OR HOT-MIX ASPHALT PE & FE



SECTION X-X THRU MAILBOX TURNOUT
COMBINED WITH EX HOT-MIX ASPHALT & PC CONC PE & CE

- NOTE 1 IF MORE THAN ONE MAILBOX IS PRESENT.
 DIMENSION FROM CENTER OF END MAILBOX.
- NOTE 2 FOR ENTRANCE LAYOUT DIMENSIONS AND SECTIONS A-A & E-E REFER TO THE SCHEDULES IN THE PLANS.
- NOTE 3 BOTH LT OR RT OFFSETS FOR MAILBOX SHOWN
 USE OFFSET DIMENSION PER SCHEDULE AND
 REFER TO LAYOUT SHOWN ON THE PLAN.

ALL DIMENSIONS ARE IN MILLIMETERS UNLESS OTHERWISE SHOWN.

REVISIONS		ILLINOIS DEPARTMENT OF TRANSPORTATION			
NAME	DATE				
		DETAILS FOR RURAL			
		ENTRANCE, MAILBOX TURNOUT			
		& SIDE ROAD			
		(SHEET 2 OF 3)			
		SCALE: HORIZ. DRAWN BY: CAD			
		DATE: MAY 21, 2004 CHECKED BY: RSC			