If you plan to submit a bid directly to the Department of Transportation

PREQUALIFICATION

Any contractor who desires to become pre-qualified to bid on work advertised by IDOT must submit the properly completed pre-qualification forms to the Bureau of Construction no later that 4:30 p.m. prevailing time twenty-one days prior to the letting of interest. This pre-qualification requirement applies to first time contractors, contractors renewing expired ratings, contractors maintaining continuous pre-qualification or contractors requesting revised ratings. To be eligible to bid, existing pre-qualification ratings must be effective through the date of letting.

REQUESTS FOR AUTHORIZATION TO BID

Contractors downloading and/or ordering CD-ROM's and are wanting to bid on items included in a particular letting must submit the properly completed "Request for Authorization to Bid/or Not For Bid Status" (BDE 124INT) and the ORIGINAL, signed and notarized, "Affidavit of Availability" (BC 57) to the proper office no later than 4:30 p.m. prevailing time, three (3) days prior to the letting date.

WHO CAN BID?

Bids will be accepted from only those companies that request and receive written **Authorization to Bid** from IDOT's Central Bureau of Construction.

WHAT CONSTITUTES WRITTEN AUTHORIZATION TO BID?: When a prospective prime bidder submits a "Request for Authorization to Bid/or Not For Bid Status" (BDE 124INT) he/she must indicate at that time which items are being requested For Bidding purposes. Only those items requested For Bidding will be analyzed. After the request has been analyzed, the bidder will be issued a Proposal Denial and/or Authorization Form, approved by the Central Bureau of Construction, that indicates which items have been approved For Bidding. If Authorization to Bid cannot be approved, the Proposal Denial and/or Authorization Form will indicate the reason for denial.

ABOUT AUTHORIZATION TO BID: Firms that have not received an authorization form within a reasonable time of complete and correct original document submittal should contact the department as to status. This is critical in the week before the letting. These documents must be received three days before the letting date. Firms unsure as to authorization status should call the Prequalification Section of the Bureau of Construction at the number listed at the end of these instructions.

ADDENDA: It is the contractor's responsibility to determine which, if any, addenda pertains to any project they may be bidding. Failure to incorporate all relevant addenda may cause the bid to be declared unacceptable.

Each addendum will be placed with the contract number. Addenda will also be placed on the Addendum/Revision Checksheet and each subscription service subscriber will be notified by e-mail of each addendum issued.

The Internet is the Department's primary way of doing business. The subscription server e-mails are an added courtesy the Department provides. It is suggested that bidder check IDOT's website http://www.dot.il.gov/desenv/delett.html before submitting final bid information.

IDOT is not responsible for any e-mail related failures.

Addenda Questions may be directed to the Contracts Office at (217)-782-7806 or D&Econtracts@dot.il.gov

Technical Questions about downloading these files may be directed to Roseanne Nance (217)-785-5875 or nancer@dot.il.gov

WHAT MUST BE INCLUDED WHEN BIDS ARE SUBMITTED?: Bidders need not return the entire proposal when bids are submitted. That portion of the proposal that must be returned includes the following:

- 1. All documents from the Proposal Cover Sheet through the Proposal Bid Bond
- 2. Other special documentation and/or information that may be required by the contract special provisions

All proposal documents, including Proposal Guaranty Checks or Proposal Bid Bonds, should be stapled together to prevent loss when bids are processed by IDOT personnel.

ABOUT SUBMITTING BIDS: It is recommended that bidders deliver bids in person to insure they arrive at the proper location prior to the time specified for the receipt of bids. Any bid received at the place of letting after the time specified will not be accepted.

WHO SHOULD BE CALLED IF ASSISTANCE IS NEEDED?

Questions Regarding	Call
Prequalification and/or Authorization to Bid	217/782-3413
Preparation and submittal of bids	217/782-7806
Mailing of plans and proposals	217/782-7806
Electronic plans and proposals	217/785-5875

ADDENDUMS TO THE PROPOSAL FORMS

Planholders should verify that they have received and incorporated the revisions prior to submitting their bid. Failure by the bidder to include an addendum could result in a bid being rejected as irregular.

8

	ILLIONN WITH DID
	Proposal Submitted By
	Name
L	Address
	City

Letting March 11, 2005

NOTICE TO PROSPECTIVE BIDDERS

This proposal can be used for bidding purposes by only those companies that request and receive written AUTHORIZATION TO BID from IDOT's Central Bureau of Construction. (SEE INSTRUCTIONS ON THE INSIDE OF COVER)

Notice To Bidders, Specifications, Proposal, Contract and Contract Bond



Springfield, Illinois 62764

Contract No. 64775
HENRY-BUREAU Counties
Section (6CS,26CS,7)RS-2&8RS-5
District 2 Construction Funds
Route FAP 613

PLEASE MARK THE APPROPRIATE BOX BELOW:	
☐ A <u>Bid</u> <u>Bond</u> is included.	
A Cashier's Check or a Certified Check is included.	

Plans Included Herein

Prepared by

S

Checked by

Printed by authority of the State of Illinois)

BIDDERS NEED NOT RETURN THE ENTIRE PROPOSAL (See instructions inside front cover)

INSTRUCTIONS

ABOUT IDOT PROPOSALS: All proposals issued by IDOT are potential bidding proposals. Each proposal contains all Certifications and Affidavits, a Proposal Signature Sheet and a Proposal Bid Bond required for Prime Contractors to submit a bid after written **Authorization to Bid** has been issued by IDOT's Central Bureau of Construction.

WHO CAN BID?: Bids will be accepted from only those companies that request and receive written **Authorization to Bid** from IDOT's Central Bureau of Construction. To request authorization, a potential bidder <u>must complete and submit Part B of the Request for Authorization to Bid/or Not For Bid Status form (BDE 124 INT) and submit an original Affidavit of Availability (BC 57).</u>

WHAT CONSTITUTES WRITTEN AUTHORIZATION TO BID?: When a prospective prime bidder submits a "Request for Proposal Forms and Plans" he/she must indicate at that time which items are being requested For Bidding purposes. Only those items requested For Bidding will be analyzed. After the request has been analyzed, the bidder will be issued a Proposal Denial and/or Authorization Form, approved by the Central Bureau of Construction, that indicates which items have been approved For Bidding. If Authorization to Bid cannot be approved, the Proposal Denial and/or Authorization Form will indicate the reason for denial. If a contractor has requested to bid but has not received a Proposal Denial and/or Authorization Form, they should contact the Central Bureau of Construction in advance of the letting date.

WHAT MUST BE INCLUDED WHEN BIDS ARE SUBMITTED?: Bidders need not return the entire proposal when bids are submitted. That portion of the proposal that must be returned includes the following:

- 1. All documents from the Proposal Cover Sheet through the Proposal Bid Bond
- 2. Other special documentation and/or information that may be required by the contract special provisions

All proposal documents, including Proposal Guaranty Checks or Proposal Bid Bonds, should be stapled together to prevent loss when bids are processed by IDOT personnel.

ABOUT SUBMITTING BIDS: It is recommended that bidders deliver bids in person to insure they arrive at the proper location prior to the time specified for the receipt of bids. Any bid received at the place of letting after the time specified will not be accepted.

WHO SHOULD BE CALLED IF ASSISTANCE IS NEEDED?

Questions Regarding	Call
Prequalification and/or Authorization to Bid	217/782-3413
Preparation and submittal of bids	217/782-7806
Mailing of CD-ROMS	217/782-7806



PROPOSAL

TO THE DEPARTMENT OF TRANSPORTATION 1. Proposal of

for the improvement identified and advertised for bids in the Invitation for Bids as:

Contract No. 64775
HENRY-BUREAU Counties
Section (6CS,26CS,7)RS-2&8RS-5
Route FAP 613
District 2 Construction Funds

13.6 miles of 44 feet and variable width bituminous resurfacing and patching along U.S. Route 34 from Illinois Route 78 in Kewanee to U.S. Route 6 near Sheffield.

2. The undersigned bidder will furnish all labor, material and equipment to complete the above described project in a good and workmanlike manner as provided in the contract documents provided by the Department of Transportation. This proposal will become part of the contract and the terms and conditions contained in the contract documents shall govern performance and payments.

BD 353A (Rev. 11/2001)

- 3. ASSURANCE OF EXAMINATION AND INSPECTION/WAIVER. The undersigned further declares that he/she has carefully examined the proposal, plans, specifications, form of contract and contract bond, and special provisions, and that he/she has inspected in detail the site of the proposed work, and that he/she has familiarized themselves with all of the local conditions affecting the contract and the detailed requirements of construction, and understands that in making this proposal he/she waives all right to plead any misunderstanding regarding the same.
- 4. **EXECUTION OF CONTRACT AND CONTRACT BOND.** The undersigned further agrees to execute a contract for this work and present the same to the department within fifteen (15) days after the contract has been mailed to him/her. The undersigned further agrees that he/she and his/her surety will execute and present within fifteen (15) days after the contract has been mailed to him/her contract bond satisfactory to and in the form prescribed by the Department of Transportation, in the penal sum of the full amount of the contract, guaranteeing the faithful performance of the work in accordance with the terms of the contract.
- 5. **PROPOSAL GUARANTY.** Accompanying this proposal is either a bid bond on the department form, executed by a corporate surety company satisfactory to the department, or a proposal guaranty check consisting of a bank cashier's check or a properly certified check for not less than 5 per cent of the amount bid or for the amount specified in the following schedule:

<u>A</u>	mount (posal <u>aranty</u>	<u>.</u>	Amount o	f Bid	Proposal <u>Guaranty</u>
Up to		\$5,000\$	150	\$2,000,000	to	\$3,000,000	\$100,000
\$5,000	to	\$10,000 \$	300	\$3,000,000	to	\$5,000,000	\$150,000
\$10,000	to	\$50,000 \$1,	,000	\$5,000,000	to	\$7,500,000	\$250,000
\$50,000	to	\$100,000 \$3,	,000	\$7,500,000	to	\$10,000,000	\$400,000
\$100,000	to	\$150,000 \$5,	,000	\$10,000,000	to	\$15,000,000	\$500,000
\$150,000	to	\$250,000 \$7,	500	\$15,000,000	to	\$20,000,000	\$600,000
\$250,000	to	\$500,000 \$12,	500	\$20,000,000	to	\$25,000,000	\$700,000
\$500,000	to	\$1,000,000 \$25,	,000	\$25,000,000	to	\$30,000,000	\$800,000
\$1,000,000	to	\$1,500,000 \$50	000	\$30,000,000	to	\$35,000,000	\$900,000
\$1,500,000	to	\$2,000,000 \$75,	,000	over		\$35,000,000	\$1,000,000

Bank cashier's checks or properly certified checks accompanying proposals shall be made payable to the Treasurer, State of Illinois, when the state is awarding authority; the county treasurer, when a county is the awarding authority; or the city, village, or town treasurer, when a city, village, or town is the awarding authority.

If a combination bid is submitted,	the proposal guaranties which	accompany the individual	proposals making up the	combination will be consid	dered as
also covering the combination bid.					

The amount of the proposal guaranty check is _______\$(). If this proposal is accepted and the undersigned shall fail to execute a contract bond as required herein, it is hereby agreed that the amount of the proposal guaranty shall become the property of the State of Illinois, and shall be considered as payment of damages due to delay and other causes suffered by the State because of the failure to execute said contract and contract bond; otherwise, the bid bond shall become void or the proposal guaranty check shall be returned to the undersigned.

Attach Cashier's Check or Certified Check Here							
In the event that one proposal guaranty check is intended to cover two or more proposals, the amount must be equal to the sum of the proposal guaranties which would be required for each individual proposal. If the guaranty check is placed in another proposal, state below where it may be found.							
The proposal guaranty check will be found in the proposal for:	n						
Section No	·						
County	·						

Mark the proposal cover sheet as to the type of proposal guaranty submitted.

BD 354 (Rev. 11/2001)

6. COMBINATION BIDS. The undersigned further agrees that if awarded the contract for the sections contained in the following combination, he/she will perform the work in accordance with the requirements of each individual proposal comprising the combination bid specified in the schedule below, and that the combination bid shall be prorated against each section in proportion to the bid submitted for the same. If an error is found to exist in the gross sum bid for one or more of the individual sections included in a combination, the combination bid shall be corrected as provided in the specifications.

When a combination bid is submitted, the schedule below must be completed in each proposal comprising the combination.

If alternate bids are submitted for one or more of the sections comprising the combination, a combination bid must be submitted for each alternate.

Schedule of Combination Bids

Combination		Combination Bid			
No.	Sections Included in Combination	Dollars	Cents		

- 7. SCHEDULE OF PRICES. The undersigned bidder submits herewith, in accordance with the rules and instructions, a schedule of prices for the items of work for which bids are sought. The unit prices bid are in U.S. dollars and cents, and all extensions and summations have been made. The bidder understands that the quantities appearing in the bid schedule are approximate and are provided for the purpose of obtaining a gross sum for the comparison of bids. If there is an error in the extension of the unit prices, the unit prices shall govern. Payment to the contractor awarded the contract will be made only for actual quantities of work performed and accepted or materials furnished according to the contract. The scheduled quantities of work to be done and materials to be furnished may be increased, decreased or omitted as provided elsewhere in the contract.
- 8. **CERTIFICATE OF AUTHORITY.** The undersigned bidder, if a business organized under the laws of another State, assures the Department that it will furnish a copy of its certificate of authority to do business in the State of Illinois with the return of the executed contract and bond. Failure to furnish the certificate within the time provided for execution of an awarded contract may be cause for cancellation of the award and forfeiture of the proposal guaranty to the State.

State Job # - C-92-010-05 PPS NBR - 2-15090-0000

County Name - BUREAU- HENRY-

Code - 11 - 73 - District - 2 - 2 -

Project Number	Route
	FAP 613

Item Number		Unit of					
Number	Pay Item Description	Measure	Quantity	Х	Unit Price	=	Total Price
X0323973	SED CONT SILT FENCE	FOOT	587.000				
X0324855	SLOP MET ES W/GR 36	EACH	2.000				
X0324856	SLOP MET ES W/GR 48	EACH	1.000				
X4066414	BC SC SUPER "C" N50	TON	148.000				
X4066424	BC SC SUPER "D" N50	TON	16,784.400				
X4066735	LEV BIND HM SUPER N50	TON	64.900				
X4066765	LEV BIND MM SUPER N50	TON	11,189.500				
Z0028415	GEOTECHNICAL REINF	SQ YD	155.000				
Z0028700	GRAN SUBGRADE REPL	CU YD	26.000				
Z0040315	PILOT CAR	DAY	9.000				
Z0048665	RR PROT LIABILITY INS	L SUM	1.000				
20200520	EARTH EXC WID	UNIT	52.000				
20400800	FURNISHED EXCAV	CU YD	1,391.000				
28000250	TEMP EROS CONTR SEED	POUND	20.000				
40600200	BIT MATLS PR CT	TON	122.000				

State Job # - C-92-010-05 PPS NBR - 2-15090-0000

County Name - BUREAU- HENRY-

Code - 11 - 73 - District - 2 - 2 -

Project Number	Route
	FAP 613

ltem Number	Pay Item Description	Unit of Measure	Quantity	x	Unit Price	=	Total Price
40600300	AGG PR CT	TON	320.000				
40600895	CONSTRUC TEST STRIP	EACH	1.000				
40600980	BIT SURF REM BUTT JT	SQ YD	5,981.000				
40600985	PCC SURF REM BUTT JT	SQ YD	99.000				
40600990	TEMPORARY RAMP	SQ YD	2,674.000				
40601000	BIT REPL OVER PATCH	TON	991.200				
40800040	INCIDENTAL BIT SURF	TON	1,538.000				
44000007	BIT SURF REM 2	SQ YD	20,562.000				
44000128	BIT RM OV PATCH 7	SQ YD	2,528.700				
44002000	CONC CURB REMOV	FOOT	47.000				
44200180	PAVT PATCH T2 15	SQ YD	75.000				
44200184	PAVT PATCH T3 15	SQ YD	30.000				
44200186	PAVT PATCH T4 15	SQ YD	50.000				
44300100	AREA REF CR CON TREAT	SQ YD	62,000.000				
48101200	AGGREGATE SHLDS B	TON	12,894.300				

State Job # - C-92-010-05 PPS NBR - 2-15090-0000

County Name - BUREAU- HENRY-

Code - 11 - 73 - District - 2 - 2 -

Project Number	Route
	FAP 613

Item Number	Pay Item Description	Unit of Measure	Quantity	X	Unit Price	=	Total Price
48202315	BIT SHLD SUPER 5 3/4	SQ YD	1,178.000				
50104400	CONC HDWL REM	EACH	1.000				
50105200	REM EXIST CULVERTS	EACH	1.000				
542A0253	P CUL CL A 1 48	FOOT	3.000				
542D0220	P CUL CL D 1 15	FOOT	56.000				
542D0241	P CUL CL D 1 36	FOOT	11.000				
542D0253	P CUL CL D 1 48	FOOT	8.000				
54213450	END SECTIONS 15	EACH	2.000				
54247190	GRATING-C FL END S 48	EACH	1.000				
56109210	WATER VALVES ADJUST	EACH	18.000				
60228400	MAN SPL	EACH	1.000				
60255800		EACH	24.000				
60260100		EACH	22.000				
60600605		FOOT	81.000				
63000000		FOOT	875.000				

State Job # - C-92-010-05 PPS NBR - 2-15090-0000

County Name - BUREAU- HENRY-

Code - 11 - 73 - District - 2 - 2 -

Project Number	Route
	FAP 613

ltem Number	Pay Item Description	Unit of Measure	Quantity	X	Unit Price	=	Total Price
63100169	TR BAR TRM T1 SPL FLR	EACH	2.000				
63200310	GUARDRAIL REMOV	FOOT	1,301.000				
67000400	ENGR FIELD OFFICE A	CAL MO	7.000				
67100100	MOBILIZATION	L SUM	1.000				
70100450	TRAF CONT-PROT 701201	L SUM	1.000				
70100460	TRAF CONT-PROT 701306	L SUM	1.000				
70100500	TRAF CONT-PROT 701326	L SUM	1.000				
70100600	TRAF CONT-PROT 701336	L SUM	1.000				
70102620	TR CONT & PROT 701501	L SUM	1.000				
70103815	TR CONT SURVEILLANCE	CAL DA	80.000				
70300100	SHORT-TERM PAVT MKING	FOOT	19,523.000				
70301000	WORK ZONE PAVT MK REM	SQ FT	2,784.500				
78000200	THPL PVT MK LINE 4	FOOT	12,844.000				
78000500	THPL PVT MK LINE 8	FOOT	710.000				
78000600	THPL PVT MK LINE 12	FOOT	97.000				

Route

FAP 613

ILLINOIS DEPARTMENT OF TRANSPORTATION SCHEDULE OF PRICES CONTRACT NUMBER - 64775

Project Number

State Job # - C-92-010-05

PPS NBR - 2-15090-0000

County Name - BUREAU- HENRY-

Code - 11 - 73 - District - 2 - 2 -

Section Number - (6CS,26CS,7)RS-2 & 8RS-5

78201000 TERMINAL MARKER - DA

78300200 RAISED REF PVT MK REM

ltem Number	Pay Item Description	Unit of Measure	Quantity	X	Unit Price	=	Total Price
78000650	THPL PVT MK LINE 24	FOOT	104.000				
78001110	PAINT PVT MK LINE 4	FOOT	402,568.000				
78001140	PAINT PVT MK LINE 8	FOOT	108.000				
78100100	RAISED REFL PAVT MKR	EACH	346.000				
78200400	GUARDRAIL REFLECTORS	EACH	7.000				

2.000

285.000

EACH

EACH

	ITD /	V CT	AII.	INAD	
CON	HKA	1 J	Nι		EK

64775

THIS IS THE TOTAL BID	<u>\$</u>	

NOTES:

- 1. Each PAY ITEM should have a UNIT PRICE and a TOTAL PRICE.
- 2. The UNIT PRICE shall govern if no TOTAL PRICE is shown or if there is a discrepancy between the product of the UNIT PRICE multiplied by the QUANTITY.
- 3. If a UNIT PRICE is omitted, the TOTAL PRICE will be divided by the QUANTITY in order to establish a UNIT PRICE.
- 4. A bid may be declared UNACCEPTABLE if neither a unit price nor a total price is shown.

STATE REQUIRED ETHICAL STANDARDS GOVERNING CONTRACT PROCUREMENT: ASSURANCES, CERTIFICATIONS AND DISCLOSURES

I. GENERAL

- **A.** Article 50 of the Illinois Procurement Code establishes the duty of all State chief procurement officers, State purchasing officers, and their designees to maximize the value of the expenditure of public moneys in procuring goods, services, and contracts for the State of Illinois and to act in a manner that maintains the integrity and public trust of State government. In discharging this duty, they are charged by law to use all available information, reasonable efforts, and reasonable actions to protect, safeguard, and maintain the procurement process of the State of Illinois.
- **B.** In order to comply with the provisions of Article 50 and to carry out the duty established therein, all bidders are to adhere to ethical standards established for the procurement process, and to make such assurances, disclosures and certifications required by law. By execution of the Proposal Signature Sheet, the bidder indicates that each of the mandated assurances has been read and understood, that each certification is made and understood, and that each disclosure requirement has been understood and completed.
- **C.** In addition to all other remedies provided by law, failure to comply with any assurance, failure to make any disclosure or the making of a false certification shall be grounds for termination of the contract and the suspension or debarment of the bidder.

II. ASSURANCES

A. The assurances hereinafter made by the bidder are each a material representation of fact upon which reliance is placed should the Department enter into the contract with the bidder. The Department may terminate the contract if it is later determined that the bidder rendered a false or erroneous assurance, and the surety providing the performance bond shall be responsible for the completion of the contract.

B. Felons

1. The Illinois Procurement Code provides:

Section 50-10. Felons. Unless otherwise provided, no person or business convicted of a felony shall do business with the State of Illinois or any state agency from the date of conviction until 5 years after the date of completion of the sentence for that felony, unless no person held responsible by a prosecutorial office for the facts upon which the conviction was based continues to have any involvement with the business.

2. The bidder assures the Department that the award and execution of the contract would not cause a violation of Section 50-10.

C. Conflicts of Interest

1. The Illinois Procurement Code provides in pertinent part:

Section 50-13. Conflicts of Interest.

- (a) Prohibition. It is unlawful for any person holding an elective office in this State, holding a seat in the General Assembly, or appointed to or employed in any of the offices or agencies of state government and who receives compensation for such employment in excess of 60% of the salary of the Governor of the State of Illinois, or who is an officer or employee of the Capital Development Board or the Illinois Toll Highway Authority, or who is the spouse or minor child of any such person to have or acquire any contract, or any direct pecuniary interest in any contract therein, whether for stationery, printing, paper, or any services, materials, or supplies, that will be wholly or partially satisfied by the payment of funds appropriated by the General Assembly of the State of Illinois or in any contract of the Capital Development Board or the Illinois Toll Highway authority.
- (b) Interests. It is unlawful for any firm, partnership, association or corporation, in which any person listed in subsection (a) is entitled to receive (i) more than 7 1/2% of the total distributable income or (ii) an amount in excess of the salary of the Governor, to have or acquire any such contract or direct pecuniary interest therein.
- (c) Combined interests. It is unlawful for any firm, partnership, association, or corporation, in which any person listed in subsection (a) together with his or her spouse or minor children is entitled to receive (i) more than 15%, in the aggregate, of the total distributable income or (ii) an amount in excess of 2 times the salary of the Governor, to have or acquire any such contract or direct pecuniary interest therein.
- (d) Securities. Nothing in this Section invalidates the provisions of any bond or other security previously offered or to be offered for sale or sold by or for the State of Illinois.
- (e) Prior interests. This Section does not affect the validity of any contract made between the State and an officer or employee of the State or member of the General Assembly, his or her spouse, minor child or any combination of those persons if that contract was in existence before his or her election or employment as an officer, member, or employee. The contract is voidable, however, if it cannot be completed within 365 days after the officer, member, or employee takes office or is employed.

The current salary of the Governor is \$150,700.00. Sixty percent of the salary is \$90,420.00.

2. The bidder assures the Department that the award and execution of the contract would not cause a violation of Section 50-13, or that an effective exemption has been issued by the Board of Ethics to any individual subject to the Section 50-13 prohibitions pursuant to the provisions of Section 50-20 of the Code and Executive Order Number 3 (1998). Information concerning the exemption process is available from the Department upon request.

D. Negotiations

1. The Illinois Procurement Code provides in pertinent part:

Section 50-15. Negotiations.

- (a) It is unlawful for any person employed in or on a continual contractual relationship with any of the offices or agencies of State government to participate in contract negotiations on behalf of that office or agency with any firm, partnership, association, or corporation with whom that person has a contract for future employment or is negotiating concerning possible future employment.
- 2. The bidder assures the Department that the award and execution of the contract would not cause a violation of Section 50-15, and that the bidder has no knowledge of any facts relevant to the kinds of acts prohibited therein.

E. Inducements

1. The Illinois Procurement Code provides:

Section 50-25. Inducement. Any person who offers or pays any money or other valuable thing to any person to induce him or her not to bid for a State contract or as recompense for not having bid on a State contract is guilty of a Class 4 felony. Any person who accepts any money or other valuable thing for not bidding for a State contract or who withholds a bid in consideration of the promise for the payment of money or other valuable thing is guilty of a Class 4 felony.

2. The bidder assures the Department that the award and execution of the contract would not cause a violation of Section 50-25, and that the bidder has no knowledge of any facts relevant to the kinds of acts prohibited therein.

F. Revolving Door Prohibition

1. The Illinois Procurement Code provides:

Section 50-30. Revolving door prohibition. Chief procurement officers, associate procurement officers, State purchasing officers, their designees whose principal duties are directly related to State procurement, and executive officers confirmed by the Senate are expressly prohibited for a period of 2 years after terminating an affected position from engaging in any procurement activity relating to the State agency most recently employing them in an affected position for a period of at least 6 months. The prohibition includes, but is not limited to: lobbying the procurement process; specifying; bidding; proposing bid, proposal, or contract documents; on their own behalf or on behalf of any firm, partnership, association, or corporation. This Section applies only to persons who terminate an affected position on or after January 15, 1999.

2. The bidder assures the Department that the award and execution of the contract would not cause a violation of Section 50-30, and that the bidder has no knowledge of any facts relevant to the kinds of acts prohibited therein.

G. Reporting Anticompetitive Practices

1. The Illinois Procurement Code provides:

Section 50-40. Reporting anticompetitive practices. When, for any reason, any vendor, bidder, contractor, chief procurement officer, State purchasing officer, designee, elected official, or State employee suspects collusion or other anticompetitive practice among any bidders, offerors, contractors, proposers, or employees of the State, a notice of the relevant facts shall be transmitted to the Attorney General and the chief procurement officer.

2. The bidder assures the Department that it has not failed to report any relevant facts concerning the practices addressed in Section 50-40 which may involve the contract for which the bid is submitted.

H. Confidentiality

1. The Illinois Procurement Code provides:

Section 50-45. Confidentiality. Any chief procurement officer, State purchasing officer, designee, or executive officer who willfully uses or allows the use of specifications, competitive bid documents, proprietary competitive information, proposals, contracts, or selection information to compromise the fairness or integrity of the procurement, bidding, or contract process shall be subject to immediate dismissal, regardless of the Personnel code, any contract, or any collective bargaining agreement, and may in addition be subject to criminal prosecution.

2. The bidder assures the Department that it has no knowledge of any fact relevant to the practices addressed in Section 50-45 which may involve the contract for which the bid is submitted.

I. Insider Information

1. The Illinois Procurement Act provides:

Section 50-50. Insider information. It is unlawful for any current or former elected or appointed State official or State employee to knowingly use confidential information available only by virtue of that office or employment for actual or anticipated gain for themselves or another person.

2. The bidder assures the Department that it has no knowledge of any facts relevant to the practices addressed in Section 50-50 which may involve the contract for which the bid is submitted.

III. CERTIFICATIONS

A. The certifications hereinafter made by the bidder are each a material representation of fact upon which reliance is placed should the Department enter into the contract with the bidder. The Department may terminate the contract if it is later determined that the bidder rendered a false or erroneous certification, and the surety providing the performance bond shall be responsible for completion of the contract.

B. Bribery

1. The Illinois Procurement Code provides:

Section 50-5. Bribery.

- (a) Prohibition. No person or business shall be awarded a contract or subcontract under this Code who:
 - (1) has been convicted under the laws of Illinois or any other state of bribery or attempting to bribe an officer or employee of the State of Illinois or any other state in that officer's or employee's official capacity; or
 - (2) has made an admission of guilt of that conduct that is a matter of record but has not been prosecuted for that conduct.
- (b) Businesses. No business shall be barred from contracting with any unit of State or local government as a result of a conviction under this Section of any employee or agent of the business if the employee or agent is no longer employed by the business and:
 - (1) the business has been finally adjudicated not guilty; or
 - (2) the business demonstrates to the governmental entity with which it seeks to contract, and that entity finds that the commission of the offense was not authorized, requested, commanded, or performed by a director, officer, or high managerial agent on behalf of the business as provided in paragraph (2) of subsection (a) of Section 5-4 of the Criminal Code of 1961.
- (c) Conduct on behalf of business. For purposes of this Section, when an official, agent, or employee of a business committed the bribery or attempted bribery on behalf of the business and in accordance with the direction or authorization of a responsible official of the business, the business shall be chargeable with the conduct.
- (d) Certification. Every bid submitted to and contract executed by the State shall contain a certification by the contractor that the contractor is not barred from being awarded a contract or subcontract under this Section. A contractor who makes a false statement, material to the certification, commits a Class 3 felony.
- 2. The bidder certifies that it is not barred from being awarded a contract under Section 50.5.

C. Educational Loan

- 1. Section 3 of the Educational Loan Default Act provides:
- § 3. No State agency shall contract with an individual for goods or services if that individual is in default, as defined in Section 2 of this Act, on an educational loan. Any contract used by any State agency shall include a statement certifying that the individual is not in default on an educational loan as provided in this Section.
- 2. The bidder, if an individual as opposed to a corporation, partnership or other form of business organization, certifies that the bidder is not in default on an educational loan as provided in Section 3 of the Act.

D. Bid-Rigging/Bid Rotating

1. Section 33E-11 of the Criminal Code of 1961 provides:

§ 33E-11. (a) Every bid submitted to and public contract executed pursuant to such bid by the State or a unit of local government shall contain a certification by the prime contractor that the prime contractor is not barred from contracting with any unit of State or local government as a result of a violation of either Section 33E-3 or 33E-4 of this Article. The State and units of local government shall provide the appropriate forms for such certification.

(b) A contractor who makes a false statement, material to the certification, commits a Class 3 felony.

A violation of Section 33E-3 would be represented by a conviction of the crime of bid-rigging which, in addition to Class 3 felony sentencing, provides that any person convicted of this offense or any similar offense of any state or the United States which contains the same elements as this offense shall be barred for 5 years from the date of conviction from contracting with any unit of State or local government. No corporation shall be barred from contracting with any unit of State or local government as a result of a conviction under this Section of any employee or agent of such corporation if the employee so convicted is no longer employed by the corporation and: (1) it has been finally adjudicated not guilty or (2) if it demonstrates to the governmental entity with which it seeks to contract and that entity finds that the commission of the offense was neither authorized, requested, commanded, nor performed by a director, officer or a high managerial agent in behalf of the corporation.

A violation of Section 33E-4 would be represented by a conviction of the crime of bid-rotating which, in addition to Class 2 felony sentencing, provides that any person convicted of this offense or any similar offense of any state or the United States which contains the same elements as this offense shall be permanently barred from contracting with any unit of State or local government. No corporation shall be barred from contracting with any unit of State or local government as a result of a conviction under this Section of any employee or agent of such corporation if the employee so convicted is no longer employed by the corporation and: (1) it has been finally adjudicated not guilty or (2) if it demonstrates to the governmental entity with which it seeks to contract and that entity finds that the commission of the offense was neither authorized, requested, commanded, nor performed by a director, officer or a high managerial agent in behalf of the corporation.

2. The bidder certifies that it is not barred from contracting with the Department by reason of a violation of either Section 33E-3 or Section 33E-4.

E. International Anti-Boycott

- 1. Section 5 of the International Anti-Boycott Certification Act provides:
- § 5. State contracts. Every contract entered into by the State of Illinois for the manufacture, furnishing, or purchasing of supplies, material, or equipment or for the furnishing of work, labor, or services, in an amount exceeding the threshold for small purchases according to the purchasing laws of this State or \$10,000.00, whichever is less, shall contain certification, as a material condition of the contract, by which the contractor agrees that neither the contractor nor any substantially-owned affiliated company is participating or shall participate in an international boycott in violation of the provisions of the U.S. Export Administration Act of 1979 or the regulations of the U.S. Department of Commerce promulgated under that Act.
- 2. The bidder makes the certification set forth in Section 5 of the Act.

F. Drug Free Workplace

- 1. The Illinois "Drug Free Workplace Act" applies to this contract and it is necessary to comply with the provisions of the "Act" if the contractor is a corporation, partnership, or other entity (including a sole proprietorship) which has 25 or more employees.
- 2. The bidder certifies that if awarded a contract in excess of \$5,000 it will provide a drug free workplace by:
- (a) Publishing a statement notifying employees that the unlawful manufacture, distribution, dispensation, possession or use of a controlled substance, including cannabis, is prohibited in the contractor's workplace; specifying the actions that will be taken against employees for violations of such prohibition; and notifying the employee that, as a condition of employment on such contract, the employee shall abide by the terms of the statement, and notify the employer of any criminal drug statute conviction for a violation occurring in the workplace no later than five (5) days after such conviction.
- (b) Establishing a drug free awareness program to inform employees about the dangers of drug abuse in the workplace; the contractor's policy of maintaining a drug free workplace; any available drug counseling, rehabilitation, and employee assistance programs; and the penalties that may be imposed upon employees for drug violations.
- (c) Providing a copy of the statement required by subparagraph (1) to each employee engaged in the performance of the contract and to post the statement in a prominent place in the workplace.
- (d) Notifying the Department within ten (10) days after receiving notice from an employee or otherwise receiving actual notice of the conviction of an employee for a violation of any criminal drug statute occurring in the workplace.
- (e) Imposing or requiring, within 30 days after receiving notice from an employee of a conviction or actual notice of such a conviction, an appropriate personnel action, up to and including termination, or the satisfactory participation in a drug abuse assistance or rehabilitation program approved by a federal, state or local health, law enforcement or other appropriate agency.
- (f) Assisting employees in selecting a course of action in the event drug counseling, treatment, and rehabilitation is required and indicating that a trained referral team is in place.
- (g) Making a good faith effort to continue to maintain a drug free workplace through implementation of the actions and efforts stated in this certification.

G. Debt Delinquency

1. The Illinois Procurement Code provides:

Section 50-11 and 50-12. Debt Delinquency.

The contractor or bidder certifies that it, or any affiliate, is not barred from being awarded a contract under 30 ILCS 500. Section 50-11 prohibits a person from entering into a contract with a State agency if it knows or should know that it, or any affiliate, is delinquent in the payment of any debt to the State as defined by the Debt Collection Board. Section 50-12 prohibits a person from entering into a contract with a State agency if it, or any affiliate, has failed to collect and remit Illinois Use Tax on all sales of tangible personal property into the State of Illinois in accordance with the provisions of the Illinois Use Tax Act. The contractor further acknowledges that the contracting State agency may declare the contract void if this certification is false or if the contractor, or any affiliate, is determined to be delinquent in the payment of any debt to the State during the term of the contract.

H. Sarbanes-Oxley Act of 2002

1. The Illinois Procurement Code provides:

Section 50-60(c).

The contractor certifies in accordance with 30 ILCS 500/50-10.5 that no officer, director, partner or other managerial agent of the contracting business has been convicted of a felony under the Sarbanes-Oxley Act of 2002 or a Class 3 or Class 2 felony under the Illinois Securities Law of 1953 for a period of five years prior to the date of the bid or contract. The contractor acknowledges that the contracting agency shall declare the contract void if this certification is false.

I. ADDENDA

The contractor or bidder certifies that all relevant addenda have been incorporated in to this contract. Failure to do so may cause the bid to be declared unacceptable.

J. Section 42 of the Environmental Protection Act

The contractor certifies in accordance with 30 ILCS 500/50-12 that the bidder or contractor is not barred from being awarded a contract under this Section which prohibits the bidding on or entering into contracts with the State of Illinois or a State agency by a person or business found by a court or the Pollution Control Board to have committed a willful or knowing violation of Section 42 of the Environmental Protection Act for a period of five years from the date of the order. The contractor acknowledges that the contracting agency may declare the contract void if this certification is false.

K. Apprenticeship and Training Certification (Does not apply to federal aid projects)

In accordance with the provisions of Section 30-22 (6) of the Illinois Procurement Code, the bidder certifies that it is a participant, either as an individual or as part of a group program, in the approved apprenticeship and training programs applicable to each type of work or craft that the bidder will perform with its own forces. The bidder further certifies for work that will be performed by subcontract that each of its subcontractors submitted for approval either (a) is, at the time of such bid, participating in an approved, applicable apprenticeship and training program; or (b) will, prior to commencement of performance of work pursuant to this contract, begin participation in an approved apprenticeship and training program applicable to the work of the subcontract. The Department, at any time before or after award, may require the production of a copy of each applicable Certificate of Registration issued by the United States Department of Labor evidencing such participation by the contractor and each of its subcontractors. Unless otherwise directed in writing by the Department, applicable apprenticeship and training programs are those that have been approved and registered with the United States Department of Labor. The bidder shall list in the space below, the official name of the program sponsor holding the Certificate of Registration for all of the types of work or crafts in which the bidder is a participant and that will be performed with the bidder's forces. Types of work or craft work that will be subcontracted may be indicated as to be subcontracted.

The requirements of this certification and disclosure are a material part of the contract, and the contractor shall require this certification provision to be included in all approved subcontracts. In order to fulfill this requirement, it shall not be necessary that an applicable program sponsor be currently taking or that it will take applications for apprenticeship, training or employment during the performance of the work of this contract.

TO BE RETURNED WITH BID

IV. DISCLOSURES

A. The disclosures hereinafter made by the bidder are each a material representation of fact upon which reliance is placed should the Department enter into the contract with the bidder. The Department may terminate the contract if it is later determined that the bidder rendered a false or erroneous disclosure, and the surety providing the performance bond shall be responsible for completion of the contract.

B. Financial Interests and Conflicts of Interest

1. Section 50-35 of the Illinois Procurement Code provides that all bids of more than \$10,000 shall be accompanied by disclosure of the financial interests of the bidder. This disclosed information for the successful bidder, will be maintained as public information subject to release by request pursuant to the Freedom of Information Act.

The financial interests to be disclosed shall include ownership or distributive income share that is in excess of 5%, or an amount greater than 60% of the annual salary of the Governor, of the bidding entity or its parent entity, whichever is less, unless the contractor or bidder is a publicly traded entity subject to Federal 10K reporting, in which case it may submit its 10K disclosure in place of the prescribed disclosure. If a bidder is a privately held entity that is exempt from Federal 10K reporting, but has more than 400 shareholders, it may submit the information that Federal 10K companies are required to report, and list the names of any person or entity holding any ownership share that is in excess of 5%. The disclosure shall include the names, addresses, and dollar or proportionate share of ownership of each person making the disclosure, their instrument of ownership or beneficial relationship, and notice of any potential conflict of interest resulting from the current ownership or beneficial interest of each person making the disclosure having any of the relationships identified in Section 50-35 and on the disclosure form.

In addition, all disclosures shall indicate any other current or pending contracts, proposals, leases, or other ongoing procurement relationships the bidding entity has with any other unit of state government and shall clearly identify the unit and the contract, proposal, lease, or other relationship.

2. <u>Disclosure Forms</u>. Disclosure Form A is attached for use concerning the individuals meeting the above ownership or distributive share requirements. Subject individuals should be covered each by one form. In addition, a second form (Disclosure Form B) provides for the disclosure of current or pending procurement relationships with other (non-IDOT) state agencies. **The forms must be included with each bid or incorporated by reference.**

C. <u>Disclosure Form Instructions</u>

Form A: For bidders that have previously submitted the information requested in Form A

The Department has retained the Form A disclosures submitted by all bidders responding to these requirements for the April 24, 1998 or any subsequent letting conducted by the Department. The bidder has the option of submitting the information again or the bidder may sign the following certification statement indicating that the information previously submitted by the bidder is, as of the date of signature, current and accurate. The Certification must be signed and dated by a person who is authorized to execute contracts for the bidding company. Before signing this certification, the bidder should carefully review its prior submissions to ensure the Certification is correct. If the Bidder signs the Certification, the Bidder should proceed to Form B instructions.

CERTIFICATION STATEMENT

I have determined that the Form A disclosure inform accurate, and all forms are hereby incorporated by reforms or amendments to previously submitted forms	eference in this bid. Any	necessary additional
(Bidding Con	npany)	
Name of Authorized Representative (type or print)	Title of Authorized Represe	ntative (type or print)
Signature of Authorize	ed Representative	Date

Form A: For bidders who have NOT previously submitted the information requested in Form A

D.

If the bidder is a publicly traded entity subject to Federal 10K reporting, the 10K Report may be submitted to meet the requirements of Form A. If a bidder is a privately held entity that is exempt from Federal 10K reporting, but has more than 400 shareholders, it may submit the information that Federal 10K companies are required to report, and list the names of any person or entity holding any ownership share that is in excess of 5%. If a bidder is not subject to Federal 10K reporting, the bidder must determine if any individuals are required by law to complete a financial disclosure form. To do this, the bidder should answer each of the following questions. A "YES" answer indicates Form A must be completed. If the answer to each of the following questions is "NO", then the NOT APPLICABLE STATEMENT on the second page of Form A must be signed and dated by a person that is authorized to execute contracts for the bidding company. Note: These questions are for assistance only and are not required to be completed.

1.	Does anyone in your organization have a direct or beneficial ownership share of greater than 5% of the bidding entity or parent entity? YES NO
2.	Does anyone in your organization have a direct or beneficial ownership share of less than 5%, but which has a value greater than \$90,420.00? YES NO
3.	Does anyone in your organization receive more than \$90,420.00 of the bidding entity's or parent entity's distributive income? (Note: Distributive income is, for these purposes, any type of distribution of profits. An annual salary is not distributive income.) YES NO
4.	Does anyone in your organization receive greater than 5% of the bidding entity's or parent entity's total distributive income, but which is less than \$90,420.00? YES NO
	(Note: Only one set of forms needs to be completed <u>per person per bid</u> even if a specific individual would require a yes answer to more than one question.)
bidding e authorize	answer to any of these questions requires the completion of Form A. The bidder must determine each individual in the bidding entity or the entity's parent company that would cause the questions to be answered "Yes". Each form must be signed and dated by a person that is ed to execute contracts for your organization. Photocopied or stamped signatures are not acceptable . The person signing can be, but have to be, the person for which the form is being completed. The bidder is responsible for the accuracy of any information provided.
	swer to each of the above questions is "NO", then the <u>NOT APPLICABLE STATEMENT</u> on page 2 of Form A must be signed and dated by that is authorized to execute contracts for your company.
bidding e	Identifying Other Contracts & Procurement Related Information Disclosure Form B must be completed for each bid submitted by the entity. It must be signed by an individual who is authorized to execute contracts for the bidding entity. Note: Signing the NOT ABLE STATEMENT on Form A does not allow the bidder to ignore Form B. Form B must be completed, signed and dated or the bidder considered nonresponsive and the bid will not be accepted.
ongoing	ler shall identify, by checking Yes or No on Form B, whether it has any pending contracts (including leases), bids, proposals, or other procurement relationship with any other (non-IDOT) State of Illinois agency. If "No" is checked, the bidder only needs to complete the box on the bottom of Form B. If "Yes" is checked, the bidder must do one of the following:
agency p attached and are r	If the bidder did not submit an Affidavit of Availability to obtain authorization to bid, the bidder must list all non-IDOT State of Illinois pending contracts, leases, bids, proposals, and other ongoing procurement relationships. These items may be listed on Form B or on an sheet(s). Do not include IDOT contracts. Contracts with cities, counties, villages, etc. are not considered State of Illinois agency contracts not to be included. Contracts with other State of Illinois agencies such as the Department of Natural Resources or the Capital Development ust be included. Bidders who submit Affidavits of Availability are suggested to use Option II.
"See Affi	If the bidder is required and has submitted an Affidavit of Availability in order to obtain authorization to bid, the bidder may write or type davit of Availability" which indicates that the Affidavit of Availability is incorporated by reference and includes all non-IDOT State of Illinois lending contracts, leases, bids, proposals, and other ongoing procurement relationships. For any contracts that are not covered by the of Availability, the bidder must identify them on Form B or on an attached sheet(s). These might be such things as leases.
Bidders	Submitting More Than One Bid
	submitting multiple bids may submit one set of forms consisting of all required Form A disclosures and one Form B for use with all bids. Indicate in the space provided below the bid item that contains the original disclosure forms and the bid items which incorporate the forms nce.
	ne bid submitted for letting item contains the Form A disclosures or Certification Statement and the Form B sclosures. The following letting items incorporate the said forms by reference:

ILLINOIS DEPARTMENT OF TRANSPORTATION

Form A Financial Information & Potential Conflicts of Interest Disclosure

Contractor Name		
Legal Address		
City, State, Zip		
Telephone Number	Email Address	Fax Number (if available)
(30 ILCS 500). Vendors desiring to enter in and potential conflict of interest information the publicly available contract file. This Fo	nto a contract with the State of as specified in this Disclosur form A must be completed for inpany may submit a 10K	Section 50-35 of the Illinois Procurement Code fillinois must disclose the financial information e Form. This information shall become part or bids in excess of \$10,000, and for all open disclosure (or equivalent if applicable) in a Form Instructions.
DISCLO	SURE OF FINANCIAL INF	FORMATION
terms of ownership or distributive income s \$90,420.00 (60% of the Governor's salary separate Disclosure Form A for each in	share in excess of 5%, or an i as of 7/1/01). (Make copies	of this form as necessary and attach a
FOR INDIVIDUAL (type or print information)	ation)	
NAME:		
ADDRESS		
Type of ownership/distributable inco	ome share:	
stock sole proprietorshi % or \$ value of ownership/distributable	·	other: (explain on separate sheet):
2. Disclosure of Potential Conflicts of I potential conflict of interest relationships a and describe.		to indicate which, if any, of the following estion is "Yes", please attach additional pages
(a) State employment, currently or in	the previous 3 years, including	g contractual employment of services.
If your answer is yes, please answ	er each of the following ques	YesNo tions.
 Are you currently an office Highway Authority? 	er or employee of either the C	apitol Development Board or the Illinois Toll YesNo
		gency of the State of Illinois? If you are e State of Illinois, and your annual salary

agency for which you are employed and your annual salary.

exceeds \$90,420.00, (60% of the Governor's salary as of 7/1/01) provide the name the State

3	 If you are currently appointed to or employed by any agency of the St salary exceeds \$90,420.00, (60% of the Governor's salary as of 7/1/(i) more than 7 1/2% of the total distributable income of your firm, corporation, or (ii) an amount in excess of the salary of the Governor? 	(01) are you entitled to receive partnership, association or
2	I. If you are currently appointed to or employed by any agency of the St salary exceeds \$90,420.00, (60% of the Governor's salary as of 7/1/2 or minor children entitled to receive (i) more than 15 % in the aggree income of your firm, partnership, association or corporation, or (ii) and the salary of the Governor?	(01) are you and your spouse egate of the total distributable
	oloyment of spouse, father, mother, son, or daughter, including contractions 2 years.	tual employment services
If your an	swer is yes, please answer each of the following questions.	YesNo
,	. Is your spouse or any minor children currently an officer or employee Board or the Illinois Toll Highway Authority?	of the Capitol Development YesNo
2	2. Is your spouse or any minor children currently appointed to or employ of Illinois? If your spouse or minor children is/are currently app agency of the State of Illinois, and his/her annual salary exceed Governor's salary as of 7/1/01) provide the name of your spouse ar of the State agency for which he/she is employed and his/her annual	ointed to or employed by any s \$90,420.00, (60 % of the nd/or minor children, the name
3	3. If your spouse or any minor children is/are currently appointed to ore State of Illinois, and his/her annual salary exceeds \$90,420.00, (60% as of 7/1/01) are you entitled to receive (i) more then 71/2% of the tot firm, partnership, association or corporation, or (ii) an amount in Governor?	of the salary of the Governor al distributable income of your
2	I. If your spouse or any minor children are currently appointed to or en State of Illinois, and his/her annual salary exceeds \$90,420.00, (60% 7/1/01) are you and your spouse or minor children entitled to rece aggregate of the total distributable income of your firm, partnership, (ii) an amount in excess of 2 times the salary of the Governor?	of the Governor's salary as of vive (i) more than 15 % in the
(c) Flect	ive status; the holding of elective office of the State of Illinois, the govern	
ù unit c	of local government authorized by the Constitution of the State of Illinois surrently or in the previous 3 years.	
. ,	tionship to anyone holding elective office currently or in the previous 2 yor daughter.	ears; spouse, father, mother, YesNo
Amer of the	pintive office; the holding of any appointive government office of the Statica, or any unit of local government authorized by the Constitution of the State of Illinois, which office entitles the holder to compensation in excischarge of that office currently or in the previous 3 years.	e State of Illinois or the statutes
	ionship to anyone holding appointive office currently or in the previous 2 or daughter.	years; spouse, father, mother, YesNo
(g) Emp	oyment, currently or in the previous 3 years, as or by any registered lob	byist of the State government. YesNo

(h) Relationship to a son, or daughter.	anyone who is or was a registered lobbyist in the previous 2 ye	ears; spouse, father, mother, YesNo
committee regist	nployment, currently or in the previous 3 years, by any regist tered with the Secretary of State or any county clerk of the Sta registered with either the Secretary of State or the Federal Bo	ate of Illinois, or any political
last 2 years by ar county clerk of the	inyone; spouse, father, mother, son, or daughter; who was a compressive election or re-election committee registered with the State of Illinois, or any political action committee registered eral Board of Elections.	the Secretary of State or any
	APPLICABLE STATEMENT	
This Disclosure Fo	orm A is submitted on behalf of the INDIVIDUAL named on	previous page.
Completed by:		
•	Name of Authorized Representative (type or print)	
Completed by:		
	Title of Authorized Representative (type or print)	
Completed by:		
	Signature of Individual or Authorized Representative	Date
	NOT APPLICABLE STATEMENT	
	that no individuals associated with this organization meet etion of this Form A.	the criteria that would
This Disclosure Fo	orm A is submitted on behalf of the CONTRACTOR listed o	n the previous page.
	Name of Authorized Representative (type or print)	
	Title of Authorized Representative (type or print)	
	Signature of Authorized Representative	Date

ILLINOIS DEPARTMENT OF TRANSPORTATION

Form B Other Contracts & Procurement Related Information Disclosure

		Disclosure
Contractor Name		
Legal Address		
City, State, Zip		
Telephone Number	Email Address	Fax Number (if available)
LCS 500). This informat	tion contained in this Form is required by the ion shall become part of the publicly available of, and for all open-ended contracts.	
DISCLOSU	IRE OF OTHER CONTRACTS AND PROCUR	REMENT RELATED INFORMATION
pending contracts (inclu of Illinois agency: Ye	ontracts & Procurement Related Information ding leases), bids, proposals, or other ongoing es No bidder only needs to complete the signature be	procurement relationship with any other Sta
	 Identify each such relationship by showing St such as bid or project number (attach additiona s: 	
	THE FOLLOWING STATEMENT MU	ST BE SIGNED
	Name of Authorized Representative ((type or print)
	Title of Authorized Representative (t	ype or print)
	Signature of Authorized Represe	entative Date

SPECIAL NOTICE TO CONTRACTORS

The following requirements of the Illinois Department of Human Rights' Rules and Regulations are applicable to bidders on all construction contracts advertised by the Illinois Department of Transportation:

CONSTRUCTION EMPLOYEE UTILIZATION PROJECTION

- (a) All bidders on construction contracts shall complete and submit, along with and as part of their bids, a Bidder's Employee Utilization Form (Form BC-1256) setting forth a projection and breakdown of the total workforce intended to be hired and/or allocated to such contract work by the bidder including a projection of minority and female employee utilization in all job classifications on the contract project.
- (b) The Department of Transportation shall review the Employee Utilization Form, and workforce projections contained therein, of the contract awardee to determine if such projections reflect an underutilization of minority persons and/or women in any job classification in accordance with the Equal Employment Opportunity Clause and Section 7.2 of the Illinois Department of Human Rights' Rules and Regulations for Public Contracts adopted as amended on September 17, 1980. If it is determined that the contract awardee's projections reflect an underutilization of minority persons and/or women in any job classification, it shall be advised in writing of the manner in which it is underutilizing and such awardee shall be considered to be in breach of the contract unless, prior to commencement of work on the contract project, it submits revised satisfactory projections or an acceptable written affirmative action plan to correct such underutilization including a specific timetable geared to the completion stages of the contract.
- (c) The Department of Transportation shall provide to the Department of Human Rights a copy of the contract awardee's Employee Utilization Form, a copy of any required written affirmative action plan, and any written correspondence related thereto. The Department of Human Rights may review and revise any action taken by the Department of Transportation with respect to these requirements.



Contract No. 64775
HENRY-BUREAU Counties
Section (6CS,26CS,7)RS-2&8RS-5
Route FAP 613
District 2 Construction Funds

									Distr	ict 2	Cons	tructio	n F	unas	i			
PART I. IDENTIFIC	CATION																	
Dept. Human Right	ts #						_ Dur	ation o	f Proje	ct:								
Name of Bidder: _																		
PART II. WORKFO A. The undersigned which this contract we projection including a	d bidder hork is to be	as analyz e perform	ed mir ed, an	d for that	he locati	ons fro	m whic	ch the b	idder re	cruits	employe	es, and h	ereb	y subm	its the foll	owir con	ig workfo	n orce
		TOT	AL Wo	rkforce	e Projec	tion for	Contra	act						C	CURRENT			ES .
				MIN	ORITY I	EMPL C	YFFS			TRA	AINEES				TO BE		IGNED RACT	
JOB CATEGORIES	EMPL	TAL OYEES		ACK	HISP	ANIC	*OT	HER IOR.	TIC	REN- ES	ON TH	HE JOB INEES		EMPL	TAL OYEES		MIN(EMPL	ORITY OYEES
OFFICIALS (MANAGERS)	M	F	M	F	M	F	M	F	M	F	M	F	-	M	F		М	F
SUPERVISORS																		
FOREMEN																		
CLERICAL EQUIPMENT OPERATORS													-					
MECHANICS																		
TRUCK DRIVERS																		
IRONWORKERS																		
CARPENTERS																		
CEMENT MASONS																		
ELECTRICIANS																		
PIPEFITTERS, PLUMBERS																		
PAINTERS LABORERS,													-					
SEMI-SKILLED LABORERS,													-					
UNSKILLED													-					
TOTAL																		
		BLE C							_		F	OR DEP	ART	MENT	USE ON	NLY		
	TOTAL Tr	aining Pro TAL	ojectio I	n for C	Contract		*0	THER	4									
EMPLOYEES IN	_	OYEES	BL	ACK	HISP	ANIC	_	NOR.										
TRAINING APPRENTICES	М	F	М	F	М	F	М	F										
		 	1	1	1		1		4									
ON THE JOB						l	1	1	I	1								1

*Other minorities are defined as Asians (A) or Native Americans (N).

TRAINEES

Please specify race of each employee shown in Other Minorities column.

Note: See instructions on the next page

BC 1256 - Pg 1 (Rev. 3/98) IL 494-0454

Contract No. 64775
HENRY-BUREAU Counties
Section (6CS,26CS,7)RS-2&8RS-5
Route FAP 613
District 2 Construction Funds

PART II. WORKFORCE PROJECTION - continued

В.		ded in "Tot t the under							l numb	er o	f new	hire	s tha	it would	be e	mploy	ed in th	е
	The	undersigne	d bidde	r proje	ects tha	t: (numb	er)								n	ew hir	es wou	d
	be	undersigne recruited	from	the	area	in` whi	ich th	ne .	contra	ct	proje	ct is	s lo	ocated;	and	d/or	(numbe	r)
	office	or base of	operati	on is l	ocated.	_ new hir	es wou	ıld b	e recru	iited	from 1	the ar	rea ır	n which	the b	dder's	principa	al
_			•								_							
C.		ded in "Tota rsigned bid															ctly by th	е
	The ι	undersigne rectly empl	d bidder	r estim	ates tha	at (numbe	er)									ре	rsons w	ill
		rectly empl oyed by su			rime co	ntractor a	and tha	t (nu	ımber)							perso	ns will b	е
PART	III. AF	FIRMATIVI	E ACTIO	ON PL	AN													
A.	utiliza in an comn (gear utiliza	undersigne ation project y job categonente mencement red to the ation are conceptation.	ction incl gory, an t of wor comple orrected	luded d in th k, dev tion st . Suc	under P ne even velop ar tages o h Affirm	ART II is t that the nd submind f the cor	determ unders t a wri ntract)	nined sign tten whe	d to be ed bidd Affirma reby de	an u der is ative eficie	inderu s awai e Actic encies	tilizat rded on Pla in n	ion o this o an in ninor	f minoricontract contract cluding ity and/	ty per , he/s a sp or fei	sons on the will ecific male	or wome II, prior t timetable employe	n lo le
	subm to be	undersigne nitted herei part of the	n, and th contrac	he goa t spec	als and ification	timetable s.	include	ed u	nder ar	n Aff	irmativ	/e Ac	tion I	Plan if r	equire	ed, are	e deeme	
Comp	any								Тє	eleph	none N	lumb	er					
Addre	ss							-										
Γ						NOTICE		אוח.	G SIGN	ATII	DE							1
	The Ri	dder's signa	ture on th	he Pror	nosal Sic	_						this f	orm	The follo	wina	sianatu	ıre hlock	
		to be comple					CCt Will	00113	titate tin	c sigi	illing of	1110	01111.	THE IOIL	wing	signato	iic block	
	Signatu	ure:						Tit	ile:					Date	:			
Instruct	ions:	All tables m	nust includ	de subco	ontractor p	ersonnel in	addition	to pr	ime contr	ractor	person	nel.						
Table A		(Table B) tl	hat will be	allocate	ed to con	es that woul tract work, a all minoritie	and inclu	de al	apprent	ices a	and on-t	he-job	traine	es. The	"Total I	Employe	es" colun	
Table B	3 -	Include all currently er		s curren	ntly emplo	yed that will	be alloc	ated	to the co	ntract	t work ir	cludin	g any	apprentic	es and	on-the-	job traine	e s
Table C	; -	Indicate the	e racial bre	eakdowi	n of the to	tal apprentio	ces and o	on-the	e-job trair	nees s	shown i	n Table	e A.					

Contract No. 64775
HENRY-BUREAU Counties
Section (6CS,26CS,7)RS-2&8RS-5
Route FAP 613
District 2 Construction Funds

PROPOSAL SIGNATURE SHEET

The undersigned bidder hereby makes and submits this bid on the subject Proposal, thereby assuring the Department that all requirements of the Invitation for Bids and rules of the Department have been met, that there is no misunderstanding of the requirements of paragraph 3 of this Proposal, and that the contract will be executed in accordance with the rules of the Department if an award is made on this bid.

	Firm Name	
(IF AN INDIVIDUAL)		
	Firm Name	
(IF A CO-PARTNERSHIP)		
(,	240660 / 144666	
		Name and Address of All Members of the Firm:
-		
-		
	Corporate Name	
	ву	Signature of Authorized Representative
		Typed or printed name and title of Authorized Representative
(IF A CORPORATION)	A44.a.4	
(IF A JOINT VENTURE, USE THIS SECTION	Attest	Signature
FOR THE MANAGING PARTY AND THE SECOND PARTY SHOULD SIGN BELOW)		
	_	
	Corporate Name	
	Ву	
	·	Signature of Authorized Representative
		Typed or printed name and title of Authorized Representative
(IF A JOINT VENTURE)	A44.a.4	
	Attest	Signature
	Business Address	
If more than two parties are in the joint venture	e nlease attach an ac	ditional signature sheet



Division of Highways Proposal Bid Bond

(Effective November 1, 1992)

	Item No.
	Letting Date
KNOW ALL MEN BY THESE PRESENTS, That We	
RNOW ALE MEN DT THESE I RESERTS, That We	
as PRINCIPAL, and	
	as CUDETY are
Article 102.09 of the "Standard Specifications for Road and Bridge	as SURETY, are INOIS in the penal sum of 5 percent of the total bid price, or for the amount specified in ge Construction" in effect on the date of invitation for bids, whichever is the lesser sum, well nent of which we bind ourselves, our heirs, executors, administrators, successors and assigns.
	IS SUCH, That Whereas, the PRINCIPAL has submitted a bid proposal to the STATE OF the improvement designated by the Transportation Bulletin Item Number and Letting Date
the bidding and contract documents, submit a DBE Utilization Pla PRINCIPAL shall enter into a contract in accordance with the ter- coverages and providing such bond as specified with good and su- labor and material furnished in the prosecution thereof; or if, in the into such contract and to give the specified bond, the PRINCIPAL	I proposal of the PRINCIPAL; and if the PRINCIPAL shall, within the time and as specified in an that is accepted and approved by the Department; and if, after award by the Department, the ms of the bidding and contract documents including evidence of the required insurance afficient surety for the faithful performance of such contract and for the prompt payment of the event of the failure of the PRINCIPAL to make the required DBE submission or to enter L pays to the Department the difference not to exceed the penalty hereof between the amount the Department may contract with another party to perform the work covered by said bid shall remain in full force and effect.
paragraph, then Surety shall pay the penal sum to the Depa	PRINCIPAL has failed to comply with any requirement as set forth in the preceding artment within fifteen (15) days of written demand therefor. If Surety does not make y bring an action to collect the amount owed. Surety is liable to the Department for tigation in which it prevails either in whole or in part.
In TESTIMONY WHEREOF, the said PRINCIPAL officers this day of	and the said SURETY have caused this instrument to be signed by their respectiveA.D.,
PRINCIPAL	SURETY
(Company Name)	(Company Name)
By:	By:
(Signature & Title)	By:(Signature of Attorney-in-Fact)
Note	ry Certification for Principal and Surety
STATE OF ILLINOIS, COUNTY OF	ny Ceremeaton for Frincipal and Surety
I,	, a Notary Public in and for said County, do hereby certify that
and	
	uals signing on behalf of PRINCIPAL & SURETY)
who are each personally known to me to be the same pers	ons whose names are subscribed to the foregoing instrument on behalf of person and acknowledged respectively, that they signed and delivered said
Given under my hand and notarial seal this da	ay of, A.D
My commission expires	
	Notary Public
	Form, the Principal may file an Electronic Bid Bond. By signing below the Principal cuted and the Principal and Surety are firmly bound unto the State of Illinois under the
Electronic Bid Bond ID# Company/Bidder Name	Signature and Title

PROPOSAL ENVELOPE



PROPOSALS

for construction work advertised for bids by the Illinois Department of Transportation

Item No.	Item No.	Item No.

Submitted By:

Name:
Address:
Phone No.

Bidders should use an IDOT proposal envelope or affix this form to the front of a 10" x 13" envelope for the submittal of bids. If proposals are mailed, they should be enclosed in a second or outer envelope addressed to:

Engineer of Design and Environment - Room 323 Illinois Department of Transportation 2300 South Dirksen Parkway Springfield, Illinois 62764

NOTICE

Individual bids, including Bid Bond and/or supplemental information if required, should be securely stapled.

CONTRACTOR OFFICE COPY OF CONTRACT SPECIFICATIONS

NOTICE

None of the following material needs to be returned with the bid package unless the special provisions require documentation and/or other information to be submitted.

Contract No. 64775
HENRY-BUREAU Counties
Section (6CS,26CS,7)RS-2&8RS-5
Route FAP 613
District 2 Construction Funds



Illinois Department of Transportation

NOTICE TO BIDDERS

- 1. TIME AND PLACE OF OPENING BIDS. Sealed proposals for the improvement described herein will be received by the Department of Transportation at the Harry R. Hanley Building, 2300 South Dirksen Parkway, in Springfield, Illinois until 10:00 o'clock a.m., March 11, 2005. All bids will be gathered, sorted, publicly opened and read in the auditorium at the Department of Transportation's Harry R. Hanley Building shortly after the 10:00 a.m. cut off time.
- **2. DESCRIPTION OF WORK**. The proposed improvement is identified and advertised for bids in the Invitation for Bids as:

Contract No. 64775
HENRY-BUREAU Counties
Section (6CS,26CS,7)RS-2&8RS-5
Route FAP 613
District 2 Construction Funds

13.6 miles of 44 feet and variable width bituminous resurfacing and patching along U.S. Route 34 from Illinois Route 78 in Kewanee to U.S. Route 6 near Sheffield.

- 3. INSTRUCTIONS TO BIDDERS. (a) This Notice, the invitation for bids, proposal and letter of award shall, together with all other documents in accordance with Article 101.09 of the Standard Specifications for Road and Bridge Construction, become part of the contract. Bidders are cautioned to read and examine carefully all documents, to make all required inspections, and to inquire or seek explanation of the same prior to submission of a bid.
 - (b) State law, and, if the work is to be paid wholly or in part with Federal-aid funds, Federal law requires the bidder to make various certifications as a part of the proposal and contract. By execution and submission of the proposal, the bidder makes the certification contained therein. A false or fraudulent certification shall, in addition to all other remedies provided by law, be a breach of contract and may result in termination of the contract.
- 4. AWARD CRITERIA AND REJECTION OF BIDS. This contract will be awarded to the lowest responsive and responsible bidder considering conformity with the terms and conditions established by the Department in the rules, Invitation for Bids and contract documents. The issuance of plans and proposal forms for bidding based upon a prequalification rating shall not be the sole determinant of responsibility. The Department reserves the right to determine responsibility at the time of award, to reject any or all proposals, to readvertise the proposed improvement, and to waive technicalities.

By Order of the Illinois Department of Transportation

Timothy W. Martin, Secretary

BD 351 (Rev. 01/2003)

INDEX FOR SUPPLEMENTAL SPECIFICATIONS AND RECURRING SPECIAL PROVISIONS Adopted March 1, 2005

This index contains a listing of SUPPLEMENTAL SPECIFICATIONS and frequently used RECURRING SPECIAL PROVISIONS.

ERRATA Standard Specifications for Road and Bridge Construction (Adopted 1-1-02) (Revised 3-1-05)

SUPPLEMENTAL SPECIFICATIONS

Std. S	pec. Sec.	<u>Page No.</u>
101	Definition of Terms	1
105	Control of Work	2
205	Embankment	3
251	Mulch	4
281	Riprap	5
282	Filter Fabric for Use With Riprap	
285	Concrete Revetment Mats	
311	Granular Subbase	
351	Aggregate Base Course	
440	Removal of Existing Pavement and Appurtenances	16
442	Pavement Patching	17
449	Removal and Replacement of Preformed Elastomeric Compression Joint Seal	18
481	Aggregate Shoulders	
501	Removal of Existing Structures	
503	Concrete Structures	
505	Steel Structures	22
506	Cleaning and Painting Metal Structures	
508	Reinforcement Bars	
512	Piling	
540	Box Culverts	
589	Elastic Joint Sealer	30
602	Catch Basin, Manhole, Inlet, Drainage Structures and Valve Vault	
	Construction, Adjustment and Reconstruction	31
603	Adjusting Frames and Grates of Drainage and Utility Structures	32
610	Shoulder Inlets with Curb	
665	Woven Wire Fence	
669	Removal and Disposal of Regulated Substances	35
671	Mobilization	
702	Work Zone Traffic Control Devices	37
1003	Fine Aggregates	
1004	Coarse Aggregate	
1005	Stone, Concrete Blocks and Broken Concrete for Erosion Protection,	
	Sediment Control and Rockfill	42
1006	Metals	
1007	Timber and Preservative Treatment	
1012	Hydrated Lime	
1020	Portland Cement Concrete	
1021	Concrete Admixtures	
1021	Concrete Curing Materials	
1024	Nonshrink Grout	
1024	Brick	
1043	Precast Reinforced Concrete Manhole Sections and Adjusting Rings	
1043	Preformed Flexible Gaskets and Mastic Joint Sealer for Sewer and Culvert Pipe	66
1059	Elastic Joint Sealers	
1060	Waterproofing Materials	
1069	Pole and Tower	
1070	Foundation and Breakaway Devices	
1077	Post and Foundation	
1080	Fabric Materials	
1081	Materials For Planting	
1083	Elastomeric Bearings	
1094	Overhead Sign Structures	
1103	Portland Cement Concrete Equipment	79

RECURRING SPECIAL PROVISIONS

The following RECURRING SPECIAL PROVISIONS indicated by an "X" are applicable to this contract and are included by reference:

<u>CHE</u>	CK	<u>SHEET#</u> PAC	SE NO.
1		State Required Contract Provisions All Federal-aid Construction Contracts (Eff. 2-1-69) (Rev. 10-1-83) .	80
2		Subletting of Contracts (Federal-aid Contracts) (Eff. 1-1-88) (Rev. 5-1-93)	
3	X	EEO (Eff. 7-21-78) (Rev. 11-18-80)	83
4	X	Specific Equal Employment Opportunity Responsibilities NonFederal-aid Contracts	
		(Eff. 3-20-69) (Rev. 1-1-94)	94
5	X	Required Provisions - State Contracts (Eff. 4-1-65) (Rev. 4-1-93)	100
6		Reserved	105
7	X	Asphalt Quantities and Cost Reviews (Eff. 7-1-88)	106
8		National Pollutant Discharge Elimination System Permit (Eff. 7-1-94) (Rev. 1-1-03)	107
9		Haul Road Stream Crossings, Other Temporary Stream Crossings and In-Stream Work Pads	
		(Eff. 1-2-92) (Rev. 1-1-98)	108
10		Construction Layout Stakes Except for Bridges (Eff. 1-1-99) (Rev. 1-1-02)	
11		Construction Layout Stakes (Eff. 5-1-93) (Rev. 1-1-02)	112
12		Use of Geotextile Fabric for Railroad Crossing (Eff. 1-1-95) (Rev. 1-1-97)	
13		Asphaltic Emulsion Slurry Seal and Fibrated Asphaltic Emulsion Slurry Seal (Eff. 8-1-89) (Rev. 2-1-97).	
14		Bituminous Surface Treatments Half-Smart (Eff. 7-1-93) (Rev. 1-1-97)	123
15	X	Quality Control/Quality Assurance of Bituminous Concrete Mixtures (Eff. 1-1-00) (Rev. 3-1-05)	129
16		Subsealing of Concrete Pavements (Eff. 11-1-84) (Rev. 2-1-95)	
17		Bituminous Surface Removal (Cold Milling) (Eff. 11-1-87) (Rev. 10-15-97)	
18	X	Resurfacing of Milled Surfaces (Eff. 10-1-95)	
19		PCC Partial Depth Bituminous Patching (Eff. 1-1-98)	
20	X	Patching with Bituminous Overlay Removal (Eff. 10-1-95) (Rev. 7-1-99)	157
21		Reserved	
22		Protective Shield System (Eff. 4-1-95) (Rev. 1-1-03)	
23		Polymer Concrete (Eff. 8-1-95) (Rev. 3-1-05)	
24		Controlled Low-Strength Material (CLSM) (Eff. 1-1-90) (Rev. 3-1-05)	
25		Pipe Underdrains (Eff. 9-9-87) (Rev. 1-1-98)	169
26	X	Guardrail and Barrier Wall Delineation (Eff. 12-15-93) (Rev. 1-1-97)	170
27		Bicycle Racks (Eff. 4-1-94) (Rev. 1-1-97)	
28		Reserved	
29		Reserved	
30		Reserved	
31		Night Time Inspection of Roadway Lighting (Eff. 5-1-96)	
32		Reserved	
33		English Substitution of Metric Bolts (Eff. 7-1-96)	
34		English Substitution of Metric Reinforcement Bars (Eff. 4-1-96) (Rev. 1-1-03)	183
35		Polymer Modified Emulsified Asphalt (Eff. 5-15-89) (Rev. 1-1-04)	
36		Corrosion Inhibitor (Eff. 3-1-80) (Rev. 7-1-99)	
37		Quality Control of Concrete Mixtures at the Plant-Single A (Eff. 8-1-00) (Rev. 1-1-04)	
38		Quality Control of Concrete Mixtures at the Plant-Double A (Eff. 8-1-00) (Rev. 1-1-04)	
39		Quality Control/Quality Assurance of Concrete Mixtures (Eff. 4-1-92) (Rev. 3-1-05)	202
	X	Traffic Barrier Terminal Type 1, Special (Eff. 8-1-94) (Rev. 1-1-03)	
41		Reserved	
42	X	Segregation Control of Bituminous Concrete (Eff. 7-15-97)	
71.5			

TABLE OF CONTENTS

``LOCATION OF PROJECT	1
DESCRIPTION OF PROJECT	1
TRAFFIC CONTROL PLAN	1
GUARDRAIL REMOVAL	3
SEEDING, CLASS 6 (MODIFIED)	3
GEOTECHNICAL REINFORCEMENT	3
FURNISHED EXCAVATION	6
REMOVE EXISTING CULVERTS	6
AUTHORITY OF RAILROAD ENGINEER (BDE)	6
BITUMINOUS CONCRETE SURFACE COURSE (BDE)	7
BITUMINOUS EQUIPMENT, SPREADING AND FINISHING MACHINE (BDE)	7
BUTT JOINTS (BDE)	8
CONCRETE ADMIXTURES (BDE)	8
CORRUGATED METAL PIPE CULVERTS (BDE)	12
CURING AND PROTECTION OF CONCRETE CONSTRUCTION (BDE)	13
DISADVANTAGED BUSINESS ENTERPRISE PARTICIPATION (BDE)	19
EPOXY COATING ON REINFORCEMENT (BDE)	27
EROSION AND SEDIMENT CONTROL DEFICIENCY DEDUCTION (BDE)	27
FLAGGER VESTS (BDE)	28
FREEZE-THAW RATING (BDE)	28
HAND VIBRATOR (BDE)	28
MULCHING SEEDED AREAS (BDE)	28
PARTIAL PAYMENTS (BDE)	29
PAYMENTS TO SUBCONTRACTORS (BDE)	30
PERSONAL PROTECTIVE EQUIPMENT (BDE)	31
PLASTIC BLOCKOUTS FOR GUARDRAIL (BDE)	31
PORTLAND CEMENT (BDE)	31
PORTLAND CEMENT CONCRETE (BDE)	32
PORTLAND CEMENT CONCRETE PATCHING (BDE)	32
PRECAST CONCRETE PRODUCTS (BDE)	35
RAILROAD PROTECTIVE LIABILITY INSURANCE (BDE)	36
RAP FOR USE IN BITUMINOUS CONCRETE MIXTURES (BDE)	37
SEEDING AND SODDING (BDE)	40
SELF-CONSOLIDATING CONCRETE FOR PRECAST PRODUCTS (BDE)	42
SHOULDER STABILIZATION AT GUARDRAIL (BDE)	44
STABILIZED SUBBASE AND BITUMINOUS SHOULDERS SUPERPAVE (BDE)	44
TEMPORARY EROSION CONTROL (BDE)	49
TRAFFIC CONTROL DEFICIENCY DEDUCTION (BDE)	51

TRUCK BED RELEASE AGENT (BDE)	51
WEIGHT CONTROL DEFICIENCY DEDUCTION	51
WORK ZONE TRAFFIC CONTROL DEVICES (BDE)	53
WORKING DAYS (BDE)	54
SUPERPAVE BITUMINOUS CONCRETE MIXTURES (BDE)	54
PROJECT LABOR AGREEMENT	61
STEEL COST ADJUSTMENT (BDE)	74

STATE OF ILLINOIS

SPECIAL PROVISIONS

The following Special Provisions supplement the "Standard Specifications for Road and Bridge Construction," adopted January 1, 2002, the latest edition of the "Manual on Uniform Traffic Control Devices for Streets and Highways," and the "Manual of Test Procedures for Materials" in effect on the date of invitation for bids, and the Supplemental Specifications and Recurring Special Provisions indicated on the Check Sheet included herein which apply to and govern the construction of FAP Route 613 (US 34), Section (6CS, 26CS, 7)RS-2 & 8RS-5, Henry/Bureau Counties, Contract #64775, and in case of conflict with any part or parts of said Specifications, the said Special Provisions shall take precedence and shall govern.

LOCATION OF PROJECT

US 34 from IL 78 (Main Street) in Kewanee to US 6 near Sheffield.

DESCRIPTION OF PROJECT

Bituminous resurfacing and patching of approximately 13.69 miles along US 34 from IL 78 (Main Street) in Kewanee to US 6 near Sheffield.

TRAFFIC CONTROL PLAN

Effective January 14, 1999

Traffic Control shall be according to the applicable sections of the Standard Specifications for Road and Bridge Construction, the applicable guidelines contained in the National Manual on Uniform Traffic Control Devices for Streets and Highways, Illinois Supplement to the National Manual on Uniform Traffic Control Devices, these special provisions, and any special details and Highway Standards contained herein and in the plans.

Special attention is called to Articles 107.09 and 107.14 of the Standard Specifications for Road and Bridge Construction and the following Highway Standards relating to traffic control.

Standards:

701006	701011	701201	701301	701306	701311
	701326	701336	701501	702001	

Details:

District Standard 91.2 Rough Grooved Surface Sign

A minimum of 3 drums spaced at 1.2 meters (4 feet) shall be placed at each return when the sideroad is open.

BUMP (W8-1(O)48) signs shall be installed as directed by the Engineer.

<u>Uneven Pavement Signs</u>: "UNEVEN LANES" W8-11(O)48 signs shall be installed as directed by the Engineer.

The cost of furnishing, erecting, maintaining, covering and removing the signs shall be included in the cost of TRAFFIC CONTROL AND PROTECTION STANDARD 701306 and TRAFFIC CONTROL AND PROTECTION STANDARD 701501.

<u>Low Shoulder Signs</u>: "LOW SHOULDER" W8-9(O)48 signs shall be installed as directed by the Engineer.

The cost of furnishing, erecting, maintaining, covering and removing the signs shall be included in the cost of TRAFFIC CONTROL AND PROTECTION STANDARD 701306 and TRAFFIC CONTROL AND PROTECTION STANDARD 701501.

<u>Pilot Car</u>: During the bituminous priming operation, the Contractor shall be required to provide a pilot car to lead the traffic through the areas primed.

The pilot car shall be a pickup truck, carrying the Contractor's company insignia, equipped with "PILOT CAR - FOLLOW ME" (G-20-4(0)) signs. Two signs shall be mounted on the vehicle so as to be clearly visible from both directions. The bottom of the sign shall be mounted at least 300 mm (one foot) above the top of the cab. The pilot car shall be equipped with a two-way radio so normal communication with the flagger at each end of the work area can be maintained.

The pilot car shall be paid for by the day. If the pilot car is used less than four hours, the operation will be counted as a half day.

This work will be paid for at the contract unit price Per Day for PILOT CAR for each car required by the Engineer.

<u>Maintenance of Traffic</u>: The Contractor shall be required to notify the Henry/Bureau County Highway Department and/or corresponding Township Commissioner for any sideroad closure or opening.

The sawing of patches, resurfacing and placing of shoulder aggregate shall be completed using Traffic Control and Protection Standard 701306 and in urban areas Traffic Control and Protection Standard 701501.

Guardrail work shall be completed using Traffic Control and Protection Standard 701006 and Article 701.05(f).

The mainline shall be kept open to one-way traffic at all times during working hours and two-way traffic during non-working hours.

For earthwork at guardrail and manhole special locations use TRAFFIC CONTROL AND PROTECTION STANDARD 701201.

The removal and replacement of widening on the inside of curves shall be completed using Traffic Control and Protection Standard 701326.

The pavement patch removal and replacement shall be completed using Traffic Control and Protection Standard 701201.

The Contractor shall have all lanes open on weekends, unless prior approval is obtained from the Resident Engineer.

The pavement striping shall be completed using Traffic Control and Protection Standard 701311.

The installation of curb shall be completed using Traffic Control and Protection Standard 701501.

GUARDRAIL REMOVAL

Effective August 20, 1990

Revised August 26, 1997

This work shall be done in accordance with Section 632 of the Standard Specifications except that all removed guardrail will become the property of the Contractor.

This work will be paid for at the contract unit price per meter (foot) for GUARDRAIL REMOVAL, measured from center-to-center of end post.

SEEDING, CLASS 6 (MODIFIED)

Effective January 5, 2000

This work shall be done according to Section 250 of the Standard Specifications and the following seeding mixture.

TYPE	SEEDS	KG/Hectare ((lbs./Acre)
Conservation Mixture Modified	Smooth Brome Grass	70 (60)
	Vernal Alfalfa 2	25 (20)
	Perennial Ryegrass	45 (40)
	Oats, Spring	55 (48)

This work will be paid for at the contract unit price per hectare (acre) for SEEDING, CLASS 6 (MODIFIED).

GEOTECHNICAL REINFORCEMENT

Revised September 1, 2004

Biaxial Geogrid Flat Installation

This work consists of furnishing and installing an integrally-formed polypropylene geotechnical grid reinforcement material. The grid shall have an aperture, rib and junction cross section sufficient to permit significant mechanical interlock with the material being reinforced. There shall be a high continuity of tensile strength through all ribs and junctions of the grid material to reinforce the embankment or subgrade as shown on the plans and specifications.

<u>Materials:</u> Each layer of geogrid shall conform to the property requirements listed below. Multiple layers of lesser strength materials will not be accepted.

Reinforcement and Interlock

<u>Property</u>	Test Method	<u>Value</u>
Tensile Modulus:		
True Tensile ModulusTrue Tensile Strength@ 2% Strain	ASTMD 6637	17,000 lb./ft. (Min.) 280 lb./ft. (Min.)
True Tensile Strength@5% Strain		580 lb./ft. (Min.)

Apertures:

Aperture Stability
 Open Area
 USACE*

 COE Method Modified**
 2.7 in. – lb./deg. (min.)
 70% (Nom.)

- * Resistance to in-plane rotational movement measured by applying a 20 kg-cm moment to the central junction of a 9 inch x 9 inch specimen restrained at its perimeter (U.S. Army Corps of Engineers Methodology for measurement of Torsional Rigidity).
- ** Percent open area measured without magnification by Corps of Engineers method as specified in CW 02215 Civil Works Construction Guide, November, 1977.

Structural Integrity:

•	Flexural Stiffness	ASTM D-5732-95 ***	0.2 inlb. (Min.)
•	Junction Efficiency	GRI GG2-87****	90% (Min.)

- *** Resistance to bending force measured via ASTM D-5732-95, using specimens of width two ribs wide, with transverse ribs cut flush with exterior edges of longitudinal ribs (as a "ladder), and of length sufficiently long to enable measurement of the overhang dimension. The overall Flexural Stiffness is calculated as the square root of the product of machine-and cross-machine-direction Flexural Stiffness values.
- **** Load transfer capability measured via GRI-GG2-87. Expressed as a percentage of ultimate tensile strength.

<u>Material</u>

Polypropylene ASTM D 1401 98% (Min.)

Group I/Class 1/Grade 2

Carbon Black ASTM 4218 0.5% (Min.)

The supplier should provide a certification that their product meets the above requirements.

The geotechnical reinforcement shall be placed as described herein or as shown on the cross sections.

Geogrid shall be delivered to the jobsite in such a manner as to facilitate handling and incorporation into the work without damage. Material shall be stored in such a manner as to prevent exposure to direct sunlight and damage by other construction activities.

Prior to the installation of the geogrid, the application surface shall be cleared of debris, sharp objects and trees. Tree stumps shall be cut to the level of the ground surface. If the stumps cannot be cut to the ground level, they shall be completely removed. In the case of subgrades, all wheel tracks or ruts in excess of 75 mm (3 inches) in depth shall be graded smooth or otherwise filled with soil to provide a reasonably smooth surface.

The geotechnical reinforcement shall be placed with the "roll length" parallel to the pavement. Fabric of insufficient width or length to fully cover the specified area shall be lapped a minimum of 600 mm (24 inches).

Installation:

The granular blanket shall be constructed to the width and depth required on the plans. Unless otherwise specified, the material shall be back-dumped on the Geogrid in a sequence of operations beginning at the outer edges of the treatment area with subsequent placement towards the middle.

Placement of material on the Geogrid shall be accomplished by spreading dumped material off of previously placed material with a bulldozer blade or endloader, in such a manner as to prevent tearing or shoving of the Geogrid. Dumping of material directly on the Geogrid will only be permitted to establish an initial working platform. No construction equipment shall be allowed on the Geogrid prior to placement of the granular blanket.

Unless otherwise specified in the plans or Special Provisions, the granular material, shall be placed to the full required thickness and compacted to the satisfaction of the Engineer.

Geogrid which is damaged during installation or subsequent placement of granular material, due to failure of the Contractor to comply with these provisions, shall be repaired or replaced at his expense, including costs of removal and replacement of the granular material.

Torn Geogrid may be patched in-place by cutting and placing a piece of the same Geogrid over the tear. The dimensions of the patch shall be at least 600 mm (2 feet) larger than the largest dimension of the tear and it shall be weighted or otherwise secured to prevent the granular material from causing lap separation.

Method of Measurement:

Geotechnical Reinforcement will be measured in square meters (square yards) for the surface area placed. The excavation, replacement and compaction of the granular layer shall be paid for separately. Each layer of geogrid will be paid for separately.

Basis of Payment:

This work will be measured in place and the area computed in square yards. The work will be paid for at the contract unit price per Square Meter (Square Yard) for GEOTECHNICAL REINFORCEMENT.

FURNISHED EXCAVATION

Effective July 1, 1994

Revised May 16, 1995

The Furnished Excavation shall be measured by the truck load method. Prior to the start of work the Contractor and the Engineer shall agree to standard volume for the trucks utilized by the Contractor.

<u>Suitable excavated materials from the project shall not be wasted without permission of the Engineer.</u> Embankment and mechanical compaction will not be measured for payment.

This work shall be paid for at the contract unit price per Cubic Meter (Cubic Yard) for FURNISHED EXCAVATION.

REMOVE EXISTING CULVERTS

Effective August 24, 1995

This work shall consist of the removal and satisfactory disposal of existing culverts at locations shown in the plans. These culverts may be concrete or clay, with or without concrete headwalls, or metal pipes with concrete headwalls. Metal pipes without headwalls will not be paid for with this pay item, but shall be removed as specified in the General Notes.

If materials resulting from the removal of the concrete culverts and headwalls are to be used in the embankment, they shall conform to, and be placed and compacted in accordance with Section 205 of the Standard Specifications.

All corrugated metal pipe culverts in condition for re-use shall be cleaned and stored along the right of way. Any re-usable pipe damaged by the Contractor shall be replaced by him at his expense.

All unusable material shall be disposed of by the Contractor at his expense.

All costs incurred in conforming with this special provision shall be included in the contract unit price Each for REMOVE EXISTING CULVERTS.

AUTHORITY OF RAILROAD ENGINEER (BDE)

Effective: July 1, 2004

Revise Article 105.02 of the Standard Specifications to read:

"105.02 Authority of Railroad Engineer. Whenever the safety of railroad traffic is concerned, the Railroad Engineer will have jurisdiction over safety measures to be taken and his/her decision as to the methods, procedures, and measures used shall be final, and any and all Contractors performing work near or about the railroad shall be governed by such decision. Instructions to the Contractor by the Railroad Engineer will be given through the Engineer. Work ordered as specified herein will be classified and paid for according to Article 104.02. Work performed for the Contractor's convenience will not be paid for separately but shall be considered as included in the contract."

BITUMINOUS CONCRETE SURFACE COURSE (BDE)

Effective: April 1, 2001 Revised: April 1, 2003

Replace the fourth paragraph of Article 406.23(b) of the Standard Specifications with the following:

"Mixture for cracks, joints, flangeways, leveling binder (machine method), leveling binder (hand method) and binder course in excess of 103 percent of the quantity specified by the Engineer will not be measured for payment.

Surface course mixture in excess of 103 percent of adjusted plan quantity will not be measured for payment. The adjusted plan quantity for surface course mixtures will be calculated as follows:

Adjusted Plan Quantity = $C \times Q$ quantity shown on the plans or as specified by the Engineer.

where C =
$$\text{metric: } C = \frac{G_{\text{mb}} \times 24.99}{U}$$
 English: $C = \frac{G_{\text{mb}} \times 46.8}{U}$

and where:

 G_{mb} = average bulk specific gravity from approved mix design.

U = Unit weight of surface course shown on the plans in kg/sq m/25 mm (lb/sq yd/in.), used to estimate plan quantity.

24.99 = metric constant.

46.8 = English constant.

If project circumstances warrant a new surface course mix design, the above equations shall be used to calculate the adjusted plan quantity for each mix design using its respective average bulk specific gravity."

BITUMINOUS EQUIPMENT, SPREADING AND FINISHING MACHINE (BDE)

Effective: January 1, 2005

Revise the fourth paragraph of Article 1102.03 of the Standard Specifications to read:

"The paver shall be equipped with a receiving hopper having sufficient capacity for a uniform spreading operation. The hopper shall be equipped with a districution system to uniformly place a non-segregated mixture in front of the screed. The distribution system shall have chain curtains, deflector plates, and/or other devices designed and built by the paver manufacturer to prevent segregation during distribution of the mixture from the hopper to the paver screed. The Contractor shall submit a written certification that the devices recommended by; the paver manufacturer to prevent segregation have been installed and are operational. Prior to paving, the Contractor, in the presence of the Engineer, shall visually inspect paver parts specifically identified by the manufacturer for excessive wear and the need for replacement. The Contractor shall supply a completed check list to the Engineer noting the condition of the parts. Worn parts shall be replaced. The Engineer may require an additional inspection prior to the placement of a surface course or at other times throughout the work."

BUTT JOINTS (BDE) Effective: April 1, 2004

Revise Article 406.18 of the Standard Specifications to read:

"406.18 Butt Joints. Butt joints shall be constructed according to the details shown on the plans. The surface removal shall be performed according to Section 440. Construction of butt joints shall not begin prior to beginning general operations on the project.

When butt joints are to be constructed under traffic, temporary ramps shall be constructed and maintained at both the upstream and downstream ends of the surface removal areas immediately upon completion of the surface removal operation. The temporary ramps shall be constructed by the following methods.

- (a) Temporary Bituminous Ramps. Temporary bituminous ramps shall have a minimum taper rate of 1:40 (V:H). The bituminous material used shall meet the approval of the Engineer. Cold-milled bituminous tailings will not be acceptable.
- (b) Temporary Rubber Ramps. Temporary rubber ramps shall only be used on roadways with permanent posted speeds of 45 mph or less. The ramps shall have a minimum taper rate of 1:30 (V:H). The leading edge of the rubber ramp shall have a maximum thickness of 6 mm (1/4 in.) and the trailing edge shall match the height of the adjacent pavement ± 6 mm (1/4 in.).

The rubber material shall conform to the following:

Property	Test Method	Requirement
Durometer Hardness, Shore A	ASTM D 2240	80 ±10
Tensile Strength	ASTM D 412	5500 kPa (800 psi) min.
Elongation, percent	ASTM D 412	100 min.
Specific Gravity	ASTM D 297	1.1-1.3
Brittleness	ASTM D 746	-40 °C (-40 °F)

The rubber ramps shall be installed according to the manufacturer's specifications and fastened with the anchors provided. Rubber ramps that fail to stay in place or create a traffic hazard shall be replaced immediately with temporary bituminous ramps at the Contractor's expense.

The temporary ramps shall be removed just prior to placing the proposed surface course. If work is suspended for the winter season prior to completion of surface course construction, precut but joints shall be filled to the elevation of the existing pavement surface with compacted bituminous concrete surface course or binder course."

CONCRETE ADMIXTURES (BDE)

Effective: January 1, 2003 Revised: July 1, 2004

Revise Article 1020.05(b) of the Standard Specifications to read:

"(b) Admixtures. Except as specified, the use of admixtures to increase the workability or to accelerate the hardening of the concrete will be permitted only when approved in writing

by the Engineer. The Department will maintain an Approved List of Concrete Admixtures. When the Department permits the use of a calcium chloride accelerator, it shall be according to Article 442.02, Note 5.

When the atmosphere or concrete temperature is 18 °C (65 °F) or higher, a retarding admixture meeting the requirements of Article 1021.03 shall be used in the Class BD Concrete and portland cement concrete bridge deck overlays. The amount of retarding admixture to be used will be determined by the Engineer. The proportions of the ingredients of the concrete shall be the same as without the retarding admixture except that the amount of mixing water shall be reduced, as may be necessary, in order to maintain the consistency of the concrete as required. In addition, a high range water-reducing admixture shall be used in Class BD Concrete. The amount of high range water-reducing admixture will be determined by the Engineer. At the option of the Contractor, a water-reducing admixture may be used. Type I cement shall be used.

For Class PC and PS Concrete, a retarding admixture may be added to the concrete mixture when the concrete temperature is 18 °C (65 °F) or higher. Other admixtures may be used when approved by the Engineer, or if specified by the contract. If an accelerating admixture is permitted by the Engineer, it shall be the non-chloride type.

At the Contractor's option, admixtures in addition to an air-entraining admixture may be used for Class PP-1 concrete. The accelerator shall be the non-chloride type. If a water-reducing or retarding admixture is used, the cement factor may be reduced a maximum 18 kg/cu m (0.30 hundredweight/cu yd). If a high range water-reducing admixture is used, the cement factor may be reduced a maximum 36 kg/cu m (0.60 hundredweight/cu yd). Cement factor reductions shall not be cumulative when using multiple admixtures. An accelerator shall always be added prior to a high range water-reducing admixture, if both are used.

If Class C fly ash or ground granulated blast-furnace slag is used in Class PP-1 concrete, a water-reducing or high range water-reducing admixture shall be used. However, the cement factor shall not be reduced if a water-reducing, retarding, or high range water-reducing admixture is used. In addition, an accelerator shall not be used.

For Class PP-2 or PP-3 concrete, a non-chloride accelerator followed by a high range water-reducing admixture shall be used, in addition to the air-entraining admixture. For Class PP-3 concrete, the non-chloride accelerator shall be calcium nitrite.

For Class PP-2 or PP-3 concrete, the Contractor has the option to use a water-reducing admixture. A retarding admixture shall not be used unless approved by the Engineer. A water-reducing, retarding, or high range water-reducing admixture shall not be used to reduce the cement factor.

When the air temperature is less than 13 °C (55 °F) for Class PP-1 or PP-2 concrete, the non-chloride accelerator shall be calcium nitrite.

For Class PP-4 concrete, a high range water-reducing admixture shall be used in addition to the air-entraining admixture. The Contractor has the option to use a water-reducing admixture. An accelerator shall not be used. For stationary or truck mixed concrete, a retarding admixture shall be used to allow for haul time. The Contractor has the option to use a mobile portland cement concrete plant according to Article 1103.04,

but a retarding admixture shall not be used unless approved by the Engineer. A water-reducing, retarding, or high range water-reducing admixture shall not be used to reduce the cement factor.

If the Department specifies a calcium chloride accelerator for Class PP-1 concrete, the maximum chloride dosage shall be 1.0 L (1.0 quart) of solution per 45 kg (100 lb) of cement. The dosage may be increased to a maximum 2.0 L (2.0 quarts) per 45 kg (100 lb) of cement if approved by the Engineer. If the Department specifies a calcium chloride accelerator for Class PP-2 concrete, the maximum chloride dosage shall be 1.3 L (1.3 quarts) of solution per 45 kg (100 lb) of cement. The dosage may be increased to a maximum 2.6 L (2.6 quarts) per 45 kg (100 lb) of cement if approved by the Engineer.

For Class PV, MS, SI, RR, SC and SH concrete, at the option of the Contractor, or when specified by the Engineer, a water-reducing admixture or a retarding admixture may be used. The amount of water-reducing admixture or retarding admixture permitted will be determined by the Engineer. The air-entraining admixture and other admixtures shall be added to the concrete separately, and shall be permitted to intermingle only after they have separately entered the concrete batch. The sequence, method and equipment for adding the admixtures shall be approved by the Engineer. The water-reducing admixture shall not delay the initial set of the concrete by more than one hour. Type I cement shall be used.

When a water-reducing admixture is added, a cement factor reduction of up to 18 kg/cu m (0.30 hundredweight/cu yd), from the concrete designed for a specific slump without the admixture, will be permitted for Class PV, MS, SI, RR, SC and SH concrete. When an approved high range water-reducing admixture is used, a cement factor reduction of up to 36 kg/cu m (0.60 hundredweight/cu yd), from a specific water cement/ratio without the admixture, will be permitted based on a 14 percent minimum water reduction. This is applicable to Class PV, MS, SI, RR, SC and SH concrete. A cement factor below 320 kg/cu m (5.35 hundredweight/cu yd) will not be permitted for Class PV, MS, SI, RR, SC and SH concrete. A cement factor reduction will not be allowed for concrete placed underwater. Cement factor reductions shall not be cumulative when using multiple admixtures.

For use of admixtures to control concrete temperature, refer to Articles 1020.14(a) and 1020.14(b).

The maximum slumps given in Table 1 may be increased to 175 mm (7 in.) when a high range water-reducing admixture is used for all classes of concrete except Class PV and PP."

Revise Section 1021 of the Standard Specifications to read:

"SECTION 1021. CONCRETE ADMIXTURES"

1021.01 **General.** Admixtures shall be furnished in liquid form ready for use. The admixtures may be delivered in the manufacturer's original containers, bulk tank trucks or such containers or tanks as are acceptable to the Engineer. Delivery shall be accompanied by a ticket which clearly identifies the manufacturer and trade name of the material. Containers shall be readily identifiable to the satisfaction of the Engineer as to manufacturer and trade name of the material they contain.

Prior to inclusion of a product on the Department's Approved List of Concrete Admixtures, the manufacturer shall submit a report prepared by an independent laboratory accredited by the AASHTO Accreditation Program. The report shall show the results of physical tests conducted no more than five years prior to the time of submittal, according to applicable specifications.

Tests shall be conducted using materials and methods specified on a "test" concrete and a "reference" concrete, together with a certification that no changes have been made in the formulation of the material since the performance of the tests. Per the manufacturer's option, the cement content for all required tests shall either be according to applicable specifications or 335 kg/cu m (5.65 cwt/cu yd). Compressive strength test results for six months and one year will not be required.

In addition to the report, the manufacturer shall submit AASHTO T 197 water content and set time test results on the standard cement used by the Department. The test and reference concrete mixture shall contain a cement content of 335 kg/cu m (5.65 cwt/cu yd). The manufacturer may select their lab or an independent lab to perform this testing. The laboratory is not required to be accredited by the AASHTO Accreditation Program.

Prior to the approval of an admixture, the Engineer may conduct all or part of the applicable tests on a sample that is representative of the material to be furnished. The test and reference concrete mixtures tested by the Engineer will contain a cement content of 335 kg/cu m (5.65 cwt/cu yd). For freeze-thaw testing, the Department will perform the test according to Illinois Modified AASHTO T 161, Procedure B.

The manufacturer shall include in the submittal the following information according to ASTM C 494; the average and manufacturing range of specific gravity, the average and manufacturing range of solids in the solution, and the average and manufacturing range of pH. The submittal shall also include an infrared spectrophotometer trace no more than five years old.

When test results are more than seven years old, the manufacturer shall re-submit the infrared spectrophotometer trace and the report prepared by an independent laboratory accredited by the AASHTO Accreditation Program.

All admixtures, except chloride-based accelerators, shall contain no more than 0.3 percent chloride by mass (weight).

1021.02 Air-Entraining Admixtures. Air-entraining admixtures shall conform to the requirements of AASHTO M 154.

If the manufacturer certifies that the air-entraining admixture is an aqueous solution of Vinsol resin that has been neutralized with sodium hydroxide (caustic soda), testing for compliance with the requirements may be waived by the Engineer. In the certification, the manufacturer shall show complete information with respect to the formulation of the solution, including the number of parts of Vinsol resin to each part of sodium hydroxide. Before the approval of its use is granted, the Engineer will test the solution for its air-entraining quality in comparison with a solution prepared and kept for that purpose.

1021.03 Retarding and Water-Reducing Admixtures. The admixture shall comply with the following requirements:

- (a) The retarding admixture shall comply with the requirements of AASHTO M 194, Type B (retarding) or Type D (water-reducing and retarding).
- (b) The water-reducing admixture shall comply with the requirements of AASHTO M 194, Type A.
- (c) The high range water-reducing admixture shall comply with the requirements of AASHTO M 194, Type F (high range water-reducing) or Type G (high range water-reducing and retarding).

When a Type F or Type G high range water-reducing admixture is used, water-cement ratios shall be a minimum of 0.32.

Type F or Type G admixtures may be used, subject to the following restrictions:

For Class MS, SI, RR, SC and SH concrete, the water-cement ratio shall be a maximum of 0.44.

The Type F or Type G admixture shall be added at the jobsite unless otherwise directed by the Engineer. The initial slump shall be a minimum of 40 mm (1 1/2 in.) prior to addition of the Type F or Type G admixture, except as approved by the Engineer.

When a Type F or Type G admixture is used, retempering with water or with a Type G admixture will not be allowed. An additional dosage of a Type F admixture, not to exceed 40 percent of the original dosage, may be used to retemper concrete once, provided set time is not unduly affected. A second retempering with a Type F admixture may be used for all classes of concrete except Class PP and SC, provided that the dosage does not exceed the dosage used for the first retempering, and provided that the set time is not unduly affected. No further retempering will be allowed.

Air tests shall be performed after the addition of the Type F or Type G admixture.

1021.04 Set Accelerating Admixtures. The admixture shall comply with the requirements of AASHTO M 194, Type C (accelerating) or Type E (water reducing and accelerating)"

CORRUGATED METAL PIPE CULVERTS (BDE)

Effective: August 1, 2003 Revised: July 1, 2004

Revise the fourth paragraph of Article 542.04(d) of the Standard Specifications to read:

"When corrugated steel or aluminum alloy culvert pipe (including bituminous coated steel or aluminum and pre-coated steel) is used, the pipe shall be placed such that the longitudinal lap is placed at the sides and separate sections of pipe shall be joined with a hugger-type band. When the pipes are fabricated with a smooth sleeve-type coupler, the gasket shall meet the requirements of Article 1006.01."

Add the following paragraph after the first paragraph of Article 1006.01 of the Standard Specifications:

"Round pipes 1200 mm (48 in.) in diameter and smaller may be fabricated with a smooth sleeve-type coupler. Gasket material on the smooth sleeve-type coupler shall be polyisoprene or equal with a durometer hardness of 45±5 (ASTM D 2240, Shore A). Pipe used with smooth sleeve-type couplers shall contain a homing mark that indicates when the joint is tight. The homing mark shall consist of a painted stripe around the circumference of the male end of the pipe."

Delete the last sentence of the first paragraph of Article 1006.01(a) of the Standard Specifications.

Add the following paragraph after the first paragraph of Article 1006.03 of the Standard Specifications:

"Round pipes 1200 mm (48 in.) in diameter and smaller may be fabricated with a smooth sleeve-type coupler. Gasket material on the smooth sleeve-type coupler shall be polyisoprene or equal with a durometer hardness of 45±5 (ASTM D 2240, Shore A). Pipe used with smooth sleeve-type couplers shall contain a homing mark that indicates when the joint is tight. The homing mark shall consist of a painted stripe around the circumference of the male end of the pipe."

CURING AND PROTECTION OF CONCRETE CONSTRUCTION (BDE)

Effective: January 1, 2004

Revise the second and third sentences of the eleventh paragraph of Article 503.06 of the Standard Specifications to read:

"Forms on substructure units shall remain in place at least 24 hours. The method of form removal shall not result in damage to the concrete."

Delete the twentieth paragraph of Article 503.22 of the Standard Specifications.

Revise the "Unit Price Adjustments" table of Article 503.22 of the Standard Specifications to read:

"UNIT PRICE ADJUSTMENTS	
	Percent
Type of Construction	Adjustment
	in Unit Price
For concrete in substructures, culverts (having a waterway	
opening of more than 1 sq m (10 sq ft)), pump houses, and	
retaining walls (except concrete pilings, footings and	
foundation seals):	
When protected by:	
Protection Method II	115%
Protection Method I	110%
For concrete in superstructures:	
When protected by:	
Protection Method II	123%
Protection Method I	115%
For concrete in footings:	
When protected by:	
Protection Method I, II or III	107%
For concrete in slope walls:	
When protected by:	
Protection Method I	107%"

Delete the fourth paragraph of Article 504.05(a) of the Standard Specifications.

Revise the second and third sentences of the fifth paragraph of Article 504.05(a) of the Standard Specifications to read:

"All test specimens shall be cured with the units according to Article 1020.13."

Revise the first paragraph of Article 504.06(c)(6) of the Standard Specifications to read:

"Curing and Low Air Temperature Protection. The curing and protection for precast, prestressed concrete members shall be according to Article 1020.13 and this Article."

Revise the first sentence of the second paragraph of Article 504.06(c)(6) of the Standard Specifications to read:

"For curing, air vents shall be in place, and shall be so arranged that no water can enter the void tubes during the curing of the members."

Revise the first sentence of the third paragraph of Article 504.06(c)(6) of the Standard Specifications to read:

"As soon as each member is finished, the concrete shall be covered with curing material according to Article 1020.13."

Revise the eighth paragraph of Article 504.06(c)(6) of the Standard Specifications to read:

"The prestressing force shall not be transferred to any member before the concrete has attained the compressive strength of 28,000 kPa (4000 psi) or other higher compressive release strength specified on the plans, as determined from tests of 150 mm (6 in.) by 300 mm (12 in.) cylinders cured with the member according to Article 1020.13. Members shall not be shipped until 28-day strengths have been attained and members have a yard age of at least 4 days."

Delete the third paragraph of Article 512.03(a) of the Standard Specifications.

Delete the last sentence of the second paragraph of Article 512.04(d) of the Standard Specifications.

Revise the "Index Table of Curing and Protection of Concrete Construction" table of Article 1020.13 of the Standard Specifications to read:

"INDEX TABLE OF CURING AND PROTECTION OF CONCRETE CONSTRUCTION					
TYPE OF CONSTRUCTION	CURING METHODS	CURING PERIOD DAYS	LOW AIR TEMPERATURE PROTECTION METHODS		
Cast-in-Place Concrete: 11/					
Pavement Shoulder	1020.13(a)(1)(2)(3)(4)(5) ^{3/5/}	3	1020.13(c)		
Base Course Base Course Widening	1020.13(a)(1)(2)(3)(4)(5) ^{1/2/}	3	1020.13(c)		
Driveway Median Curb Gutter Curb and Gutter Sidewalk Slope Wall	1020.13(a)(1)(2)(3)(4)(5) ^{4/5/}	3	1020.13(c) ^{16/}		
Paved Ditch Catch Basin Manhole Inlet Valve Vault	1020.13(a)(1)(2)(3)(4)(5) ^{4/}	3	1020.13(c)		
Pavement Patching	1020.13(a)(1)(2)(3)(4)(5) ^{2/}	3 ^{12/}	1020.13(c)		
Pavement Replacement	1020.13(a)(1)(2)(3)(4)(5) ^{1/2/}	3	442.06(h) and 1020.13(c)		
Railroad Crossing	1020.13(a)(3)(5)	1	1020.13(c)		
Piles	1020.13(a)(3)(5)	7	1020.13(e)(1)(2)(3)		
Footings Foundation Seals	1020.13(a)(1)(2)(3)(4)(5) ^{4/6/}	7	1020.13(e)(1)(2)(3)		
Substructure	1020.13(a)(1)(2)(3)(4)(5) ^{1/7/}	7	1020.13(e)(1)(2)(3)		
Superstructure (except deck)	1020.13(a)(1)(2)(3)(5) ^{8/}	7	1020.13(e)(1)(2)		
Deck	1020.13(a)(5)	7	1020.13(e)(1)(2) ^{17/}		
Retaining Walls	1020.13(a)(1)(2)(3)(4)(5) ^{1/7/}	7	1020.13(e)(1)(2)		
Pump Houses	1020.13(a)(1)(2)(3)(4)(5) ^{1/}	7	1020.13(e)(1)(2)		
Culverts	1020.13(a)(1)(2)(3)(4)(5) ^{4/6/}	7	1020.13(e)(1)(2) ^{18/}		
Other Incidental Concrete	1020.13(a)(1)(2)(3)(5)	3	1020.13(c)		
Precast Concrete: 11/					
Bridge Beams Piles Bridge Slabs Nelson Type Structural Member	1020.13(a)(3)(5) ^{9/10/}	As required. 13	^{3/} 504.06(c)(6), 1020.13(e)(2) ^{19/}		
All Other Precast Items	1020.13(a)(3)(4)(5) ^{2/9/10/}	As required 14	^{4/} 504.06(c)(6), 1020.13(e)(2) ^{19/}		
Precast, Prestressed Concrete: 11.	/	, to required.	33 1.00(0)(0), 1020.10(0)(2)		
All Items	1020.13(a)(3)(5) ^{9/10/}		nd504.06(c)(6), 1020.13(e)(2) ^{19/} is		

Notes-General:

- 1/ Type I, membrane curing only
- 2/ Type II, membrane curing only
- 3/ Type III, membrane curing only
- 4/ Type I, II and III membrane curing
- 5/ Membrane curing will not be permitted between November 1 and April 15.

- 6/ The use of water to inundate footings, foundation seals or the bottom slab of culverts is permissible when approved by the Engineer, provided the water temperature can be maintained at 7 °C (45 °F) or higher.
- 7/ Asphalt Emulsion for Waterproofing may be used in lieu of other curing methods when specified and permitted according to Article 503.18.
- 8/ On non-traffic surfaces which receive protective coat according to Article 503.19, a linseed oil emulsion curing compound may be used as a substitute for protective coat and other curing methods. The linseed emulsion curing compound will be permitted between April 16 and October 31 of the same year, provided it is applied with a mechanical sprayer according to Article 1101.09 (b), and meets the material requirements of Article 1022.07.
- 9/ Steam curing (heat and moisture) is acceptable and shall be accomplished by the method specified in Article 504.06(c)(6).
- 10/ A moist room according to AASHTO M 201 is acceptable for curing.
- 11/ If curing is required and interrupted because of form removal for cast-in-place concrete items, precast concrete products, or precast prestressed concrete products, the curing shall be resumed within two hours from the start of the form removal.
- 12/ Curing maintained only until opening strength is attained, with a maximum curing period of three days.
- 13/ The curing period shall end when the concrete has attained the mix design strength. The producer has the option to discontinue curing when the concrete has attained 80 percent of the mix design strength or after seven days. All strength test specimens shall remain with the units and shall be subjected to the same curing method and environmental condition as the units, until the time of testing.
- 14/ The producer shall determine the curing period or may elect to not cure the product. All strength test specimens shall remain with the units and shall be subjected to the same curing method and environmental condition as the units, until the time of testing.
- 15/ The producer has the option to continue curing after strand release.
- 16/ When structural steel or structural concrete is in place above slope wall, Article 1020.13(c) shall not apply. The protection method shall be according to Article 1020.13(e)(1).
- 17/ When Article 1020.13(e)(2) is used to protect the deck, the housing may enclose only the bottom and sides. The top surface shall be protected according to Article 1020.13(e)(1).
- 18/ For culverts having a waterway opening of 1 sq m (10 sq ft) or less, the culverts may be protected according to Article 1020.13(e)(3).
- 19/ The seven day protection period in the first paragraph of Article 1020.13(e)(2) shall not apply. The protection period shall end when curing is finished. For the third paragraph of Article 1020.13(e)(2), the decrease in temperature shall be according to Article 504.06(c)(6)."

Add the following to Article 1020.13(a) of the Standard Specifications:

"(5) Wetted Cotton Mat Method. After the surface of concrete has been textured or finished, it shall be covered immediately with dry cotton mats. The cotton mats shall be placed in a manner which will not mar the concrete surface. A texture resulting from the cotton mat material is acceptable. The cotton mats shall then be wetted immediately and thoroughly soaked with a gentle spray of water. For bridge decks, a foot bridge shall be used to place and wet the cotton mats.

The cotton mats shall be maintained in a wetted condition until the concrete has hardened sufficiently to place soaker hoses without marring the concrete surface.

The soaker hoses shall be placed on top of the cotton mats at a maximum 1.2 m (4 ft) spacing. The cotton mats shall be kept wet with a continuous supply of water for the remainder of the curing period. Other continuous wetting systems may be used if approved by the Engineer.

After placement of the soaker hoses, the cotton mats shall be covered with white polyethylene sheeting or burlap-polyethylene blankets.

For construction items other than bridge decks, soaker hoses or a continuous wetting system will not be required if the alternative method keeps the cotton mats wet. Periodic wetting of the cotton mats is acceptable.

For areas inaccessible to the cotton mats on bridge decks, curing shall be according to Article 1020.13(a)(3)."

Revise the first paragraph of Article 1020.13(c) of the Standard Specifications to read:

"Protection of Portland Cement Concrete, Other Than Structures, From Low Air Temperatures. When the official National Weather Service forecast for the construction area predicts a low of 0 °C (32 °F), or lower, or if the actual temperature drops to 0 °C (32 °F), or lower, concrete less than 72 hours old shall be provided at least the following protection:"

Delete Article 1020.13(d) and Articles 1020.13(d)(1),(2),(3),(4) of the Standard Specifications.

Revise the first five paragraphs of Article 1020.13(e) of the Standard Specifications to read:

"Protection of Portland Cement Concrete Structures From Low Air Temperatures. When the official National Weather Service Forecast for the construction area predicts a low below 7 °C (45 °F), or if the actual temperature drops below 7 °C (45 °F), concrete less than 72 hours old shall be provided protection. Concrete shall also be provided protection when placed during the winter period of December 1 through March 15. Concrete shall not be placed until the materials, facilities and equipment for protection are approved by the Engineer.

When directed by the Engineer, the Contractor may be required to place concrete during the winter period. If winter construction is specified, the Contractor shall proceed with the construction, including concrete, excavation, pile driving, steel erection and all appurtenant work required for the complete construction of the item, except at times when weather conditions make such operations impracticable.

Regardless of the precautions taken, the Contractor shall be responsible for protection of the concrete placed and any concrete damaged by cold temperatures shall be removed and replaced by the Contractor at his/her own expense."

Add the following at the end of the third paragraph of Article 1020.13(e)(1) of the Standard Specifications:

"The Contractor shall provide means for checking the temperature of the surface of the concrete during the protection period."

Revise the second sentence of the first paragraph of Article 1020.13(e)(2) of the Standard Specifications to read:

"The Contractor shall provide means for checking the temperature of the surface of the concrete or air temperature within the housing during the protection period."

Delete the last sentence of the first paragraph of Article 1020.13(e)(3) of the Standard Specifications.

Add the following Article to Section 1022 of the Standard Specifications:

"1022.06 Cotton Mats. Cotton mats shall consist of a cotton fill material, minimum 400 g/sq m (11.8 oz/sq yd), covered with unsized cloth or burlap, minimum 200 g/sq m (5.9 oz/sq yd), and be tufted or stitched to maintain stability.

Cotton mats shall be in a condition satisfactory to the Engineer. Any tears or holes in the mats shall be repaired.

Add the following Article to Section 1022 of the Standard Specifications:

"1022.07 Linseed Oil Emulsion Curing Compound. Linseed oil emulsion curing compound shall be composed of a blend of boiled linseed oil and high viscosity, heavy bodied linseed oil emulsified in a water solution. The curing compound shall meet the requirements of a Type I, II, or III according to Article 1022.01, except the drying time requirement will be waived. The oil phase shall be 50 ± 4 percent by volume. The oil phase shall consist of 80 percent by mass (weight) boiled linseed oil and 20 percent by mass (weight) Z-8 viscosity linseed oil. The water phase shall be 50 ± 4 percent by volume."

Revise Article 1020.14 of the Standard Specifications to read:

- "1020.14 Temperature Control for Placement. Temperature control for concrete placement shall conform to the following requirements:
 - (a) Temperature Control other than Structures. The temperature of concrete immediately before placing, shall be not less than $10\,^{\circ}\text{C}$ ($50\,^{\circ}\text{F}$) nor more than $32\,^{\circ}\text{C}$ ($90\,^{\circ}\text{F}$). Aggregates and/or water shall be heated or cooled as necessary to produce concrete within these temperature limits.

When the temperature of the plastic concrete reaches 30 °C (85 °F), an approved retarding admixture shall be used or the approved water reducing admixture in use shall have its dosage increased by 50 percent over the dosage recommended on the Department's Approved List of Concrete Admixtures for the temperature experienced. The amount of retarding admixture to be used will be determined by the Engineer. This requirement may be waived by the Engineer when fly ash compensated mixtures are used.

Plastic concrete temperatures up to 35 °C (96 °F), as placed, may be permitted provided job site conditions permit placement and finishing without excessive use of water on and/or overworking of the surface. The occurrence within 24 hours of unusual surface distress shall be cause to revert to a maximum 32 °C (90 °F) plastic concrete temperature.

Concrete shall not be placed when the air temperature is below 5 °C (40 °F) and falling or below 2 °C (35 °F), without permission of the Engineer. When placing of concrete is authorized during cold weather, the Engineer may require the water and/or the aggregates to be heated to not less than 20 °C (70 °F) nor more than 65 °C (150 °F). The aggregates may be heated by either steam or dry heat prior to being placed in the mixer. The apparatus used shall heat the mass uniformly and shall be so arranged as to preclude the possible occurrence of overheated areas which might damage the materials. No frozen aggregates shall be used in the concrete.

For pavement patching, refer to Article 442.06(e) for additional information on temperature control for placement.

(b) Temperature Control for Structures. The temperature of concrete as placed in the forms shall be not less than 10 °C (50 °F) nor more than 32 °C (90 °F). Aggregates and/or water shall be heated or cooled as necessary to produce concrete within these temperature limits. When insulated forms are used, the temperature of the concrete mixture shall not exceed 25 °C (80 °F). If the Engineer determines that heat of hydration might cause excessive temperatures in the concrete, the concrete shall be placed at a temperature between 10 °C (50 °F) and 15 °C (60 °F), per the Engineer's instructions. When concrete is placed in contact with previously placed concrete, the temperature of the concrete may be increased as required to offset anticipated heat loss.

Concrete shall not be placed when the air temperature is below 7 °C (45 °F) and falling or below 4 °C (40 °F), without permission of the Engineer. When placing of concrete is authorized during cold weather, the Engineer may require the water and/or the aggregates to be heated to not less than 20 °C (70 °F) nor more than 65 °C (150 °F). The aggregates may be heated by either steam or dry heat prior to being placed in the mixer. The apparatus used shall heat the mass uniformly and shall be so arranged as to preclude the possible occurrence of overheated areas which might damage the materials. No frozen aggregates shall be used in the concrete.

When the temperature of the plastic concrete reaches 30 °C (85 °F), an approved retarding admixture shall be used or the approved water reducing admixture in use shall have its dosage increased by 50 percent over the dosage recommended on the Department's Approved List of Concrete Admixtures for the temperature experienced. The amount of retarding admixture to be used will be determined by the Engineer. This requirement may be waived by the Engineer when fly ash compensated mixtures are used.

(c) Temperature. The concrete temperature shall be determined according to ASTM C 1064."

DISADVANTAGED BUSINESS ENTERPRISE PARTICIPATION (BDE)

Effective: September 1, 2000 Revised: June 1, 2004

<u>FEDERAL OBLIGATION</u>. The Department of Transportation, as a recipient of federal financial assistance, is required to take all necessary and reasonable steps to ensure nondiscrimination in the award and administration of contracts. Consequently, the federal regulatory provisions of 49 CFR part 26 apply to this contract concerning the utilization of disadvantaged business

enterprises. This Special Provision will also be used by the Department to satisfy the requirements of the Business Enterprise for Minorities, Females, and Persons with Disabilities Act, 30 ILCS 575. For the purposes of this Special Provision, a disadvantaged business enterprise (DBE) means a business certified by the Department in accordance with the requirements of 49 CFR part 26 and listed in the DBE Directory or most recent addendum.

<u>CONTRACTOR ASSURANCE</u>. The Contractor makes the following assurance and agrees to include the assurance in each subcontract that the Contractor signs with a subcontractor:

The contractor, subrecipient or subcontractor shall not discriminate on the basis of race, color, national origin, or sex in the performance of this contract. The contractor shall carry out applicable requirements of 49 CFR part 26 in the award and administration of federally-assisted contracts. Failure by the contractor to carry out these requirements is a material breach of this contract, which may result in the termination of this contract or such other remedy as the recipient deems appropriate.

OVERALL GOAL SET FOR THE DEPARTMENT. As a requirement of compliance with 49 CFR part 26, the Department has set an overall goal for DBE participation in its federally assisted contracts. That goal applies to all federal-aid funds the Department will expend in its federally assisted contracts for the subject reporting fiscal year. The Department is required to make a good faith effort to achieve the overall goal. The dollar amount paid to all approved DBE firms performing work called for in this contract is eligible to be credited toward fulfillment of the Department's overall goal.

CONTRACT GOAL TO BE ACHIEVED BY THE CONTRACTOR. This contract includes a specific DBE utilization goal established by the Department. The goal has been included because the Department has determined that the work of this contract has subcontracting opportunities that may be suitable for performance by DBE companies. This determination is based on an assessment of the type of work, the location of the work, and the availability of DBE companies to do a part of the work. The assessment indicates that, in the absence of unlawful discrimination, and in an arena of fair and open competition, DBE companies can be expected to perform 6.00% of the work. This percentage is set as the DBE participation goal for this contract. Consequently, in addition to the other award criteria established for this contract, the Department will award this contract to a bidder who makes a good faith effort to meet this goal of DBE participation in the performance of the work. A bidder makes a good faith effort for award consideration if either of the following is done in accordance with the procedures set forth in this Special Provision:

- (a) The bidder documents that firmly committed DBE participation has been obtained to meet the goal; or
- (b) The bidder documents that a good faith effort has been made to meet the goal, even though the effort did not succeed in obtaining enough DBE participation to meet the goal.

<u>DBE LOCATOR REFERENCES</u>. Bidders may consult the DBE Directory as a reference source for DBE companies certified by the Department. In addition, the Department maintains a letting and item specific DBE locator information system whereby DBE companies can register their interest in providing quotes on particular bid items advertised for letting. Information concerning DBE companies willing to quote work for particular contracts may be obtained by contacting the Department's Bureau of Small Business Enterprises at telephone number (217)785-4611, or by visiting the Department's web site at www.dot.state.il.us.

<u>BIDDING PROCEDURES</u>. Compliance with the bidding procedures of this Special Provision is required prior to the award of the contract and the failure of the as-read low bidder to comply will render the bid nonresponsive.

- (a) In order to assure the timely award of the contract, the as-read low bidder must submit a Disadvantaged Business Utilization Plan on Department form SBE 2026 within seven (7) working days after the date of letting. To meet the seven (7) day requirement, the bidder may send the Plan by certified mail or delivery service within the seven (7) working day period. If a question arises concerning the mailing date of a Plan, the mailing date will be established by the U.S. Postal Service postmark on the original certified mail receipt from the U.S. Postal Service or the receipt issued by a delivery service. It is the responsibility of the as-read low bidder to ensure that the postmark or receipt date is affixed within the seven (7) working days if the bidder intends to rely upon mailing or delivery to satisfy the submission day requirement. The Plan is to be submitted to the Department of Transportation, Bureau of Small Business Enterprises, Contract Compliance Section, 2300 South Dirksen Parkway, Room 319, Springfield, Illinois 62764 (Telefax: (217)785-1524). It is the responsibility of the bidder to obtain confirmation of telefax delivery. The Department will not accept a Utilization Plan if it does not meet the seven (7) day submittal requirement, and the bid will be declared nonresponsive. In the event the bid is declared nonresponsive due to a failure to submit a Plan or failure to comply with the bidding procedures set forth herein, the Department may elect to cause the forfeiture of the penal sum of the bidder's proposal quaranty, and may deny authorization to bid the project if re-advertised for bids. The Department reserves the right to invite any other bidder to submit a Utilization Plan at any time for award consideration or to extend the time for award.
- (b) The Utilization Plan shall indicate that the bidder either has obtained sufficient DBE participation commitments to meet the contract goal or has not obtained enough DBE participation commitments in spite of a good faith effort to meet the goal. The Utilization Plan shall further provide the name, telephone number and telefax number of a responsible official of the bidder designated for purposes of notification of plan approval or disapproval under the procedures of this Special Provision.
- (c) The Utilization Plan shall include a DBE Participation Commitment Statement, Department form SBE 2025, for each DBE proposed for the performance of work to achieve the contract goal. The signatures on these forms must be original signatures. All elements of information indicated on the said form shall be provided, including but not limited to the following:
 - (1) The name and address of each DBE to be used;
 - (2) A description, including pay item numbers, of the commercially useful work to be done by each DBE;
 - (3) The price to be paid to each DBE for the identified work specifically stating the quantity, unit price and total subcontract price for the work to be completed by the DBE. If partial pay items are to be performed by the DBE, indicate the portion of each item, a unit price where appropriate and the subcontract price amount;
 - (4) A commitment statement signed by the bidder and each DBE evidencing availability and intent to perform commercially useful work on the project; and

- (5) If the bidder is a joint venture comprised of DBE firms and non-DBE firms, the plan must also include a clear identification of the portion of the work to be performed by the DBE partner(s).
- (d) The contract will not be awarded until the Utilization Plan submitted by the bidder is approved. The Utilization Plan will be approved by the Department if the Plan commits sufficient commercially useful DBE work performance to meet the contract goal. The Utilization Plan will not be approved by the Department if the Plan does not commit sufficient DBE performance to meet the contract goal unless the bidder documents that it made a good faith effort to meet the goal. The good faith procedures of Section VIII of this special provision apply. If the Utilization Plan is not approved because it is deficient in a technical matter, unless waived by the Department, the bidder will be notified and will be allowed no less than a five (5) working day period in order to cure the deficiency.

<u>CALCULATING DBE PARTICIPATION</u>. The Utilization Plan values represent work anticipated to be performed and paid for upon satisfactory completion. The Department is only able to count toward the achievement of the overall goal and the contract goal the value of payments made for the work actually performed by DBE companies. In addition, a DBE must perform a commercially useful function on the contract to be counted. A commercially useful function is generally performed when the DBE is responsible for the work and is carrying out its responsibilities by actually performing, managing, and supervising the work involved. The Department and Contractor are governed by the provisions of 49 CFR part 26.55(c) on questions of commercially useful functions as it affects the work. Specific counting guidelines are provided in 49 CFR part 26.55, the provisions of which govern over the summary contained herein.

- (a) DBE as the Contractor: 100% goal credit for that portion of the work performed by the DBE's own forces, including the cost of materials and supplies. Work that a DBE subcontracts to a non-DBE firm does not count toward the DBE goals.
- (b) DBE as a joint venture Contractor: 100% goal credit for that portion of the total dollar value of the contract equal to the distinct, clearly defined portion of the work performed by the DBE's own forces.
- (c) DBE as a subcontractor: 100% goal credit for the work of the subcontract performed by the DBE's own forces, including the cost of materials and supplies, excluding the purchase of materials and supplies or the lease of equipment by the DBE subcontractor from the prime contractor or its affiliates. Work that a DBE subcontractor in turn subcontracts to a non-DBE firm does not count toward the DBE goal.
- (d) DBE as a trucker: 100% goal credit for trucking participation provided the DBE is responsible for the management and supervision of the entire trucking operation for which it is responsible. At least one truck owned, operated, licensed and insured by the DBE must be used on the contact. Credit will be given for the full value of all such DBE trucks operated using DBE employed drivers. Goal credit will be limited to the value of the reasonable fee or commission received by the DBE if trucks are leased from a non-DBE company.
- (e) DBE as a material supplier:
 - (1) 60% goal credit for the cost of the materials or supplies purchased from a DBE regular dealer.

- (2) 100% goal credit for the cost of materials or supplies obtained from a DBE manufacturer.
- (3) 100% credit for the value of reasonable fees and commissions for the procurement of materials and supplies if not a regular dealer or manufacturer.

GOOD FAITH EFFORT PROCEDURES. If the bidder cannot obtain sufficient DBE commitments to meet the contract goal, the bidder must document in the Utilization Plan the good faith efforts made in the attempt to meet the goal. This means that the bidder must show

that all necessary and reasonable steps were taken to achieve the contract goal. Necessary and reasonable steps are those which could reasonably be expected to obtain sufficient DBE participation. The Department will consider the quality, quantity and intensity of the kinds of efforts that the bidder has made. Mere *pro forma* efforts are not good faith efforts; rather, the bidder is expected to have taken those efforts that would be reasonably expected of a bidder actively and aggressively trying to obtain DBE participation sufficient to meet the contract goal.

- (a) The following is a list of types of action that the Department will consider as part of the evaluation of the bidder's good faith efforts to obtain participation. These listed factors are not intended to be a mandatory checklist and are not intended to be exhaustive. Other factors or efforts brought to the attention of the Department may be relevant in appropriate cases, and will be considered by the Department.
 - (1) Soliciting through all reasonable and available means (e.g. attendance at pre-bid meetings, advertising and/or written notices) the interest of all certified DBE companies that have the capability to perform the work of the contract. The bidder must solicit this interest within sufficient time to allow the DBE companies to respond to the solicitation. The bidder must determine with certainty if the DBE companies are interested by taking appropriate steps to follow up initial solicitations.
 - (2) Selecting portions of the work to be performed by DBE companies in order to increase the likelihood that the DBE goals will be achieved. This includes, where appropriate, breaking out contract work items into economically feasible units to facilitate DBE participation, even when the prime contractor might otherwise prefer to perform these work items with its own forces.
 - (3) Providing interested DBE companies with adequate information about the plans, specifications, and requirements of the contract in a timely manner to assist them in responding to a solicitation.
 - (4) a. Negotiating in good faith with interested DBE companies. It is the bidder's responsibility to make a portion of the work available to DBE subcontractors and suppliers and to select those portions of the work or material needs consistent with the available DBE subcontractors and suppliers, so as to facilitate DBE participation. Evidence of such negotiation includes the names, addresses, and telephone numbers of DBE companies that were considered; a description of the information provided regarding the plans and specifications for the work selected for subcontracting; and evidence as to why additional agreements could not be reached for DBE companies to perform the work.
 - b. A bidder using good business judgment would consider a number of factors in negotiating with subcontractors, including DBE subcontractors, and would take a firm's price and capabilities as well as contract goals into consideration. However, the fact that there may be some additional costs involved in finding and using DBE companies is not in itself sufficient reason for a bidder's failure to meet the contract DBE goal, as long as such costs are reasonable. Also, the ability or desire of a prime contractor to perform the work of a contract with its own organization does not relieve the bidder of the responsibility to make good faith efforts. Prime contractors are not, however, required to accept higher quotes from DBE companies if the price difference is excessive or unreasonable.

- (5) Not rejecting DBE companies as being unqualified without sound reasons based on a thorough investigation of their capabilities. The contractor's standing within its industry, membership in specific groups, organizations, or associations and political or social affiliations (for example union vs. non-union employee status) are not legitimate causes for the rejection or non-solicitation of bids in the contractor's efforts to meet the project goal.
- (6) Making efforts to assist interested DBE companies in obtaining bonding, lines of credit, or insurance as required by the recipient or contractor.
- (7) Making efforts to assist interested DBE companies in obtaining necessary equipment, supplies, materials, or related assistance or services.
- (8) Effectively using the services of available minority/women community organizations; minority/women contractors' groups; local, state, and Federal minority/women business assistance offices; and other organizations as allowed on a case-by-case basis to provide assistance in the recruitment and placement of DBE companies.
- (b) If the Department determines that the Contractor has made a good faith effort to secure the work commitment of DBE companies to meet the contract goal, the Department will award the contract provided that it is otherwise eligible for award. If the Department determines that a good faith effort has not been made, the Department will notify the bidder of that preliminary determination by contacting the responsible company official designated in the Utilization Plan. The preliminary determination shall include a statement of reasons why good faith efforts have not been found, and may include additional good faith efforts that the bidder could take. The notification will designate a five (5) working day period during which the bidder shall take additional efforts. The bidder is not limited by a statement of additional efforts, but may take other action beyond any stated additional efforts in order to obtain additional DBE commitments. The bidder shall submit an amended Utilization Plan if additional DBE commitments to meet the contract goal are secured. If additional DBE commitments sufficient to meet the contract goal are not secured, the bidder shall report the final good faith efforts made in the time allotted. All additional efforts taken by the bidder will be considered as part of the bidder's good faith efforts. If the bidder is not able to meet the goal after taking additional efforts, the Department will make a pre-final determination of the good faith efforts of the bidder and will notify the designated responsible company official of the reasons for an adverse determination.
- (c) The bidder may request administrative reconsideration of a pre-final determination adverse to the bidder within the five (5) working days after the notification date of the determination by delivering the request to the Department of Transportation, Bureau of Small Business Enterprises, Contract Compliance Section, 2300 South Dirksen Parkway, Room 319, Springfield, Illinois 62764 (Telefax: (217)785-1524). Deposit of the request in the United States mail on or before the fifth business day shall not be deemed delivery. The pre-final determination shall become final if a request is not made and delivered. A request may provide additional written documentation and/or argument concerning the issue of whether an adequate good faith effort was made to meet the contract goal. In addition, the request shall be considered a consent by the bidder to extend the time for award. The request will be forwarded to the Department's

Reconsideration Officer. The Reconsideration Officer will extend an opportunity to the bidder to meet in person in order to consider all issues of whether the bidder made a good faith effort to meet the goal. After the review by the Reconsideration Officer, the bidder will be sent a written decision within ten (10) working days after receipt of the request for reconsideration, explaining the basis for finding that the bidder did or did not meet the goal or make adequate good faith efforts to do so. A final decision by the Reconsideration Officer that a good faith effort was made shall approve the Utilization Plan submitted by the bidder and shall clear the contract for award. A final decision that a good faith effort was not made shall render the bid nonresponsive.

CONTRACT COMPLIANCE. Compliance with this Special Provision is an essential part of the contract. The Department is prohibited by federal regulations from crediting the participation of a DBE included in the Utilization Plan toward either the contract goal or the Department's overall goal until the amount to be applied toward the goals has been paid to the DBE. The following administrative procedures and remedies govern the compliance by the Contractor with the contractual obligations established by the Utilization Plan. After approval of the Plan and award of the contract, the Utilization Plan and individual DBE Participation Statements become part of the contract. If the contractor did not succeed in obtaining enough DBE participation to achieve the advertised contract goal, and the Utilization Plan was approved and contract awarded based upon a determination of good faith, the total dollar value of DBE work calculated in the approved Utilization Plan as a percentage of the awarded contract value shall become the amended contract goal.

- (a) No amendment to the Utilization Plan may be made without prior written approval from the Department's Bureau of Small Business Enterprises. All requests for amendment to the Utilization Plan shall be submitted to the Department of Transportation, Bureau of Small Business Enterprises, Contract Compliance Section, 2300 South Dirksen Parkway, Room 319, Springfield, Illinois 62764. Telephone number (217) 785-4611. Telefax number (217) 785-1524.
- (b) All work indicated for performance by an approved DBE shall be performed, managed and supervised by the DBE executing the Participation Statement. The Contractor shall not terminate for convenience a DBE listed in the Utilization Plan and then perform the work of the terminated DBE with its own forces, those of an affiliate or those of another subcontractor, whether DBE or not, without first obtaining the written consent of the Bureau of Small Business Enterprises to amend the Utilization Plan. If a DBE listed in the Utilization Plan is terminated for reasons other than convenience, or fails to complete its work on the contract for any reason, the Contractor shall make good faith efforts to find another DBE to substitute for the terminated DBE. The good faith efforts shall be directed at finding another DBE to perform at least the same amount of work under the contract as the DBE that was terminated, but only to the extent needed to meet the contract goal or the amended contract goal. The Contractor shall notify the Bureau of Small Business Enterprises of any termination for reasons other than convenience, and shall obtain approval for inclusion of the substitute DBE in the Utilization Plan. If good faith efforts following a termination of a DBE for cause are not successful, the Contractor shall contact the Bureau and provide a full accounting of the efforts undertaken to obtain substitute DBE participation. The Bureau will evaluate the good faith efforts in light of all circumstances surrounding the performance status of the contract, and determine whether the contract goal should be amended.

- (c) The Contractor shall maintain a record of payments for work performed to the DBE participants. The records shall be made available to the Department for inspection upon request. After the performance of the final item of work or delivery of material by a DBE and final payment therefor to the DBE by the Contractor, but not later than thirty (30) calendar days after payment has been made by the Department to the Contractor for such work or material, the Contractor shall submit a DBE Payment Report on Department form SBE 2115 to the District Engineer. If full and final payment has not been made to the DBE, the Report shall indicate whether a disagreement as to the payment required exists between the Contractor and the DBE or if the Contractor believes that the work has not been satisfactorily completed. If the Contractor does not have the full amount of work indicated in the Utilization Plan performed by the DBE companies indicated in the Plan, the Department will deduct from contract payments to the Contractor the amount of the goal not achieved as liquidated and ascertained damages.
- (d) The Department reserves the right to withhold payment to the Contractor to enforce the provisions of this Special Provision. Final payment shall not be made on the contract until such time as the Contractor submits sufficient documentation demonstrating achievement of the goal in accordance with this Special Provision or after liquidated damages have been determined and collected.

EPOXY COATING ON REINFORCEMENT (BDE)

Effective: April 1, 1997 Revised: January 1, 2003

For work outside the limits of bridge approach pavement, all references to epoxy coating in the Highway Standards and Standard Specifications for reinforcement, tie bars and chair supports will not apply for pavement, shoulders, curb, gutter, combination curb and gutter and median.

EROSION AND SEDIMENT CONTROL DEFICIENCY DEDUCTION (BDE)

Effective: August 1, 2001 Revised: November 1, 2001

When the Engineer is notified or determines an erosion and/or sediment control deficiency(s) exists, he/she will direct the Contractor in writing to correct the deficiency. The Contractor shall then correct the deficiency within 24 hours. The deficiency may be any lack of repair, maintenance, or implementation of erosion and/or sediment control devices included in the contract, or any failure to comply with the conditions of the National Pollutant Discharge Elimination System (NPDES) Storm Water Permit for Construction Site Activities.

If the Contractor fails to correct the deficiency(s) within 24 hours, a daily monetary deduction will be imposed for each calendar day or fraction thereof the deficiency exists. The time period will begin with the initial written notification to the Contractor and end with the Engineer's acceptance of the corrected work. The per calendar day deduction will be either \$1000.00 or 0.05 percent of the awarded contract value, whichever is greater.

If the Contractor fails to respond, the Engineer may correct the deficiencies and deduct the cost from monies due or which may become due the Contractor. This corrective action shall in no way relieve the Contractor of his/her contractual requirements or responsibilities.

FLAGGER VESTS (BDE)

Effective: April 1, 2003

Revise the first sentence of Article 701.04(c)(1) of the Standard Specifications to read:

"The flagger shall be stationed to the satisfaction of the Engineer and be equipped with a fluorescent orange, fluorescent yellow/green or a combination of fluorescent orange and fluorescent yellow/green vest meeting the requirements of the American National Standards Institute specification ANSI/ISEA 107-1999 for Conspicuity Class 2 garments and approved flagger traffic control signs conforming to Standard 702001 and Article 702.05(e)."

Revise Article 701.04(c)(6) of the Standard Specifications to read:

"(6) Nighttime Flagging. The flagger station shall be lit by additional overhead lighting other than streetlights. The flagger shall be equipped with a fluorescent orange or fluorescent orange and fluorescent yellow/green garment meeting the requirements of the American National Standards Institute specification ANSI/ISEA 107-1999 for Conspicuity Class 2 garments."

FREEZE-THAW RATING (BDE)

Effective: November 1, 2002

Revise the first sentence of Article 1004.02(f) of the Standard Specifications to read:

"When coarse aggregate is used to produce portland cement concrete for base course, base course widening, pavement, driveway pavement, sidewalk, shoulders, curb, gutter, combination curb and gutter, median, paved ditch or their repair using concrete, the gradation permitted will be determined from the results of the Department's Freeze-Thaw Test."

HAND VIBRATOR (BDE)

Effective: November 1, 2003

Add the following paragraph to Article 1103.17(a) of the Standard Specifications:

"The vibrator shall have a non-metallic head for areas containing epoxy coated reinforcement. The head shall be coated by the manufacturer. The hardness of the non-metallic head shall be less than the epoxy coated reinforcement, resulting in no damage to the epoxy coating. Slip-on covers will not be allowed."

MULCHING SEEDED AREAS (BDE)

Effective: January 1, 2005

Delete Article 251.02(a) of the Standard Specifications.

Add the following to Article 251.02 of the Standard Specifications:

Delete Article 251.03(b)(1) of the Standard Specifications.

Add the following to Article 251.03 of the Standard Specifications:

"(d) Method 4. This method shall consist of applying compost combined with a performance additive designed to bind/stabilize the compost. The compost/performance additive mixture shall be applied to the surface of the slope using a pneumatic blower at a depth of 50 mm (2 in.)."

Revise the first sentence of the first paragraph of Article 251.06(b) of the Standard Specifications to read:

"Mulch Methods 1, 2, 3, and 4 will be measured for payment in hectares (acres) of surface area mulched."

Revise Article 251.07 of the Standard Specifications to read:

"251.07 Basis of Payment. This work will be paid for at the contract unit price per hectare (acre) for MULCH, METHOD 1; MULCH, METHOD 2; MULCH, METHOD 3; or MULCH, METHOD 4; and at the contract unit price per square meter (square yard) for EROSION CONTROL BLANKET or HEAVY DUTY EROSION CONTROL BLANKET."

Add the following after the second paragraph of Article 1081.05(b) of the Standard Specifications:

"Chemical Compost Binder. Chemical compost binder shall be a commercially available product specifically recommended by the manufacturer for use as a compost stabilizer.

The compost binder shall be nonstaining and nontoxic to vegetation and the environment. It shall disperse evenly and rapidly and remain in suspension when agitated in water.

Prior to use of the compost binder, the Contractor shall submit a notarized certification by the manufacturer stating that it meets these requirements. Chemical compost binder shall be packaged, stored, and shipped according to the manufacturer's recommendations with the net quantity plainly shown on each package or container."

PARTIAL PAYMENTS (BDE)

Effective: September 1, 2003

Revise Article 109.07 of the Standard Specifications to read:

"109.07 Partial Payments. Partial payments will be made as follows:

(a) Progress Payments. At least once each month, the Engineer will make a written estimate of the amount of work performed in accordance with the contract, and the value thereof at the contract unit prices. The amount of the estimate approved as due for payment will be vouchered by the Department and presented to the State Comptroller for payment. No amount less than \$1000.00 will be approved for payment other than the final payment.

The failure to perform any requirement, obligation, or term of the contract by the Contractor shall be reason for withholding any progress payments until the Department determines that compliance has been achieved. Furthermore, progress payments may be reduced by liens filed pursuant to Section 23(c) of the Mechanics Lien Act, 770 ILCS 60/23(c).

(b) Material Allowances. At the discretion of the Department, payment may be made for materials, prior to their use in the work, when satisfactory evidence is presented by the Contractor. Satisfactory evidence includes justification for the allowance (to expedite the work, meet project schedules, regional or national material shortages, etc.), documentation of material and transportation costs, and evidence that such material is properly stored on the project or at a secure location acceptable and accessible to the Department.

Material allowances will be considered only for nonperishable materials when the cost, including transportation, exceeds \$10,000 and such materials are not expected to be utilized within 60 days of the request for the allowance. For contracts valued under \$500,000, the minimum \$10,000 requirement may be met by combining the principal (material) product of no more than two contract items. An exception to this two item limitation may be considered for any contract regardless of value for items in which material (products) are similar except for type and/or size.

Material allowances shall not exceed the value of the contract items in which used and shall not include the cost of installation or related markups. Amounts paid by the Department for material allowances will be deducted from estimates due the Contractor as the material is used. Two-sided copies of the Contractor's cancelled checks for materials and transportation must be furnished to the Department within 60 days of payment of the allowances or the amounts will be reclaimed by the Department."

PAYMENTS TO SUBCONTRACTORS (BDE)

Effective: June 1, 2000 Revised: September 1, 2003

Federal regulations found at 49 CFR §26.29 mandate the Department to establish a contract clause to require Contractors to pay subcontractors for satisfactory performance of their subcontracts no later than 30 days from the receipt of each payment made to the Contractor.

State law addresses the timing of payments to be made to subcontractors. Section 7 of the Prompt Payment Act, 30 ILCS 540/7, generally requires that when a Contractor receives any payment from the Department, the Contractor is required to make corresponding, proportional payments to each subcontractor performing work within 15 calendar days after receipt of the state payment. Section 7 of the State Prompt Payment Act further provides that interest in the amount of 2% per month, in addition to the payment due, shall be paid to any subcontractor by the Contractor if the payment required by the Act is withheld or delayed without reasonable cause. The Act also provides that the time for payment required and the calculation of any interest due applies to transactions between subcontractors and lower-tier subcontractors throughout the contracting chain.

This Special Provision establishes the required federal contract clause, and adopts the 15 calendar day requirement of the Act for purposes of compliance with the federal regulation regarding payments to subcontractors. This contract is subject to the following payment obligations.

As progress payments are made to the Contractor in accordance with Article 109.07 of the Standard Specifications for Road and Bridge Construction, the Contractor shall make a corresponding partial payment within 15 calendar days to each subcontractor in proportion to the work satisfactorily completed by each subcontractor. The proportionate amount of partial payment due to each subcontractor shall be determined by the quantities measured or otherwise determined as eligible for payment by the Department and included in the progress payment to the Contractor. Subcontractors shall be paid in full within 15 calendar days after the subcontractor's work has been satisfactorily completed. The Contractor shall hold no retainage from the subcontractors.

This Special Provision does not create any rights in favor of any subcontractor against the State of Illinois or authorize any cause of action against the State of Illinois on account of any payment, nonpayment, delayed payment or interest claimed by application of the State Prompt Payment Act. The Department will neither determine the reasonableness of any cause for delay of payment nor enforce any claim to payment, including interest. Moreover, the Department will not approve any delay or postponement of the 15 day requirement. State law creates remedies available to any subcontractor or material supplier, regardless of tier, who has not been paid for work properly performed or material furnished. These remedies are a lien against public funds set forth in Section 23(c) of the Mechanics Lien Act, 770 ILCS 60/23(c), and a recovery on the Contractor's payment bond in accordance with the Public Construction Bond Act, 30 ILCS 550.

PERSONAL PROTECTIVE EQUIPMENT (BDE)

Effective: July 1, 2004

All personnel, excluding flaggers, working outside of a vehicle (car or truck) within 7.6 m (25 ft) of pavement open to traffic shall wear a fluorescent orange, fluorescent yellow/green or a combination of fluorescent orange and fluorescent yellow/.green vest meeting the requirements of the American National Standards Institute specification ANSI/ISEA 107-1999 for Conspicuity Class 2 garments. Other types of garments may be substituted for the vest as long as the garments have manufacturers tags identifying them as meeting the ANSI Class 2 requirement.

PLASTIC BLOCKOUTS FOR GUARDRAIL (BDE)

Effective: November 1, 2004

Add the following to Article 630.02 of the Standard Specifications:

"(h) Plastic Blockouts (Note 1.)

Note 1. Plastic blockouts, 150 mm (6 in.) deep, may be used in lieu of 150 mm (6 in.) deep wood block-outs for steel plate beam guardrail. The plastic blockouts shall be on the Department's approved list."

PORTLAND CEMENT (BDE)

Effective: January 1, 2005

Replace the first sentence of the second paragraph of Article 1001.01 of the Standard Specifications with the following:

"For portland cement according to ASTM C 150, the addition of up to 5.0 percent limestone by mass (weight) to the cement will not be permitted. Also, the total of all organic processing additions shall not exceed 1.0 percent by mass (weight) of the cement and the total of all inorganic processing additions shall not exceed 4.0 percent by mass (weight) of the cement."

PORTLAND CEMENT CONCRETE (BDE)

Effective: November 1, 2002

Add the following paragraph after the fourth paragraph of Article 1103.01(b) of the Standard Specifications:

"The truck mixer shall be approved before use according to the Bureau of Materials and Physical Research's Policy Memorandum, "Approval of Concrete Plants and Delivery Trucks"."

Add the following paragraph after the first paragraph of Article 1103.01(c) of the Standard Specifications:

"The truck agitator shall be approved before use according to the Bureau of Materials and Physical Research's Policy Memorandum, "Approval of Concrete Plants and Delivery Trucks"."

Add the following paragraph after the first paragraph of Article 1103.01(d) of the Standard Specifications:

"The nonagitator truck shall be approved before use according to the Bureau of Materials and Physical Research's Policy Memorandum, "Approval of Concrete Plants and Delivery Trucks"."

Revise the first sentence of the first paragraph of Article 1103.02 of the Standard Specifications to read:

"The plant shall be approved before production begins according to the Bureau of Materials and Physical Research's Policy Memorandum, "Approval of Concrete Plants and Delivery Trucks"."

PORTLAND CEMENT CONCRETE PATCHING (BDE)

Effective: January 1, 2001 Revised: January 1, 2004

Revise Note 1 of Article 442.02 of the Standard Specifications, to read:

"Note 1. When patching ramp pavements and two lane pavements with two way traffic, Class PP-2, PP-3, or PP-4 concrete shall be used for Class A, Class B and Class C patching. For all other pavements, Class PP-1, PP-2, PP-3, or PP-4 concrete shall be used, at the Contractor's option, for Class A, Class B and Class C patching."

Delete Note 2 of Article 442.02 of the Standard Specifications.

Add the following to Article 442.02 of the Standard Specifications:

Note 5. The calcium chloride accelerator, when permitted by the Department, shall be Type L (Liquid) with a minimum of 32.0 percent by mass (weight) of calcium chloride."

Revise the first paragraph of Article 442.06(e) of the Standard Specifications to read:

"(e) Concrete Placement. For Class A, Class B and Class C Patches, concrete shall be placed according to Article 420.07 and governed by the limitations set forth in Article 1020.14, except that the maximum temperature of the mixed concrete immediately before placing shall be 35 °C (96 °F), the required use of an approved retarding admixture when the plastic concrete reaches 30 °C (85 °F) shall not apply."

Revise the first paragraph of Article 442.06(h) of the Standard Specifications to read:

"(h) Curing and Protection. In addition to Article 1020.13, when the air temperature is less than 13 °C (55 °F), the Contractor shall cover the patch with minimum R12 insulation until opening strength is reached. Insulation is optional when the air temperature is 13 °C - 35 °C (55 °F - 96 °F). Insulation shall not be placed when the air temperature is greater than 35 °C (96 °F)."

Revise the second paragraph of Article 701.05(e)(1)d.1. of the Standard Specifications to read:

"No open holes, broken pavement, or partially filled holes shall remain overnight for bituminous patching or when the Department specifies only Class PP-2, PP-3, or PP-4 concrete be used. The only exception is conditions beyond the control of the Contractor."

Revise Article 701.05(e)(2)b. of the Standard Specifications to read:

"b. Strength Tests. For patches constructed with Class PP-1, PP-2, PP-3, or PP-4 concrete, the pavement may be opened to traffic when test specimens cured with the patches have obtained a minimum flexural strength of 4150 kPa (600 psi) or a minimum compressive strength of 22,100 kPa (3200 psi) according to Article 1020.09.

For patches constructed with Class PP-2, PP-3, or PP-4 concrete which can obtain a minimum flexural strength of 4150 kPa (600 psi) or a minimum of compressive strength of 22,100 kPa (3200 psi) in 16 hours, the pavement may be opened to traffic at a lower opening strength. The specimens cured with the patches shall have obtained a minimum flexural strength of 2050 kPa (300 psi) or a minimum compressive strength of 11,000 kPa (1600 psi) according to Article 1020.09, to permit opening pavement to traffic.

With the approval of the Engineer, concrete strength may be determined according to AASHTO T 276. The strength-maturity relationship shall be developed from concrete which has an air content near the upper specification limit. The strength-maturity relationship shall be re-established if the mix design or materials are changed."

Revise Article 701.05(e)(2)c. of the Standard Specifications to read:

"c. Construction Operations. For Class PP-2, PP-3, or PP-4 concrete used on ramp pavements and two lane pavements with two way traffic, or when the Department specifies only Class PP-2, PP-3, or PP-4 concrete be used for other pavements, Contractor construction operations shall be performed in a manner which allows the patches to be opened the same day and before nightfall. If patches are not opened before nightfall, the additional traffic control shall be at the Contractor's expense. Any time patches cannot be opened before nightfall, the Contractor shall change subsequent construction operations or the mix design. The changes shall be at no additional cost to the Department."

Revise Table 1 of Article 1020.04 of the Standard Specifications by replacing Class PP concrete with the following:

"TABLE 1. CLASSES OF PORTLAND CEMENT CONCRETE AND MIX DESIGN CRITERIA				
Class of Concrete	Use	Specification Section Reference	Cement Factor kg/cu m (cwt/cu yd)	Max. Water/Cement Ratio kg/kg (lb/lb)
PP-1	PCC Pavement Patching Bridge Deck Patching	442	Type I Cement 385 to 445 (6.50 to 7.50) Type III Cement 365 to 425 (6.20 to 7.20)	0.44
PP-2	PCC Pavement Patching Bridge Deck Patching	442	Type I Cement 435 (7.35)	0.38
PP-3	PCC Pavement Patching Bridge Deck Patching	442	Type III Cement 435 (7.35)	0.35
PP-4	PCC Pavement Patching Bridge Deck Patching	442	Rapid Hardening Cement 355 to 370 (6.00 to 6.25)	0.50

For PP-1, the Contractor has the option to replace the Type I Cement with Class C fly ash or ground granulated blast-furnace slag. The amount of cement replaced shall not exceed 15 percent by mass (weight), at a minimum replacement ratio of 1.5:1.

For PP-2, the Contractor has the option to replace the Type I cement with ground granulated blast-furnace slag. The amount of cement replaced shall not exceed 30 percent by mass (weight), at a minimum replacement ratio of 1:1.

For PP-3, in addition to the cement, 60 kg/cu m (100 lb/cu yd) of ground granulated blast-furnace slag and 30 kg/cu m (50 lb/cu yd) of microsilica are required. For an air temperature greater than 30 °C (85 °F), the Contractor has the option to replace the Type III cement with Type I cement.

For PP-4, the cement shall be from the Department's "Approved List of Packaged, Dry, Rapid Hardening Cementitious Materials for Concrete Repairs".

TABLE 1.	TABLE 1. (CONT'D) CLASSES OF PORTLAND CEMENT CONCRETE AND MIX DESIGN CRITERIA				
Class of Concrete	Slump, mm (in.)	Mix Design Compressive Strength, kPa (psi) Hours 48	Mix Design Flexural Strength, kPa (psi) Hours 48	Air Content, %	Coarse Aggregate Gradations Permitted
PP – 1	100 (4) Max	22,100 (3200)	4150 (600)	4.0 – 7.0	CA-7, CA-11, CA-13, CA14, or CA-16
PP – 2	150 (6) Max	22,100 (3200)	4150 (600)	4.0 – 6.0	CA-7, CA-11, CA-13, CA14, or CA-16
PP – 3	100 (4) Max	22,100 (3200)	4150 (600)	4.0 – 6.0	CA-7, CA-11, CA-13, CA14, or CA-16
PP – 4	150 (6) Max	22,100 (3200)	4150 (600)	4.0 – 6.0	CA-7, CA-11, CA-13, CA14, or CA-16

For PP-1, PP-2, PP-3 or PP-4; only CA-13, CA-14, or CA-16 may be used for bridge deck patching. In addition, the mix design strength at 48 hours shall be increased to 27,500 kPa (4,000 psi) compressive or 4,650 kPa (675 psi) flexural for bridge deck patching.

For PP-1, the slump may be increased to 150 mm (6 in.) Max if a high range water-reducing admixture is used."

Delete Article 1020.05(g) of the Standard Specifications.

PRECAST CONCRETE PRODUCTS (BDE)

Effective: July 1, 1999 Revised: November 1, 2004

<u>Product Approval.</u> Precast concrete products shall be produced according to the Department's current Policy Memorandum, "Quality Control/Quality Assurance Program for Precast Concrete Products". The Policy Memorandum applies to precast concrete products listed under the Products Key of the "Approved List of Certified Precast Concrete Producers".

<u>Precast Concrete Box Culverts</u>. Add the following sentence to the end of the fourth paragraph of Article 540.06:

"After installation, the interior and exterior joint gap between precast concrete box culvert sections shall not exceed 38 mm (1 1/2 in.)."

<u>Portland Cement Replacement</u>. For precast concrete products using Class PC concrete or other mixtures, portland cement replacement with fly ash or ground granulated blast-furnace (GGBF) slag shall be governed by the AASHTO or ASTM standard specification referenced in the Standard Specifications.

For all other precast concrete products using Class PC concrete or other mixtures, portland cement replacement with fly ash or GGBF slag shall be approved by the Engineer. Class F fly ash shall not exceed 15 percent by mass (weight) of the total portland cement and Class F fly ash. Class C fly ash shall not exceed 20 percent by mass (weight) of the total portland cement and Class C fly ash. GGBF slag shall not exceed 25 percent by mass (weight) of the total portland cement and GGBF slag.

Concrete mix designs, for precast concrete products, shall not consist of portland cement, fly ash and GGBF slag.

<u>Ready-Mixed Concrete</u>. Delete the last paragraph of Article 1020.11(a) of the Standard Specifications.

<u>Shipping</u>. When a precast concrete product has attained the specified strength, the earliest the product may be loaded, shipped, and used is on the fifth calendar day. The first calendar day shall be the date casting was completed.

<u>Acceptance</u>. Products which have been lot or piece inspected and approved by the Department prior to July 1, 1999, will be accepted for use on this contract.

RAILROAD PROTECTIVE LIABILITY INSURANCE (BDE)

The contractor will be required to carry Railroad Protective Liability and Property Damage Liability Insurance in accordance with Article 107.11 of the Standard Specifications. The limits of liability shall be in accordance with Article 107.11 of the Standard Specifications unless otherwise noted. A separate policy is required for each railroad indicated below unless otherwise noted.

NAME, ADDRESS PHONE OF RAILROAD

Burlington Northern & 4515 Kansas Avenue Kansas City, Kansas 66106

Cheryl Townlian 1-417-829-4954

DOT/AAR CROSSING NUMBER AND LOCATION

This project includes patching and resurfacing US 34 from IL 78 (Main Street) in Kewanee to US 6 in Sheffield, approximately 13.1 miles. There are several areas where US 34 parallels these BNSF Railroad double mainline tracks and there is a common ditch between them.

NUMBER & SPEED OF PASSENGER TRAINS 6 per day at 79 MPH NUMBER & SPEED OF FREIGHT TRAINS
26 per day at 60 MPH

FOR FREIGHT/PASSENGER INFORMATION CONTACT: <u>Duane Schoonover</u> PHONE: <u>1-309-345-6445</u>

FOR INSURANCE INFORMATION CONTACT: Jamie Johnson PHONE: 1-817-352-3485

<u>Basis of Payment</u>: The costs for providing insurance, as noted above, will be paid for at the contract unit price per Lump Sum for RAILROAD PROTECTIVE LIABILITY INSURANCE.

<u>APPROVAL OF INSURANCE</u>: The ORIGINAL and one CERTIFIED copy of each required policy shall be submitted to ENGINEER OF DESIGN, ILLINOIS DEPARTMENT OF TRANSPORTATION, 2300 SOUTH DIRKSEN PARKWAY, SPRINGFIELD, ILLINOIS 62764 for approval. The contractor will be advised when the Department has received approval of the insurance from the railroad(s). Before any work begins on railroad right-of-way, the Contractor shall submit to the Resident Engineer evidence that the required railroad protective liability insurance has been approved by the railroad(s). The Contractor shall also provide the Resident Engineer with expiration date of each required policy.

RAP FOR USE IN BITUMINOUS CONCRETE MIXTURES (BDE)

Effective: January 1, 2000 Revised: April 1, 2002

Revise Article 1004.07 to read:

"1004.07 RAP Materials. RAP is reclaimed asphalt pavement resulting from cold milling or crushing of an existing dense graded hot-mix asphalt pavement. RAP must originate from routes or airfields under federal, state or local agency jurisdiction. The Contractor shall supply documentation that the RAP meets these requirements.

- (a) Stockpiles. The Contractor shall construct individual, sealed RAP stockpiles meeting one of the following definitions. No additional RAP will be allowed on top of the pile after the pile has been sealed.
 - (1) Homogeneous. Homogeneous RAP stockpiles shall consist of RAP from Class I/ Superpave, or equivalent mixtures only and represent the same aggregate quality, but shall be at least C quality or better, the same type of crushed aggregate (either crushed natural aggregate, ACBF slag, or steel slag), similar gradation and similar AC content. If approved by the Engineer, combined single pass surface/binder millings may be considered "homogenous", with a quality rating dictated by the lowest coarse aggregate quality present in the mixture. Homogenous stockpiles shall meet the requirements of Article 1004.07(d). Homogeneous RAP stockpiles not meeting these requirements may be processed (crushing and screening) and retested.
 - (2) Conglomerate. Conglomerate RAP stockpiles shall consist of RAP from Class I/ Superpave, or equivalent mixtures only. The coarse aggregate in this RAP shall be crushed aggregate only and may represent more than one aggregate type and/or quality but shall be at least C quality or better. This RAP may have an inconsistent gradation and/or asphalt cement content prior to processing. All conglomerate RAP shall be processed prior to testing by crushing to where all RAP shall pass the 16 mm (5/8 in.) or smaller screen. Conglomerate RAP stockpiles shall not contain steel slag or other expansive material as determined by the Department. Conglomerate RAP stockpiles shall meet the requirements of Article 1004.07(d).
 - (3) Conglomerate "D" Quality (DQ). Conglomerate DQ RAP stockpiles shall consist of RAP containing coarse aggregate (crushed or round) that is at least D quality or better. This RAP may have an inconsistent gradation and/or asphalt content.

Conglomerate DQ RAP stockpiles shall not contain steel slag or other expansive material as determined by the Department. Conglomerate DQ RAP shall meet the requirements of Article 1004.07(d).

Reclaimed Superpave Low ESAL IL-9.5L surface mixtures shall only be placed in conglomerate DQ RAP stockpiles due to the potential for rounded aggregate.

- (4) Other. RAP stockpiles that do not meet the requirements of the stockpile categories listed above shall be classified as "Other". "Other" RAP stockpiles shall not be used in any of the Department's bituminous mixtures.
- (b) Use. The allowable use of a RAP stockpile shall be set by the lowest quality of coarse aggregate in the RAP stockpile. Class I/Superpave surface mixtures are designated as containing Class B quality coarse aggregate only. Superpave Low ESAL IL-19.0L binder and IL-9.5L surface mixtures are designated as Class C quality coarse aggregate only. Class I/Superpave binder mixtures, bituminous base course mixtures, and bituminous base course widening mixtures are designated as containing Class C quality coarse aggregate only. Bituminous stabilized subbase and BAM shoulders are designated as containing Class D quality coarse aggregate only. Any mixture not listed above shall have the designated quality determined by the Department.

RAP containing steel slag or other expansive material, as determined by the Department, shall be homogeneous and will be approved for use in Class I/Superpave (including Low ESAL) surface mixtures only. RAP stockpiles for use in Class I/Superpave mixtures (including Low ESAL), base course, base course widening and Class B mixtures shall be either homogeneous or conglomerate RAP stockpiles except conglomerate RAP stockpiles shall not be used in Superpave surface mixture Ndesign 50 or greater. RAP for use in bituminous aggregate mixtures (BAM) shoulders and BAM stabilized subbase shall be from homogeneous, conglomerate, or conglomerate DQ stockpiles.

Additionally, RAP used in Class I/Superpave surface mixtures shall originate from milled or crushed mixtures only, in which the coarse aggregate is of Class B quality or better. RAP stockpiles for use in Class I/Superpave (including Low ESAL) binder mixes as well as base course, base course widening and Class B mixtures shall originate from milled or processed surface mixture, binder mixture, or a combination of both mixtures uniformly blended to the satisfaction of the Engineer, in which the coarse aggregate is of Class C quality or better.

- (c) Contaminants. RAP containing contaminants, such as earth, brick, sand, concrete, sheet asphalt, bituminous surface treatment (i.e. chip seal), pavement fabric, etc., will be unacceptable unless the contaminants are removed to the satisfaction of the Engineer. Sheet asphalt shall be stockpiled separately.
- (d) Testing. All RAP shall be sampled and tested either during or after stockpiling.

For testing during stockpiling, washed extraction samples shall be run at the minimum frequency of one sample per 450 metric tons (500 tons) for the first 1800 metric tons (2,000 tons) and one sample per 1800 metric tons (2,000 tons) thereafter. A minimum of five tests shall be required for stockpiles less than 3600 metric tons (4,000 tons).

For testing existing stockpiles, the Contractor shall submit a plan for approval to the District proposing a satisfactory method of sampling and testing the RAP pile either insitu or by restockpiling. The sampling plan shall meet the minimum frequency required above and detail the procedure used to extract representative samples throughout the pile for testing.

Before extraction, each field sample shall be split to test sample size. One of the two test samples from the final split shall be labeled and stored for Department use. The Contractor shall extract the other test sample according to Department procedure. The Engineer reserves the right to test any sample (split or Department-taken) to verify Contractor test results.

All of the extraction results shall be compiled and averaged for asphalt content and gradation. Individual extraction test results, when compared to the averages, will be accepted if within the tolerances listed below.

Parameter	Homogeneous / Conglomerate	Conglomerate "D" Quality
25 mm (1 in.)		± 5%
12.5 mm (1/2 in.)	± 8%	± 15%
4.75 mm (No. 4)	± 6%	± 13%
2.36 mm (No. 8)	± 5%	
1.18 mm (No. 16)		± 15%
600 μm (No. 30)	± 5%	
75 μm (No. 200)	± 2.0%	± 4.0%
AC	± 0.4%	± 0.5%

If more than 20 percent of the individual sieves are out of the gradation tolerances, or if more than 20 percent of the asphalt content test results fall outside the appropriate tolerances, the RAP will not be allowed to be used in the Department's bituminous concrete mixtures unless the RAP representing the failing tests is removed from the stockpile to the satisfaction of the Engineer. All test data and acceptance ranges shall be sent to the District for evaluation.

With the approval of the Engineer, the ignition oven may be substituted for extractions according to the Illinois Test Procedure, "Calibration of the Ignition Oven for the Purpose of Characterizing Reclaimed Asphalt Pavement (RAP)".

(e) Designs. At the Contractor's option, bituminous concrete mixtures may be constructed utilizing RAP material meeting the above detailed requirements. The amount of RAP included in the mixture shall not exceed the percentages specified in the plans.

RAP designs shall be submitted for volumetric verification. If additional RAP stockpiles are tested and found that no more than 20 percent of the results, as defined under "Testing" herein, are outside of the control tolerances set for the original RAP stockpile and design, and meets all of the requirements herein, the additional RAP stockpiles may be used in the original mix design at the percent previously verified.

(f) Production. The coarse aggregate in all RAP used shall be equal to or less than the nominal maximum size requirement for the bituminous mixture being produced.

To remove or reduce agglomerated material, a scalping screen, crushing unit or comparable sizing device approved by the Engineer shall be used in the RAP feed system to remove or reduce oversized material. If material passing the sizing device adversely affects the mix production or quality of the mix, the sizing device shall be set at a size specified by the Engineer.

If the RAP control tolerances or QC/QA test results require corrective action, the Contractor shall cease production of the mixture containing RAP and either switch to the virgin aggregate design or submit a new RAP design.

SEEDING AND SODDING (BDE)

Effective: July 1, 2004 Revised: November 1, 2004

Revise Class 1A and 2A seeding mixtures shown in Table 1 of Article 250.07 of the Standard Specifications to read:

"Table 1 - SEEDING MIXTURES			
Class – Type Seeds		kg/hectare (lb/acre)	
1A	Salt Tolerant	Bluegrass	70 (60)
	Lawn Mixture 7/	Perennial Ryegrass	20 (20)
		Audubon Red Fescue	20 (20)
		Rescue 911 Hard Fescue	20 (20)
		Fults Salt Grass*	70 (60)
2A	Salt Tolerant	Alta Fescue or Ky 31	70 (60)
	Roadside Mixture 7/	Perennial Ryegrass	20 (20)
		Audubon Red Fescue	20 (30)
		Rescue 911 Hard Fescue	20 (30)
		Fults Salt Grass 1/	70 (60)"

Revise Note 7 of Article 250.07 of the Standard Specifications to read:

"Note 7. In Districts 1 through 6, the planting times shall be April 1 to June 15 and August 1 to November 1. In Districts 7 through 9, the planting times shall be March 1 to June 1 and August 1 to November 15. Seeding may be performed outside these dates provided the Contractor guarantees a minimum of 75 percent coverage over the entire seeded area(s) after one growing season. The guarantee shall be submitted to the Engineer in writing prior to performing the work. After one growing season, areas not sustaining 75 percent growth shall be interseeded or reseeded, as determined by the Engineer, at the Contractor's expense."

Add the following sentence to Article 252.04 of the Standard Specifications:

"Sod shall not be placed during the months of July and August."

Revise the first paragraph of Article 252.08 of the Standard Specifications to read:

"252.08 Sod Watering. Within two hours after the sod has been placed, water shall be applied at a rate of 25 L/sq m (5 gal/sq yd). Additional water shall be applied every other day at a rate of 15 L/sq m (3 gal/sq yd) for a total of 15 additional waterings. During periods exceeding 26 °C (80 °F) or subnormal rainfall, the schedule of additional waterings may be altered with the approval of the Engineer."

Revise Article 252.09 of the Standard Specifications to read:

"252.09 Supplemental Watering. During periods exceeding 26 °C (80 °F) or subnormal rainfall, supplemental watering may be required after the initial and additional waterings. Supplemental watering shall be performed when directed by the Engineer. Water shall be applied at the rate specified by the Engineer within 24 hours of notice."

Revise the first and third paragraphs of Article 252.12 of the Standard Specifications to read:

"252.12 Method of Measurement. Sodding will be measured for payment in place and the area computed in square meters (square yards). To be acceptable for final payment, the sod shall be growing in place for a minimum of 30 days in a live, healthy condition. When directed by the Engineer, any defective or unacceptable sod shall be removed, replaced and watered by the Contractor at his/her own expense."

"Supplemental watering will be measured for payment in units of 1000 L (1000 gal) of water applied on the sodded areas. Waterings performed in addition to those required by Article 252.08 or after the 30 day establishment period will be considered as supplemental watering."

Replace the first paragraph of Article 252.13 of the Standard Specifications with the following:

- "252.13 Basis of Payment. Sodding will be paid for at the contract unit price per square meter (square yard) for SODDING or SODDING, SALT TOLERANT according to the following schedule.
 - (a) Initial Payment. Upon placement of sod, 25 percent of the pay item will be paid.
 - (b) Final Payment. Upon acceptance of sod, the remaining 75 percent of the pay item will be paid."

Revise Article 1081.03(b) of the Standard Specifications to read:

"(b) Salt Tolerant Sod.

Variety	Percent by Weight
Buffalo Grass	30%
Buchloe Dactyloides	
Amigo Fineleaf Tall Fescue	20%
Audubon Red Fescue	15%
Rescue 911 Hard Fescue	15%
Rugby Kentucky Bluegrass	5%
Fults Pucinnellia Distans	15%"

Revise Table II of Article 1081.04(c)(6) of the Standard Specifications to read:

		TA	BLE II			
					Secondary	
	Hard Seed	Purity	Pure, Live	Weed	Noxious Weeds	
	Percent	Percent	Seed Percent	Percent	No. per kg (oz)	
Variety of Seeds	Maximum	Minimum	Minimum	Maximum	Max. Permitted*	Remarks
Alfalfa	20	92	89	0.50	211 (6)	1/
Brome Grass	-	90	75	0.50	175 (5)	-
Clover, Alsike	15	92	87	0.30	211 (6)	2/
Clover, Crimson	15	92	83	0.50	211 (6)	-
Clover, Ladino	15	92	87	0.30	211 (6)	-
Clover, Red	20	92	87	0.30	211 (6)	-
Clover, White Dutch	30	92	87	0.30	211 (6)	3/
Audubon Red Fescue	0	97	82	0.10	105 (3)	-
Fescue, Alta or Ky. 31	-	97	82	1.00	105 (3)	-
Fescue, Creeping Red	-	97	82	1.00	105 (3)	-
Fults Salt Grass	0	98	85	0.10	70 (2)	-
Kentucky Bluegrass	-	97	80	0.30	247 (7)	5/
Lespedeza, Korean	20	92	84	0.50	211 (6)	3/
Oats	-	92	88	0.50	70 (2)	4/
Orchard Grass	-	90	78	1.50	175 (5)	4/
Redtop	-	90	78	1.80	175 (S)	4/
Ryegrass, Perennial, Annual	-	97	85	0.30	175 (S)	4/
Rye, Grain, Winter	-	92	83	0.50	70 (2)	4/
Rescue 911 Hard Fescue	0	97	82	0.10	105 (3)	-
Timothy	-	92	84	0.50	175 (5)	4/
Vetch, Crown	30	92	67	1.00	211 (6)	3/ & 6/
Vetch, Spring	30	92	88	1.00	70 (2)	4/
Vetch, Winter	15	92	83	1.00	105 (3)	4/
Wheat, hard Red Winter	-	92	89	0.50	70 (2)	4/

SELF-CONSOLIDATING CONCRETE FOR PRECAST PRODUCTS (BDE)

Effective: July 1, 2004

<u>Definition</u>. Self-consolidating concrete is a flowable mixture that does not require mechanical vibration for consolidation.

<u>Usage</u>. Self-consolidating concrete may be used for precast concrete products. The design and testing of a self-consolidating concrete mixture shall be according to Section 1020 of the Standard Specifications except as modified herein.

Materials. Materials shall conform to the following requirements:

(a) <u>Self-Consolidating Admixtures</u>. The self-consolidating admixture system shall consist of either a high range water-reducing admixture only or a high range water-reducing admixture combined with a separate viscosity modifying admixture. The one or two component admixture system shall be capable of producing a flowable concrete that does not require mechanical vibration.

The high range water-reducing admixture shall comply with the requirements of AASHTO M 194, Type F.

The viscosity modifying admixture will be evaluated according to the test methods and mix design proportions referenced in AASHTO M 194, except the following physical requirements shall be met:

- (1) For initial and final set times, the allowable deviation of the test concrete from the reference concrete shall not be more than 1.0 hour earlier or 1.5 hours later.
- (2) For compressive and flexural strengths, the test concrete shall be a minimum of 90 percent of the reference concrete at 3, 7 and 28 days.
- (3) The length change of the test concrete shall be a maximum 135 percent of the reference concrete. However, if the length change of the reference concrete is less than 0.030 percent, the length change of the test concrete shall be a maximum 0.010 percentage units greater than the reference concrete.
- (4) The relative durability factor of the test concrete shall be a minimum 80 percent.
- (b) <u>Fine Aggregate</u>. A fine aggregate used alone in the mix design shall not have an expansion greater than 0.30 percent per ASTM C 1260. For a blend of two or more fine aggregates, the resulting blend shall not have an expansion greater than 0.30 percent.

The aggregate blend expansion will be calculated as follows:

```
Aggregate Blend Expansion = (a/100 \times A) + (b/100 \times B) + (c/100 \times C) + \dotsetc.
```

Where: a, b, c, ... = percent of aggregate blend A, B, C, ... = aggregate expansion according to ASTM C 1260

Mix Design Criteria. The slump requirements of Article 1020.04 of the Standard Specifications shall not apply. In addition, the allowable coarse aggregate gradations shall be CA 11, CA 13, CA 14, CA 16, or a blend of these gradations. The fine aggregate proportion shall be a maximum 50 percent by mass (weight) of the total aggregate used.

<u>Trail Batch</u>. A minimum 1 cu m (1 cu yd) trial batch shall be produced. The mixture will be evaluated for air content, slump flow, visual stability index, compressive strength, passing ability, and static/dynamic segregation resistance.

The trial batch shall be scheduled and performed in the presence of the Engineer. Testing shall be performed per the Department's test method or as approved by the Engineer.

For the trial batch, the air content shall be within the top half of the allowable specification range. The slump flow range shall be 510 mm (20 in.) minimum to 710 mm (28 in.) maximum. The visual stability index shall be a maximum of 1. Strength shall be determined at 28 days. At the Contractor's option, strength may be determined for additional days.

Passing ability and static/dynamic segregation resistance shall be determined by tests selected by the Contractor and approved by the Engineer. The visual stability index shall not be used as the sole criteria for evaluating static segregation resistance.

After an acceptable mixture has been batched and tested, the mixture shall also be evaluated for robustness. Robustness shall be evaluated by varying the dosage of the self-consolidating admixture system and water separately. Additional trial batches may be necessary to accomplish this.

When necessary, the trial batches shall be disposed of according to Article 202.03 of the Standard Specifications.

<u>Quality Control</u>. Once testing is completed and acceptable results have been attained, production test frequencies and allowable test ranges for slump flow, visual stability index, passing ability, and static/dynamic segregation resistance shall be proposed. The production test frequencies and allowable test ranges will be approved by the Engineer.

The slump flow range shall be \pm 50 mm (\pm 2 in.) of the target value, and within the overall range of 510 mm (20 in.) minimum to 710 mm (28 in.) maximum. The visual stability index shall be a maximum of 1. The approved test ranges for passing ability and static/dynamic segregation resistance will be based on recommended guidelines determined by the Engineer.

SHOULDER STABILIZATION AT GUARDRAIL (BDE)

Effective: January 1, 2005

Revise the last sentence of the second paragraph of Article 630.06 of the Standard Specifications to read:

"The void around each post shall be backfilled with earth or aggregate and capped with 75 mm (3 in.) of bituminous mixture or grout."

Replace the last sentence of the third paragraph of Article 630.06 of the Standard Specifications with the following:

"Guardrail posts shall be driven through holes cored in the completed shoulder stabilization. The void around each post shall be backfilled with earth or aggregate and capped with 75 mm (3 in.) of bituminous mixture or grout."

Add the following paragraph to the end of Article 630.06 of the Standard Specifications:

"When driving guardrail posts through existing shoulders, shoulder stabilization, or other paved areas, the posts shall be driven through cored holes. The void around each post shall be backfilled with earth or aggregate and capped with 75 mm (3 in.) of bituminous mixture or grout."

STABILIZED SUBBASE AND BITUMINOUS SHOULDERS SUPERPAVE (BDE)

Effective: April 1, 2002 Revised: July 1, 2004

<u>Description</u>. This work shall consist of constructing stabilized subbase and bituminous shoulders Superpave according to Sections 312 and 482 respectively, of the Standard Specifications and the special provision, "Quality Control/Quality Assurance of Bituminous Concrete Mixtures" except as modified herein.

Revise Article 312.03(b) of the Standard Specifications to read:

"(b) RAP Material (Note 3)"

Revise Note 2 of Article 312.03 of the Standard Specifications to read:

"Note 2. Gradation CA 6, CA 10, or CA 12 shall be used."

Revise Note 3 of Article 312.03 of the Standard Specifications to read:

"Note 3. RAP shall meet the requirements of the special provision "RAP for Use in Bituminous Concrete Mixtures". RAP containing steel slag shall be permitted for use in top-lift surface mixtures only."

Revise Note 4 of Article 312.03 of the Standard Specifications to read:

"Note 4. Unless otherwise specified on the plans, the bituminous material shall be performance graded asphalt cement, PG58-22. When more than 15 percent RAP is used, a softer PG binder may be required as determined by the Engineer."

Revise Article 312.06 of the Standard Specifications to read:

"312.06 Mixture Design. The Contractor shall submit mix designs for approval, for each required mixture. Mix designs shall be developed by Level III personnel who have completed the course, "Superpave Mix Design Upgrade". The mixtures shall be designed according to the respective Illinois Modified AASHTO references listed below:

AASHTO MP 2	Standard Specification for Superpave Volumetric Mix Design
AASHTO R 30	Standard Practice for Mixture Conditioning of Hot-Mix Asphalt (HMA)
AASHTO PP 28	Standard Practice for Designing Superpave HMA
AASHTO T 209	Theoretical Maximum Specific Gravity and Density of Bituminous Paving Mixtures
AASHTO T 312	Preparing and Determining the Density of Hot Mix Asphalt (HMA) Specimens by Means of the Superpave Gyratory Compactor
AASHTO T 308	Determining the Asphalt Content of Hot Mix Asphalt (HMA) by the Ignition Method

(a) Job Mix Formula (JMF). The JMF shall be according to the following limits:

<u>Ingredient</u>	Percent by Dry Weight
Aggregate	94.0 to 96.0
Asphalt Cement	4.0 to 6.0*
Dust/AC Ratio	

^{*}Upper limit may be raised for the lower or top lifts if the Contractor elects to use a highly absorptive coarse and/or fine aggregate requiring more than six percent asphalt. The additional asphalt shall be furnished at no cost to the Department.

When RAP material is being used, the JMF shall be according to the following limits:

<u>Ingredient</u>	Percent by Dry Weight
Virgin Aggregate(s)	46.0 to 96.0
RAP Material(s) (Note 1)	
Mineral Filler (if required)	
Asphalt Cement	4.0 to 7.0
Dust/AC Ratio	

Note 1. If specified on the plans, the maximum percentage of RAP shall be as specified therein.

It is recommended that the selected combined aggregate gradation not pass through the restricted zones specified in Illinois Modified AASHTO MP 2.

(b) Volumetric Requirements.

Design Compactive	Design Air Voids
Effort	Target (%)
N _{DES} =30	2.0

(c) Determination of Need for Anti-Stripping Additive. The mixture designer shall determine if an additive is needed in the mix to prevent stripping. The determination will be made on the basis of tests performed according to Illinois Modified AASHTO T 283 using 4 in. Marshall bricks. To be considered acceptable by the Engineer as a mixture not susceptible to stripping, the ratio of conditioned to unconditioned split tensile strengths (TSR) shall be equal to or greater than 0.75. Mixtures, either with or without an additive, with TSR values less than 0.75 will be considered unacceptable.

If it is determined that an additive is required, the additive may be hydrated lime, slaked quicklime, or a liquid additive, at the Contractor's option. The liquid additive shall be selected from the Department's list of approved additives and may be limited to those which have exhibited satisfactory performance in similar mixes.

Dry hydrated lime shall be added at a rate of 1.0 to 1.5 percent by weight of total dry aggregate. Slurry shall be added in such quantity as to provide the required amount of hydrated lime solids by weight of total dry aggregate. The exact rate of application for all anti-stripping additives will be determined by the Engineer. The method of application shall be according to Article 406.12 of the Standard Specifications."

Revise Article 312.08 of the Standard Specifications to read:

"312.08 Mixture Production. When a hot-mix plant conforming to Article 1102.01 is used, the aggregate shall be dried and heated in the revolving dryer to a temperature of 120 $^{\circ}$ C (250 $^{\circ}$ F) to 175 $^{\circ}$ C (350 $^{\circ}$ F).

The aggregate and bituminous material used in the bituminous aggregate mixture shall be measured separately and accurately by weight or by volume. When the aggregate is in the mixer, the bituminous material shall be added and mixing continued for a minimum of 35 seconds and until a homogeneous mixture is produced in which all particles of the aggregate are coated. The mixing period, size of the batch and the production rate shall be approved by the Engineer.

The ingredients shall be heated and combined in such a manner as to produce a mixture which, when discharged from the mixer, shall be workable and vary not more 10 °C (20 °F) from the temperature set by the Engineer.

When RAP material(s) is used in the bituminous aggregate mixture, the virgin aggregate(s) shall be dried and heated in the dryer to a temperature that will produce the specified resultant mix temperature when combined with the RAP material.

The heated virgin aggregates and mineral filler shall be combined with RAP material in such a manner as to produce a bituminous mixture which when discharged from the mixer shall not vary more than 15 °C (30 °F) from the temperature set by the Engineer. The combined ingredients shall be mixed for a minimum of 35 seconds and until a homogeneous mixture as to composition and temperature is obtained. The total mixing time shall be a minimum of 45 seconds consisting of dry and wet mixing. Variation in wet and dry mixing times may be permitted, depending on the moisture content and amount of salvaged material used. The mix temperature shall not exceed 175 °C (350 °F). Wide variations in the mixture temperature will be cause for rejection of the mix.

- (a) Personnel. The QC Manager and Level I Technician shall have successfully completed the Department's "Superpave Field Control Course".
- (b) Required Tests. Testing for stabilized subbase and bituminous shoulders shall be conducted to control the production of the bituminous mixture using the test methods identified and performed at a frequency not less than indicated in the following table.

Parameter	Frequency of Tests	Test Method
Aggregate Gradation	Non-Class I Mixtures 1 gradation per day of production.	Illinois Procedure
Hot bins for batch and continuous plants. Individual cold-feeds or combined belt-feed for drier-drum plants. (% passing seives: 12.5 mm (1/2 ln.), 4.75 mm (No. 4), 75 µm (No. 200))	The first day of production shall be washed ignition oven test on the mix. Thereafter, the testing shall alternate between dry gradation and washed ignition oven test on the mix. The dry gradation and the washed ignition oven test results shall be plotted on the same control chart.	(See Manual of Test Procedures for Materials).
Asphalt Content by ignition oven (Note 1.)	1 per day	Illinois-Modified AASHTO T 308
Air Voids		
Bulk Specific Gravity of Gyratory Sample	1 per day	Illinois-Modified AASHTO T 312
Maximum Specific Gravity of Mixture	1 per day	Illinois-Modified AASHTO T 209

Note 1. The Engineer may waive the ignition oven requirement for AC content if the aggregates to be used are known to have ignition AC content calibration factors which exceed 1.5 percent. If the ignition oven requirement is waived, other Department approved methods shall be used to determine the AC content.

During production, the ratio of minus 75 μ m (#200) sieve material to total asphalt cement shall be not less than 0.6 nor more than 1.6, and the moisture content of the mixture at discharge from the mixer shall not exceed 0.5 percent. If at any time the ratio of minus 75 μ m (#200) material to asphalt or moisture content of the mixture falls outside the stated limits, production of the mix shall cease. The cause shall be determined and corrective action satisfactory to the Engineer shall be initiated prior to resumption of production.

During production, mixture containing an anti-stripping additive will be tested by the Engineer for stripping according to Illinois Modified AASHTO T 283. If the mixture fails to meet the TSR criteria for acceptance, no further mixture will be accepted until the Contractor takes such action as is necessary to furnish a mixture meeting the criteria.

(c) Control Charts/Limits. Control charts/limits shall be according to QC/QA requirements for Non-Class I Mixtures except air voids shall be plotted on the control charts within the following control limits:

Air Void Co	ntrol Limits
Mixture	Individual Test
Shoulders	± 1.2 %
Others	± 1.2 %"

Replace the first paragraph of Article 312.10 of the Standard Specifications with the following:

"312.10 Placing and Compacting. After the subgrade has been compacted and is acceptable to the Engineer, the bituminous aggregate mixture shall be spread upon it with a mechanical spreader. The maximum compacted thickness of each lift shall be 150 mm (6 in.) provided the required density is obtained. The minimum compacted thickness of each lift shall be according to the following table:

Nominal Maximum	Minimum Compacted
Aggregate Size of Mixture	Lift Thickness
CA 12 – 12.5 mm (1/2 in.)	38 mm (1 1/2 in.)
CA 10 - 19 mm (3/4 in.)	57 mm (2 1/4 in.)
CA 6 – 25 mm (1 in.)	76 mm (3 in.)

The surface of each lift shall be clean and dry before succeeding lifts are placed."

Revise Article 482.02 of the Standard Specifications to read:

"482.02 Materials. Materials shall meet the requirements of Article 312.03. For the top lift, the aggregate used shall meet the gradation requirements for a CA 10 or CA 12. Blending of aggregates to meet these gradation requirements will be permitted."

Revise the first paragraph of Article 482.04 of the Standard Specifications to read:

"482.04 General. For pavement and shoulder resurfacing projects, Superpave binder and surface course mixtures may be used in lieu of bituminous aggregate mixture for the resurfacing of shoulders, at the option of the Contractor, or shall be used when specified on the plans."

Revise Article 482.04(c) of the Standard Specifications to read:

"(c) Mixture Production312.08"

Revise Article 482.05 of the Standard Specifications to read:

"482.05 Composition of Bituminous Aggregate Mixture. The composition of the mixture shall be according to Article 312.06, except that the amount of asphalt cement used in the top lift shall be increased up to 0.5 percent more than that required in the lower lifts. For resurfacing projects when the Superpave binder and surface course mixtures option is used, the asphalt cement used in the top lift shall not be increased. Superpave mixtures used on the top lift of such shoulders shall meet the gradation requirements of the special provision "Superpave Bituminous Concrete Mixtures".

For shoulder and strip construction, the composition of the Superpave binder and surface course shall be the same as that specified for the mainline pavement."

In the following locations of Section 482 of the Standard Specifications, change "Class I" to "Superpave":

the second paragraph of Article 482.04 the first sentence of the second paragraph of Article 482.06 the first sentence of the fourth paragraph of Article 482.06 the second sentence of the fourth paragraph of Article 482.06 the first sentence of the third paragraph of Article 482.08(b)

Revise the first paragraph of Article 482.06 of the Standard Specifications to read:

"482.06 Placing and Compacting. This work shall be according to Article 312.10. The mechanical spreader for the top lift of shoulders shall meet the requirements of Article 1102.03 when the shoulder width is 3 m (10 ft) or greater."

Revise Article 482.09 of the Standard Specifications to read:

"482.09 Basis of Payment. When bituminous shoulders are constructed along the edges of the completed pavement structure, this work will be paid for at the contract unit price per square meter (square yard) for BITUMINOUS SHOULDERS SUPERPAVE of the thickness specified. The specified thickness shall be the thickness shown on the plans at the edge of the pavement.

On pavement and shoulder resurfacing projects, the shoulder resurfacing will be paid for at the contract unit price per metric ton (ton) for BITUMINOUS SHOULDERS SUPERPAVE.

The construction of shoulder strips for resurfacing pavements will be paid according to the special provision, "Superpave Bituminous Concrete Mixtures"."

TEMPORARY EROSION CONTROL (BDE)

Effective: November 1, 2002

Revise the fifth sentence of the third paragraph of Article 280.04(a) of the Standard Specifications to read:

"This work may be constructed of hay or straw bales, extruded UV resistant high density polyethylene panels, erosion control blanket, mulch barrier, aggregate barriers, excavation, seeding, or mulch used separately or in combination, as approved, by the Engineer."

Add the following paragraphs after the fifth paragraph of Article 280.04(a) of the Standard Specifications.

"A ditch check constructed of extruded, UV resistant, high density polyethylene panels, "M" pins and erosion control blanket shall consist of the following materials:

Extruded, UV resistant, high density polyethylene panels shall have a minimum height of 250 mm (10 in.) and minimum length of 1.0 m (39.4 in.). The panels shall have a 51 mm (2 in.) lip along the bottom of the panel. Each panel shall have a single rib thickness of 4 mm (5/32 in.) with a 12 mm (1/2 in.) distance between the ribs. The panels shall have an average apparent opening size equal to 4.75 mm (No. 4) sieve, with an average of 30 percent open area. The tensile strength of each panel shall be 26.27 kN/m (1800 lb/ft) in the machine direction and 7.3 kN/m (500 lb/ft) in the transverse direction when tested according to ASTM D 4595.

"M" pins shall be at least 76 mm (3 in.) by 686 mm (27 in.), constructed out of deformed grade C1008 D3.5 rod (0.211 in. diameter). The rod shall have a minimum tensile strength of 55 MPa (8000 psi).

Erosion control blanket shall conform to Article 251.04.

A section of erosion control blanket shall be placed transverse to the flowline direction of the ditch prior to the construction of the polyethylene ditch check. The length of the section shall extend from the top of one side of the ditch to the top of the opposite side of the ditch, while the width of the section shall be one roll width of the blanket. The upstream edge of the erosion control blanket shall be secured in a 100 mm (4 in.) trench. The blanket shall be secured in the trench with 200 mm (8 in.) staples placed at 300 mm (1 ft) intervals along the edge before the trench is backfilled. Once the upstream edge of the blanket is secured, the downstream edge shall be secured with 200 mm (8 in.) staples placed at 300 mm (1 ft) intervals along the edge. The polyethylene ditch check shall be installed in the middle of the erosion control blanket, with the lip of each panel facing outward.

The ditch check shall consist of two panels placed back to back forming a single row. Placement of the first two panels shall be at the toe of the backslope or sideslope, with the panels extending across the bottom of the ditch. Subsequent panels shall extend both across the bottom of the ditch and up the opposite sideslope, as well as up the original backslope or sideslope at the distance determined by the Engineer.

The M pins shall be driven through the panel lips to secure the panels to the ground. M pins shall be installed in the center of the panels with adjacent panels overlapping the ends a minimum of 50 mm (2 in.). The pins shall be placed through both sets of panels at each overlap. They shall be installed at an interval of three M pins per one meter (39 in.) length of ditch check. The panels shall be wedged into the M pins at the top to ensure firm contact between the entire bottom of the panels and the soil."

TRAFFIC CONTROL DEFICIENCY DEDUCTION (BDE)

Effective: April 1, 1992 Revised: January 1, 2005

To ensure a prompt response to incidents involving the integrity of work zone traffic control, the Contractor shall provide a telephone number where a responsible individual can be contacted 24 hours-a-day.

When the Engineer is notified, or determines a traffic control deficiency exists, he/she will notify and direct the Contractor to correct the deficiency within a specified time. The specified time, which begins upon notification to the Contractor, will be from 1/2 hour to 12 hours based upon the urgency of the situation and the nature of the deficiency. The Engineer shall be the sole judge.

A deficiency may be any lack of repair, maintenance, or non-compliance with the traffic control plan. A deficiency may also be applied to situations where corrective action is not an option such as the use of non-certified flaggers for short term operations; working with lane closures beyond the time allowed in the contract; or failure to perform required contract obligations such as traffic control surveillance.

If the Contractor fails to correct a deficiency within the specified time, a daily monetary deduction will be imposed for each calendar day or fraction thereof the deficiency exists. The calendar day(s) will begin with notification to the Contractor and end with the Engineer's acceptance of the correction. The daily monetary deduction will be either \$1,000 or 0.05 percent of the awarded contract value, whichever is greater. For those deficiencies where corrective action was not an option this monetary deduction will be immediate.

In addition, if the Contractor fails to respond, the Engineer may correct the deficiency and the cost thereof will be deducted from monies due or which may become due the Contractor. This corrective action will in no way relieve the Contractor of his/her contractual requirements or responsibilities.

TRUCK BED RELEASE AGENT (BDE)

Effective: April 1, 2004

Add the following sentence after the third sentence of the first paragraph of Article 406.14 of the Standard Specifications.

"In addition to the release agent, the Contractor may use a light scatter of manufactured sand (FA 20 or FA 21) evenly distributed over the bed of the vehicle."

WEIGHT CONTROL DEFICIENCY DEDUCTION

Effective: April 1, 2001 Revised: August 1, 2002

The Contractor shall provide accurate weights of materials delivered to the contract for incorporation into the work (whether temporary or permanent) and for which the basis of payment is by weight. These weights shall be documented on delivery tickets which shall identify the source of the material, type of material, the date and time the material was loaded, the contract number, the net weight, the tare weight when applicable and the identification of the transporting vehicle. For aggregates, the Contractor shall have the driver of the vehicle furnish

or establish an acceptable alternative to provide the contract number and a copy of the material order to the source for each load. The source is defined as that facility that produces the final material product that is to be incorporated into the contract pay items.

The Department will conduct random, independent vehicle weight checks for material sources according to the procedures outlined in the Documentation Section Policy Statement of the Department's Construction Manual and hereby incorporated by reference. The results of the independent weight checks shall be applicable to all contracts containing this Special Provision. Should the vehicle weight check for a source result in the net weight of material on the vehicle exceeding the net weight of material shown on the delivery ticket by 0.50% (0.70% for aggregates) or more, the Engineer will document the independent vehicle weight check and immediately furnish a copy of the results to the Contractor. No adjustment in pay quantity will be made. Should the vehicle weight check for a source result in the net weight of material shown on the delivery ticket exceeding the net weight of material on the vehicle by 0.50% (0.70% for aggregates) or more, the Engineer will document the independent vehicle weight check and immediately furnish a copy of the results to the Contractor. The Engineer will adjust the net weight shown on the delivery ticket to the checked delivered net weight as determined by the independent vehicle weight check.

The Engineer will also adjust the method of measurement for all contracts for subsequent deliveries of all materials from the source based on the independent weight check. The net weight of all materials delivered to all contracts containing this Special Provision from this source, for which the basis of payment is by weight, will be adjusted by applying a correction factor "A" as determined by the following formula:

$$A = 1.0 - \left(\frac{B-C}{B}\right); \text{ Where } A \leq 1.0; \ \left(\frac{B-C}{C}\right) > 0.50\% \ (0.70\% \text{ for aggregates})$$

Where A = Adjustment factor

B = Net weight shown on delivery ticket

C = Net weight determined from independent weight check

The adjustment factor will be applied as follows:

Adjusted Net Weight = $A \times Delivery Ticket Net Weight$

The adjustment factor will be imposed until the cause of the deficient weight is identified and corrected by the Contractor to the satisfaction of the Engineer. If the cause of the deficient weight is not identified and corrected within seven (7) calendar days, the source shall cease delivery of all materials to all contracts containing this Special Provision for which the basis of payment is by weight.

Should the Contractor elect to challenge the results of the independent weight check, the Engineer will continue to document the weight of material for which the adjustment factor would be applied. However, provided the Contractor furnishes the Engineer with written documentation that the source scale has been calibrated within seven (7) calendar days after the date of the independent weight check, adjustments in the weight of material paid for will not be applied unless the scale calibration demonstrates that the source scale was not within the specified Department of Agriculture tolerance.

At the Contractor's option, the vehicle may be weighed on a second independent Department of Agriculture certified scale to verify the accuracy of the scale used for the independent weight check.

WORK ZONE TRAFFIC CONTROL DEVICES (BDE)

Effective: January 1, 2003 Revised: November 1, 2004

Add the following to Article 702.01 of the Standard Specifications:

"All devices and combinations of devices shall meet the requirements of the National Cooperative Highway Research Program (NCHRP) Report 350 for their respective categories. The categories are as follows:

Category 1 includes small, lightweight, channelizing and delineating devices that have been in common use for many years and are known to be crashworthy by crash testing of similar devices or years of demonstrable safe performance. These include cones, tubular markers, flexible delineators and plastic drums with no attachments. Category 1 devices shall be crash tested and accepted or may be self-certified by the manufacturer.

Category 2 includes devices that are not expected to produce significant vehicular velocity change but may otherwise be hazardous. These include drums and vertical panels with lights, barricades and portable sign supports. Category 2 devices shall be crash tested and accepted for Test Level 3.

Category 3 includes devices that are expected to cause significant velocity changes or other potentially harmful reactions to impacting vehicles. These include crash cushions, truck mounted attenuators and other devices not meeting the definitions of Category 1 or 2. Category 3 devices shall be crash tested and accepted for either Test Level 3 or the test level specified.

Category 4 includes portable or trailer-mounted devices such as arrow boards, changeable message signs, temporary traffic signals and area lighting supports. Currently, there is no implementation date set for this category and it is exempt from the NCHRP 350 compliance requirement.

The Contractor shall provide a manufacturer's self-certification letter for each Category 1 device and an FHWA acceptance letter for each Category 2 and Category 3 device used on the contract. The letters shall state the device meets the NCHRP 350 requirements for its respective category and test level, and shall include a detail drawing of the device."

Delete the third, fourth and fifth paragraphs of Article 702.03(b) of the Standard Specifications.

Delete the third sentence of the first paragraph of Article 702.03(c) of the Standard Specifications.

Revise the first sentence of the first paragraph of Article 702.03(e) of the Standard Specifications to read:

"Drums shall be nonmetallic and have alternating reflectorized Type AA or Type AP fluorescent orange and reflectorized white horizontal, circumferential stripes."

Add the following to Article 702.03 of the Standard Specifications:

"(h) Vertical Barricades. Vertical barricades may be used in lieu of cones, drums or Type II barricades to channelize traffic."

Delete the fourth paragraph of Article 702.05(a) of the Standard Specifications.

Revise the sixth paragraph of Article 702.05(a) of the Standard Specifications to read:

"When the work operations exceed four days, all signs shall be post mounted unless the signs are located on the pavement or define a moving or intermittent operation. When approved by the Engineer, a temporary sign stand may be used to support a sign at 1.2 m (5 ft) minimum where posts are impractical. Longitudinal dimensions shown on the plans for the placement of signs may be increased up to 30 m (100 ft) to avoid obstacles, hazards or to improve sight distance, when approved by the Engineer. "ROAD CONSTRUCTION AHEAD" signs will also be required on side roads located within the limits of the mainline "ROAD CONSTRUCTION AHEAD" signs."

Delete all references to "Type 1A barricades" and "wing barricades" throughout Section 702 of the Standard Specifications.

WORKING DAYS (BDE)

Effective: January 1, 2002

The Contractor shall complete the work within 80 working days.

SUPERPAVE BITUMINOUS CONCRETE MIXTURES (BDE)

Effective: January 1, 2000 Revised: April 1, 2004

<u>Description</u>. This work shall consist of designing, producing and constructing Superpave bituminous concrete mixtures using Illinois Modified Strategic Highway Research Program (SHRP) Superpave criteria. This work shall be according to Sections 406 and 407 of the Standard Specifications and the special provision, "Quality Control/Quality Assurance of Bituminous Concrete Mixtures", except as follows.

Materials.

- (a) Fine Aggregate Blend Requirement. The Contractor may be required to provide FA 20 manufactured sand to meet the design requirements. For mixtures with Ndesign ≥ 90, at least 50 percent of the required fine aggregate fraction shall consist of either stone sand, slag sand, or steel slag sand meeting the FA/FM 20 gradation.
- (b) Reclaimed Asphalt Pavement (RAP). If the Contractor is allowed to use more than 15 percent RAP, as specified in the plans, a softer performance-graded binder may be required as determined by the Engineer.

RAP shall meet the requirements of the special provision, "RAP for Use in Bituminous Concrete Mixtures".

RAP will not be permitted in mixtures containing polymer modifiers.

RAP containing steel slag will be permitted for use in top-lift surface mixtures only.

(c) Bituminous Material. The asphalt cement (AC) shall be performance-graded (PG) or polymer modified performance-graded (SBS-PG or SBR-PG) meeting the requirements of Article 1009.05 of the Standard Specifications for the grade specified on the plans.

The following additional guidelines shall be used if a polymer modified asphalt is specified:

- (1) The polymer modified asphalt cement shall be shipped, maintained, and stored at the mix plant according to the manufacturer's requirements. Polymer modified asphalt cement shall be placed in an empty tank and shall not be blended with other asphalt cements.
- (2) The mixture shall be designed using a mixing temperature of 163 ± 3 °C (325 ± 5 °F) and a gyratory compaction temperature of 152 ± 3 °C (305 ± 5 °F).
- (3) Pneumatic-tired rollers will not be allowed unless otherwise specified by the Engineer. A vibratory roller meeting the requirements of Article 406.16 of the Standard Specifications shall be required in the absence of the pneumatic-tired roller.

Laboratory Equipment.

- (a) Superpave Gyratory Compactor. The superpave gyratory compactor (SGC) shall be used for all QC/QA testing.
- (b) Ignition Oven. The ignition oven shall be used to determine the AC content. The ignition oven shall also be used to recover aggregates for all required washed gradations.

The Engineer may waive the ignition oven requirement for AC content if the aggregates to be used are known to have ignition AC content calibration factors which exceed 1.5 percent. If the ignition oven requirement is waived, other Department approved methods shall be used to determine the AC content.

<u>Mixture Design</u>. The Contractor shall submit mix designs, for approval, for each required mixture. Mix designs shall be developed by Level III personnel who have successfully completed the course, "Superpave Mix Design Upgrade". Articles 406.10 and 406.13 of the Standard Specifications shall not apply. The mixtures shall be designed according to the respective Illinois Modified AASHTO references listed below.

AASHTO MP 2	Standard Specification for Superpave Volumetric Mix Design
AASHTO R 30	Standard Practice for Mixture Conditioning of Hot-Mix Asphalt (HMA)
AASHTO PP 28	Standard Practice for Designing Superpave HMA
AASHTO T 209	Theoretical Maximum Specific Gravity and Density of Bituminous Paving Mixtures

AASHTO T 312 Preparing and Determining the Density of Hot Mix Asphalt (HMA) Specimens by Means of the Superpave Gyratory Compactor

AASHTO T 308 Determining the Asphalt Content of Hot Mix Asphalt (HMA) by the Ignition Method

(a) Mixture Composition. The ingredients of the bituminous mixture shall be combined in such proportions as to produce a mixture conforming to the composition limits by weight. The gradation mixture specified on the plans shall produce a mixture falling within the limits specified in Table 1.

TABLE 1. MIXTURE COMPOSITION (% PASSING) ^{1/}									
Sieve	IL-25.	IL-25.0 mm		IL-19.0 mm		IL-12.5 mm ^{4/}		IL-9.5 mm ^{4/}	
Size	min	max	min	max	Min	max	min	max	
37.5 mm (1 1/2 in.)		100							
25 mm (1 in.)	90	100		100					
19 mm (3/4 in.)		90	82	100		100			
12.5 mm (1/2 in.)	45	75	50	85	90	100		100	
9.5 mm (3/8 in.)						89	90	100	
4.75 mm (#4)	24	42 ^{2/}	24	50 ^{2/}	28	65	28	65	
2.36 mm (#8)	16	31	20	36	28	48 ^{3/}	28	48 ^{3/}	
1.18 mm (#16)	10	22	10	25	10	32	10	32	
600 μm (#30)									
300 μm (#50)	4	12	4	12	4	15	4	15	
150 μm (#100)	3	9	3	9	3	10	3	10	
75 μm (#200)	3	6	3	6	4	6	4	6	

- 1/ Based on percent of total aggregate weight.
- 2/ The mixture composition shall not exceed 40 percent passing the 4.75 mm (#4) sieve for binder courses with Ndesign ≥ 90.
- 3/ The mixture composition shall not exceed 40 percent passing the 2.36 mm (#8) sieve for surface courses with Ndesign \geq 90.
- 4/ The mixture composition for surface courses shall be according to IL-12.5 mm or IL-9.5 mm, unless otherwise specified by the Engineer.

One of the above gradations shall be used for leveling binder as specified in the plans and according to Article 406.04 of the Standard Specifications.

It is recommended that the selected combined aggregate gradation not pass through the restricted zones specified in Illinois Modified AASHTO MP 2.

- (b) Dust/AC Ratio for Superpave. The ratio of material passing the 75 μ m (#200) sieve to total asphalt cement shall not exceed 1.0 for mixture design (based on total weight of mixture).
- (c) Volumetric Requirements. The target value for the air voids of the hot mix asphalt (HMA) shall be 4.0 percent at the design number of gyrations. The VMA and VFA of the HMA design shall be based on the nominal maximum size of the aggregate in the mix and shall conform to the requirements listed in Table 2.

TABLE 2. VOLUMETRIC REQUIREMENTS						
	Voids in the Mineral Aggregate (VMA), % minimum				Voids Filled with Asphalt (VFA),	
Ndesign	IL-25.0	IL-19.0	IL-12.5	IL-9.5	%	
50					65 - 78	
70	12.0	13.0	14.0	15		
90	12.0	13.0	14.0	15	65 - 75	
105						

(d) Determination of Need for Anti-Stripping Additive. The mixture designer shall determine if an additive is needed in the mix to prevent stripping. The determination will be made on the basis of tests performed according to Illinois Modified T 283 using 4 in. Marshall bricks. To be considered acceptable by the Department as a mixture not susceptible to stripping, the ratio of conditioned to unconditioned split tensile strengths (TSRs) shall be equal to or greater than 0.75. Mixtures, either with or without an additive, with TSRs less than 0.75 will be considered unacceptable.

If it is determined that an additive is required, the additive may be hydrated lime, slaked quicklime, or a liquid additive, at the Contractor's option. The liquid additive shall be selected from the Department's list of approved additives and may be limited to those which have exhibited satisfactory performance in similar mixes.

Dry hydrated lime shall be added at a rate of 1.0 to 1.5 percent by weight of total dry aggregate. Slurry shall be added in such quantity as to provide the required amount of hydrated lime solids by weight of total dry aggregate. The exact rate of application for all anti-stripping additives will be determined by the Department. The method of application shall be according to Article 406.12 of the Standard Specifications.

<u>Personnel</u>. The QC Manager and Level I Technician shall have successfully completed the Department's "Superpave Field Control Course".

Required Plant Tests. Testing shall be conducted to control the production of the bituminous mixture. The Contractor shall use the test methods identified to perform the following mixture tests at a frequency not less than that indicated in Table 3.

TABLE 3. REQUIRED PLANT TESTS for SUPERPAVE				
Parameter		Frequency of Tests	Test Method	
Aggregate Gradation Hot bins for batch and continuous plants		1 dry gradation per day of production (either morning or afternoon sample). And	Illinois Procedure (See Manual of Test Procedures for Materials).	
Individual cold-feeds or combined belt-feed for drier drum plants.		1 washed ignition oven test on the mix per day of production (conduct in afternoon if dry gradation is conducted in the morning or vice versa).		
(% passing sieves: 12.5 mm (1/2 in.), 4.75 mm (No. 4), 2.36 mm (No. 8), 600 µm (No. 30), 75 µm (No. 200))		NOTE. The order in which the above tests are conducted shall alternate from the previous production day (example: a dry gradation conducted in the morning will be conducted in the afternoon on the next production day and so forth).		
		The dry gradation and washed ignition oven test results shall be plotted on the same control chart.		
Asphalt Oven (Content by Ignition Note 1.)	1 per half day of production	Illinois Modified AASHTO T 308	
Air Voids	Bulk Specific Gravity of Gyratory Sample	1 per half day of production for first 2 days and 1 per day thereafter (first sample of the day)	Illinois Modified AASHTO T 312	
	Maximum Specific Gravity of Mixture	,	Illinois Modified AASHTO T 209	

Note 1. The Engineer may waive the ignition oven requirement for AC content if the aggregates to be used are known to have ignition AC content calibration factors which exceed 1.5 percent. If the ignition oven requirement is waived, other Department approved methods shall be used to determine the AC content.

During production, the ratio of minus 75 μ m (#200) sieve material to total asphalt cement shall be not less than 0.6 nor more than 1.2 and the moisture content of the mixture at discharge from the mixer shall not exceed 0.5 percent. If at any time the ratio of minus 75 μ m (#200) material to asphalt or moisture content of the mixture falls outside the stated limits, production of the mix shall cease. The cause shall be determined and corrective action satisfactory to the Engineer shall be initiated prior to resuming production.

During production, mixtures containing an anti-stripping additive will be tested by the Department for stripping according to Illinois Modified T 283. If the mixture fails to meet the TSR criteria for acceptance, no further mixture will be accepted until the Contractor takes such action as is necessary to furnish a mixture meeting the criteria.

Construction Requirements

Lift Thickness.

(a) Binder and Surface Courses. The minimum compacted lift thickness for constructing bituminous concrete binder and surface courses shall be according to Table 4:

TABLE 4 - MINIMUM COMPACTED LIFT THICKNESS			
Mixture	Thickness, mm (in.)		
IL-9.5	32 (1 1/4)		
IL-12.5	38 (1 1/2)		
IL-19.0	57 (2 1/4)		
IL-25.0	76 (3)		

(b) Leveling Binder. Mixtures used for leveling binder shall be as follows:

TABLE 5 – LEVELING BINDER			
Nominal, Compacted, Leveling	Mixture		
Binder Thickness, mm (in.)			
≤ 32 (1 1/4)	IL-9.5		
32 (1 1/4) to 50 (2)	IL 9.5 or IL-12.5		

Density requirements shall apply for leveling binder when the nominal, compacted thickness is 32 mm (1 1/4 in.) or greater for IL-9.5 mixtures and 38 mm (1 1/2 in.) or greater for IL-12.5 mixtures.

(c) Full-Depth Pavement. The compacted thickness of the initial lift of binder course shall be 100 mm (4 in.). The compacted thickness of succeeding lifts shall meet the minimums specified in Table 4 but not exceed 100 mm (4 in.).

If a vibratory roller is used for breakdown, the compacted thickness of the binder lifts, excluding the top lift, may be increased to 150 mm (6 in.) provided the required density is obtained.

(d) Bituminous Patching. The minimum compacted lift thickness for constructing bituminous patches shall be according to Table 4.

<u>Control Charts/Limits</u>. Control charts/limits shall be according to QC/QA Class I requirements, except density shall be plotted on the control charts within the following control limits:

TABLE 6. DENSITY CONTROL LIMITS			
Mixture	Parameter	Individual Test	
12.5 mm / 9.5 mm	Ndesign ≥ 90	92.0 - 96.0%	
12.5 mm / 9.5 mm	Ndesign < 90	92.5 – 97.4%	
19.0 mm / 25.0 mm	Ndesign ≥ 90	93.0 - 96.0%	
19.0 mm / 25.0 mm	Ndesign < 90	93.0 – 97.4%	

<u>Basis of Payment</u>. On resurfacing projects, this work will be paid for at the contract unit price per metric ton (ton) for BITUMINOUS CONCRETE SURFACE COURSE, SUPERPAVE, of the friction aggregate mixture and Ndesign specified, LEVELING BINDER (HAND METHOD),

SUPERPAVE, of the Ndesign specified, LEVELING BINDER (MACHINE METHOD), SUPERPAVE, of the Ndesign specified, and BITUMINOUS CONCRETE BINDER COURSE, SUPERPAVE, of the mixture composition and Ndesign specified.

On resurfacing projects in which polymer modifiers are required, this work will be paid for at the contract unit price per metric ton (ton) for POLYMERIZED BITUMINOUS CONCRETE SURFACE COURSE, SUPERPAVE, of the friction aggregate mixture and Ndesign specified, POLYMERIZED LEVELING BINDER (HAND METHOD), SUPERPAVE, of the Ndesign specified, POLYMERIZED LEVELING BINDER (MACHINE METHOD), SUPERPAVE, of the Ndesign specified, and POLYMERIZED BITUMINOUS CONCRETE BINDER COURSE, SUPERPAVE, of the mixture composition and Ndesign specified.

On full-depth pavement projects, this work will be paid for at the contract unit price per square meter (square yard) for BITUMINOUS CONCRETE PAVEMENT, (FULL-DEPTH), SUPERPAVE, of the thickness specified.

On projects where widening is constructed and the entire pavement is then resurfaced, the binder for the widening will be paid for at the contract unit price per square meter (square yard) for BITUMINOUS CONCRETE BINDER COURSE, SUPERPAVE, of the mixture composition, Ndesign, and thickness specified. The surface and binder used to resurface the entire pavement will be paid for according to the paragraphs above for resurfacing projects.

Illinois Department of Transportation PROJECT LABOR AGREEMENT

This Project Labor Agreement ("PLA") is entered into this ______ day of ______, 2004, by and between the Illinois Department of Transportation ("IDOT" or "Department") in its proprietary capacity, and each relevant Illinois AFL-CIO Building Trades Council signatory hereto on behalf of itself and each of its affiliated members (individually and collectively, the "Union"). This PLA shall apply to Construction Work (as defined herein) to be performed by IDOT's Prime Contractor and each of its relevant subcontractors of whatever tier ("Subcontractor" or "Subcontractors") on the Project Name (hereinafter, the "Project").

ARTICLE 1 - INTENT AND PURPOSES

- 1.1. This PLA is entered into in furtherance of Illinois Executive Order No. 2003-13. It is mutually understood and agreed that the terms and conditions of this PLA are intended to promote the public interest in obtaining timely and economical completion of the Project by encouraging productive and efficient construction operations; by establishing a spirit of harmony and cooperation among the parties; and by providing for peaceful and prompt settlement of any and all labor grievances or jurisdictional disputes of any kind without strikes, lockouts, slowdowns, delays or other disruptions to the prosecution of the work.
- 1.2. As a condition of the award of the contract for performance of work on the Project, IDOT's Prime Contractor and each of its Subcontractors shall be required to sign a "Contractor Letter of Assent", in the form attached hereto as Exhibit A, prior to commencing Construction Work on the Project. Each Union affiliate and separate local representing workers engaged in Construction Work on the Project in accordance with this PLA shall be required to sign the "Union Letter of Assent", in the form attached hereto as Exhibit B; provided, however, that the failure of any Union affiliate or local to sign such Union Letter of Assent prior to commencement of Construction Work shall not diminish the applicability of this PLA through the relevant Building Trades Council. Upon their signing the Letter of Assent, the Prime Contractor, each Subcontractor, and the individual Unions shall thereafter be deemed a party to this PLA. No party signatory to this PLA shall, contract or subcontract, nor permit any other person, firm, company or entity to contract or subcontract for the performance of Construction Work for the Project to any person, firm, company or entity that does not agree in writing to become bound by the terms of this PLA prior to commencing such work.
- 1.3. It is understood that the Prime Contractor(s) and each Subcontractor will be considered and accepted by the Unions as separate employers for the purposes of collective bargaining, and it is further agreed that the employees working under this PLA shall constitute a bargaining unit separate and distinct from all others. The Parties hereto also agree that this PLA shall be applicable solely with respect to this Project, and shall have no bearing on the interpretation of any other collective bargaining agreement or as to the recognition of any bargaining unit other than for the specific purposes of this Project.

- 1.4. In the event of a variance or conflict, whether explicit or implicit, between the terms and conditions of this PLA and the provisions of any other applicable national, area, or local collective bargaining agreement, the terms and conditions of this PLA shall supercede and control. For any work performed under the NTL Articles of Agreement, the National Stack/Chimney Agreement, the National Cooling Tower Agreement, the National Agreement of the International Union of Elevator Constructors, and for any instrument calibration work and loop checking performed under the UA/IBEW Joint National Agreement for Instrument and Control Systems Technicians, the preceding sentence shall apply only with respect to Articles I, II, V, VI, and VII.
- 1.5. Subject to the provisions of paragraph 1.4 of this Article, it is the parties' intent to respect the provisions of any other collective bargaining agreements that may now or hereafter pertain, whether between the Prime Contractor and one or more of the Unions or between a Subcontractor and one or more of the Unions. Accordingly, except and to the extent of any contrary provision set forth in this PLA, the Prime Contractor and each of its Subcontractors agrees to be bound and abide by the terms of the following in order of precedence: (a) the applicable collective bargaining agreement between the Prime Contractor and one or more of the Unions signatory hereto; (b) the applicable collective bargaining agreement between a Subcontractor and one or more of the Unions signatory hereto; or (c) the current applicable area collective bargaining agreement for the relevant Union that is the agreement certified by the Illinois Department of Labor for purposes of establishing the Prevailing Wage applicable to the Project. Copies of the potentially applicable collective bargaining agreements pursuant to part (c) of the preceding sentence are attached hereto as Exhibits 1 through . Assignments by the Contractors amongst the trades shall be consistent with area practices; in the event of unresolved disagreements as to the propriety of such assignments, the provisions of Article VI shall apply.
- 1.6. Subject to the limitations of paragraphs 1.4 and 1.5 of this Article, the terms of each applicable collective bargaining agreement as determined in accordance with paragraph 1.5 are incorporated herein by reference, and the terms of this PLA shall be deemed incorporated into such other applicable collective bargaining agreements only for purposes of their application to the Project.
- 1.7. To the extent necessary to comply with the requirements of any fringe benefit fund to which the Prime Contractor or Subcontractor is required to contribute under the terms of an applicable collective bargaining agreement pursuant to the preceding paragraph, the Prime Contractor or Subcontractor shall execute all "Participation Agreements" as may be reasonably required by the Union to accomplish such purpose; provided, however, that such Participation Agreements shall, when applicable to the Prime Contractor or Subcontractor solely as a result of this PLA, be amended as reasonably necessary to reflect such fact. Upon written notice from any applicable fringe benefit fund, IDOT will withhold from the Prime Contractor payment of any delinquencies arising from this Project.

1.8. In the event that the applicable collective bargaining agreement between a Prime Contractor and the Union or between the Subcontractor and the Union expires prior to the completion of this Project, the expired applicable contract's terms will be maintained until a new applicable collective bargaining agreement is ratified. The wages and fringe benefits included in any new applicable collective bargaining agreement will apply on and after the effective date of the newly negotiated collective bargaining agreement, except to the extent wage and fringe benefit retroactivity is specifically agreed upon by the relevant bargaining parties.

ARTICLE II - APPLICABILITY, RECOGNITION, AND COMMITMENTS

- 2.1 The term Construction Work as used herein shall include all "construction, prosecution, completion, or repair" work performed by a "laborer or mechanic" at the "site of the work" for the purpose of "building" the specific structures and improvements that constitute the Project. Terms appearing within quotation marks in the preceding sentence shall have the meaning ascribed to them pursuant to 29 CFR Part 5.
- 2.2 By executing the Letters of Assent, Prime Contractor and each of its Subcontractors recognizes the Unions signatory to this PLA as the sole and exclusive bargaining representatives for their craft employees employed on the jobsite for this Project. Unions who are signatory to this PLA will have recognition on the Project for their craft.
- 2.3 The Prime Contractor and each of its Subcontractors retains and shall be permitted to exercise full and exclusive authority and responsibility for the management of its operations, except as expressly limited by the terms of this PLA or by the terms and conditions of the applicable collective bargaining agreement.
- 2.4 Except to the extent contrary to an express provision of the relevant collective bargaining agreement, equipment or materials used in the Project may be pre-assembled or pre-fabricated, and there shall be no refusal by the Union to handle, transport, install, or connect such equipment or materials. Equipment or materials delivered to the job-site will be unloaded and handled promptly without regard to potential jurisdictional disputes; any such disputes shall be handled in accordance with the provisions of this PLA.
- 2.5 Unions commit to furnishing qualified and skilled craft persons as required by the Prime Contractor and its Subcontractors in fulfillment of their obligations to complete the Project. In order to promote the long-term development of a skilled and knowledgeable work force, the parties are encouraged to utilize apprentices to the maximum extent permitted by the applicable collective bargaining agreement.
- 2.6 The parties are mutually committed to promoting a safe working environment for all personnel at the job site. It shall be the responsibility of each employer to which this PLA applies to provide and maintain safe working conditions for its employees, and to comply with all applicable federal, state, and local health and safety laws and regulations.

- 2.7 The use or furnishing of alcohol or drugs and the conduct of any other illegal activity at the job-site is strictly prohibited. The parties shall take every practical measure consistent with the terms of applicable collective bargaining agreements to ensure that the job-site is free of alcohol and drugs.
- 2.8 All parties to this PLA agree that they shall not discriminate against any employee based on race, creed, color, national origin, union activity, age, or gender as required by all applicable federal, state, and local laws.
- 2.9 The Parties hereto agree that engineering consultants and materials testing employees, to the extent subject to the terms of this PLA, shall be fully expected to objectively and responsibly perform their duties and obligations owed to the Department without regard to the potential union affiliation of such employees or of other employees on the Project.

ARTICLE III - ADMINISTRATION OF AGREEMENT

- 3.1 In order to assure that all parties have a clear understanding of the PLA and to promote harmony, a post-award pre-job conference will be held among the Prime Contractor, all Subcontractors and Union representatives prior to the start of any Construction Work on the Project. No later than the conclusion of such pre-job conference, the parties shall, among other matters, provide to one another contact information for their respective representatives (including name, address, phone number, facsimile number, e-mail). Nothing herein shall be construed to limit the right of the Department to discuss or explain the purpose and intent of this PLA with prospective bidders or other interested parties prior to or following its award of the job.
- 3.2 Representatives of the Prime Contractor and the Unions shall meet as often as reasonably necessary following award until completion of the Project to assure the effective implementation of this PLA.
- 3.3 Not less than once per month, Prime Contractor and all Subcontractors shall make available in writing to the Unions a Project status report that shall include, though not necessarily be limited to, planned activities for the next 30 day period and estimated numbers of employees by craft required for the next 30 day period. The purpose of this Project status report is to promote effective workforce planning and to facilitate resolution of any potential jurisdictional or other problems.
- 3.4 Not later than the earlier of (a) five business days following the pre-job conference, or (b) commencement of Construction Work, the Unions and Prime Contractor (on behalf of itself and all its subcontractors of whatever tier) shall confer and jointly designate a slate of three (3) permanent arbitrators (each a "Permanent Arbitrator") for the purpose of hearing disputes pursuant to Articles V and VII of this PLA. The slate of Permanent Arbitrators shall be selected from among the following individuals: Jack P. Cerone,

Thomas F. Gibbons, Thomas G. Pagan, Robert Perkovich, Byron Yaffee, and Glenn A. Zipp. In the event that the Unions and Prime Contractor are not able to agree on a full slate of three Permanent Arbitrators, the Department, after consultation with the Unions and Prime Contractor, shall designate such additional Permanent Arbitrators as may be necessary to establish the full slate. A single Permanent Arbitrator shall be selected from the slate of three on a rotating basis to adjudicate each arbitrable matter as it arises. In the event a Permanent Arbitrator is not available to adjudicate a particular matter in the order of rotation, the arbitration assignment shall pass to the next available Permanent Arbitrator.

ARTICLE IV - HOURS OF WORK AND GENERAL CONDITIONS

- 4.1 The standard work day for Construction Work on the Project shall be an established consecutive eight (8) hour period between the hours of 7:00 a.m. and 5:00 p.m. with one-half hour designated as unpaid period for lunch. The standard work week shall be five (5) consecutive days of work commencing on Monday. Starting time shall be established at the pre-job conference, and shall be applicable to all craft employees on the Project unless otherwise expressly agreed in writing. In the event Project site or other job conditions dictate a change in the established starting time and/or a staggered lunch period for portions of the Project or for specific crafts, the Prime Contractor, relevant Subcontractors and business managers of the specific crafts involved shall confer and mutually agree to such changes as appropriate. If proposed work schedule changes cannot be mutually agreed upon between the parties, the hours fixed at the time of the pre-job meeting shall prevail.
- 4.2 Shift work may be established and directed by the Prime Contractor or relevant Subcontractor as reasonably necessary or appropriate to fulfill the terms of its contract with the Department. If used, shift hours, rates and conditions shall be as provided in the applicable collective bargaining agreement.
- 4.3 The parties agree that chronic and/or unexcused absenteeism is undesirable and must be controlled in accordance with procedures established by the applicable collective bargaining agreement. Any employee disciplined for absenteeism in accordance with such procedures shall be suspended from all work on the Project for not less than the maximum period permitted under the applicable collective bargaining agreement.
- 4.4 Except as may be otherwise expressly provided by the applicable collective bargaining agreement, employment begins and ends at the Project site; employees shall be at their place of work at the starting time; and employees shall remain at their place of work until quitting time.
- 4.5 Except as may be otherwise expressly provided by the applicable collective bargaining agreement, there shall be no limit on production by workmen, no restrictions on the full use of tools or equipment, and no restrictions on efficient use of manpower or techniques of construction other than as may be required by safety regulations.

- 4.6 The parties recognize that specialized or unusual equipment may be installed on the Project. In such cases, the Union recognizes the right of the Prime Contractor or Subcontractor to involve the equipment supplier or vendor's personnel in supervising the setting up of the equipment, making modifications and final alignment, and performing similar activities that may be reasonably necessary prior to and during the start-up procedure in order to protect factory warranties. The Prime Contractor or Subcontractor shall notify the Union representatives in advance of any work at the job-site by such vendor personnel in order to promote a harmonious relationship between the equipment vendor's personnel and other Project employees.
- 4.7 For the purpose of promoting full and effective implementation of this PLA, authorized Union representatives shall have access to the Project job-site during scheduled work hours. Such access shall be conditioned upon adherence to all reasonable visitor and security rules of general applicability that may be established for the Project site at the pre-job conference or from time to time thereafter.

<u>ARTICLE V - GRIEVANCE AND ARBITRATION PROCEDURES</u>

- 5.1 Except as provided in Articles VI or VII, it is specifically agreed among the parties that any grievance or dispute arising out of the interpretation or application of this PLA shall be settled by means of the expedited arbitration process set forth in Paragraph 5.2 below. No such grievance or dispute shall be recognized unless called to the attention of the Prime Contractor and relevant Subcontractor by the Union or to the Union by the Prime Contractor or relevant Subcontractor within five (5) working days after the alleged violation was committed or discovered by the grieving party.
- 5.2 Grievances shall be settled according to the following procedure:
 - 5.2.A. Step 1. The dispute shall be referred to the Steward of the craft union involved and a representative of the Prime Contractor and relevant Subcontractor at the job-site.
 - 5.2.B. Step 2. In the event that the Steward and the contractors' representatives at the job-site cannot reach agreement within two (2) working days after a meeting is arranged and held, the matter shall be referred to the Union Business Manager and to executive representatives of the Prime Contractor and relevant Subcontractor.
 - 5.2.C. Step 3. In the event the dispute is not resolved within five (5) working days after completion of Step 2, the relevant parties shall request a Permanent Arbitrator as determined in accordance with paragraph 3.4 of this PLA, who shall, within ten (10) working days, hear the grievance and make a written decision. Such decisions shall be final and binding on all parties. The parties shall each pay the expense of their own representative. The expense of the Permanent Arbitrator shall be divided equally between (1) the Prime Contractor and/or relevant Subcontractor, and (2) the involved Union.

- 5.3 Any failure of a party to comply fully with such final and binding decision of the Permanent Arbitrator may result in removal of the non-complying party from the site, in a holdback from the Prime Contractor or Subcontractor of any amounts awarded, or in such other relief as the Department may reasonably determine is necessary to promote final resolution of the dispute.
- 5.4 In the event any dispute or grievance should arise, the parties expressly agree that it shall be resolved without occurrence of any strike, work stoppage, slow -down or other prohibited activities as provided in Article VII of this PLA. Individuals or parties violating this section shall be subject to immediate discharge or other discipline.

ARTICLE VI - JURISDICTIONAL DISPUTES

- 6.1 As used in this PLA, the term "jurisdictional dispute" shall be defined as any dispute, difference or disagreement involving the assignment of particular work to one class or craft of employees rather than to a different class or craft of employees, regardless of the Prime Contractor's or relevant Subcontractor's contractual relationship to any other employer, contractor, or organization on the site.
- 6.2 It is agreed by and between the parties to this Agreement that any and all jurisdictional disputes, whether between or among different Unions, employees, or other parties to this PLA, shall be settled and adjusted according to the present "Plan for Settlement of Jurisdictional Disputes in the Construction Industry" as established by the AFL-CIO Building and Construction Trades Department or any other plan or method of procedure that may be adopted in the future by the Building and Construction Trades Department for such purpose. Decisions rendered shall be final, binding and conclusive on the parties for purposes of this PLA.
- 6.3 The parties to this PLA agree that jurisdictional disputes cannot and shall not interfere with the efficient and continuous operations required for the proper completion of the Project and the successful application of this PLA. In the event a jurisdictional dispute arises, it shall be resolved without occurrence of any strike, work stoppage, slow-down or other prohibited activities as provided in Article VII of this PLA. The Prime Contractor's or relevant Subcontractor's assignment shall be adhered to until the dispute is resolved. Individuals violating this section shall be subject to immediate discharge.

ARTICLE VII - WORK STOPPAGES AND LOCKOUTS

7.1 During the term of this PLA, no Union or any of its members, officers, stewards, employees, agents or representatives shall instigate, support, sanction, maintain, or participate in any strike, picketing, walkout, work stoppage, slow down or other activity that interferes with the routine and timely prosecution of work at the Project site or at any other contractor's or supplier's facility that is necessary to performance of work at the Project site. Hand billing at the Project site during the designated lunch period and before

commencement or following conclusion of the established standard workday shall not, in itself, be deemed an activity that interferes with the routine and timely prosecution of work on the Project.

- 7.2 Should any activity prohibited by paragraph 7.1 of this Article occur, the Union shall undertake all steps reasonably necessary to promptly end such prohibited activities. No Union complying with its obligations under this Article shall be liable for acts of employees for which it has no responsibility or for the unauthorized acts of employees it represents. Any employee who participates in or encourages any activity prohibited by paragraph 7.1 shall be immediately suspended from all work on the Project for a period equal to the greater of (a) 60 days; or (b) the maximum disciplinary period allowed under the applicable collective bargaining agreement for engaging in comparable unauthorized or prohibited activity.
- 7.3 During the term of this PLA, the Prime Contractor and its Subcontractors shall not engage in any lockout at the Project site of employees covered by this Agreement.
- 7.4 Upon notification of violations of this Article, the principal officer or officers of the local area Building and Construction Trades Council, as appropriate, will immediately instruct, order and use the best efforts of his or her office to cause the affiliated union or unions to cease any violations of this Article. A Trades Council in compliance with its obligations under this paragraph shall not be liable for unauthorized acts of its affiliates.
- 7.5 In the event that activities in violation of this Article are not immediately halted through the efforts of the parties, any aggrieved party may invoke the special arbitration provisions set forth in paragraph 7.6 of this Article.
- 7.6 Upon written notice to the other involved parties by the most expeditious means available, any aggrieved party may institute the following special arbitration procedure when a breech of this Article is alleged:
 - 7.6.A The party invoking this procedure shall notify the individual designated as the Permanent Arbitrator pursuant to Article III of the nature of the alleged violation; such notice shall be by the most expeditious means possible. The initiating party may also furnish such additional factual information as may be reasonably necessary for the Permanent Arbitrator to understand the relevant circumstances. Copies of any written materials provided to the arbitrator shall also be contemporaneously provided by the most expeditious means possible to the party alleged to be in violation and to all other involved parties.
 - 7.6.B Upon receipt of said notice the Permanent Arbitrator shall set and hold a hearing within twenty-four (24) hours if it is contended the violation is ongoing, but not before twenty-four (24) hours after the written notice to all parties involved as required above.

- 7.6.C The Permanent Arbitrator shall notify the parties by facsimile or any other effective written means, of the place and time chosen by the Permanent Arbitrator for this hearing. Said hearing shall be completed in one session. A failure of any party or parties to attend said hearing shall not delay the hearing of evidence or issuance of an Award by the Permanent Arbitrator.
- 7.6.D The sole issue at the hearing shall be whether a violation of this Article has, in fact, occurred. An Award shall be issued in writing within three (3) hours after the close of the hearing, and may be issued without a written opinion. If any party desires a written opinion, one shall be issued within fifteen (15) days, but its issuance shall not delay compliance with, or enforcement of, the Award. The Permanent Arbitrator may order cessation of the violation of this Article, and such Award shall be served on all parties by hand or registered mail upon issuance.
- 7.6.E Such Award may be enforced by any court of competent jurisdiction upon the filing of the Award and such other relevant documents as may be required. Facsimile or other hardcopy written notice of the filing of such enforcement proceedings shall be given to the other relevant parties. In a proceeding to obtain a temporary order enforcing the Permanent Arbitrator's Award as issued under this Article, all parties waive the right to a hearing and agree that such proceedings may be ex parte. Such agreement does not waive any party's right to participate in a hearing for a final order of enforcement. The Court's order or orders enforcing the Permanent Arbitrator's Award shall be served on all parties by hand or by delivery to their last known address or by registered mail.
- 7.7 Individuals found to have violated the provisions of this Article are subject to immediate termination. In addition, IDOT reserves the right to terminate this PLA as to any party found to have violated the provisions of this Article.
- 7.8 Any rights created by statue or law governing arbitration proceedings inconsistent with the above procedure or which interfere with compliance therewith are hereby waived by parties to whom they accrue.
- 7.9 The fees and expenses of the Permanent Arbitrator shall be borne by the party or parties found in violation, or in the event no violation is found, such fees and expenses shall be borne by the moving party.

ARTICLE VIII – MISCELLANEOUS

8.1 If any Article or provision of this PLA shall be declared invalid, inoperative or unenforceable by operation of law or by final non-appealable order of any tribunal of competent jurisdiction, such provision shall be deemed severed or limited, but only to the extent required to render the remaining provisions of this PLA enforceable consistent with the intent of the parties. The remainder of this PLA or the application of such

- Article or provision to persons or circumstances other than those as to which it has been held invalid, inoperative or unenforceable shall not be affected thereby.
- 8.2 The term of this PLA shall commence as of and from the date of the notice of award to the Prime Contractor and shall end upon final acceptance by IDOT of all work on the Project by the parties hereto.
- 8.3 This PLA may not be changed or modified except by the subsequent written agreement of the parties. All parties represent that they have the full legal authority to enter into this PLA. This PLA may be executed by the parties in one or more counterparts.
- 8.4 Any liability arising out of this PLA shall be several and not joint. IDOT shall not be liable to any person or other party for any violation of this PLA by any other party, and no Contractor or Union shall be liable for any violation of this PLA by any other Contractor or Union.
- 8.5 The failure or refusal of a party to exercise its rights hereunder in one or more instances shall not be deemed a waiver of any such rights in respect of a separate instance of the same or similar nature.

[The Balance of This Page Intentionally Left Blank]

Execution Page

Illinois Department of Transportation		
Victor Modeer, Director of Highways		
Robert Millette, Director Finance & Administration		
Samuel Ach, Chief Counsel (as to form) Ellen Schanzle-Haskins, Acting Chief Counsel		
Timothy Martin, Secretary	(Date)	
Building Trades Councils		
		(Date)

Exhihit A	– Contractor	l etter	$\cap f \Delta$	SSANT
	. — Contractor	しせにせに	\cup	つうさこに

(Date)	
To All Parties:	
In accordance with the terms and condition this Letter of Assent hereby confirms that the uncagrees to be bound by the terms and conditions and entered into by the Illinois Department of Trans	of the Project Labor Agreement established
It is the understanding and intent of the Agreement shall pertain only to the identified Pr undersigned party to become signatory to a collect otherwise a party in order that it may lawfully make fringe benefit funds, the undersigned party hereby limits its participation in such collective bargaining and intent of the Agreement shall pertain an approximately such as a such collective bargaining and intent of the Agreement shall pertain only to the identified Pr undersigned party to become signatory to a collective bargaining and intent of the Agreement shall pertain only to the identified Pr undersigned party to become signatory to a collective otherwise a party in order that it may lawfully make the party of the identified Pr undersigned party to become signatory to a collective otherwise a party in order that it may lawfully make the party of the identified Pr undersigned party to become signatory to a collective otherwise a party in order that it may lawfully make the party of the identified Pr undersigned party in order that it may lawfully make the identified party of the identified Pr undersigned party in order that it may lawfully make the identified party of the identified party in order than it is participated party of the identified party of the identified party of the identified party of the identified party or identified party of the identi	ctive bargaining agreement to which it is not e certain required contributions to applicable y expressly conditions its acceptance of and
	(Authorized Company Officer)
	(Company)

Exhibit B – Union Letter of Assent

(Date)	
To All Parties:	
In accordance with the terms and conditions this Union Letter of Assent hereby confirms that the terms and conditions of the Project Labor Agr Illinois Department of Transportation in connection	reement established and entered into by the
It is the understanding and intent of the Agreement shall pertain only to the identified P Contractor party to this PLA to become signatory to it is not otherwise a party in order that it may law applicable fringe benefit funds benefiting the under expressly acknowledges that such Contractor's agreement is limited to its work on the Project.	o a collective bargaining agreement to which wfully make certain required contributions to rsigned Union, the undersigned party hereby
	(Authorized Union Representative)
_	(Local)

STEEL COST ADJUSTMENT (BDE)

Effective: April 2, 2004 Revised: July 1, 2004

<u>Description</u>. At the bidder's option, a steel cost adjustment will be made to provide additional compensation to the Contractor or a credit to the Department for fluctuations in steel prices. The bidder must indicate on the attached form whether or not steel cost adjustments will be part of this contract. This attached form shall be submitted with the bid. Failure to submit the form shall make this contract exempt of steel cost adjustments.

<u>Types of Steel Products.</u> An adjustment will be made for fluctuations in the cost of steel used in the manufacture of the following items:

Metal Piling (excluding temporary sheet piling) Structural Steel Reinforcing Steel

Other steel materials such as dowel bars, tie bars, mesh reinforcement, guardrail, steel traffic signal and light poles, towers and mast arms, metal railings (excluding wire fence), frames and grates, and other miscellaneous items will be subject to a steel cost adjustment when the pay item they are used in has a contract value of \$10,000 or greater.

<u>Documentation</u>. Sufficient documentation shall be furnished to the Engineer to verify the following:

- (a) Evidence that increased or decreased steel costs have been passed on to the Contractor.
- (b) The dates and quantity of steel, in kg (lb), shipped from the mill to the fabricator.
- (c) The quantity of steel, in kg (lb), incorporated into the various items of work covered by this special provision. The Department reserves the right to verify submitted quantities.

Method of Adjustment. Steel cost adjustments will be computed as follows:

SCA = Q X D

Where: SCA = steel cost adjustment, in dollars

Q = quantity of steel incorporated into the work, in kg (lb)

D = price factor, in dollars per kg (lb)

 $D = CBP_M - CBP_L$

FAP Route 613 (US 34) Section (6CS, 26CS, 7)RS-2 & 8RS-5 Henry/Bureau Counties

Where: CBP_M = The average of the Consumer Buying Price indices for Shredded Auto Scrap (Chicago) and No. 1 Heavy Melt (Chicago) as published by the American Metal Market (AMM) for the day the steel is shipped from the mill. The indices will be converted from dollars per ton to dollars per kg (lb).

CBP_L = The average of the Consumer Buying Price indices for Shredded Auto Scrap (Chicago) and No. 1 Heavy Melt (Chicago) as published by the AMM for the day the contract is let. The indices will be converted from dollars per ton to dollars per kg (lb).

The unit masses (weights) of steel that will be used to calculate the steel cost adjustment for the various items are shown in the attached table.

No steel cost adjustment will be made for any products manufactured from steel having a mill shipping date prior to the letting date.

If the Contractor fails to provide the required documentation, the method of adjustment will be calculated as described above; however, the CBP_M will be based on the date the steel arrives at the job site. In this case, an adjustment will only be made when there is a decrease in steel costs.

<u>Basis of Payment</u>. Steel cost adjustments may be positive or negative but will only be made when there is a difference between the CBP_L and CBP_M in excess of five percent, as calculated by:

Percent Difference = $\{(CBP_L - CBP_M) \div CBP_L\} \times 100$

Steel cost adjustments will be calculated by the Engineer and will be paid or deducted when all other contract requirements for the steel items are satisfied. Adjustments will only be made for fluctuations in the cost of the steel as described herein. No adjustment will be made for changes in the cost of manufacturing, fabrication, shipping, storage, etc.

Attachment

Item	Unit Mass (Weight)
Metal Piling (excluding temporary sheet piling)	
Furnishing Metal Pile Shells 305 mm (12 in.), 3.80 mm (0.179 in.) wall thickness)	34 kg/m (23 lb/ft)
Furnishing Metal Pile Shells 305 mm (12 in.), 6.35 mm (0.250 in.) wall thickness)	48 kg/m (32 lb/ft)
Furnishing Metal Pile Shells 356 mm (14 in.), 6.35 mm (0.250 in.) wall thickness)	55 kg/m (37 lb/ft)
Other piling	See plans
Structural Steel	See plans for weights
Reinforcing Steel	See plans for weights
Dowel Bars and Tie Bars	3 kg (6 lb) each
Mesh Reinforcement	310 kg/sq m (63 lb/100 sq ft)
Guardrail	
Steel Plate Beam Guardrail, Type A w/steel posts	30 kg/m (20 lb/ft)
Steel Plate Beam Guardrail, Type B w/steel posts	45 kg/m (30 lb/ft)
Steel Plate Beam Guardrail, Types A and B w/wood posts	12 kg/m (8 lb/ft)
Steel Plate Beam Guardrail, Type 2	140 kg (305 lb) each
Steel Plate Beam Guardrail, Type 6	570 kg (1260 lb) each
Traffic Barrier Terminal, Type 1 Special (Tangent)	330 kg (730 lb) each
Traffic Barrier Terminal, Type 1 Special (Flared)	185 kg (410 lb) each
Steel Traffic Signal and Light Poles, Towers and Mast Arms	
Traffic Signal Post	16 kg/m (11 lb/ft)
Light Pole, Tenon Mount and Twin Mount, 9 m – 12 m (30 - 40 ft)	21 kg/m (14 lb/ft)
Light Pole, Tenon Mount and Twin Mount, 13.5 m – 16.5 m (45 - 55 ft)	31 kg/m (21 lb/ft)
Light Pole w/Mast Arm, 9 m – 15.2 m (30 - 50 ft)	19 kg/m (13 lb/ft)
Light Pole w/Mast Arm, 16.5 m – 18 m (55 - 60 ft)	28 kg/m (19 lb/ft)
Light Tower w/Luminaire Mount, 24 m – 33.5 m (80 - 110 ft)	46 kg/m (31 lb/ft)
Light Tower w/Luminaire Mount, 36.5 m – 42.5 m (120 - 140 ft)	97 kg/m (65 lb/ft)
Light Tower w/Luminaire Mount, 45.5 m – 48.5 m (150 - 160 ft)	119 kg/m (80 lb/ft)
Metal Railings (excluding wire fence)	
Steel Railing, Type SM	95 kg/m (64 lb/ft)
Steel Railing, Type S-1	58 kg/m (39 lb/ft)
Steel Railing, Type T-1	79 kg/m (53 lb/ft)
Steel Bridge Rail	77 kg/m (52 lb/ft)
Frames and Grates	
Frame	115 kg (250 lb)
Lids and Grates	70 kg (150 lb)

RETURN WITH BID

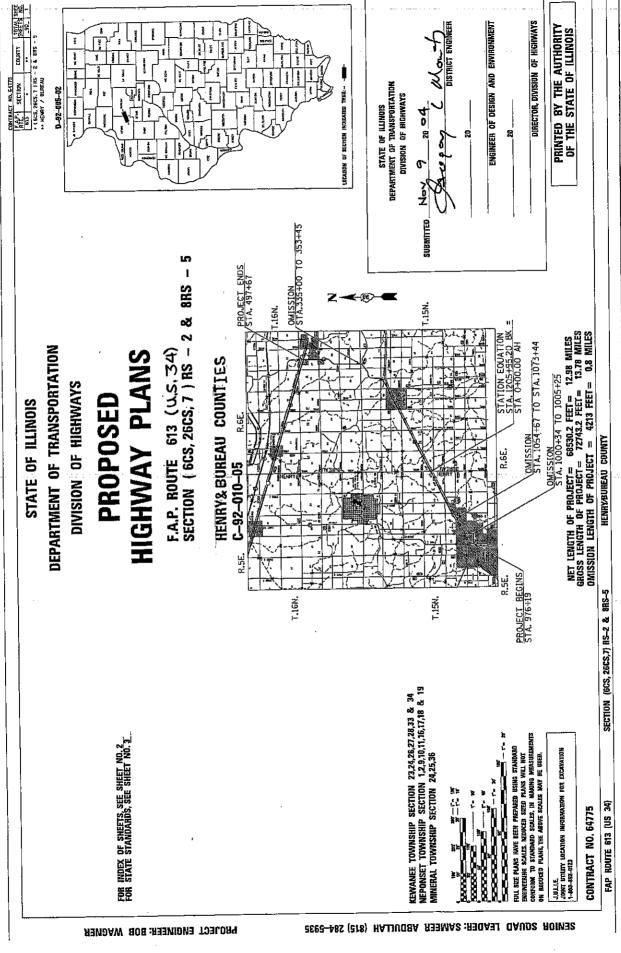
ILLINOIS DEPARTMENT OF TRANSPORTATION

OPTION FOR STEEL COST ADJUSTMENT

The bidder shall submit this form with his/her bid. Failure to submit the form shall make this contract exempt of steel cost adjustments. After award, this form, when submitted shall become part of the contract.

Contract No.:		_	
Company Name:			
Contractor's Option:	:		
Is your company optin	ig to include this spec	cial provision as pa	art of the contract plans?
Yes	□ No		
Signature:			Date:

80127



INDEX OF SHEETS

INDEX OF SHEETS

COVER SHEET

က	STATE STANDARDS
4 - 7	SUMMARY OF QUANTITIES
6 - 8	GENERAL NOTES
91 - 0	TYPICAL SECTIONS
7 - 24	SCHEDULE OF QUANTITIES
5	PAVEMENT MARKING DETAILS FOR OMISSION AT 2ND STREET AND EAST STREE
6 - 27	BITUMINOUS SCHEDULE
8 - 29	ENTRANCE SCHEDULE
0	PATCHING SCHEDULE HENRY COUNTY
_	PATCHING SCHEDULE BUREAU COUNTY

H

BITUMINOUS APPROACHES & MAILBOX RETURNS FOR TWO LIFT (3P) RESURFACING PROJECTS (47.2)

EROSION CONTROL DETAILS FOR SILT FENCE (29.2)

CONCRETE COLLARS FOR PIPE OR BOX CULVERT EXTENSIONS (33.1)

ROUGH GROOVED SURFACE SIGN (91.2)

86

87

85

24

SLOPED METAL END SECTIONS WITH GRATE (35.1)

TYPICAL PAVEMENT MARKINGS (41.1)

8

CATCH BASIN OR INLETS TO BE ADJUSTED OR RECONSTRUCTED (17.4A)

HORIZONTAL & VERTICAL CONTROL

MANHOLE SPECIAL PLAN VIEW

PLAN SHEETS

92

82 68

82

MANHOLES, SPECIAL MANHOLES, SPECIAL PAVEMENT PATCHING FOR BITUMINOUS SURFACED PAVEMENT (32.4)

DELINEATOR AND POST ORIENTATION (37.4)

BITUMINOUS SHOULDER (23.4A)

SUBGRADE REPLACEMENT (97.4)

ROUTE NO.	SEC.	COUNTY	TOTAL SHEET SHEETS NO.	뿛운
E.A.P. 613		HENRY/BUREAU	8	æ
		1 2/4/2 10/2 10/2 10/2 10/2 10/2 10/2 10/2 10		

STATE STANDARDS

ഗ
Ш
=
⊢
=
ᆮ
Z
1
\simeq
ַ
Ø
щ
0
œ
4
\geq
2
5
\leq
C
•

	_	_
캶	4	
TOTAL	90	
COUNTY	HENRY/BUREAU	CONTRACTS 64775
SEC.	4	5-28885-5
ROUTE NO.	F.A.P. 613	(6CS, 26CS, 71RS-28.8RS-

				Bureau County	Urban	Henry	Henry County
apo	-	_	Total	Rural	100%	Urban	Rural
o N	Item -	Units	Quantity	1000 Sta 0+00-	City Y060	1000 Sta 976+19-	1000 Sta 1116+00-
				Sta 497+67		Sta 1116+00	Sta 1205+95.20
20200520	EARTH EXCAVATION (WIDENING)	LNO	52	52			
20400800	FURNISHED EXCAVATION	cu yb	1391	233			1158
			-	j			
28000250	TEMPORARY EROSION CONTROL SEEDING	POUND	20	10			Q Q
40600200	BITUMINOUS MATERIALS (PRIME COAT)	NOT	122.0	83.3		23.8	14.9
20000							
40600300	AGGREGATE (PRIME COAT)	NOT	320	218		62	40
							;
40600895	CONSTRUCTING TEST STRIP	EACH	-				
4000000	DITINALIZACE DEMOVAL BLITT IOINT	SO YD	5981	4191		1194	596
4000080	BILDIMINOUS SURFACE REMOVAL - BOT SOINT	2	-	2		-	3
40600985	PORTLAND CEMENT CONCRETE SURFACE REMOVAL - BUTT JOINT	SQ YD	66	96			
40600990	TEMPORARY RAMP	SQ YD	2674	1388		1142	144
		Č	y 700	469.3		704	127.0
40601000	BITUMINOUS REPLACEMENT OVER PATCHES	20	A	404.3		- 1	121.3
40800040	INCIDENTAL BITUMINOUS SURFACING	TON	1538	1002		437	66
44000007	BITUMINOUS SURFACE REMOVAL 2"	SQYD	20,562	i.		20,562	
44000128	BITUMINOUS REMOVAL OVER PATCHES 7"	SQ YD	2522	1178.8		1023.9	326
				ļ			
44002000	CONCRETE CURB REMOVAL	FOOT	47			47	
44200180	PAVEMENT PATCHING, TYPE II, 15 INCH	SQ YD	75	36		25	4
44200184	PAVEMENT PATCHING, TYPE III, 15 INCH	SQ YD	30	15		10	2
		1	í	1		((
44200186	PAVEMENT PATCHING, TYPE IV, 15 INCH	SQ YD	20	25		16	9.0

SUMMARY OF QUANTITIES

SHEET NO.	5	
SHEETS	90	
COUNTY	HENRY/BUREAU	STEPS WITH A COMPANY OF THE PARTY OF THE PAR
SEC.	*	3 00000
ROUTE NO.	F.A.P. 613	SCOOP CELL SOLD COST

				Bureau County	Urban	Henry	Henry County
Code	Item	Units	Total Guantity	Rural 1000	100% City	Urban 1000	Rural 1000
Ö	rent :		(many)	Sta 0+00- Sta 497+67	, A060	Sta 976+19-	Sta 1116+00- Sta 1205+95.20
44300100	AREA REFLECTIVE CRACK CONTROL TREATMENT	SQYD	62,000	46,500		2000	10,500
48101200	AGGREGATE SHOULDERS, TYPE B	TON	12,894,3	9853.2		1367.7	1673.4
48202315	BITUMINOUS SHOULDERS, SUPERPAVE, 5-3/4"	SQ YD	1178	1178			
50104400	CONCRETE HEADWALL REMOVAL	ЕАСН	-				-
	CTULIN COMMENT INC.		*				
50105200	KEMOVE EXISTING CULVERTS	E AC	-	_			
542A0253	PIPE CULVERTS, CLASS A, TYPE 1 - 48"	FOOT	3				3
542D0220	PIPE CULVERTS, CLASS D, TYPE 1 - 15"	FOOT	56	56			
542D0241	PIPE CULVERTS, CLASS D, TYPE 1 - 36"	FOOT	7				-
542D0253	PIPE CULVERTS, CLASS D, TYPE 1 - 48"	F00T	ω				ω
54213450	END SECTIONS - 15"	FACH		0			
0040	בואם סבים ביים	ì	1	ı			-
54247190	GRATING FOR CONCRETE FLARED END SECTION - 48"	EACH		-			
56109210	WATER VALVES TO BE ADJUSTED	EACH	18		18		
60228400	MANHOLES, SPECIAL	EACH	-				-
60255800	MANHO! ES TO BE AD.II.STED WITH NEW TYPE 1 FRAME CLOSED LID	EACH	24		24		
					i		
60260100	INLETS TO BE ADJUSTED	EACH	22			22	
60600605	CONCRETE CURB, TYPE B	FOOT	81			81	
63000000	STEEL PLATE BEAM GUARD RAIL, TYPE A	FOOT	875	875			
00700700	י פקפא יין יאוסיקפס א דמעד יאואאמדד מקופסאים טוקדאפד	į		c			
69100159	I KAFFIO BAKKIEK I EKMINAL I YPE 1, SPECIAL (FLAKED.)	EACH	7	7			-

'n
Ш
\vdash
二
5
5
Þ
G
Ţ
0
\geq
œ
⋖
5
=
2
S

			<u>_</u>]	Bureau County	Urban	Henry	Henry County
Code No.	Item	Units	Total Quantity	Rural 1000 Sta 0+00-	700% City Y060	1000 Sta 976+19-	1000 Sta 1116+00-
		1	3	Sta 497+67		Sta 1116+00	Sta 1205+95.20
63200310	GUARD RAIL REMOVAL	5001	1301	8801			707
67000400	ENGINEER'S FIELD OFFICE, TYPE A	CAL MO	2	7			
67100100	MOBILIZATION	MUS 1	_	0.7			0.3
70100450	TRAFFIC CONTROL AND PROTECTION STANDARD 701201	LSUM	_	0.3			0.7
70100460	TRAFFIC CONTROL AND PROTECTION STANDARD 701306	MUS J	-	0.7			0.3
70100500	TRAFFIC CONTROL AND PROTECTION STANDARD 701326	T SUM	_	0.7			0.3
70100600	TRAFFIC CONTROL AND PROTECTION STANDARD 701336	L SUM	-	0.7			0.3
70102620	TRAFFIC CONTROL AND PROTECTION STANDARD 701501	MNS 7	-	0.7			0.3
70103815	TRAFFIC CONTROL SURVEILLANCE	CAL DAY	08	40		20	20
70300100	SHORT-TERM PAVEMENT MARKING	FOOT	19,523	12,811		3999.5	2712.5
70301000	WORK ZONE PAVEMENT MARKING REMOVAL	SQFI	2784,5	2025.3		457.9	301.3
78000200	THERMOPLASTIC PAVEMENT MARKING - LINE 4"	FOOT	12,844			12,844	
78000500	THERMOPLASTIC PAVEMENT MARKING - LINE 8"	FOOT	710	!		210	
78000600	THERMOPLASTIC PAVEMENT MARKING - LINE 12"	FOOT	6			26	
78000650	THERMOPLASTIC PAVEMENT MARKING - LINE 24"	FOOT	104			104	
78001110	PAINT PAVEMENT MARKING - LINE 4"	FOOT	402,568	111,994.5		267,441	23,132.5
78001140	PAINT PAVEMENT MARKING - LINE 8"	FOOT	108			108	
78100100	RAISED REFLECTIVE PAVEMENT MARKER	EACH	346	303		43	
				ļ			

SUMMARY OF QUANTITIES

		ļ			(90.5) 280.5) / J	The Court of the C	
				Bureau County	Urban	Henry	Henry County
opo		_	Total	Rural	100%	Urban	Rural
No.	ltem	Cnits	Quantity	1000 Sta 0+00-	City Y060	1000 Sta 976+19-	1000 Sta 1116+00-
				Sta 497+67		Sta 1116+00	Sta 1205+95.20
78200400	GUARD RAIL REFLECTORS	EACH		7			
78201000	TERMINAL MARKER - DIRECT APPLIED	EACH	2	2			_
						!	
78300200	RAISED REFLECTIVE PAVEMENT MARKER REMOVAL	EACH	285	242		43	
						İ	-
X0323973	SEDIMENT CONTROL, SILT FENCE	FOOT	587	279			308
X4066414	BITUMINOUS CONCRETE SURFACE COURSE, SUPERPAVE, MIX "C", N50	NOL	148	148	-		
XAOGGA2A	RITHMINOLIS CONCRETE SURFACE COURSE, SUPERPAVE, MIX "D", N50	NOT	16,784,4	11,452.4		3182	2150
1350001							
X4066735	LEVELING BINDER (HAND METHOD), SUPERPAVE N50	NOT	64,99	45.4		16.2	3.3
					ļ		
X4066765	LEVELING BINDER (MACHINE METHOD), SUPERPAVE, N50	NOT	11,189,5	7634.9		2121.7	1432.9
2 2 2 2 2 2 2 2 2 2 2 2 2 2 2 2 2 2 2 2		CX OS	155	76		51	28
Z00Z8415	GEOTECHNICAL REINTORCEMENT						
20028700	GRANULAR SUBGRADE REPLACEMENT	cu YD	26	13		80	ιĊ
70040345	DI OT CAD	DAY	6	9			3
20040313	+						
Z0048665	RAILROAD PROTECTIVE LIABILITY INSURANCE	LSUM	-	0.5			0.5
	-						
NGAURITA	SLOPED METAL END SECTION WITH GRATE, 36 INCH	EACH	2				2
PEN LENV	4—						
XD324856	SLOPED METAL END SECTION WITH GRATE, 48 INCH	EACH	1				-

SPECIALTY ITEMS

GENERAL NOTES

The final top 100 mm (four inches) of soil in any right-of-way area disturbed by the Contractor must be capabla of supporting vegetation. The soil must be from the A horizon (zero to 2' deep) of soil profiles of local soils.

The Contractor shall seed all disturbed areas within the project limits. Seeding Class 4 or 6 (modified) shall be used, except in front of properties where the grass will be moved, then use Seeding, Class 1 (modified). Class 6 (modified) shall be used on front slopes and ditch bottoms. Class 4 shall be used behind Type A gutter, on all backslopes and areas behind the backslope, and beyond the toe of front slope on fill sections without ditches. This work will be included in the contract unit price per Cubic Meter (Cubic Yard) for FURNISHED EXCAVATION.

Fertilizer shall be applied to all disturbed areas and incorporated into the seedbed prior to seeding or placement of sod at the rate specified in Sections 250 and 252 of the Standard Specifications. This work shall be included in the cost of FURNISHED EXCAVATION.

Mulch Method II shall be applied over all seeded areas. This shall be included in the cost of the FURNISHED. EXCAVATION. When mulch with emulaffied asphalt is applied, it will be the contractor's responsibility to cover or protect all traffic signs, guardrall and curbs. Any signs, guardrall or curbs which become covered with asphaltic material shall be cleaned by the Contractor at his own expense.

When laying out for patching, the minimum distance between new patches (saw cut to saw cut) shall be 4.6 m (15 feet). When patch spacing is less than 4.6 m (15 feet), the pavement between patches shall also be removed and

The minimum patch dimension for full-depth patches will be as shown on State Standard 442201.

The existing bluminous surface on private and commercial entrances shall be bladed off or milled and disposed of outside the project limits. The cost of the blading, milling, rolling, and disposaf is included in the contract unit price for INCIDENTAL BITUMINOUS SURFACING.

Milling machines on this project shall be capable of removing a layer of bituminous a minimum 12' wide and 1-1/2 inches in depth in a single pass, or using a 7' milling machine with electronic grade control.

The following Mixture Requirements are applicable for this project:

Mixture Uses(s):	Surface &	Level Binder	Bit, Repl. Over
	Incidental		Patches Add Binder
be:	PG 64-22	PG 64-22	PG:64-22
RAP%: (Max)	.15%	75%	25%
Design Air Voids	4.2 @ N50	4.2 @ N50	4.2 @ N50
Mixture Composition	IL 9.5 or 12.5	1. 9.5	11. 19.0
(Gradation Mixture)			
Friction Aggregate	q	N/A	A/A
20 Year ESAL	1.2		

The Contractor will be required to furnish 140 mm (5 1/2") high brass stendis as approved by the Engineer and install stationing at 250' Intervals. Stationing shall be placed on both lanes of 2-lane highways and on the outside lanes in both directions on 4-lane highways. The stations shall be placed 150 mm (6") inside the pavement marking edge so they can be read from the shoulder. This work will be included in the cost of the final pavement surface.

Reflective Crack Control shall be placed on the existing surface prior to any resurfacing, unless pavement is milled then it will be placed on the binder course.

b, Type B shall be included in th	
the location of Concrete Cur	contract unit price for CONCRETE CURB, TYPE B.

Henry/ Bureau

FAP 613 (6CS, 26CS, 7) (US 34) RS-2 & BRS-5 ED ROAD DIST, NO. 1 PURGES Contract #84775

If, during the grinding or resurfacing operations, the existing mailboxes become a hindrance, the Contractor shall be required to carefully remove and reinstall the mailboxes as directed by the Engineer. This work shall be included in the contract unit price for the INCIDENTAL BITUMINOUS SURFACING.

The proposed pipes for entrances and side roads shall be placed in line with the existing or proposed ditch line.

The frame and grate of the inlet to be adjusted at Station 1006+95, 13 foot right, shall be replaced. The new frame and grate is to be obtained from the City of Kewanes, contact Mike Furion at (309) 856-5986. This work shall be included in the contract unit price for INLETS TO BE ADJUSTED.

The new manthole lifs on this project shall have the word "STORM", "SANITARY", or "WATER" on the lift. The word to be used is noted on the plans, it will be the Contractor's responsibility to determine the word to be used on other lids not noted on the plans. No additional compensation will be allowed for this work.

All proposed manholes on this project shall be cast in place or precast. This work will be paid for at the contract unit price Each for MANHOLES, SPECIAL of the type and size specified.

Payement Marking shall be done according to Standard 780001, except as follows:

The distance between yellow no-passing lines shall be 200 mm (8"), not 180 mm (7") as shown in the detail of Typical Lane and Edge Lines. ÷

The cost of the removal of the existing bituminous shoulder as shown in the plans shall be included in the contract unit price for EARTH EXCAVATION (WIDENING).

The cost of miling the concrete patches located within the project limits shall be included in the contract unit price for BITUMINOUS SURFACE REMOVAL, 2".

All milling material resulting from milling the existing pavement shall be transported to the Langley Yard located at the interchange of IL 40 and I-80. The cost involved in conforming to this general note shall be included in the contract unit price for BITUMINOUS SURFACE REMOVAL, 2".

The Contractor shall be responsible for protecting utility property during construction operations as outlined in Article 107.31 of the Standard Specifications. A minimum of 48 hours advance notice is required for non-emergency work. The JULIE number is 800-892-0123. The following listed utilities located within the project limits or immediately adjacent to the project construction limits are members of JULIE:

Illinois Power Co. Insight Communications of Kewanee MCI World Com

SBC/Ameritech Telephone Co. Corn Belt Energy Corp. Following are the known utilities located within the project limits or immediately adjacent to the project construction limits which are not members of JULIE and should be notified individually by the contractor:

City of Kewanee

Mr. Dennis Schultz IDOT – Dist. 2 819 Depot Ave. Dixon, IL 61021 **SENERAL NOTES SHEET**

GENERAL NOTES

FAP 613 (6CS, 28CS, 7) Henry/ (US 34) RS-2 & BRS-5 Bureau FED ROUGH AS INJUSS PROPER Contract #84775

The Contractor shall be responsible for protecting utility property during construction operations as outlined in Article 107.31 of the Standard Specifications. A minimum of 48 hours advance notice is required for non-emergency work. The JULIE number is 800-892-0123. The following listed utilities located within the project construction limits are members of JULIE:

Verizon Illinois Power Co. Insight Communications of Kewanee MCI World Com

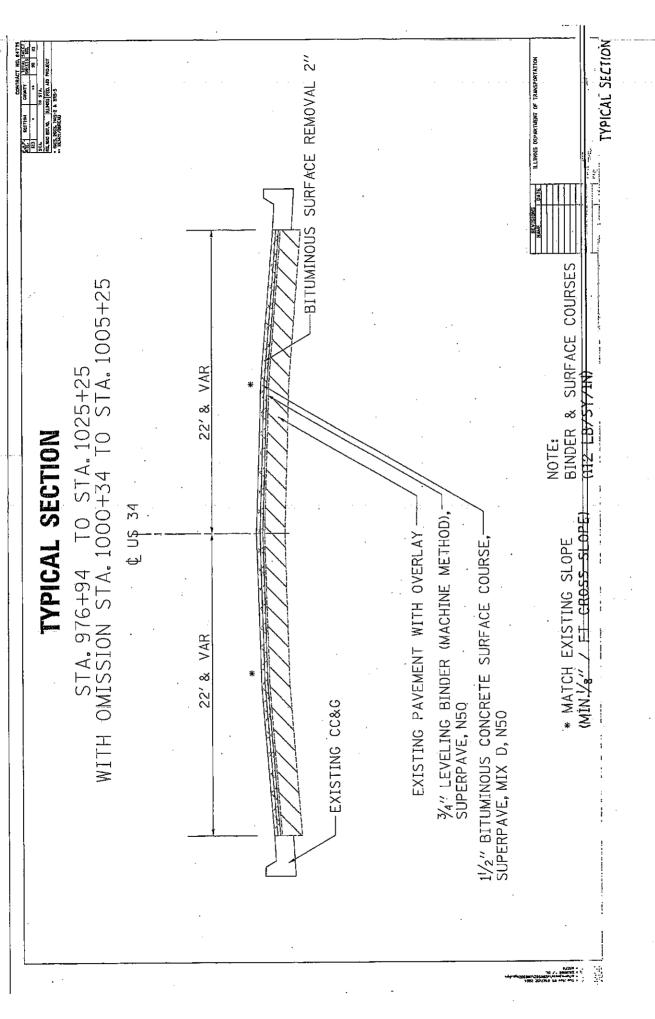
SBC/Ameritach Telephone Co. Com Belt Energy Corp. Mediacom City of Kewanee

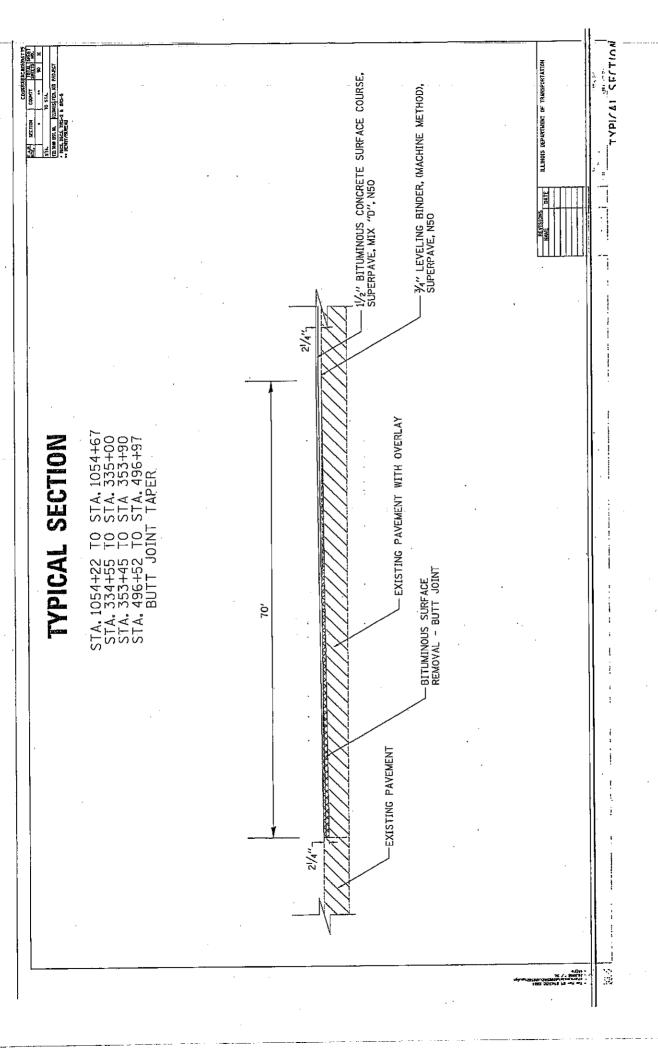
Following are the known utilities located within the project limits or immediately adjacent to the project construction limits which are not members of JULIE and should be notified Individually by the contractor:

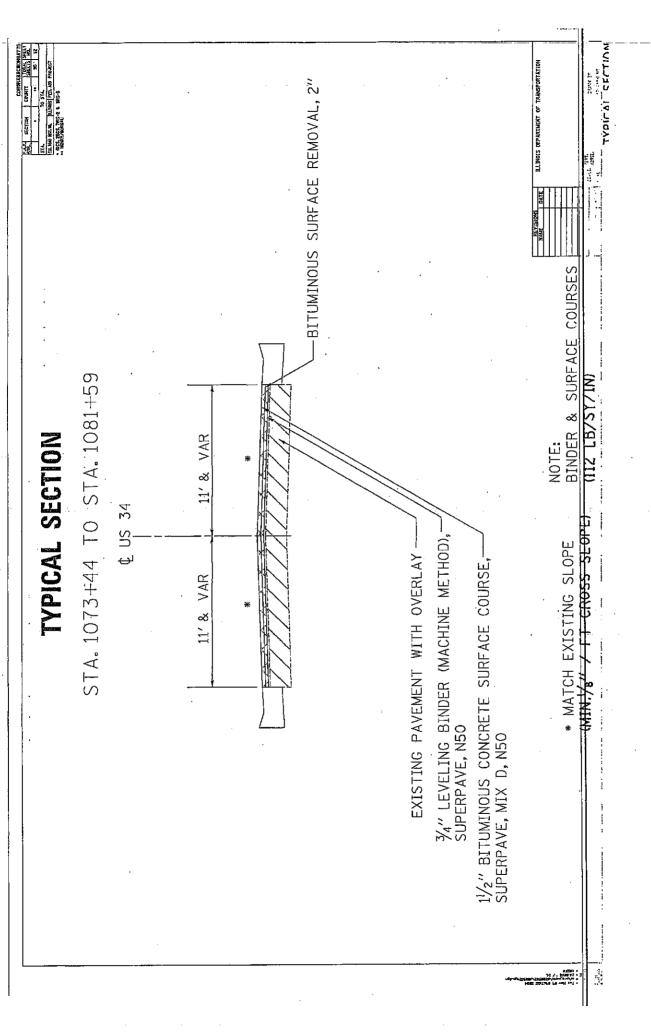
Mr. Dennis Schultz IDOT – Dist. 2 819 Depot Ave. Dixon, IL. 61021

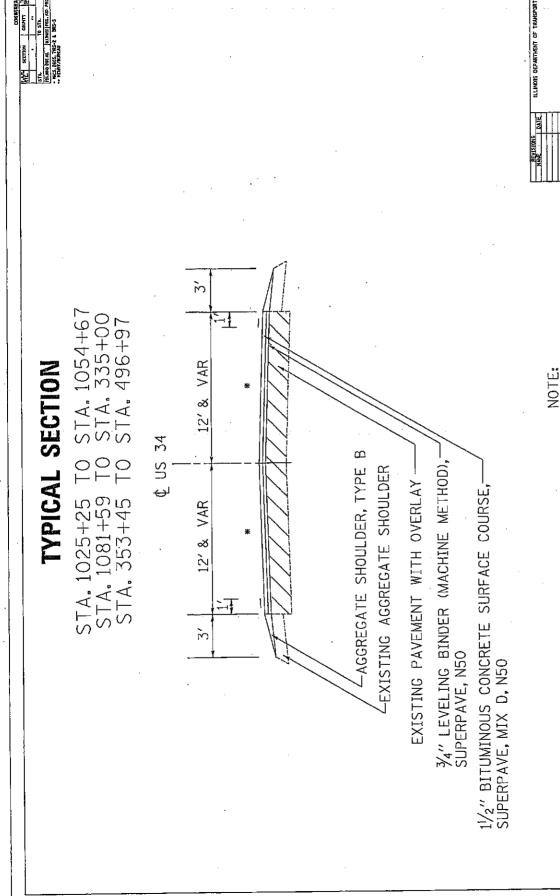
64775.gn

GENERAL NOTES SHEET 2







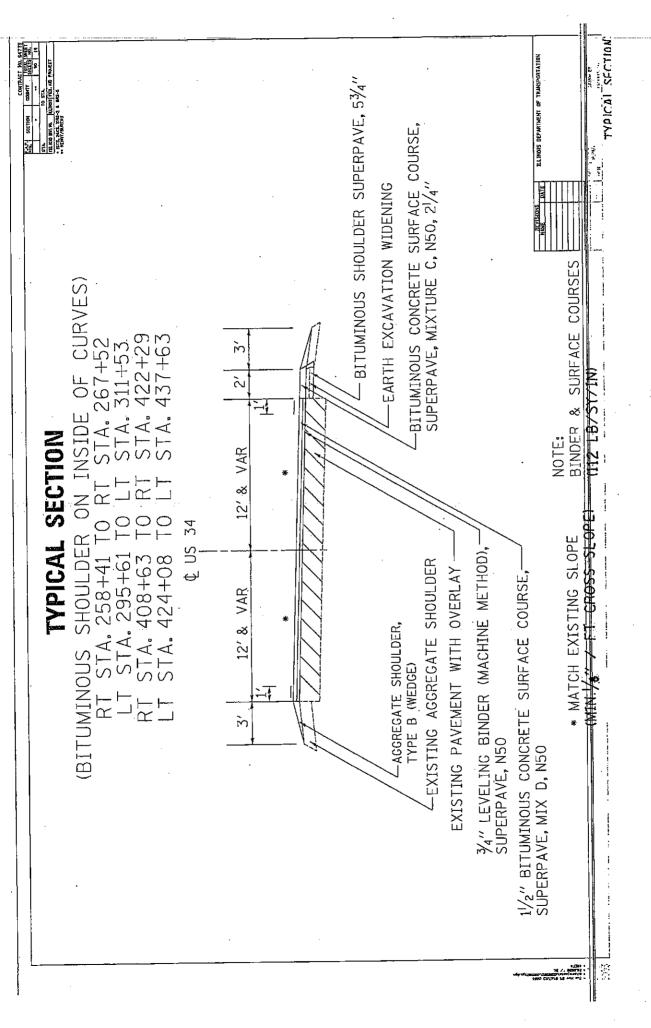


TVDICAL CECTION

SURFACE COURSES

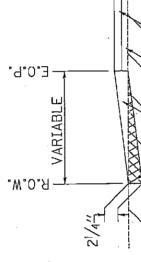
BINDER &

* MATCH EXISTING SLOPE



TYPICAL SECTION

TYPICAL TAPER SIDE ROADS



BITUMINOUS SURFACE REMOVAL-

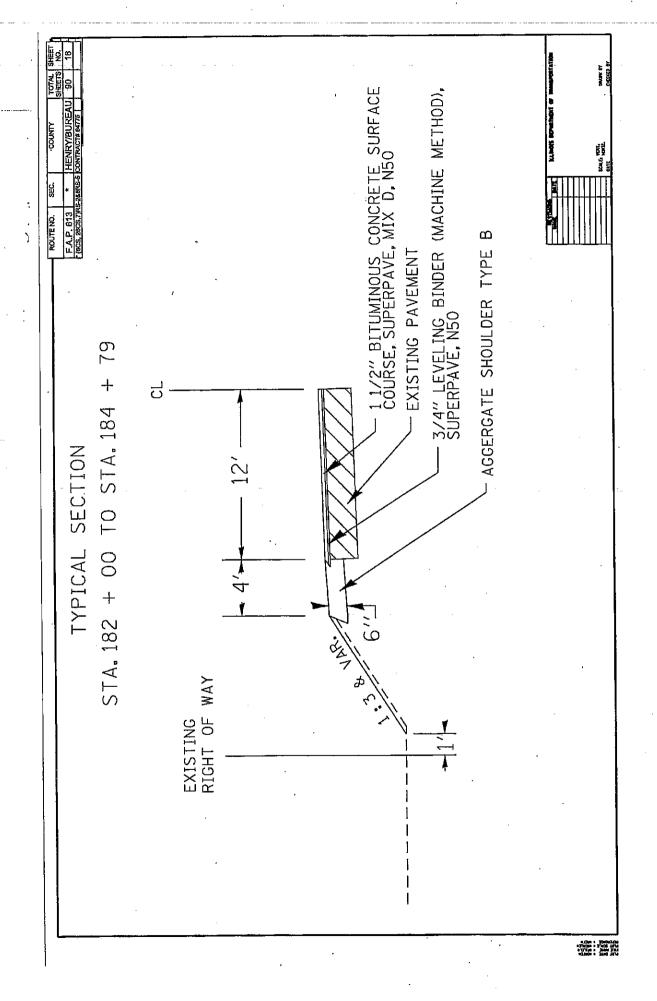
INCIDENTAL BITUMINOUS RESURFACING-

EXISTING PAVEMENT—34" LEVELING BINDER, (MACHINE METHOD),-SUPERPAVE, N50 (112 LBS./SQ.YD./INCH)

1/2" BITUMINOUS CONCRETE SURFACE COURSE, -SUPERPAVE, MIX D, N50 (112 LBS./SQ.YD./INCH)

TYPICAL SECTION

1.3



ROUTE NO.	SEC.	COUNTY	TOTAL SHEETS	SHEET
F.A.P. 613		HENRY/BUREAU	90	17
* (6CS, 26CS,7)R	S-248RS-5	CONTRACT# 64776		

20200520 EARTH EXCAVATION (WIDENING)

UNIT	<u>LOCATION</u>			
9.11	Lt Sta	258+41	-	267+52
15.92	Rt Sta	295+61	-	311+53
13.65	Rt Sta	408+63	-	422+28
13.55	Lt Sta	424+08	-	437+63
52.2	TOTAL			

FURNISHED EXCAVATION

	CU YD	LOCATION			
-	1158.0 233.0 1391	LT STA LT STA TOTAL	1116 + 00 182 + 00	-	1117 + 70 184 + 79

TEMPORARY EROSION CONTROL SEEDING

POUND	<u>LOCATION</u>			
10.0	LT STA	1116 + 00	-	1117 + 70
10.0	LT STA	182 + 00	-	184 + 79
20.00	TOTAL			

CONCRETE CURB REMOVAL

FOOT	LOCATION			
19	Rt Sta	1074 + 53	-	1074 + 72
28	Lt Sta	1074 + 07	-	1074 + 35
47 .				

62000 62000	Sta TOTAL	Various Location Through Out Job
SQ YD	<u>LOCATION</u>	

50104400 CONCRETE HEADWALL REMOVAL

EACH LOCATION

1.0 LT STA 1116 + 46

50105200 REMOVE EXISTING CULVERTS

EACH LOCATION

1.0 LT STA 184 + 78 - 185 + 17
TOTAL

54213450 END SECTIONS 15"

EACH LOCATION

1.0 LT STA 184 + 61 1.0 LT STA 185 + 17 2 TOTAL

54247190 GRATING FOR CONCRETE FLARED END SECTION 48"

EACH <u>LOCATION</u>

1.0 LT STA 183 + 75

542A0253 PIPE CULVERTS, CLASS A, TYPE 1 48"

FOOT LOCATION

3.0 LT STA 1116 + 46

542D0220 PIPE CULVERTS, CLASS D, TYPE 1 15"

FOOT LOCATION

<u>56.0</u> LT STA 184 + 78 - 185 + 17 **56 TOTAL**

542D0241 PIPE CULVERTS, CLASS D, TYPE 1 36"

FOOT LOCATION

11.0 LT STA 1116 + 46

542D0253 PIPE CULVERTS, CLASS D, TYPE 1 48"

FOOT LOCATION

8.0 LT STA 1116 + 46 TOTAL

ROUTE NO.	SEC.	COUNTY	TOTAL SHEETS	SHEET
F.A.P. 613		HENRY/BUREAU	90	19
(6CS, 26CS,7)R	S-288RS-5	CONTRACT# 84775		

56109210 WATER VALVES TO BE ADJUSTED

EACH	<u>LOCATION</u>		OFFSET
1	Lt Sta	976 + 57	17'
1	Rt Sta	977 + 24	19'
1	Rt Sta	977 + 90	21'
1	Rt Sta	978 + 54	20'
1	Rt Sta	978 + 57	20'
1	Lt Sta	979 + 17	19'
1	Lt Sta	979 + 40	20'
1	Lt Sta	979 ÷ 80	18'
1	Lt Sta	979 + 83	13'
1	Lt Sta	979 + 87	37'
1	Lt Sta	987 + 78	32'
1	Lt Sta	987 + 81	16'
1	Rt Sta	991 + 40	12'
1	Lt Sta	1010 + 24	30'
1	Rt Sta	1043 + 34	22'
1	Rt Sta	1051 + 81	49'
1	Rt Sta	1051 + 91	25'
1	Rt Sta	1051 + 95	25'
18	TOTAL		

60228400 MANHOLES, SPECIAL

EACH LOCATION

1.0 LT STA 1116 + 40 TOTAL

60255800 MANHOLES TO BE ADJUSTED WITH NEW TYPE 1 FRAME, CLOSED LID

EACH	LOCATION		OFFSET
1	Lt Sta	978+03	7'
1	Lt Sta	981+95	7' `
1	Sta	984+12	0'
1	Lt Sta	985+94	2'
1	Lt Sta	987+54	18'
1	Lt Sta	987+74	20'
1	Rt Sta	991+99	11'
1	Lt Sta	993+72	2'
1	Rt Sta	996+05	12'
1	Lt Sta	996+73	4'
1	Lt Sta	999+56	4'
1	Lt Sta	1006+45	4'
1	Rt Sta	1010+24	11'
1	Lt Sta	1010+35	7'
1	Lt Sta	1010+71	7'
1	Lt Sta	1015+40	8'
1	Rt Sta	1018+85	21'
1	Lt Sta	1018+91	22'
1	Lt Sta	1019+07	11'
1	Rt Sta	1019+07	18'
1	Lt Sta	1021+89	11'
1	Rt Sta	1022+06	19'
1	Rt Sta	1032+66	24'
1	Rt Sta	1037+02	24'
24	TOTAL		

	ROUTE NO.	SEC.	COUNTY	TOTAL SHEETS	SHEET NO.	
i	F.A.P. 613		HENRY/BUREAU	90	20	
	(6CS, 26CS,7)R	S-288RS-6	CONTRACT# 84775			l

60260100 INLETS TO BE ADJUSTED

EACH	LOCATION		<u>OFFSET</u>
1	Lt Sta	976 + 93	18'
1	Lt Sta	979 + 87	22'
1	Rt Sta	979 + 87	22'
1	Lt Sta	983 + 83	18'
1	Rt Sta	983 + 83	18'
1	Lt Sta	984 + 23	18'
1	Lt Sta	984 + 81	/ 14 '
1	Rt Sta	984 + 83	14'
1	Lt Sta	987 + 65	18¹
1	Lt Sta	991 + 56	18'
1	Rt Sta	991 + 56	18'
1	Lt Sta	991 + 96	18'
1	Lt Sta	996 + 88	13'
1	Rt Sta	996 + 88	13'
1	Rt Sta	1006 + 37	29'
[.] 1	Rt Sta	1006 + 72	27'
1	Rt Sta	1006 + 95	13'
. 1	Lt Sta	1006 + 97	11'
1	Rt Sta	1010 + 71	14'
1	Lt Sta	1010 + 71	10'
1	Lt Sta	1018 + 45	13'
1	Rt Sta	1018 + 43	14'
22	TOTAL		

60600605 CONCRETE CURB, TYPE B

FOOT	LOCATION			
30	Rt Sta	1074 + 53	-	1074 + 83
51	Lt Sta	1074 + 07	~	1074 + 58
81	TOTAL			

63000000 STEEL PLATE BEAM GUARD RAIL, TYPE A

FOOI	LOCATION			
875.0 875	RT STA TOTAL	483 + 61	-	492 + 36

63100169 TRAFFIC BARRIER TERMINAL TYPE 1, SPECIAL (FLARED)

EACH	LOCATION			
1.0	RT STA	483 + 11	-	483 + 61
1.0	RT STA	492 + 36	-	492 + 86
2	TOTAL			

ROUTE NO.	SEC.	COUNTY	TOTAL	SHEET NO.
F.A.P. 613	*	HENRY/BUREAU	90	21
(8CS, 26CS,7)R	S-2&8RS-5	CONTRACT# 64775		

63200310 GUARD RAIL REMOVAL

FOOT	LOCATION			
100	Lt Sta	1115 + 98	_	1116 + 76
102	Lt Sta	1117 + 17	_	1117 + 60
125	Lt Sta	183 + 15	_	184 + 39
974	Rt Sta	483 + 11	-	492 + 86
1301	TOTAL			

78000200 THERMOPLASTIC PAVEMENT MARKING - LINE 4"

FOOT	LOCATION				
605	Sta	976 + 19	_	1000 + 34	Yellow Skip Dash
289	Sta	1005 + 25	_	1016 + 79	Yellow Skip Dash
2422	Sta	1016 + 79	-	1028 + 90	Double Yellow
886	Sta	1028 + 90	-	1035 + 99	Yellow Solid
467	Sta	1035 + 99	-	1054 + 67	Yellow Skip Dash
7134	Lt & Rt Sta	1019 + 00	-	1054 + 67	White Edge Line
1041	Omitted	Refer to Pave	emer	nt Marking De	tail Sheet
12844	TOTAL				

78000500 THERMOPLASTIC PAVEMENT MARKING - LINE 8"

FOOT	<u>LOCATION</u>				
134	Lt & Rt Sta	976 + 48			White Cross Walk
60	Rt Sta	977 + 08	-	977 + 64	White Median
43	Rt Sta	1014 + 19			White Cross Walk
64	Lt & Rt Sta	1014 + 49			White Cross Walk
409	Omitted	Refer to Pave	emei	nt Marking De	
710	TOTAL			•	

78000600 THERMOPLASTIC PAVEMENT MARKING - LINE 12"

FOOT	LOCATION	•
39 58 97	Rt Sta Omission TOTAL	977 + 08 - 977 + 64 White Diagonals Refer to Pavement Marking Detail Sheet

78000650 THERMOPLASTIC PAVEMENT MARKING - LINE 24"

FOOT	LOCATION		
11	Rt Sta	1014 + 19	Stop Bar
93	Omission	Refer to Pavement Ma	arking Detail Sheet
104	TOTAL		-

ROUTE NO. SEC. COUNTY TOTAL	
ROUTE NO. SEC. COUNTY TOTAL SHE	三
SHEETS NO	J. 1.
F.A.P. 613 * HENRY/BUREAU 90 2	5
(6CS, 28CS,7)RS-288RS-5 CONTRACT# 64775	=-1

78001110 PAINT PAVEMENT MARKING - LINE 4" (2 COATS APPLIED

1721(17)	TWINE HALL THE PARTY IN	HO - LINE 4	•	(2 COA13	APPLIED)
FOOT	LOCATION				
252073	Lt & Rt Sta	1073 + 44	_	497 + 67	White Edge Line
12168	Lt & Rt Sta	1073 + 44		1103 + 86	Double Yellow
2760	Lt Sta	1103 + 86	Ū	1114 + 90	Solid Yellow, No Passing
1188	Lt & Rt Sta	1114 + 90	_	1117 + 87	Double Yellow
2638	Rt Sta	1117 + 87	_	1128 + 42	Solid Yellow, No Passing
12820	Lt & Rt Sta	1128 + 42	_	1160 + 47	Double Yellow
1863	Lt Sta	1160 + 47	_	1167 + 92	Solid Yellow, No Passing
397	Sta	1167 + 92	_	1175 + 86	Yellow Skip Dash
1938	Rt Sta	1175 + 86	-	1183 + 61	Solid Yellow, No Passing
2013	Lt Sta	1183 + 61	-	1191 + 66	Solid Yellow, No Passing
1172	Sta	1191 + 66	-	9 + 13	Yellow Skip Dash
6272	Rt Sta	9 + 13	-	16 + 61	Solid Yellow, No Passing
1048	Lt & Rt Sta	16 + 61	-	19 + 23	Double Yellow
2435	Lt Sta	19 + 23	-	28 + 97	Solid Yellow, No Passing
5576	Lt & Rt Sta	28 + 97	-	42 + 91	Double Yellow
1513	Lt Sta	42 + 91	-	48 + 96	Solid Yellow, No Passing
165	Sta	48 + 96	~	52 + 26	Yellow Skip Dash
1630	Rt Sta	52 + 26	-	58 + 78	Solid Yellow, No Passing
6052	Lt & Rt Sta	58 + 78	-	73 + 91	Double Yellow
2488	Lt Sta	73 + 91	-	83 + 86	Solid Yellow, No Passing
408	Sta	83 + 86	-	92 + 02	Yellow Skip Dash
1728	Rt Sta	92 + 02		98 + 83	Solid Yellow, No Passing
42	Sta	98 + 83	-	99 + 67	Yellow Skip Dash
2310	Lt Sta	99 + 67	*	108 + 91	Solid Yellow, No Passing
2363	Rt Sta	108 + 91	-	118 + 36	Solid Yellow, No Passing
1032	Lt & Rt Sta	118 + 36	-	120 + 94	Double Yellow
1953	Lt Sta	120 + 94	-	128 + 75	Solid Yellow, No Passing
1849 2170	Sta	128 + 75	-	165 + 73	Yellow Skip Dash
1944	Rt Sta Lt & Rt Sta	165 + 73 174 + 41	-	174 + 41	Solid Yellow, No Passing
1205	Lt Sta	179 + 27	_	179 + 27	Double Yellow
1809	Sta	184 + 09	_	184 + 09 220 + 27	Solid Yellow, No Passing
2300	Rt Sta	220 + 27	_	229 + 47	Yellow Skip Dash Solid Yellow, No Passing
43	Sta .	229 + 47		230 + 32	Yellow Skip Dash
1935	Lt Sta	230 + 32	-	238 + 06	Solid Yellow, No Passing
211	Sta	238 + 06	_	242 + 28	Yellow Skip Dash
2038	Rt Sta	242 + 28	_	250 + 43	Solid Yellow, No Passing
2088	Lt Sta	250 + 43	_	258 + 78	Solid Yellow, No Passing
921,	Sta	258 + 78	-	277 + 20	Yellow Skip Dash
2510	Rt Sta	277 + 20	-	287 + 24	Solid Yellow, No Passing
19104	Lt & Rt Sta	287 + 24		335 + 00	Double Yellow
1996	Lt & Rt Sta	353 + 45	-	358 + 44	Double Yellow
2533	Lt Sta	358 + 44	-	368 + 57	Solid Yellow, No Passing
529	Sta	368 + 57	-	379 + 15	Yellow Skip Dash
1743	Rt Sta	379 + 15	-	386 + 12	Solid Yellow, No Passing
1000	Lt & Rt Sta	386 + 12	-	388 + 62	Double Yellow
2910	Lt Sta	388 + 62	-	400 + 26	Solid Yellow, No Passing
4575	Sta	400 + 26	-	418 + 56	Yellow Skip Dash
2300	Rt Sta	418 + 56	-	427 + 76	Solid Yellow, No Passing
6916	Lt & Rt Sta	427 + 76	-	445 + 05	Double Yellow
3283	Lt Sta	445 + 05	-	458 + 18	Solid Yellow, No Passing
1149	Sta	458 + 18	-	481 + 15	Yellow Skip Dash
1910	Rt Sta	481 + 15	-	488 + 79	Solid Yellow, No Passing
3552	Lt & Rt Sta	488 + 79	-	497 + 67	Double Yellow
402568	TOTAL				•

ROUTE NO.	SEC.		TOTAL SHEETS	
F.A.P. 613	*	HENRY/BUREAU	90	23
* (6CS, 26CS,7)R	5-288RS-5	CONTRACT# 64775		

78001140 PAINT PAVEMENT MARKING - LINE 8"

FOOT LOCATION

108

108

1042+18

White Cross Walk

78100100 RAISED REFLECTIVE PAVEMENT MARKER

TOTAL

EACH LOCATION

43.0 303.0

1073 + 44 - 1107 + 84 255 + 90 - 497 + 67

346 TOTAL

78200400 GUARDRAIL REFLECTORS

EACH LOC

LOCATION

7.0 LT STA
7 TOTAL

483 + 61 - 492 + 36

78201000 TERMINAL MARKER - DIRECT APPLIED

EACH LOCATION

1.0 RT STA 483 + 11 1.0 RT STA 492 + 86 2 TOTAL

78300200 RAISED REFLECTIVE PAVEMENT MARKER REMOVAL

EACH LOCATION

43.0 1073 + 44 - 1107 + 84 242.0 255 + 90 - 497 + 67 285 TOTAL

X0323973 SEDIMENT CONTROL, SILT FENCE

FOOT LOCATION

167 LT STA 1115 + 50 - 1116 + 83

141 LT STA 1117 + 25 - 1117 + 83

279 LT STA 182 + 00 - 184 + 79

587 TOTAL

#2001278 SLOPED METAL END SECTION WITH GRATE, 36 INCH

EACH <u>LOCATION</u>

1.0 LT STA 1116 + 40 1.0 LT STA 1117 + 17 2 TOTAL

#2001279 SLOPED METAL END SECTION WITH GRATE, 48 INCH

- EACH LOCATION

1.0 LT STA 1116 + 40 TOTAL

SCHEDULE OF QUANTITIES

TOTAL SHEET	90 24	
COUNTY	HENRY/BUREAU	CONTRACT# 84775
SEC.		3-24.8RS-6
ROUTENO.	F.A.P. 613	1 (BCS, 2BCS, 7)R

78000600 THERMOPLASTIC PAVEMENT MARKING-12 INCH

LOCATION

SOUTH SIDE OF ISLAND (Diagonals - While) STA 100+41 to STA 101+20 (Median Diagonals -Yellow) E 2 2

TOTAL

78000200 THERMOPLASTIC PAVEMENT MARKING - 4 INCH

LOCATION

2ND STREET STA. 33+89 to STA. 35+55 (Double -Yellow) 332

78000650 THERMOPLASTIC PAVEMENT MARKING - 24 INCH

LOCATION

(Stopber - White) (Stopber - White)

ZND STREET RT, STA. 35+58 LT, STA. 36+30

EAST STREET
RT. STA. B9465
LT. STA. 100442
LT. STA. 10044645trum lane (Stopbar-While)

200

TOTAL

EAST STREET SOUTH SIDE OF ISLAND (Maile) STA, 109-41 to STA, 101-2D (Median -Yellow) STA, 101-2D to STA, 102-90 (Double -Yellow) 288

1661

78000500 THERMOPLASTIC PAVEMENT MARKING - 8 INCH

LOCATION

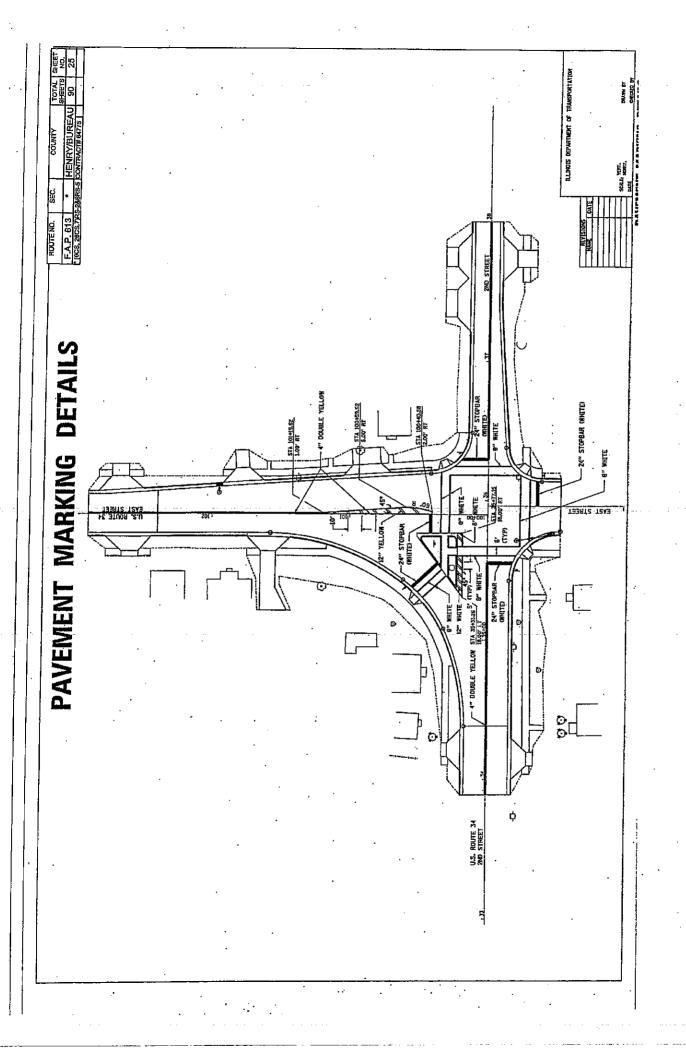
2ND STREET STA. 35464 STA. 36+22

(Crosswalk - While) (Crosswalk - While)

(Grosswalk - While) (Grosswalk - While) (Grosswalk - While) EAST STREET STA. 88+74 STA. 100+31 LT. STA. 100+40

TOTAL

DISTRICT NO. 2 DIXON
BRINGS
BRING
BRING
BRING
BRING
BRING
SOUR



| ROUTE NO. | SEC. | COUNTY | TOTAL SHEET | SHEETS | NO. | F.A.P. 613 | HENRY/BUREAU | 90 | 26 | SHEETS | SHEET

				;	40600200	BITUI	BITUMINOUS SCHEDULE	SCHE!		Achonory		and		į			
ncealca	Remarks	Length	Prop Sur Sur	Proposed Surface h Sg Yd	Materials Prime Coat Ton			Remp	treendental Bit Bit Surfacing	Bluminous Surface Removal 2	3-1/4* Agg Shidr, S	Shides, Superpease, 5-34"	Short W Texan P Payt Marking	Work Zone Bit Pevernant Su Marking Sup Removal Mix	Addisort Addisort Bit Conc Bit Conc R Surf Cse, Surf Cse, Superpaye, Nuc C, NSO Met D, NSO S	ASS SUBSTRANCE (AND SUBSTRANCE) (HM), NSO SUBSTRANCE (HM), NSO SUBSTRANC	X4056785 Leveling Binder, (MM), ISO Superpave, NEO
							\dagger		П				Н	H	2	2	uo
1005 + 25 - 1024 + 85		2415	A E Var	10009	2.7	120		Y		10009			968.0	100.3	-		
35 · 1054 •	WITEDECE	33003	1/2	Ш	22.5	13.6	677	77	1	07.94	9000	+	776.0	4.55			
4 - 1081 +	4	823	22 8 Var		£.	3.4		42		2281	151.8		246.9	27.7]"		
+ 0 - 335 +		3250	8 %		202	0.83	481	1	1	-	2203,0		3728,5	410.1	23		
5 - 497 +	wyTepers	14422	82	1	23.8	61.7	430	200		+	3539.0	989	10050.0	1105.5	F .	7B99.4	31.7 5332.9
	Ī			-1		\parallel							1	*	L		ĺ
		155		8	100	į	-	40	100	12		!					
		52	Var	81	0.1			8	1202	5 6			27	670	1	1	
	1			+									1,13	 	I		
		,				+				+			- 	-	ļ		
		12		2 2	8 8	3 3		8 2	9	90			2.7	60			
						-		3	100	8			2.7	68			
, , , , , , , , , , , , , , , , , , ,						F		-	l	-	1	1	+	+		1	
N. Lag		15	Var	80	0.05	0.1		8	9	2			1	1		+	
		\$		80	0.05	0.1		8	10	8	- 		27	a a	1	1	
				1	1	+	_		-	-				,			
		ļ	1		-					-	-						
		2	Var	OS C	0.05			8	9	90	<u> </u>		2.7	60	_		
		2	ļ	80	0.05	50	+	38	9	8		_	22	50			
			†	1		+	1	+				<u> </u>					
		¥	Vor	a	0.00	1	1		-			_					
		15	200	1		3 6				88	1	1	2.7	0.0			
				-	3	+	\mid	+	7	200	1	-	277	0.0			
			r		-	-	-	f		+	1		1	+			
		15	Var!	29	0.04	5		28	-	- 128	1						
,		52	Var	98	0.03	50	-	R	-			+	77.0	60	7		
		1		۲			H						-	1			
				-				Ц	L	L	_	-		l	l	-	
		Ç	Vac	78	6.03	1.0	-	53	7	25			27	80			
			1		-	$\frac{1}{1}$	\dagger	\dagger	+	-				L	-	_	
		15	Var	ā	0.04		+	Ş	1				4			_	
		2		3	1	-	1	3	8	202			2.7	8.0			
					-	-			+	-	1		1				
		\$	ζŒ	23	0,04	0.1		8	œ	62		-	27	90	 	1	
			1	†			_				-;		i	200	+		
		,		1			-						-		ļ	 	
	1	9	JR/	8	500	-	-	4	=	98			2.7	50			
		1	+	1	1		-						-		_		
		-	1		100	1	1	-						-			
			1	8	3	5		ę	7	E		-	2.7	6.9			
		ĺ			1	1	+	+	+		+						
		33	Var	101	7 4	5.0	l	-	1	1	1			-			
				+		1	1	2	5	1			8'0	20			
	whort long		ľ	l		┝	ļ	+	1	-	1			-			
		25	VBC	129	20	20	129	ž	14	+	9.0			,		-	_
			۲	-	-		-	-	-	-	2		-	2	1	-	
	Mark of a		_		- -	-		-		-		-	+			-	
		25	Var	133	2	٤	1	S							-		_
		ĺ	l		-	5				1	2		4.5	15			
	w/buft John						-				+		1	1		1	
		35	Yar	229	0.1	0.3	228	F	78		Ü				-		
		†							 	-	-		* i	3		1	
	William Own		1	-				H	-	-	-			-			
	†	22	N.	148	P. 1	0.21	116	25	(3)		4.6		4.5	1,6	-		
	and the state of	+		+	-			H			-						
	Wydrak ISIDi	187	1	-	1	-			1					 - 	-		[-
	j	3	A	3	100	0.2	143	\$	4		8.3		8.2	27	-	ļ	T
_			-	-	_	-	-	ſ	Ī					1			

.....

| FA.P. 613 | HENRY/BUREAU | 90 | 27 | (40.5), 28CS. | RE-28 |

Proposed Surface w/buft John w/but logit wbutt loint w/buff (pint wbutt john wbirt loint wbuff folnt White John w/butt Joint wbutt joint webitt loint w/buft John Wouth four w/butl loint whit fort w/bott loint

ENTRANCE SCHEDULE

						40600985	40600200	40600300	40800040
		·					,		
]		1	Pcc	Bit	Agg	Incidental
i .	Location	Domarka	Longth	Width	SaVa	Surface	Materials	Prime	Bituminous
į '	Location	Remarks	Length	vviditi	SqYd				
			1			Removal	Prime	Coat	Surfacing
						Butt-Joint_	Coat		
					• • • • • • • • • • • • • • • • • • • •	Sq Yd	Ton	Ton	Ton
2-Lane									
US 34			 		· · · ·				· · · · · · · · · · · · · · · · · · ·
	4005 - 05		40	420	400.0		0.44	0.3	24
Rt Sta	1025 + 25		12	130	188.0		0.11	0.3	21
Rt Sta	1026 + 83		8	8	13.0		0.01	0.0	2
Rt Sta	1027 + 17	PE	8	8	13.0	•	0.01	0.0	2
Rt Sta	1027 + 72	PE	8	8	13.0		0.01	0.0	2
Rt Sta	1029 + 18		8	8	13.0		0.01	0.0	2
Rt Sta	1029 + 47	PE	8	8	13.0		0.01	0.0	2
Rt Sta	1030 + 94		8	8	13.0		0.01	0.0	
Rt Sta	1031 + 59		8	8	13.0		0.01	0.0	
Rt Sta	1034 + 16		8	8	13.0		0.01	0.0	2
Rt Sta	1035 + 00		8	8	13.0		0.01	0.0	2
Rt Sta	1037 + 97	PE Parking	13	177	247.0	i i	0.14	0.4	28
Rt Sta	1039 + 49		8	8	13.0		0.01	0.0	2 2 2 2 2 2 2 2 2 2 2 2 2 2 2 2 2 2 2
Rt Sta	1040 + 35		8	8	13.0		0.01	0.0	2
Rt Sta	1041 + 9		8	8	13.0		0.01	0.0	
			8	8	13.0		0.01	0.0	2
Rt Sta									
Rt Sta	1046 + 14		8	8	13.0		0.01	0.0	2
Rt Sta	1046 + 92		8	8	13.0		0.01	0.0	2
Rt Sta	1049 + 13		19	272	374.0	•	0.21	0.6	42
Rt Sta	1054 + 1	CE	17	32	81.0		0.05	0.1	9
Rt Sta	1081 + 60		14	15	64.0		0.04	0.1	9
Lt Sta	1082 10				37.0		0.02	0.1	4
	1082 + 65		17	14	64.0		0.02	0.1	7
Rt Sta									
Lt Sta	1091 + 42		61	9	137.0		0.08	0.2	15
Lt Sta	1094 + 84		11	12	23.0		0.01	0.0	3 3 3 11
Lt Sta	1128 + 64	FE	12	12	30.0		0.02	0.0	3
Lt Sta	1134 + 76	FE	12	11	28.0		0.02	0.0	3
Lt Sta	1149 + 38		53	10	102.0		0.06	0.2	11
Lt Sta	1160 + 92		58	7	78.0		0.04	0.1	9
Rt Sta	1168 + 58		14	9	40.0		0.02	0.1	9 5
				15	23.0				3
Lt Sta	1175 + 79		9	15			0.01	0.0	
Rt Sta	1184 40				24.0		0.01	0.0	3
Lt Sta	1184 + 79		53	11	124.0		0.07	0.2	14
Lt Sta	1197 + 5	FE	11	16	28.0		0.02	0.0	3 14 3
	0 + 00								
Lt Sta	14 + 18		10	15	27.0	··	0.02	0.0	3
Lt Sta	30 + 00		11	19	27.0		0.02	0.0	3 3 3 22 10
	40 + 38		10	12	24.0		0.02	0.0	- 3
Lt Sta									3
Lt Sta	51 + 17		58	17	195.0		0.11	0.3	22
Lt Sta	69 + 26		58	12	91.0		0.05	0.1	10
Lt Sta	72 + 24	PE	58	14	135.0		0.08	0.2	15
Lt Sta	89 + 18		30	12	57.0		0.03	0.1	6
Rt Sta	95 + 86		19	14	69.0		0.04	0.1	6
Lt Sta	102 + 25		14	13	30.0		0.02	0.0	2
									3 10
Lt Sta	115 + 37		58	12	89.0		0.05	0.1	10
Lt Sta	136 + 22		17	7	36.0		0.02	0.1	4 17
Lt Sta	138 + 66		58	16	152.0		0.09	0.2	17
Rt Sta	139 + 15		18	14	44.0		0.03	0.1	5
II/LOID			18	15	64.0		0.04	0.1	7
	151 + 76					····	0.02		5
Rt Sta	151 + 76		1	I	7 4 11			1 11 1	
Rt Sta Lt Sta	152 + 79	MB	04	47	43.0			0.1	<u> </u>
Rt Sta Lt Sta Lt Sta	152 + 79 184 + 98	MB CE	21	17	56.0		0.03	0.1	6
Rt Sta Lt Sta Lt Sta Lt Sta	152 + 79 184 + 98 186 + 81	MB CE CE	21	62	56.0 206.0		0.03 0.12	0.1 0.3	23
Rt Sta Lt Sta Lt Sta	152 + 79 184 + 98	MB CE CE CE		62 26	56.0		0.03	0.1 0.3 0.2	6 23 15

ROUTE NO.	SEC.	COUNTY	TOTAL SHEETS	
F.A.P. 613		HENRY/BUREAU	90	29
(6CS, 26CS,7)R:	\$-28BRS-5	CONTRACT# 84775		

ENTRANCE SCHEDULE

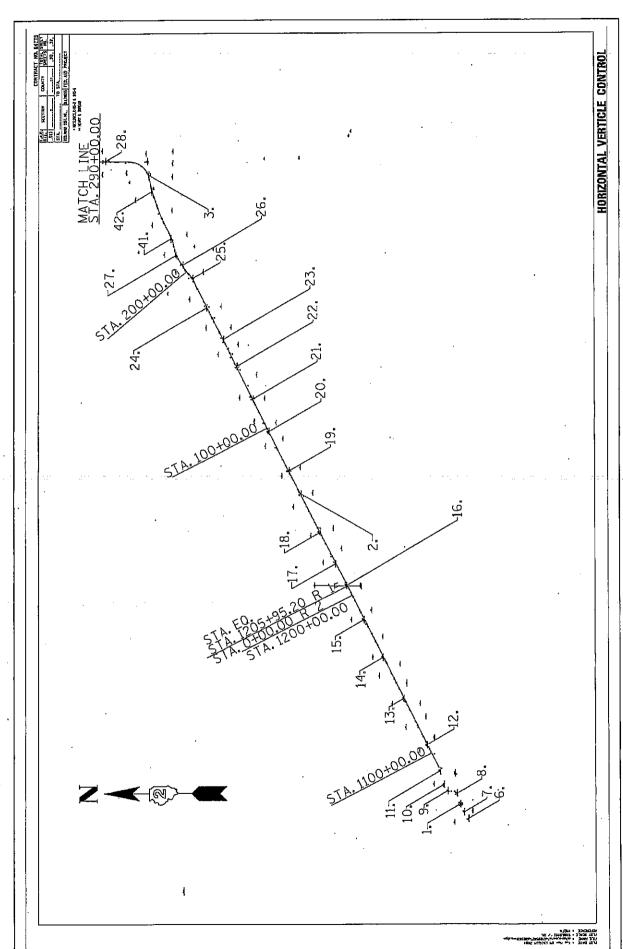
			,			40600985	40600200	40600300	40800040
. ,	ľ								
	,					Pcc	Bit	Agg	Incidental
	Location	Remarks	Length	Width	SqYd	Surface	Materials	Prime	Bituminous
1				ĺ		Removal	Prime	Coat	Surfacing
1.					l	Butt-Joint	Coat		
						Sq Yd	Ton	Ton	Ton
Lt Sta	206 + 42	CE	5	83	50.0	50.0	0.03	0.1	6
Rt Sta	206 + 70	CE	9	26	31.0		0.02	0.0	4
Lt Sta	208 + 43	CE	5	83	49.0	49.0	0.03	0.1	6
Rt Sta	208 + 87	CE	33	180	517.0		0.30	0.8	58
Rt Sta	212 + 50	PE	26	19	75.0		0.04	0.1	8
Lt Sta	213 + 58	CE	42	30	304.0		0.17	0.5	34
Rt Sta	235 + 61	FE	40	10	79.0		0.05	0.1	9
Rt Sta	249 + 12	<u> </u>	44	10	68.0		0.04	0.1	8
Lt Sta	274 + 38	FE	58	17	72.0		0.04	0.1	8
Rt Sta	275 + 00	FE	53	13	97.0		0.06	0.1	11
Rt Sta	276 + 59	PE	53	16	156.0		0.09	0.2	17
Lt Sta	280 + 23	PE	45	9	72.0		0.04	0.1	8
Rt Sta	280 + 61	MB			34.0		0.02	0.1	4
Rt Sta	286 + 47	FE	28	12	43.0		0.02	0.1	5
Lt Sta	288 + 70	FE	47	16	115.0	,	0.07	0.2	5 13
Rt Sta	311 + 94	FE	46	16	86.0		0.05	0.1	10
Rt Sta	313 + 58	· PE	46	12	101.0		0.06	0.2	11.
Lt Sta	313 + 58	PE	46	14	88.0		0.05	0.1	10
Lt Sta	316 + 28	FE	17	21	72.0	·	0.04	0.1	. 8
Rt Sta	316 + 86	PE	47	13	110.0		0.06	0.2	12
Lt Sta	317 + 18	PE	47	13	88.0		0.05	0.1	10
Rt Sta	317 + 77	PE	60	11	73.0		0.04	0.1	8
Rt Sta	330 + 9	FE	23	19	114.0		0.07	0.2	1 <u>3</u>
Lt Sta	366 + 15	FE	13	18	42.0		0.02	0.1	. 5
Rt Sta	367 + 91	FE	13	16	40.0		0.02	0.1	5
Lt Sta	371 + 9	FE	9	14	22.0	· · · · · · · · · · · · · · · · · · ·	0.01	0.0	8 13 5 5 2 2 3
Lt Sta	383 + 86	FE PE	11 28	10	24.0		0.01	0.0	3
Lt Sta Rt Sta	387 + 35 387 + 51	P⊑ MB	28	10	73.0		0.04	0.1	8
	391 + 35	PE	40	40	38.0 95.0		0.02	0.1	4
Lt Sta Lt Sta	399 + 60	FE FE	46 9	12 13			0.05	0.1	11
Rt Sta	400 + 00	FE FE	12	29	22.0		0.01	0.0	2
Lt Sta	407 + 69	FE	45	<u>29</u> 16	59.0 125.0		0.03	0.1 0.2	7
Rt Sta	407 + 78	FE	57	15	182.0				14
Lt Sta	412 + 95	FE	102	18	198.0		0.10 0.11	0.3 0.3	20
Lt Sta	419 + 00	FE	18	25	91.0		0.05	0.3	22
Rt Sta	419 + 11	FE	11	24	46.0	-	0.03	0.1	10
Lt Sta	430 + 56	FE	10	15	30.0		0.03	0.0	5 3 6
Rt Sta	430 + 80	FE	14	20	56.0		0.02	0.0	3
Rt Sta	471 + 00	FE	10	23	38.0		0.03		
Lt Sta	471 + 00	PE	38	11	66.0		0.02	0.1 0.1	7
Rt Sta	480 + 16	PE	32	10	72.0		0.04	0.1	8
Lt Sta	483 + 87	FE	32	11	53.0		0.04	0.1	6
	400 , 01	1	02		00.0		0.03	0.1	0
		Totals 2-Lane				99	4	11	822
		= EUIIC			<u> </u>	99	- 4	11	022

1.3 5,7,RS-2&BRS-5			<u>- जि</u>		1		<u> </u>	1				• 1							·_	_								- -	<u></u>		·	7	1			· "								···-		_	··· T·	_	_
(8CS, 28C	40601000	Bit. Panlaraman	Over Patches	17.9	13.4	40.3	13.4	17.2	13.4	13.4	13.4	24.9	29.3	9.8	29.3	9.8	8.2	40.4	200	8.9	8.2	18.8	8.2	8.2	8.2	8.2	8.2	10.6	9.5	6.7	40.7	12.5	7.9	6.7	7.9	7.9	6.7	10.2	7.9	10.2	7.9	6.7	7.9	7.9	4.0	4.0	4.0	4.0	
	44000128	Sif. Kemovai	-	44.0	34.2	1007	34.2	44.0	34.2	34.2	34.2	63.6	74.7	24.9	74.7	24.9	21.0	27.0	010	21.0	21.0	48.0	21.0	21.0	21.0	21.0	21.0	27.0	20.0	20.2	25.02	31.8	20.2	20.2	20.2	20.2	20.2	26.0	20.2	26.0	20.2	20.2	20.2	20.2	10.1	10.1	10.1	10.1	
11/08/04	00700	44200186 TYPE 4	RT LANE	\ \ \ \		48.9						29.3			26.7																												•						140.4
	777	44%	LT [A]	╀	-	48.9						29.3	35.6		44.4									•				-								_													158.2
NTY	70700	44200184 TYPE 3	RTLANE	<u> </u>				19.6														32.5		•																	-			-					6,6
PAVEMENT PATCHING HENRY COUNTY	AREA OF PATCHES	44	11,	19.6	_			19.6	_		1											22.5														_		::				_			-				61.6
IING HEN	AREA O	44200180 TVPF 2	RT LANE		14.7		14.7		L	14.7				10.7	1		0.0				0.6		0.6		0.6			12.0										_						8.7	8.7	8.7	8.7		405.4
IT PATCH		44	111,	2	14.7		14.7		14.1	14.7	14.7			10.7		70.	000	12.	9	6	9.0		0.6	9.6). 6	3.6	9.0	12.0	9 0	200	11.6	14.4	8.7	8.7	8.7	8.7	8.7	11.6	8.7	11.6	8.7	8.7	8.7	8.7					370.8
AVEMEN		TYPE 1	RT LANE			_																					-																						0.0
d			LTLA	8	9		9	8	9	3	3	2		9	201	011	0 4	200	0 (0	100	(C	5	6	2	(0)	70	9 0	0 "		9 9	0 00		9	9	9	9	9	8		8	9	9	9	9	7	(9		0'0
	LENGTH OF	<u>r</u>	RT LANE	/ICCE/								2 12									9									!			3 6												9	1	7		:
	LEK	<u> </u>	LT LANE	/Icacar								į			•	-														0 00												ı			25				
			REMARKS	22	22	77	22	22	22	22	22	22							13.5	13.5	13.5	13.5	13.5	13.5	13.5	13.5	13.5	19.5	44	13	13	13	13	13	13	13	13	13	13	13	13	13	13	13	13	13	13	13	TATOT
			STATION	977 + 93	1	+	+	+	+	985 + 70	+	29 + 56	1007 + 8	1008 + 1	1009 + 87	1024 + 30	1020 + 00	1032 + 10	+	1035 + 20	1038 + 32	+	039 + 85	+	+ -	1040 + 83	+ +	+ 4	- 4	1094 + 78	+	126 + 7	1138 + 74	+	+	4	1152 + 28	+	+		+	1170 + 85	1194 + 17	+	+	+	ļ	1203 + 16	

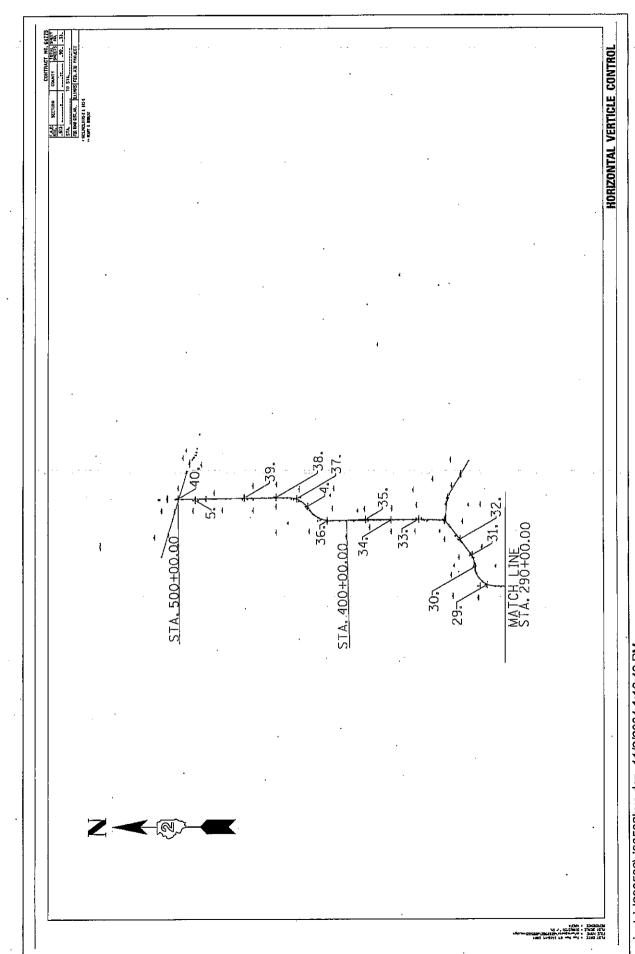
PAVEMENT PATCHING BUREAU COUNTY

REMARKS LT LANE F (LANE WIDTH) (feet) 12.5 6 12.5 6		ᅩᆫ	4420(TYP	+	0184 2E3	44200186 TYPE 4	ANE	Bit.Remova Over	Bit. Replacement
S LT LAN 12.5 (feet 12.5				_	27.1411	_	ANE	Total T	Vebige I et
TH) (feet 12.5	ינו סדו אונו	-	17 ANG	⊢		TINA	į	- DOLLAR	Over Datches
12.5	(feet)	\$ <u>\$</u>	(Ag (\$ (\$	(Vd²)	(_Z)	(ydz)	(ton)
12.5			3	65	Н			19.4	7.6
			8.3	8.3				19.4	7.6
12.5			8.3	8.3				19.4	7.6
12.5	9			8.3				9.7	3.8
12.5				8.3				9.7	3.8
12.5				8.3		-		9.7	3.8
12.5			-	8.3				9.7	3.8
12.5			8.3	8,3				19.4	9.7
12.5			11.	11				25.0	80.
12.5		_	8.3	8.3				19.4	7.6
12.5	6		8.3	8.3				19.4	7.6
12.5	6 6		8.3	8.3				19.4	1 7.6
12.5			8.3	8.3	_			19.4	7.6
12.5			8.3	8.3		-		19.4	9.2
12.5			α.	83				19.4	7.6
100			6.0	000				709	27
0.71			0.0	200				1 1	
C.21				5.3				9.7	3.0
12.5	9			8,3				9.7	3.8
12,5				8,3				7.6	3.8
12.5			8.3	8.3				19.4	7.6
12.5		8		1.1				12.5	4.9
12.5						97.B	97.B	5.85	200
12.5			6.8	23				10.4	7.6
7.5			2 0					100	2.5
C 1			000	200				4,0	
6.2			E.0.	13.9				30.0	
12.5	8	-	11.1	11.1				25.0	9.8
12.5			8.3	8.3				19.4	
12.5	8		11.1	11.1				25.0	9,8
12,5	12				16.7			18.1	
12.5		9		8.3				2.6	3.8
12.5	ā	-	7.4	111				25.0	
200								25	
0.21	0			000	1			7.6	
C.21	9		0.3	2.3				9.4	
12.5	7		-	13.9	_			15.3	6.0
12.5	9	_	8.3		_			9.7	3.8
12,5	9		8,3	8.3				19.4	
19.5	8		111	411				25.0	
40 8				48.7	7 46 7			26.4	
2 2	7 6		200	000				9	
C.21	01.01		200	13.8			0	000	12.0
C'71	2		O.O				6.72	20.00	
12.5			;	55.				7.6	
12.5	R		11.1	11:1				D'07	9.6
12.5	7	_					27.8	29.2	
12.5	9 9		8.3	8.3				19.4	7.6
12.5	9			8,3				9.7	3.8
12.5	9		,	6.3				16	3.8
12.5				8.8				7.6	3.8
19.5						292	29.2	61.1	24.0
19 5	76					27.8	27.B	5 8 3	200
12.5	27		-	11.1	_			12.5	4.9
	35.5					49.3		50.7	19.9
	9			60				7.6	9.6
12.5			111	111	-			25.0	9.6
12.5	4		B.3	7.7				22.2	8.7
12 5		-	41.1		20.8			34.7	13.6
11			_	410.4	167 542	134.0	1403		
TOTAL			7111			274.3	1	1178.8	4623
CA CO STRUCTURE OF THE CONTRACT OF THE CONTRAC	5	3			0.00	100	2 6	200	

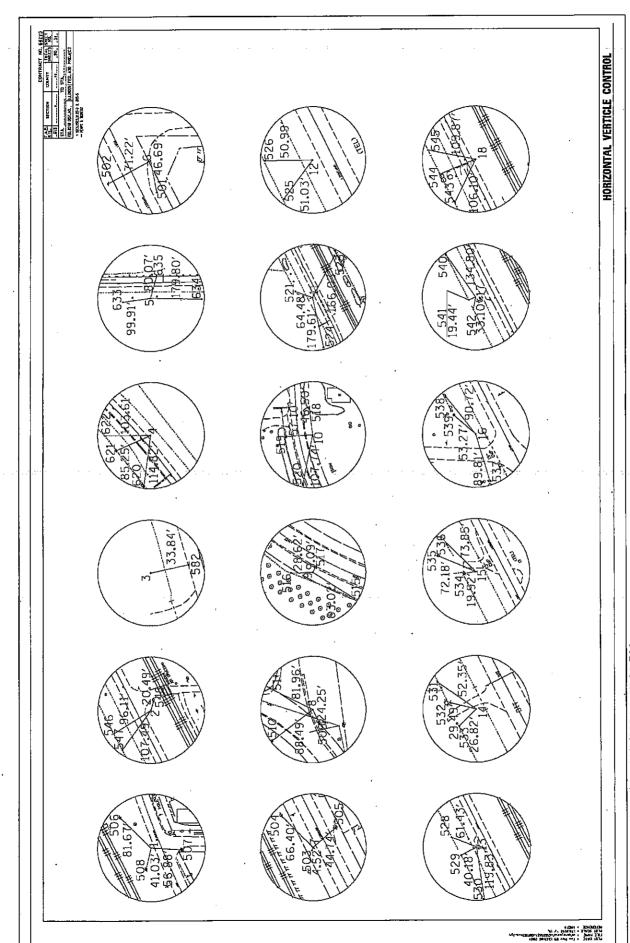
SHEET	31	
TOTAL	06	
COUNTY	HENRY/BUREAU	100 to 10
SEC.		1
ROUTE NO.	F.A.P. 613	



...\projects\d200502\d00502hvc.dgn 11/9/2004 1:16:39 PM



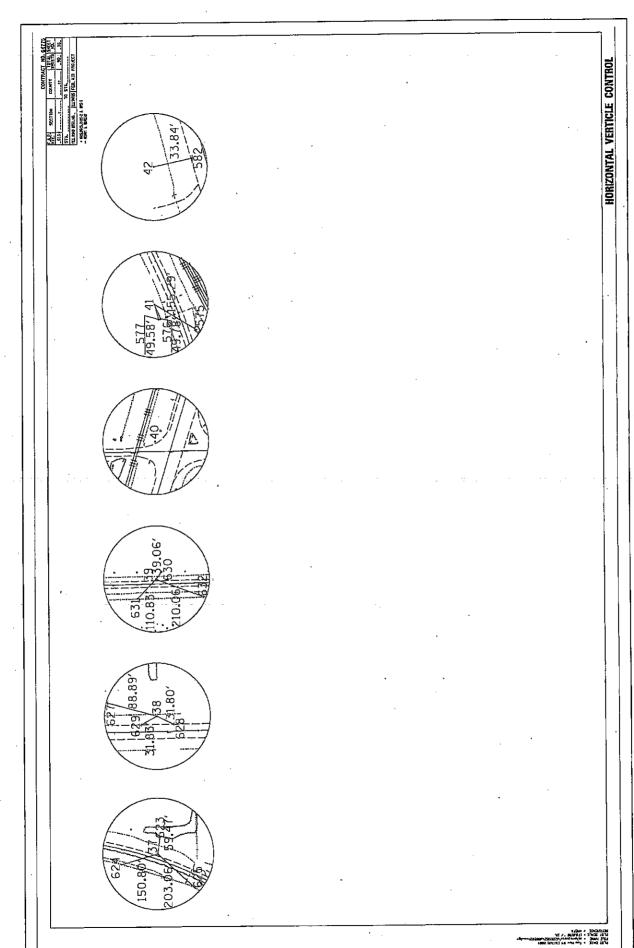
...\projects\d200502\d00502hvc.dgn 11/9/2004 1:16:49 PM



...\projects\d200502\d00502hvc.dgn 11/9/2004 1:17:06 PM

...\projects\d200502\d00502hvc.dgn 11/9/2004 1:17:14 PM

1985 bistoli PS and wit a 2100 libys Staffstelledulated paper 2 3600 2.00 Mi N. Braunt a 25000 tips attent a 2500 tips



...\projects\d200502\d00502hvc.dgn 11/9/2004 1:17:21 PM

DS-NETWORK MONUMENT, DISK	17 '719E.2h	£196,12+64S	PEWBU	00,9930	2403943.8420	0557,5368891	15655729
DS-NETWORK MONDMENT DISK	TJ'ITSE.03	2201,87+0SS	₽Σwan	0378.058	2401286,5680	0218.6381831	09622159
GPS CONTROL POINT, PIN	27,1856, RT	6269°86+656	₽£wa⊓ :	0501.176	2410619,9790	1710430,2010	651106
GPS CONTROL POINT, PIN	19,5968° RT	9666,35+536	PEWan	0858,107	2410658.4160	0£85,707,8071	861106
CPS CONTROL POINT, PIN	TR 'PT 32,3S	6648°SZ+446	ÞΣWΘU	743,6830	2410689,3530	OLEE.TOEPOTI	2+I106
орѕ соитвос Ројит, Рји	ZO.5494' RT	432+64.0611	ŀΣwe⊓	732,0210	2410615,3390	0288.747.8051	951105
сея соитяоц Розит, Рзи	ZS*2SZS. LT	. 91ZS*99+01b	₽£wan	0698,2SY	D807.h8E60hS	1701991,5330	SPITOS
GPS CONTROL POINT, PIN	19.5303' RT	71T8.PT+88E	₽£wan	751,5360	2409442,5010	0512.8eT98a1	903144
ора соитное рогит, Рти	20.4335' LT	2702,50+PTE	₽ΣWƏU	749,4200	0107.1092045	0792,3258691	501143
GPS CONTROL POINT, PIN	19.8075' RT	3597.42+825	₽Σwe⊓	0703,587	2409450.4130	1696748.3330	201145
GPS CONTROL POINT, PIN	15.6923° RT	330+6211236	₽£wan	812,6390	DTS0.02E80PS	0727.3744631	901140
CPS CONTROL POINT, PIN	78787 RT	319+74.8663	PEWan	841,4660	2407416-0500	0877,1875,291	651106
сея соитвог Ројит, Рім	19,9886, RT	312+90,7847	₽Σwen	845,2840	0206,257,3020	1693594,9240	951106
CPS CONTROL POINT, PIN	19.6835° LT	Z159*11+00£	₽ΣWe∩	0225.12B	0562.8572015	1692941,0860	121106
6PS CONTROL POINT, PIN	79.8747.LS	7552.23+3BS	₽£Wan.	0820.018	2405660.2220	1691601,5440	951106
CPS CONTROL POINT, PIN	TJ '23,96.5S	\$189*06+01Z	P£W9U	0655.628	2400349-9330	0229,0127891	551106
GPS CONTROL POINT, PIN	TR '2216.83	504+56,5049	₽£wa∩	0462.TS8	0025,508925	05TS.881T831	251106
CPS CONTROL POINT, PIN	ZI.0254' RT	9111706+661	₽£wən	824.6120	0110,5200625	1686633.0200	121106
се соитког рогит, ети	ZO,5954" LT	176+44.2102	₽£wen,	0219,618	2357383,5290	0568-8585831	901130
CPS CONTROL POINT, PIN	19.7163' RT	1551-71+951	PEW91	0557.418	2395594,0800	0985.2884891	901129
GPS CONTROL POINT, PIN	23.4168' RT	138+94,3303	PEWen	0551,218	2394060.1430	0761,1014831	821106
CPS CONTROL POINT, PIN	TA 'PTes.25	118+32,4069	PEWBU	0242.608	235222.0730	1683166,8380	421106
(444 2,1104 70421104 000							
GPS CONTROL POINT, PIN	21°6628° RT	9618.28+76	PEWON	01-07-508	2390393,6300	0627.0452881	921106
она соитвоц Розит, Рім	19.0530.81	72+82,4935	PEWBU	0109*818	2388163,1180	1681110,9090	901125
GPS. CONTROL POINT, PIN	19.8929' RT	8818,62+55	PEWOR-	0765,118	2384695,1020	0927,1256781	901124
сея соитвог Ротит, Ріи	1J '8518.EP	14+29-2221	PEWOU	0838.918	2382913.2250	1678521,7650	901123
CPS CONTROL POINT, PIN	17,4694,14	PTSE,88+0	λξwen	816-6200	2381689,9000	0250.5091791	901122
GPS CONTROL POINT, PIN	TJ '8887.8h	8806,11+4811	PEWON	809*8240	DF25.037975S	0265.7169781	121106
бРЅ СОИТЯОЬ РОІИТ, РІИ	40.8642° LT	1160+82,2553	₽£wen	0099*618	0287.213TTES	0028,8282731	901120
GPS CONTROL POINT, PIN	25,3611° LT	08¢0*99+b¢II	PCW9D	821-2000	0116.68521ES	0806,5234781	901119
орѕ соитког Роїит, Рій	17.928F.02	1105+31.7325	₽£₩8U	0820.728	0628.27252	0128,8626721	811106
GPS CONTROL POINT, PIN	71.47.CZ	9153.5948901	PEWBN	834.8310	SATISI6.2410	072564.952731	711106
CPS CONTROL POINT, PIN	79.3650' RT	1080+90,1228	PEWBU	827.9220	2370458,1780	0012.1225781	911105
GPS CONTROL POINT, PIN	Z0,2500' LT	PTP8.T2+3T01	₽£₩aл	0F3T-S18	2370096.8800	1672120-1110	311105
GPS CONTROL POINT, PIN	12,6888° RT	STEP.IE+IT01	₽£we⊓	808,2530	0781,186932	0582,8031731	511106
CPS CONTROL POINT, PIN	TJ 'ETIL.91	1029+93.8375	₽Σwan	833,7180	0262.7028825	0671208,6640	211106
CPS CONTROL POINT, PIN	73.7407.SE	5055,924,2801	₽£we⊓	830,1020	2368543,5200	OBB6,2380731	111106
БРЅ СОЙТВОL РОТИТ, РТИ	T1.2171.22	483+83*6336	PEWBI	703.0260	0852,7420145	0289.0799071	45106
CPS CONTROL POINT, PIN	18.6686' RT	4S2+04*1484	₽£W9U	0561.351	2410185-0150	0878,9115,071	59106
CPS CONTROL POINT, PIN	22.0500' RT	259+12,4143	P.ΣW⊕Π	0227.367	2404892,7930	1689142-8150	05106
GPS CONTROL POINT, PIN	29.9343° RT	6961.05+85	PEWOU	0298,808	0828.2783865	0978,6460891	PS106
GPS CONTROL POINT, PIN	18,4860' LT	1064+88,4433	PEWBD	0875.ES8	5269352,2860	OZST.TSPITAI	80103
HID THING INGTINGS 200	1 JULY 01			1			

CONTRACT NO. 69125 COMMY 3024, SWEET SPECIS NO. 30. 30.

...\projects\d200502\d00502hvc.dgn 11/9/2004 1:17:53 PM

1734 - 200124 174 / Giller - 200124 175 / Giller - 200124 176 / Congress - 200124 177 / Congress - 200124 177 / Congress - 200124

HORIZONTAL VERTICLE CONTROL

Beginning chain NEW34 desarlption Curve 1380 P.L. Storion 1024+56.7669 N 1,669,572,3689 E 2,365,723,0843 Debto = 5.77,33,3224" (RT) Degree = 16- 4<u>5</u>',32,3681" Course from 1370 to PC 1380 0, 08' 59,2156" Dist 2,012,0987' Point 1370 N 1,667,350,9401 E 2,365,717,2770 Sto 1002+35,3306 Point 5 N 1,667,351,0076 E 2,363,070,6717 Sta 975+88,7252 Course from 5 to 1370 90* 00′ 05,2553″ Dist 2,646,6054′ Curve Data = 357.0572"

Chain NEW34 controlns:

135 CRT 3850 CUR 60340 60200 CUR 60350 CUR 60360 1004 200 1009 210 1014 136
1 1022 1025 1028 1028 1031 1034 CLR 20 230 CUR 240 CUR 250 CUR 260 CUR 270 CUR
2850 CUR 300 CUR 300 CUR 310 CUR 320 330 CUR 340 CUR 350 1037 CUR 170200 CUR 370
1040 CUR 380 CUR 390 CUR 1200 CUR 1210 CUR 1220 CUR 1240 CUR 1250 104
3 1260 CUR 1210 111 172 111 172 111 172 CUR 1250 CUR 1250 CUR 1250 CUR 1250 104-

Mid. Ord. = 50,3160' P.G.; Stoffon 1025-47,4232 N 1,669,363,0319 E 2,365,722,5370 P.T.; Stoffon 1026-423,1037 N 1,669,367,05H E 2,365,909,7860 C.C. N 1,669,362,1382 E 2,366,064,4167

Course from PT 1380 to PC 60340 63• 06′32.5366″ Dist 3,728.1207

Curve Data

Curve 60340 Pt.I. Stefator 1065+89,7669 N 1,671,461,1491 E 2,369,447,5295 Pt.Ic = 14 = 55'12,1790" (RT) .C. Steffen 1063451,2244 N 1,671,353,2578 71, Steffen 1068+25,6103 N 1,671,510,5264 .C. N 1,669,728,5129 E 2,370,058,7386 Chord = 473,0457'

Course from PT 60340 to 60200 78* 01′44,8935″ Dist 254.2098 Point 60200 N 1,671,563,3531 E 2,369,929,5659 5tg 1070+79,8201 Course from 60200 ÷o PC 60350 17∗ 52′36,3225″ Dist 488,4416″

50.3	TD. Std. 685.10., LLI tens FEO. Am PROCEET	+ E.S. E. 1978 CT					•			-	-															•										HORIZONTAL VERTICLE CONTROL	
Curve Data	Curve 240 DI Santian 105484 7386 N 1506 698 1838 F 9 200 197 817		ongent = 229,675?* Length = 456,3293*	Radius = 1,625,1115' External = 16,1497'	Long Chord = 454,8314'	P.C. 51010 13344.5630 N 1,686,585,0275 E 2,398,922.6614 P.T. 51010 18840.8921 N 1,686,844 3555 F 2 309,995,3128	2,398,191,9906	Course from PT 240 to PC 250 47- 11'33.3134" Dist 91.2358'	Curve Data	Curve 250 D1 Cention Solution in 1 cap one on the annex money		Tongert = 200,0340' Tongert = 400,0340' Tongert = 400,0340'	Rodius 1,948,2861' Friend 11,74277'	Long Chird = 397,97587	P.C. Station 2019-02,1279 N 1,686,906,3535 E 2,399,363,2472 PT Station 2019-02,1279 N 1,685,906,3535 E 2,399,363,2472	2871,782,004,	Course from PT 250 to PC 260 58* 55' 00,5590" Dist 582,1068'	Curve Data	Curve 260 P.I. Stotion 211+73,5524 N 1,687,596,1546 E 2,400,428,7557		Tongent = 190,6467' Length = 377,7383'	Radius = 1,130,1344′ External = 15,9649′	9830	P.C. Station 203+82,9056 N 1,687,497,7271 E 2,400,265,4823 P.T. Station 213+60,6439 N 1,687,635,5837 E 2,400,615,2806	2,400,843,0535	Course from PT 260 to PC 270 78• 03'50,7057" Dist 360.7170'	Curve Dota	Curve 270 P.f. Station 219+95,0363 N 1,687,766,7871 E 2,401,235,9571	Defta = 15* 12* 00.3856** (LT) Degree = 2* 47* 36.3648**	Tangent = 273.5754' Length = 544.1369'	Radlus = 2,051,0872' External = 18,1776'	Long Chord = 542.5426' Wid Drd = 18 0179'	P.C. Storton 277-21,3609 N 1,887,710,1862 E 2,400,968,1987 P.T. Storton 222-455,4978 N 1,587,891,6117 E 2,401,479,5080	.,400,543.99	Course from PT 270 to PC 280 62• 51 50,3192" Dist 520,5515'	HORIZON	
	End Region 1	Equality of a restriction link - 510 changeon with	Point 1360 N 1,677,834,3125 E 2,381,659,3538 Sta 0+00,0000	Course from 1360 to 1022 63* 06′20,2158″ Dist 4,403,7125′	Point 1022 N 1,679.826,3200 E 2,385,586,7690 Sta 44+03,7125	Course from 1022 to 1026 63* 07*10.4621" 01st 2,901,1123	Point 1026 N 1,681,138,0000 E 2,388,174,4220 Sto 73+04,8248	Course from 1026 to 1028 63. 04'19.5146" Dist 1,499.0954	Point 1028 N 1,681,816,8940 E 2,389,510,9810 Sta 88+03,9202	Course from 1028 to 1029 63. 04'55,5921" Dist. 999,7743'	Point 1029 N 1,682,269,5050 E 2,390,402,4360 Sta 98+03,6945	Course from 1029 to 1031 63* 05'42,8383" Dist 1,898,5615'	Point 1031 N 1,683,128,6210 E 2,392,095,4970 Sta 117+02,2560.	Course from 1031 to 1034 63. 03' 02.7589" Dist 3,803,4372'	Point 1034 N 1,684,852,3420 E 2,395,485,9130 Sto 155+05,6932	Course from 1034 to PC 220 62• 52°54,0431″ Dis† 1,258,8358′	Curve Data	Durve 220 P.L. Station 169447,5667 N 1,685,509,7456 E 2,396,769,1976	RTJ	Tangent = 183,0377* Length = 366,0710*	Radius = 30,641,2456' External = 0.5467'	Long Chord = 366,0586' Wid. Ord. = 0.5467'	P.C. Storion 187484.5250 N.L.685.426.1565 E 2,396.606.3613 P.T. Storion 171430.6000 N.L.685.591.3833 E 2,396.333.0209	2,410,599,5027	Caurse from PT 220 to 230 63* 30'4,9321" Dist 1,745.3740'	Point 230 N 1,686,369,8478 E 2,338,495,1744 Sto 188+75,9740	Course from 230 to PC 240 63* 16′52,1895" Dist 478,5890'										-

57A. TO 57A.	- 100 (1 to 6			-	: .		
Curve Bata	Curve 320 P.I. Station 256-62,3988 N 1,689,339,54 E 2,405,620,5523 Deta = 75-82' 22,3464" (T) Degree = 4-85' 42,415" Tongent = 887,415" Tongent = 181,2956 Length = 1,511,2956 Externol=303,5458 Externol=303,5458 Externol=303,5458 P.C. Station 25749,4197 N 1,589,124,1440 E 2,404,759,0938 P.C. Station 27749,41133 N 1,590,227,4900 E 2,405,627,8576 C.C. N 1,590,256,395 E 2,404,480,852	Course from PT 320 to 330 Or 28'31,2585" Dist 1,112,2752' Point 330 N 1,691,339,7269 E 2,405,637,0954 5ta 284+03,9884 Course from 330 to 6C 340 Or 18'05,9726" Dist 1,128,7361' Curve Dota	Durve 340 P.I. Startion 305-412,1538 N 1.693,447,8630 E 2,405,648,1947 Detro = 81.05 '38,3205' (RT) Detro = 5 '00' 21,9528'' Tonger = 15 '00' 21,9528'' Tonger = 15 '20.2415' Rodin = 1,445,519' Rodin = 1,445,519' Rodin = 1,484,519' Rodin = 1,484,519' Rodin = 1,484,519'	Mid. Ord. = 724,3399° P.D. Storion 2954-27,7246 N 1,692,468,4474 E 2,405,643,0381 P.D. Storion 3114-52,9561 N 1,693,594,1097 E 2,405,616,6438 C.C. N 1,692,462,4216 E 2,405,787,5913 COURSE From PT 340 to PC 350 81 - 24' 45,2931" Dist 379,5350'	Curve 350 P.1. Syrtion 318+16.8932 N.1.693,693,2446 E 2,401,273,1179 Deta = 28 00' 45,0546" (L7) Degree = 5 01' 32,4533" Length = 2267,3814 Redus = 1,440,0599 Redus = 1,440,0599 Redus = 54,5334 Long the 2,53,73874 Long the 2,53,73874	Mid. Ord. = 33,8948' P.C. Storfon 315-425-6021 N 1,693,650,7813 E 2,405,991,3249 P.C. Storfon 315-425-6021 N 1,693,862,7994 E 2,407,501,4242 P.I. Storfon 316-99,8895 N 1,693,862,7994 E 2,407,501,4242 C.C. N 1,694,778,0602 E 2,405,821,6932 Course From PT 350 to 1037 53* 24*00.2384" Dist 905,1038' Point 1037 N 1,694,402,4440 E 2,408,228,0580 510 329+94,9933	Course from 10sf to PC (UZDO 55* US DI.38UJ* UIST (30.bill)
-	• • • • • • • • • • • • • • • • • • • •		e in e	37 - 212 -	·		
Curve Data	Curve 280 P.1, Storion 2304-51,5318 N 1,588,250,1254 E 2,402,179,0204 Delto = 3-34'41,8880" (RT) Degree = 0-40' C 26,3156" Degree = 0-40' C 26,3156" Tongent = 255,4026" Length = 530,7326" Rodius = 8,493,0514" Externol = 4,434" Long Chord = 530,703" Mid. Ord. = 4,434" Long Chord = 530,703" Ref. Ord. = 4,434" Long Chord = 530,703" Ref. Ord. = 2,403,434" C.C. N 1,680,565,5088 E 2,405,415,2161	Course from PT 280 to PC 290 66- 26'32.2072" Dist 29,7351' Curve Data Curve 290 P.1.Station 256+438740 Data = 2-85'19.8026" RT1 Degree = 0-29'14.8896" RT1	Longth = 58.4894 Rodus = 11.55.47755 Rodus = 11.55.47755 External = 3.8817 Mid, Ord, = 3.8804 Pt. Strillon 239.446.5769 N 1,688.368.1158 E 2,402,449,6340 Pt. Strillon 239.445.059 N 1,688.588,172 E 2,403,004,1734 C.C. N 1,671,792,8395 E 2,407,060,5684	Course from PT 290 to PC 300 69• 24'52.0096" Dist 196.2098' Curve Data Curve 300 P.1. Styrlon 24.463.764 N 1,688,741,9562 E 2,403,400.8453 Data = 2* 13'11.053" (RT)	Dag-ee = 0. 27.5178 Length = 454.9786 Radius = 11.743.8174 Externol = 2.2037 Long Chord = 454.9501' Wid. Ord. = 2.2033 P.C. Stortion 244-41.2467 N. LeBB.A31.5432 E. 2.403.187.8549 R. Stortion 245-96.2253 N. LeBB.A31.5432 E. 2.403.187.8549	Course from PT 300 to PC 310 71• 38° 03,0735° Dist 68,9657' Curve 310 P.I. Syation 248+16.0701 N 1,688,914,4208 E 2,403,920,3274 Defra = 4 • 19° 39,1281' (RT) Degree = 0. 517,46,3842'' Tonoent = 250,873'	Length = 501,5)97 Regular = 6.800,0287 External = 4.1318 Long Chord = 501,4005' Mid. Out = 4.1318 F.C. Stothon 246-45,1909 P.T. Stothon 246-45,1909 C.C. N 1,682,533,5597 E 2,405,774,3859 C.C. N 1,682,533,5597 E 2,405,774,3859

Course from PT 310 to PC 320 75* 57' 42,2016" Dist 613,7091'

HORIZONTAL VERTICLE CONTROL

Curve Data	Curve Dato	S1x, 10 S1x,
		FEA.FOURTHOL. RUNDES FED. AID PROJECT
P.L. STORION 34433,8655 N 1.695,268,9211 E 2.409,384,2903 Delta = 5D= 557 3D,4759" (LT) Delta = 5D= 557 3D,4759" (LT) Inngerie = 749.10,381!" Inngerie = 743,2265" Inngerie = 74,2265"	Curve 390 Curve 390 FI. Stortion 376+42,3536 Deline = 1 • 14' 56,9557" (LT) Degree = 0 • 25' 92,1277" Tongent = 14,43700 Length = 284,7887" Length = 284,7887	100 mm (100 mm)
Reducts = 1.283.765 Long Chyord = 1.283.765 Lud on the answer of the a	Kadus = 13,293,1651 Externed 0,7195 Long Chord = 285,7227'	
M.G. Stritton 135-kt09 P.G. Stritton 135-k5.656 N 1,694,840,5854 E 2,409,412,0467 P.T. Strition 350-k58.8215 N 1,695,992,6421 E 2,409,412,0467 C.C. N 1,696,040,9327 E 2,407,913,1797	Mio, Dro, = 0, 491,4937 N 1,598,420,8149 E 2,409,424,0824 P.C. Stotlon 374+97,4221 N 1,698,720,5243 E 2,409,426,8603 C.C. N 1,598,593,1056 E 2,396,131,7072	
Course from PT 70200 to PC 3TO 2* 13′ 37.5544″ Dist 222,5046′	Course from PT 390 to PC 1200 3594 55′29,6400″ Dist 385,0763′	
Curve Data	Curve Data	
Curve 370 P.1. Station 356+50,7374 N 1,696,574,1109 E 2,409,435,0488 Decrees - N 26, 78 8998"	Curve 1200 P.I. Stotion 381+99.8561 N 1,699,123,1579 E 2,409,426.3200 Delta = 0-191,1356,"(RT)	
Tongent = 369.413. Length = 1336.289 Rodlus = 13,172.451' External = 5,179	Tongers = 27.5517 Longers = 57.5517 Rodlus = 9.73.91Y Externel = 0.0385	
Long Chord = 718.5222' MLG, Drd. = 5,1759' P.C. Stration 352-481,256 N 1,696,204,3786 E 2,409,420,5933 P.T. Stration 350-49,3550 N 1,596,943,4614 E 2,409,426,6938 C.C. N 1,695,716,8614 E 2,396,286,7990	Lino Chard = 55111/ Mid. Ord. = 0.0385' P.C. Statlon 381+72.3004 N 1,699,095,6023 . E 2,409,426,3562 P.T. Statlon 389-277,416 N 1,699,150,1135 E 2,409,426,4377 C.C. N 1,699,108,5468 E 2,409,500,3388	
Course from PT 370 to 1840 359 00 514172" Dist 126.5913'	Course from PT 1200 to PC 1210 D• 14'40.8967" Dist 123.6495'	
Point 1040 N 1,697,070,0400 E 2,403,426,5160 Sta 361+46,5463	Curve Data	
Course from 1040 to PC 380 359• 00′51,4172" Dist 538,5022′	11 1 1 1 1 1 1 1 1 1 1 1 1 1 1 1 1 1 1	
Curve Data	F.t. STOTION 305+15.15.14 N 1,633,436,4365 E 2,403,42(1,666 Delta - 593'32,3038" (LT) Decree - 0-18'08,5049"	
Curvé 380 P.I. Storion 36945.5121 N 1,697,868,8875 E 2,409,412,7713* Debto = 2, 09:35,7419**	Tangent = 164,0963' Langth = 288,1844' Radlus = 18,493,561' F***Farne	
Tongent = 260,4556' Length = 520,8656'	1,1803'	
Acolive = 15,817,8480' Externol= 2,4546' Lipo Chord = 5,20,8347' Und Orea = 2,4447'	P.C. Stration 284-81,061; N. I.593,274,3617 E. 2,409,478,966 P.T. Stration 384-192,455 N. I.599,602,5389 E. 2,409,425,5255 C.C. N. I.699,355,2866 E. 2,390,477,7705	
P.C. Stathon 366-485.0485 N 1.697-608,4625 E 2,409,417,2521 P.T. Stathon 372-405,3141 N 1,699,129,2965 E 2,409,418,1081 C.C. N 1,697,846,1732 E 2,423,233,0952	Course from PT 1210 to PC 1220 359• 15′ 08,5929″ Dist 190,6208′	
Course from PT 380 to PC 390 I• 10′26,5957″ Dist 291,5196′		

908 85415; FB -of - 3162 70.4 - 4286 - 3262 70.4 - 4286 70.4

HORIZONTAL VERTICLE CONTROL

...\projects\d200502\d00502hvc.dgn 11/9/2004 1:18:31 PM

L. Station 424-08.9047 N 1,703,074,7051 E 2,410,098,4437 1, Station 437-63,2416 N 1,704,245,0758 E 2,410,673,9396 1, N 1,704,220,8883 E 2,409,245,3028 HORIZONTAL VERTICLE CONTROL

POT, PK NA)L	1,0106° LT	0721.18+262	₽£wa∩	0018.818	Q688,19801PS	1710165,4300	STI
POT, PK NAIL	'0000.0	490+55,4260	PEwon	OESP, IOT	SAIGEOS.1450	0>41.8528011	171
POT, PK NAIL	.0000.0	ELEB.TB+PTP	h5wen	0511,862	2410611,2810	0682,6946071	OTE
POT, PK NAIL .	0,0000,0	6313.EE+5Th	P£wen	0£02,S93	2410613.6600	06/6.1158011	691
POT, PK NAIL	0,0000.0	462+93.7468	PEwen	700.6200	2410637.7250	1106775,3120	690
POT, PK NAIL	0,0000	EN82.58+T2h	λ£wen	710,2530	2410644,9290	1706275.2020	790
POT, PK NALL	TH 16711.0	3176,52+644	hCwen	DOSS-PPT	2410662.5380	0201,2561011	991
POT, PK NAIL	D.1146' LT	3675.22+EA)	^€wen	745.4580	0508.6880165	OtSO.TEBPOTA	591
			PEWON .	0295.017	082C,CTBOIPS	0896,6752011	184
POT, PK NAIL	000000	TPP2.TE+TEP		~		1703461-8620	£91
POC, PK NAIL	Ta yatso	2198,82+EEP	PEwen	Dase.cct	0792,5620195		
POC, PK NAIL	0.0000	08EL.YS+1EA	₽€₩ƏU	0123.021	2410545.1020	0502.1502071	291
POC, PK NAIL	1,0949°LT	1829.76+734	AEwan	728,1930	2410336.5220	0581,0055011	191
POT, PK MAIL	0.0000	453+82*4833	P.Ewen	0228.257	2410078-0400	0812-6205011	091
POT, PK NAIL	0.0000	455+48'8018	PEWBN	02JD.2ST	0248.0T890PS	OTOT.ETESOT1	651
PDC, PK MATL	TH 'ET30.0	41949-2918).[wen	0007,255	OCIA,YSTROPS	0016,9275071	851
POC, PK NAIL	0.9172° LT	412+82"2884	PCwan.	Dats.psr	OB26,SP360PS	0201-6815011	TZ
POC, PK NAIL	0.0000.0	413+19-3238	PEWBU	724,5870	0506*ZSÞ80ÞZ	1702292.8810	95
POT, PK NAIL	0.0000.0	407+23,5696	hčwen j	125,9120	2409380,1800	1701646.3350	55
POT, PK NAIL	0.0000	296+83.8252	PEWBR	135,2800	2409402,7660	1700606.8360	V 5
			PEWOR	0210,621	2409407,5350	1700420.4120	£S
POC, PK NAIL	TA '850LO	1625,76+995					25
PCC, PK NAIL	TR '6861.0	0192+e21010	PEWOR	742-1050	2409412-0010	0722,2850071	
PCC, PK NAIL	TR '8810.0	292+487868	PEwen	ONON.SNT	2409412.3260	01554150071	19
PCC, PK MAIL	TJ '88F0.0	283+32*1903	PEwon	OD88,5PT	OEY3.SIPEOPS	1700256,3430	05
POT, PK NAIL	TH *0E80.0	\$210'5E+1BE	}£wan	08EE,TAT	Q181.8JA60+S	1700062,3050	5 b
POT, PK NAIL	0.3922* RT	280+44'4581	}€wan	149,5780	2409420.5550	0689-1966691	84
POT, PK NAIL	17.750000	3457,73+285	PEwan	DBB0.027	081T.851E01S	0+60,1849221	TÞ
POC, PK NAIL	D.3982' LT	384+02,2010	λ£wan	748.7450	0717.3519095	0202,850891	94
SCC' EK NYIC	11,6620.0	382+53.9144	PEMBU	DB+T,T+T	2409426.5230	0815.7716681	SÞ
	TA '8850.0	3033.Eh+S8E	PEWBU	0887,727	2409426.5370	0296'9916691	11
POC, PK NAIL	-	382+32,0952	PEWBO	0151,191	2409426,4320	1699155.3970	42
PCC, PK NAIL	TJ "1220.0		PEWBO PEWBO	0727.727	2409426,3060 2409426,3060	1699013,3720	45
POC, PX NAIL	TJ 'efelo	280+90,0703				1696856,9300	Th
POT, PK NAIL	0.0000	579+33,6280	PEWBR	000T.TPT	2409426,6690		
POT, PK NAIL	0.0000	9189,91+875	PEWON	0058.191	2409426,8180	0F25,E178981	Ob
POT, PK NAIL	0,0000,0	PE83.PE+3TE	DBW34	O311,1PT	2409426.6600	D986,7198691	55
JIAN A9,TO9	TR *8520.0	375+35.2956	PEWB0	DESP.8PT	DT28.hSN20PS	1698458-6090	85
POT, PK WAIL	0.0000	372+90.7824	}Ewen	751,5220	0148.9146045	1698214.1470	7.5
POC, PK NAIL	.00000	P128,11+93E	P,Ewan	757-4130	DYTE,21PROPS	1697901.2540	36
POT, PK NAIL	0.0000.	3687,73+835	PEWBN	761,7660	0088.TIABOAS	09/1165/691	32
POT, PK NAIL	0,0302, LT	3736,58+925	λέναή	070B.187	2409429.2350	0485,7068881	34
						1696521,5260	33
JIAN NATLO	TR *880.0	2186,18+222	. PEwen	0191.087	Z409429-Z13D		32
א אאור אאור	18 'E185.0	320+29,1109	PEWB/I	759.0720	2409410.6920	1695952,9500	
POC, PK NAIL	TR "STSS.AR	8808.00+PPE	₽E₩8∩	0248,237	2409329,0540	1695308-2250	1£
POT, PK NAIL	ta utanas	333+46,8195	PEWBU	0005.18T	2408991,0340	1694974.2160	0£
POT, PK NATL	TA 'atts.o	330+69,5206	₽€₩en	613,9360	D158.7858015	169446,9680	62
POT, PK MAIL	18 '0910.0	328+75,1288	þ£wan	0561-918	2408131-8550	JE84220°8410	82
POT, PK WAIL .	0,0000,0	321+32-2973	PEWBU	635,5300	00TA.252TOPS	0593888.0840	LZ
POC, PK MAIL	0.0000.	216+71,15+91E	PEWBO	0985.548	O166-11510PS	0055,027591	92
POT, PK NAIL	0.00000	Z111.3E++1E	PEWBO	06[4,748	0805.76880ÞS	0875-8585691	ĢZ
			PEWBI	0005,2988	2406707,9240	0>28,7032831	\$2
POT, PK NAIL	0.0000	312+45,2812	PEWEN,	0002 978	2406376,8880	1692594390	55
POC, PK NAIL	TH '3833,0	303+0+0+060					25
POC, PK MAIL	TA 1991.0	9105-10+90E	\$5wen	825.4490	Z406111,7320	1693365.4940	
POC, PK NAIL	10000,0	960*⊁1+€0€	PEWBU	0212.258	2405903.3600	169316911290	TZ
POT, PK NAIL	.000000	T#86,6#+E8S	PEWON	0180,418	2405642,0750	DOIT, EBSSEAL	07
POT, PK NATL	0,0000	5081*++48Z	PEWBO	01/12,118	OD9E.8E9802	Date,eTeteat	. 61
POT, PK MAIL	מיםספוז, דע	783+61.5217	\$£#BU	0581,108	2402636,6550	1691287.2620	9
PDT, PK MAIL	ŢJ "0FTI,0	S80+62,1034	PEWBN	0611.007	2405634,0850	0558.Yee0eat	Ž
POT, PK NAIL	↑1 **+€0.0	279+30,0435	hEwan	0179,867	2405533.0690	0667,6880681	9
POT, PK NAIL	TJ '8500.0	\$12+40,0119	P.Ewen	D1'56,881	2405628.2660	OTPB. STSOEBL	S
POC, PK NAIL	TJ '8789.0	270+97.9226	λξ₩8π	DE78,28T	0376,8032015	1890034,9350	b
POC, PX MAIL	11,19500.0	3111,Eh+23S	PEWOU	0195,085	0+18.88E20+S	0101-0008881	2
		2511.30+13S	PEWBI	0281-3857	081,0302015	1689247,0650	
POC, PK NAIL	TJ 'TOELO			-	2404645,4550	0057.2809831	<u></u>
POT, PX NAIL	*0000.0	256+63,2825	PEWGN	0288.997			-
POT, PX NAIL	,0000,0	1100,18+525	₽£we⊓	600,3720°	\$404SE1*0000	0009756688981	_
POC, PK MAIL.	10,000,0	249+16-9396	►2₩0 ⊓	0128,108	2403922,5990	0141,01288381	- 6
POT, PK MAIL	10,000,0	246+43,2124	AEWAN	0086,508	0886,1880015	168882814980	8
POT, PK NAIL,	.000070	246+00,7569	₽Ewan	0179,508	2403621.0750	. OITO.2168831	
POT, PK NAIL	TJ *E8EA.0	7303.EB+EPS	}Ewan	0695,008	0711,1542025	DPES.TAT68881	9
POT, PK NAIL	0.0000	261-41-2532	PEWBU	0616,861	2403181-18610	0296"(998891	-
POC, PK NAIL	0'0000.	\$128.78+2ES	þ£ABU	0956,667	2403044-2540	1686508,0250	1
			PEWBU	0086'662	OEOB.ÞETSONS	1686467,9290	2
	0,0256, LT	5206-52-3052	PEWBU PEWBU			0908,7158881	2
POC, PK NAIL		(T18.07+EES		07.04.208	0171,5245045 0428,1745045		
רסד, פא אאזו					DC/17692052	1688369.2220	1 1
רסד, פא אפזע. פסד, פא אפזע	TJ -50000.0	3445,2446 233+49,3446	₽£wen	0752.40E			-
POC, PK NATL POT, PK NATL POT, PK NATL	0.0000° LT	8EF1.8E+1ES	PEWBO	0759,118	2402256,6110	1688281.837O	0
רסד, פא אאזע רסד, פא אאזע	TJ -50000.0						THIC

...\projects\d200502\d00502hvc.dgn 11/9/2004 1:18:49 PM

							l
DS-NETWORK MONUMENT, DISK	17.7196.21	249+51,9673	PEWBI	0005570	\$403643°8450	0557.5368891	ISESHA
DS-NETWORK MONOMENT, DISK	1,1155.00	\$20+78,1029 \$20+78,1029	PEWBN PEWBN	0578.058	2401286,5680 2401286,5680	O2F8,638T831	OSEZHY
OS-NETWORK MONUNENT, BISK	TJ "ITSE.08	9201-87+0SS	PEwan PEwan	001,178	2410619,9790	Days pastrat	551106
GPS CONTROL POINT PIN	1H '828L/TS	9666,25+539	PEWBD PEWBD	0535,107	2410658.4160	DEBS.TOT BOT!	BATTOR
	TR *> T8.56.85	5666.354666	PEMBU	743,6830	2410689,3530	0126,7069071	L+1106
		432+64.0611	PEWBO DEW34	732,0210	2410615,3390	OZES TORNOTI	911106
GPS CONTROL POINT, PIN GPS CONTROL POINT, PIN	72,5252° LT 20,5494° RT	410+66,5216	PEWON	0182,2ST	2409364, T080	0552,1881071	SELLOR
GPS CONTROL, POINT, PIN	19'2202, 81	TTT8.hT+886	UGW34	0362.127	0102,5919095	DE19,6672621	P+1106
GPS CONTROL POINT, PIN	10.50£9.01	5702,50+bTE	UBN34	00Sh.ehT	OTOT_COPEDPS	OTas.ascaeat	ENTIOR
GPS CONTROL POINT, PIN	18.5108.91	S187.4S+82E	hEwen AFveo	0703,567	0505.0259DFS	. DSCE.8PT 8981	S+1106
OPS CONTROL POINT, PIN	TR *2508.91	SS81.45+88E	PEWBR	OTD3.SBT	2409450,4130	GECE,8978931	301145
CPS CONTROL POINT, PIN	TR *2508.81	2531,22+02E	hEwan Newan	0623.518	2408320.0270	0121.3555931	001106
CPS CONTROL POINT, PTN	20.0426° RT	£888.41+915	1-Ewan	0939,198	2407416,0500	0811.1812931	901139
CPS CONTROL, POINT, PIN	19,3886, RT	1281.08+SIE	PEwan	0485,2840	0206,8279025	01593493540	901138
GPS CONTROL POINT, PIN	13,9589.61	T123,11+005	PEwan	051,3230	05es.asYeors	1692941,0860	TE1108
CPS CONTROL POINT, PIN	IR '8TPT.IS	7658-68-88S	þEwen	0826,018	2405660,2220	0672,1031231	951106
СРЅ СОИТКО, РОЈИТ, РТИ	7.1.65396.65	\$10+00*6814	PCWSU	85872480	2400349,9330	0261-0781881	561108
GPS CONTROL POINT, PIN	18 'SS19.2	204+26,5049	+£wen	0962.758	\$328805°3200	1687189,2730	\$61138
GPS CONTROL POINT, PIN	79.6350.1S	194+907118	PEwen	85vre120	5289025"0410	1686633,0200	a01131
GPS CONTROL POINT, PIN	17.6585.0Z	176+44,2102	PEwen	819.41Z0	2297383,5290	1685838898	OETTOB
GPS CONTROL POINT, PIN	TH 'E317.91	7551.71.827	hEwen	0627.918	2395594,0800	0985'5981891	401129
CPS CONTROL POINT, PIN	23,4168' RT	128+64*3303	PEwan	0657,218	22940501430	0721-101-831	921106
		\$90\.SE+811	hEwan hEwan	809,5420	DETO,SSSSEES	0581,101,1830	12110B
CPS CONTROL POINT, PIN	TR 'TE33.1S	9918.58+TE	PEwen	0507,208	2390393,6300	1682240,7380	32110E
CPS CONTROL POINT, PIN						1682240.7390	_
GPS CONTROL POINT, PIN	21'6628' RT	8616,58+76	PEWON	0100.110	2590393,6300		901126
DPS CONTROL POINT, PIN	TH *0520.91	72+62,4935	PEWOO	0109'018	0011.6018865	0606,0118881	521106
CPS CONTROL POINT, PIN	TR 'ESE8.61	9818.59+55	PEABU	0769,118	0201.2294855	0951,1200181	PSILOE
GPS CONTROL POINT, PIN	17.9016.67	14-29-2221	PEWBU	0828.718	2282513,2250	0637,1588731	501123
CPS CONTROL POINT, PIN	T.1*4694,TA	PTSE.82+0	₽£¥BU	816,6200	2381689,9000	0550,5091791	20112Z
CPS CONTROL POINT, PIN	1,1 '2201,2}	8808-77+9811	è€wan	01-28-208	OARE ORTER	0262.7(6978)	IZIIOE
CPS CONTROL POINT, PIN	40,8642' LT .	1160+82,2553	PEWBI	0025.618	0687,21877.53	0028.6582791	901120
OPS CONTROL, PDINT, PIN	TJ "1185.2S	0800,39+6011	new34	0002.155	OTTE. 68SZTES	1674632.9080	611105
CPS CONTROL POINT, PIN	20748131 F.L	1105+31,7329	₽€wen	0850.758	COPB.2T3STES	1613298.6200	811105
CPS CONTROL, POINT, PIN	20*4826' LT	1105+31,7325	PEWBN	DBS0,TS8	OBEB.2T3STES	1673298.8210	811106
CPS CONTROL POINT, PIN	Z0.6214" LT	1088+83"2312	₽€₩ÐU	834,8310	2371216,2410	012554,9570	711102
CPS CONTROL POLYT, PIN	TA *0285.65	8251.08+0801	new3rl	02S2.TS8	OBTILBENDTES	OOT2.TSESTƏI	9177.06
CPS CONTROL POINT, PIN	\$0.2600° LT	NTNB.T2+3TOI	บธลวิป	01-97-518	0068,3200TES	1672120.1110	511106
PPS CONTROL POINT, PIN	18,6888, 87	STEP.IE+1701	₽Σ₩ÐU	0525.808	OT8P.T28826S	DE82.8D31f31	\$11105
GPS CONTROL POINT, PIN	TJ'ETILEI	2728.50+8201	PEwen	0817,886	0265.T0683ES	0499,805(78)	30111S
NIG NIG	TR "YOPT, SE	5055,62+6201	hEwan	830,1020	2368543,5200	0886,8880181	111106
CPS CONTROL POINT, PIN	13.6171.82	489,6336	þ£wan	0350.E0T	OBES,TPROJPS	1709470.4820	76106
CPS CONTROL POINT, PIM	18,6666, 31	452+04*1484	PE#an	726,7920	0510.2810155	OBTB, ELLEDTI	90192
CPS CONTROL POINT, PIN	22,0500° RT	528+15*4143	ης.wa·U	0551,821	OEE7.568101S	0518.59142.6150	05106
פֿרַב בפאלאפע פּסואד, פּוא	79.2542.6S	6561°0E+85	PEWBN	809,8620	0823,5783865	0372.5550631	90124
GPS CONTROL POINT, PIN	18.4860° L.T	1064+88,4433	PEWBR	9823.2780	2369352,2660	02ST.TSP1T81	90103
DISK, YOP	11.9725.12	\$21L23+EB\$	₽£wen	0905,788	0191,82201AS	0080,0268012	TSF
HAILROAD FLASHING SIGNAL, CROSS CUT	TR 'ahEa.Sa	150+26.2188	PEWBN	0738,156	0516,86020ES	0865,8721891	924
AOT, WARKER, TOP	TH "1805.AE	8611-11+002	PÇwan	0780,078	2410626,1310	0850,2520171	696
015K, TOP	79.3082°LT	SP19755+9SF	PEWBU	0651,807	24(0556,9060	1706176.2650	8+6
S.5' PIPE CULVERT, CHISELED SOUME	TJ '2592.65	403+40,4409	Dew34	722,4630	OT36.82EE0ÞS	1701262,6550	Lby
2 בי פוסב כיון אבפד בעודפה בה בחוזאפה	11'8851.68	0268,06+256	PEWOO	0128,657	2410501-5610	1701051,5270	917
DISK 10b	TJ '8862.03	1992"06+616	PEWBU	728 6510	2409423.2580	0319,5155011	577
DISK, TOP	11.1106.78	0515,86+865	PEWBO,	0905.817	2409348-7450	0867,7390071	507
DISK* 10b	11,19651,32	S815.98+516 0717 38+897	PEWBO	OZSI'Bb1	2409365,3170	0088.8058691	442
DISK 106	T1'903E.03	\$195-82+525 5875 \$84575	PEWBO	764.910	2409363,1480	1696264,0560	217
	11.0035.03		NEW90 PEW90		2408311,8510	08E1,Th8h@a1	217
DISK* LOB		331+48,8188		817.0250		169166121380	_
DISK' 10b	60.0825' RT	318+01.6456	PEWOU	0596,319	0582.6757005		654
FLARED END SECTION, TOP	32,1592' LT	TPE0.1E+SQS	PEwan	DV95'608	2405609,2910	0126-9915691	957
ODSK, TOP	17.72129	150+14'8822	PEWARI	611.1620	0385,44,6860	0807,8555881	121
401, XS10	17.8265.59	103+54,7125	PEwan	DBSS.PDB	2390664,1530	0)-62,77,25881	456
901 XX TOP	1.1.121.1.23	JQ24.494ET	PEWBU	924,5010	2388144,3620	00119611991	455
DISK, TOP	TJ '85E3.23	27èS.èD+21	₽£we⊓.	813,0600	OCCU, YSCUBUS	0855.P2T6781	453
DISK, TOP	TJ 'F828.23	F7E0.20+1	PEWBN	0267,718	OTIB.BSTIBES	Of25.SPETTAL	455
	TJ *0+S2.23	1181+33.0664	PEWBN	0564.518	OSPT.SEPETES	0238.6083731	(2)
DISK, 10P	IT DCODING	1161+20.6241	PCwen	OPTT.Q58	OTTS.BEBTTES	OTTE.BBB2181	450
DISK, 10P	TJ *8609.48		PEwan	00Th.S08	0357.4836765	0081,1082181	916
	11 17 3E 3.65	1715.434.7171				0818.SEESTa1	914
DI2K' 10P		1715-56+1801	₽£wan	OSES.GEB	2370506,9240	ddin ceecest	
HEADWALL, CROSS CUT DISK, TOP	TJ 17.8E8.8S		₽£wan ₽£wan	DSES.GEB	0545.4300755	0625.8581781	Stb
R.C.W MARKER, TOP HEADWALL, CROSS CUT OISK, TOP	19,63628° RT	S185,59+1801					-
DROP BOX, CHISELED SOURRE R.O.* WARKER, TOP HEADWALL, CROSS CUT	TR '1225.81 TR '8576.05 TJ '1363.65	2274,8844701 5186,5941801	Þčwen	0914.40B	2370064.3420	0625.8581781	Stb blb
DISK, TOP R.O.W MARKER, TOP DROP BOX, CHISELED SOLARE R.O.W MARKER, TOP PLAN MARKER, TOP OISN, TOP	17.4221' RT 36.2551' RT 19.63512' RT 19.6363' LT	301.18+5701 2274-83+5701 5182,59+1801	PČWRIT PČWBIT	0210,808 0314,408	02+E.4300TES	OPES.ASEITAL	Stb blb
OISK, TOP READWALL, CHISELED SQUARE BOGW BOX, CHISELED SQUARE DISC, WARRER, TOP DISC, TOP	20°2358, BT 20°2358, BT 11°4551, BT 20°3400, FT 41°260, FT	2787-80-275 2787-90-275 1072-80-725 1078-86-725 1078-86-756	PEWON PEWON PEWON	783.3040 783.3040 001.008 0314.408	010A.ATA20AS 08CE.EB220AS 08E0.2300TCS 0SAC.A300TES	0202,2276891 0202,0290 020,1271781 0223,8281781	414 412 412 413
OISK, TOP REAWALL, CHISELED SOURRE ROAW WARKER, TOP ROAW WARKER, TOP ROAW WARKER, TOP PEODWOLL, CHISELED SOURRE PEODWOLL, C	29-636' LT 20-37-87 20-37-87 41-9596' LT 41-9596' LT 10-3590' LT	236-58-48. 278-09-787 278-09-787 227-09-787 227-88-487 227-88-487 227-88-487 227-88-487	DEWBU PEWBU PEWBU PEWBU PEWBU	OP-08,827 OP-08,287 OP-08,287 OS-10,808 OS-10,808	00£0.01TS0PS 0TEP.NTN20AS 08E0.26220PS 0PE0.2300TES	0505.2276891 0505.2276891 0505.2276891 050.354998 0525.8561731	414 412 413 413 415
015K, 70P	29-6461' LT 30-37-821' RT 59-7409' LT 41-9596' LT 41-9596' LT 41-9596' LT	142+05,1852 234-88,4940 274-81,1066 274-81,2756 274-88,4940 274-88	PEWBN PEWBN PEWBN PEWBN PEWBN PEWBN	916,7580 799,8140 006,267 008,007 001,0150 001,4760	0A2T_A2PETS 0OLE_OITSOPS 0TEA_ATA2OPS 0BCE_E32EOPS 0PEO_230OTES 0SAE_A30OTES	0168456.530 0606.5350 169046.050 169046.050 161928.550 0606.550	412 412 413 415 408
012K, T0P REAL STORM SOURTE, CRISE SOUR REAL STORM SOUR SOUR REAL SOUR SOUR SOUR SOUR SOUR SOUR SOUR SOUR	29'e3e', FT 30'35'8', BT 10'369', FT 41'625', BT 41'626', FT 64'646', FT 64'646', FT 64'646', FT 64'646', FT	88+04,4763 275+81,1066 275+81,1066 275+81,1066 275+81,276 275+81,2	P5WOR P5WOR P5WOR P5WOR P5WOR P5WOR P5WOR P5WOR	OGT1.50B OB27.818 OA18.8ET OA05.58T OA05.58T OETO.80B OETO.80B	OITT.18996ES ONET.A-22-EES OOSE,OITSOPS OGER,ATA-20-S OGER,ATA-20-S OGER,A-20-S OGER,A-20-20-S OGER,A-20-20-S OGER,A-20-20-S OGER,A-20-20-S OGER,A-20-20-S OGER,A-20-20-S OGER,A-20-20-S OGER,A-20-20-S OGER,A-20-20-S OGER,A-20-20-S OGER,A-20-20-S OGER,A-20-S O	1686456,5470 168655,250 168655,250 168655,250 168656,25	412 413 413 415 408 408
015K, 70P DISK, 70P DISK, 10P DISK, 10P DISK, 10P REAL MARKER, 10P DISK, 10P	29-6461' LT 30-37-821' RT 59-7409' LT 41-9596' LT 41-9596' LT 41-9596' LT	142+05,1852 234-88,4940 274-81,1066 274-81,2756 274-88,4940 274-88	PEWBN PEWBN PEWBN PEWBN PEWBN PEWBN	916,7580 799,8140 006,267 008,007 001,0150 001,4760	0A2T_A2PETS 0OLE_OITSOPS 0TEA_ATA2OPS 0BCE_E32EOPS 0PEO_230OTES 0SAE_A30OTES	0168456.530 0606.5350 169046.050 169046.050 161928.550 0606.550	412 413 413 415 408

surs educat re and and a died that the analysis of the surse of the died at a situate a died the a test a died the

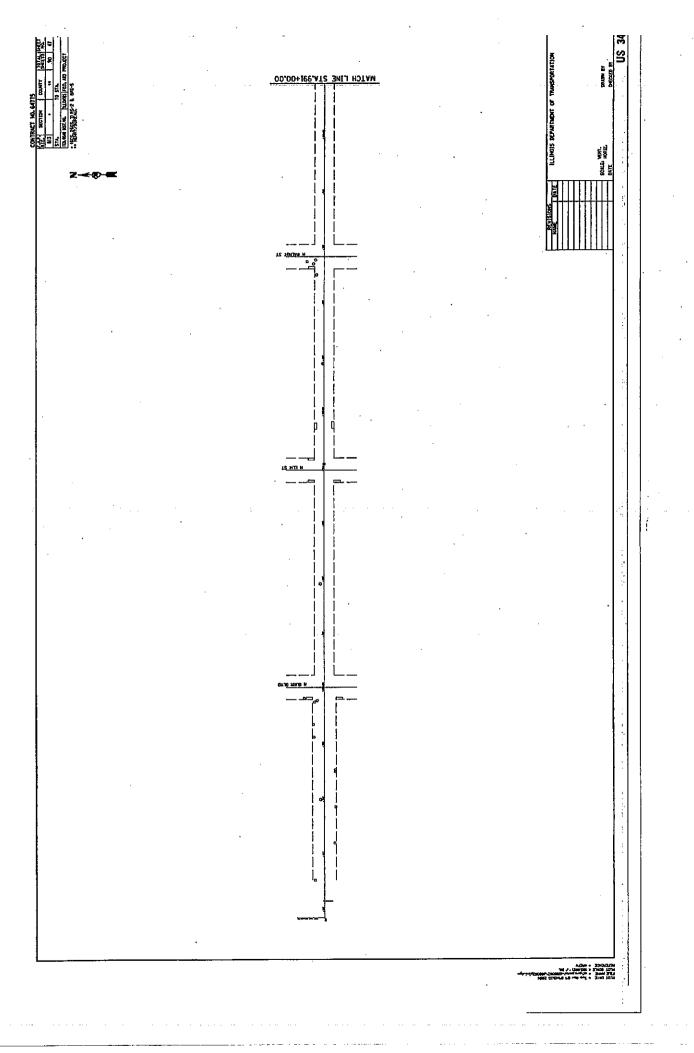
...\projects\d200502\d00502hvc.dgn 11/9/2004 1:18:58 PM

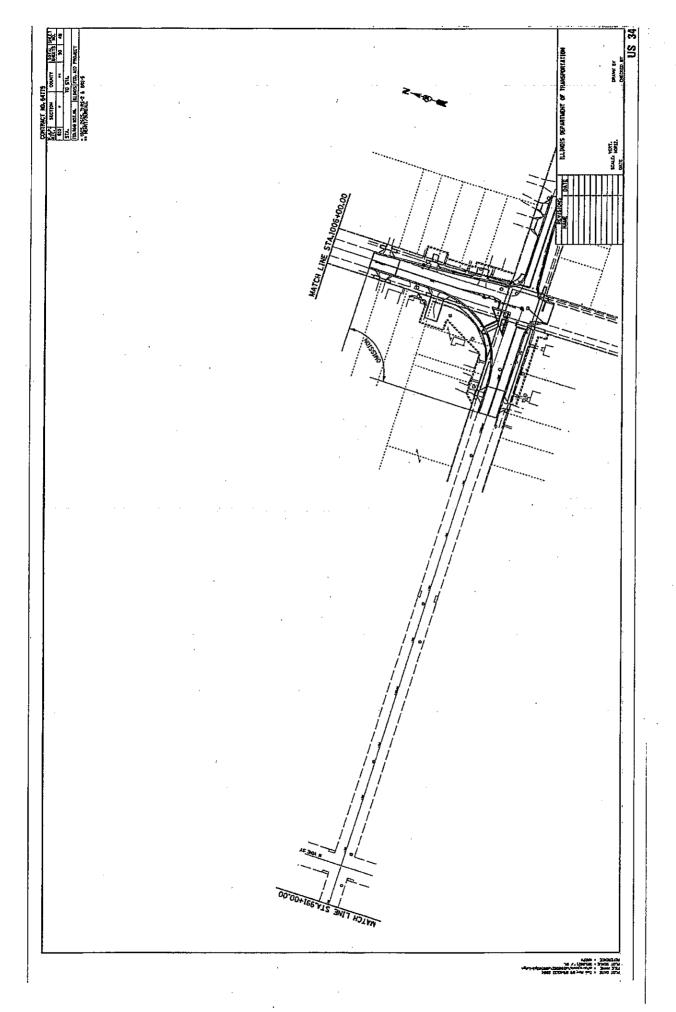
PAVEMENT - EDGE, SHINER	11.5966* LT	6127.ep+eps	PEWBRI	205
зіси, знімея	TJ '2(66.28	3345.YS+0SS	P\$MBU	172
SIGN, SHINER	13.100.68	9059'9Z+0ZZ	λΣwaπ	372
FENCE, SHIVER	THINDEN.SC	\$12+22,0534	₽£wen	215
POWER POLE, SHINER	78 '1862'9S	510+13'8524	>Ewan	972
POWER POLE, SHINER	TR 'Pal8.65	PEST.0E+E0S	PEwan	572
POWER POLE, SHINER	17.b(b6°ES	202+00+502	PEWBU	STE
POWER POLE, SHINER	TR '0528.85	3888.21+POS	PEMBU	115
POWER POLE, SHINER	18 1023.0£	6+10.10+01S	àčva⊓ -	OTZ
CUARDRAIL STEEL PLATE BEAM, END	18 1862.61	194+92,7701	PEWari	695
	TR '0764.83		hEwan h£wan	895
POWER POLE, SHINER POWER POLE, SHINER	18.6223*.81	194+60,2688		_
		1519,00+261	PÉWAN	£95
POWER POLE, SHINER	17 .2125.C1	TPST, ES+2TL	PENBO	595
POWER POLE, SHINER	17.8928:59	BS18.S8+TT1	PEWOR	695
PAYEMENT STATION NUMBER, PAINTED	TR 'E321.SI	126+14*4063	}€wen:	€95
POWER POLE, SHINER	64.5604' LT	1699'08+191	PENON.	Z95
POWER POLE, SHINER	11.6144.69	1946,744721	PEWBU	195
POWER POLE WITH TRANSFORMER, SHINER	17,2591,69	138+75,5993	PEWBRI	095
POWER POLE, SHINER	TJ *8624.28	118+46"1844	· PENDO	955
FENCE, SHINER	17,8019,59	1764,80+78	PENBU	195
FENCE, SHINER	17.5561.59	TS80,17+19	PEWBO	293
POWER POLE, SHINER	TJ .0857,E8	£210,15+69	}£#8U	225
POWER POLE, SHINER	17 .1521'+9	5950.75+ET	AEWOO	tes
SIGN, CORNER	13.90018.51	8451-24+82	}£¥a∩	848
			PEWBU :	
	17,0068759	£265,18+72		11/5
FENCE, SHINER	17.2018753	7818-15+82	PENBU	919
FENCE, SHINER	TJ 17602.93	3163,13+92	ÞÉMBU	SFS
FENCE, SHINER	11.1613.83	998⊁.00+₽£	þEWBÚ :	b bs
POWER POLE, SHINER	11,1122.49	22458*5888	PEWBG	ENZ
FENDE, SHINER	TJ "10E6.33	26.88.50+h1	PEWON	245
LENCE, SHINER	TJ 'S>25.23	7684.6S+A1	₽∑wen	175
POWER POLE, SHINER	TJ "IEF8.F8	12+ 6 2°3583	. PE#8U	015
LENCE' SHINEB	17.2265,13	1+07,7364	₽£₩en	629
POWER POLE, SHINER	17 .0180°59	1+47.3259	₽£₩9U	825
POWER POLE, SHINER	E2.7713' LT	1202+65,0294	₽£werı	752
LENCE' 2HINEH	69,1288°LT	SETE, TP+EBLI	PEWOR	989
POWER POLE, SHINER	17,800,105 65,1412°LT	1182+23'5280	PZW9U	505
				_
POWER POLE, SHINER	TJ *261T.49	1184+84*1565	Þ£жөп	₽E9
EEMCE' ZRINEB	T.) '0125.88	\$850,11+0911	₽£wen	£53
POWER POLE, SHINER	17.919199	1022,[0+131[₽£wen	252
LENCE* ZHINEK	17.ZE559	35E4.85412H	PEwen	531
POWER POLE, SHINER	17.5127.59	1132+25'2311	PEWBU	025
FENCE, SHINER	TJ 'SPE2.29	E154'59+6ETT	₽£wa⊓	529
LENCE' 2HINEK	13 -9105.88	8916*11+5E1T	₽€₩ƏU	628
POWER POLE, SHINER	TH '9256.88	326+48.769 6	PEWEN	123
FENCE, SHINER	17.1222299	1105+54.2752	₽£₩ 0 U	25e
FENCE, SHINER	±1.⊮19€*95	\$8E+"60+5Dt!	PEWOU	929
TELEGRAPH POLE, SHINER	17.4459729	9220'51+180'	₽∑₩ĐŪ	254
POWER POLE, SHINER	T1 '2652.29	1089+29,8046	PEWOR	251
POWER POLE, SHINER	71'111'12	0265,5246901	PEWOR	250
				_
POWER POLE WITH TRANSFORMER, SHINER	27.454742	6(5(*95+080)	PEWON	615
TELEPHONE SPLICE BOX, SHINER	19 16+1.02	PPT3,6E+180[₽€MOU	815
FLOWLINE OF CUTTER, CROSS CUT	TJ 4NYLLI	IBIP.Y2+aY01	PEWBU	715
FENCE, SHINER	11.46ZZ-2£	2052.08+8701	₽Ç#ƏU	915
FENCE, SHINER	71.0955.82	3985.88+2500	PEWOO	515
SIGN, SHINER	18 .99+6*72	2S22.S1+STOI	PE#34	115
GUY POLE, SHINER	TJ '0012.82	1011+82,5984	₽£wa∩	015
POWER POLE WITH LIGHT, SHINER	17,6880'5	P950-21+1T01	₽∑wan	609
TELECRAPH POLE, SHINER	17.96837	1210,82+6801	PEwan	805
POWER POLE WITH LIGHT, SHINER	32,3761° RT	P018,53+P301	₽£₩ÐU	105
TELEGRAPH POLE, SHINER	17.029F.52	8562,13+2301	PEwen	905
POWER POLE WITH TRANSFORMER, SHINER	18 '5105.PS	1060+0401	₽£₩an	505
TELEGRAPH POLE, SHINER	11 15895.04	3011,82+0301	₽£₩9ħ	504
			PEWOU PEWOU	_
CDL BOFE' ZHINER	12.4922° LT	1628*06+6501		203
TELEGRAPH POLE, SHINER	28.4623°LT	Z00Z'85+550I	P£Wen	205
POWER POLE, SHINER	TH '0EPB.EL	9919.h1+8201	₽£₩en	tos
DESCRIPTION	DFFSET	MOITATE	CHYIN	TNIO9
S311 E	SEFERENCE	1		

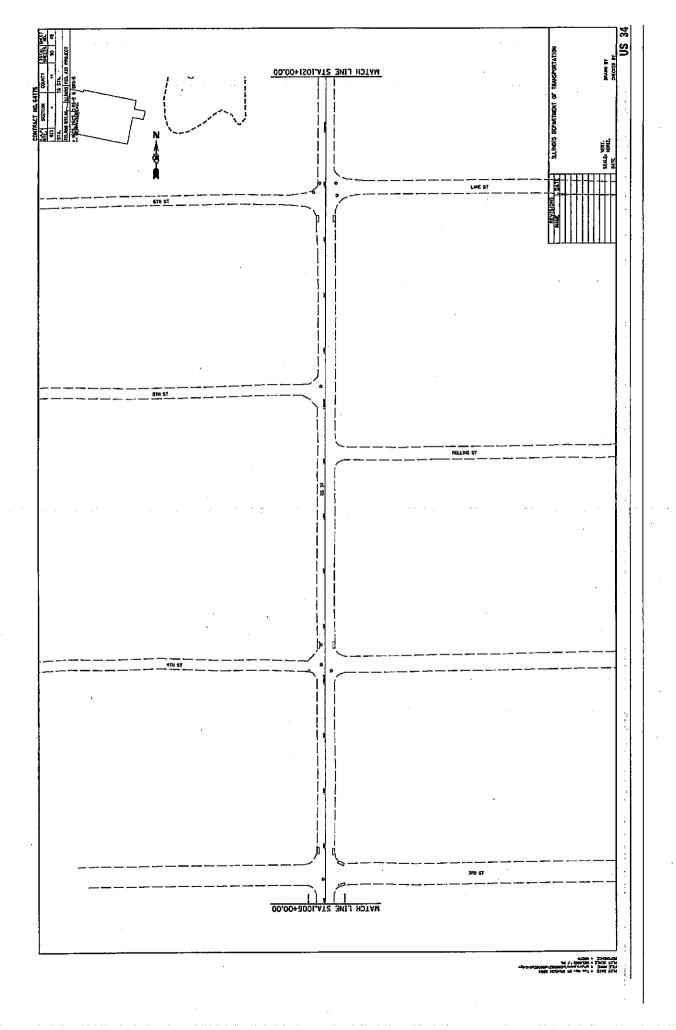
...\projects\d200502\d00502hvc.dgn 11/9/2004 1:19:07 PM

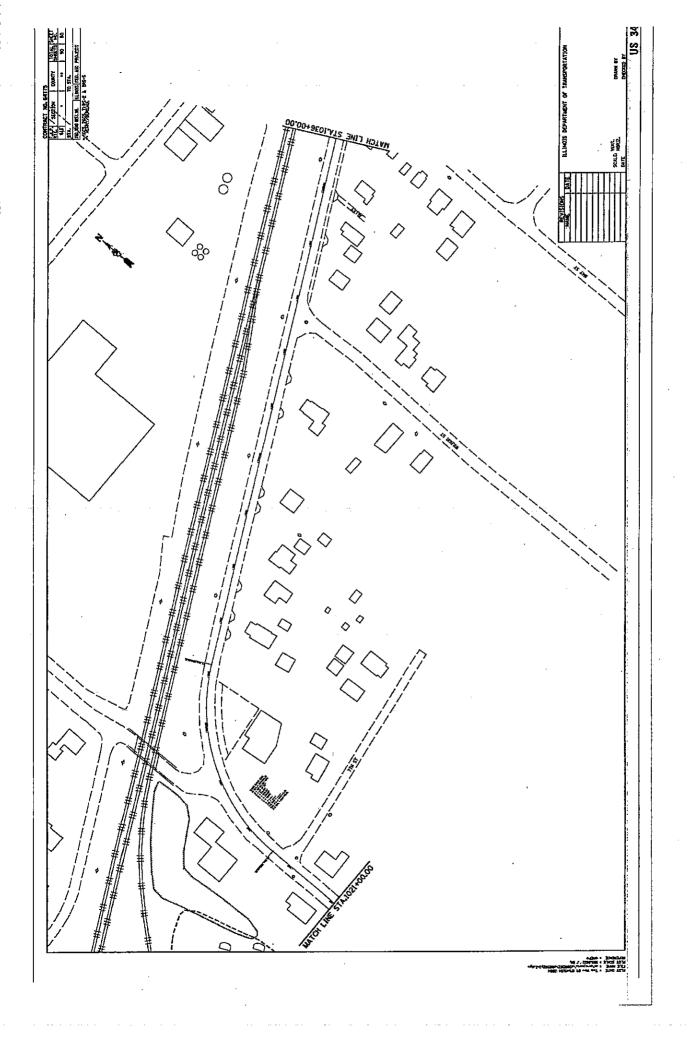
...\projects\d200502\d00502hvc.dgn 11/9/2004 1:26:14 PM

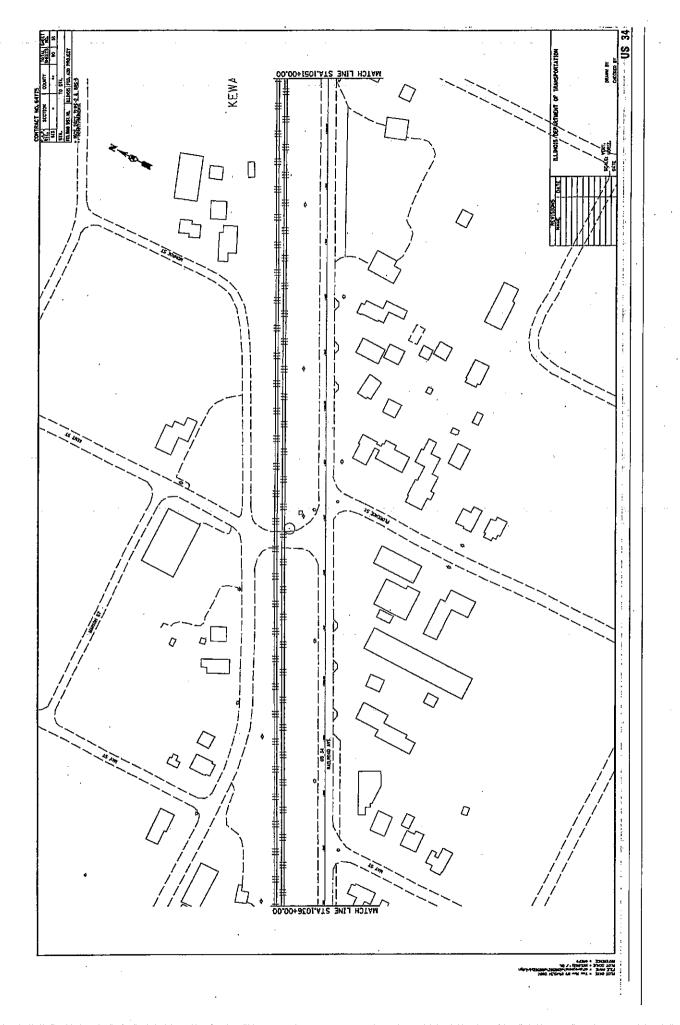
#855 +14552 FE +aH +aT + 2145 1447 #86-738281 Soformale-off - 3749 1524 #8 * Britishi + 3,2458 1524 #8 * Britishi + 3,24581 484

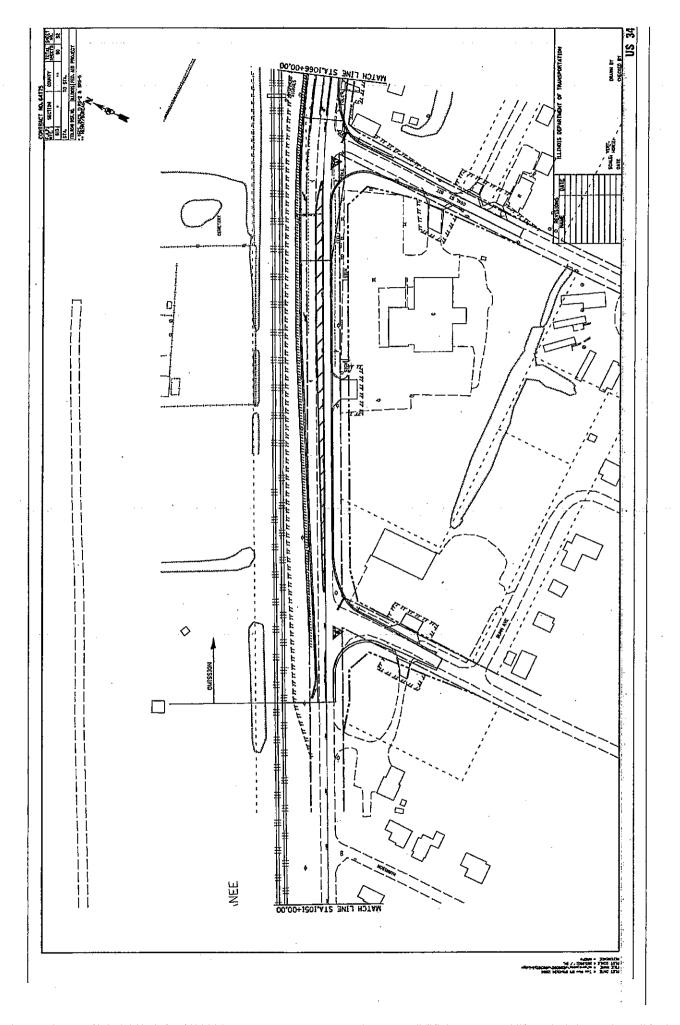


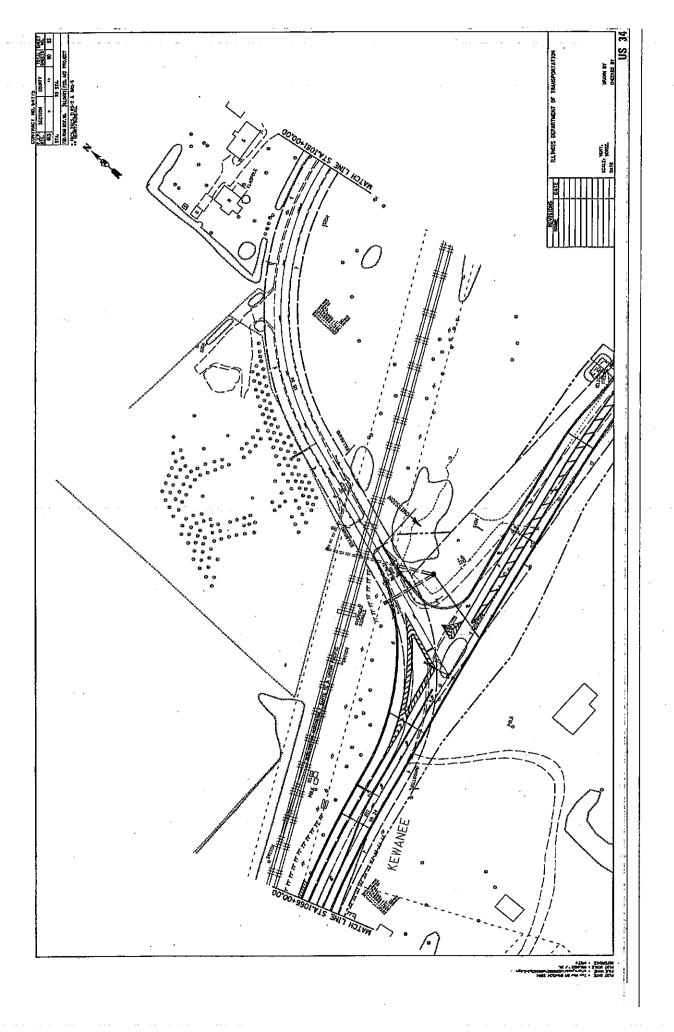


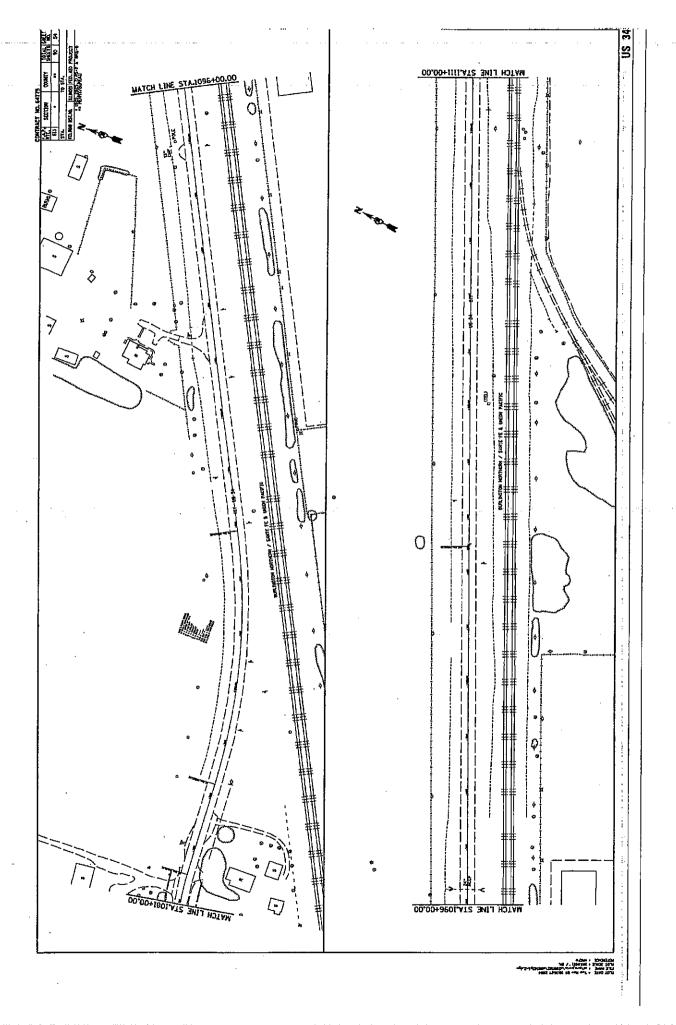


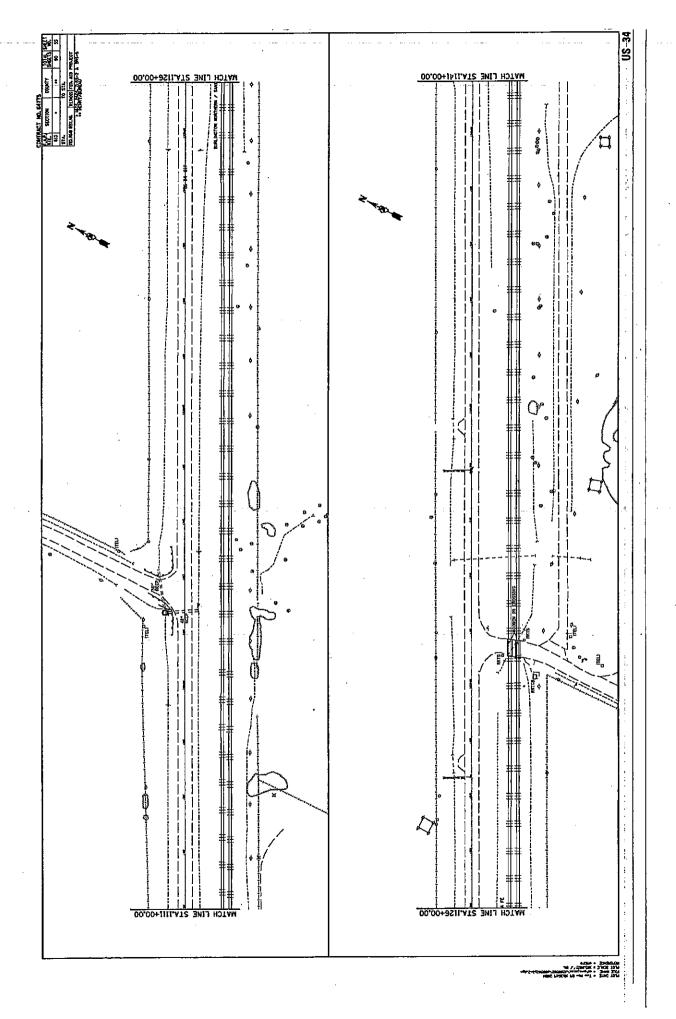


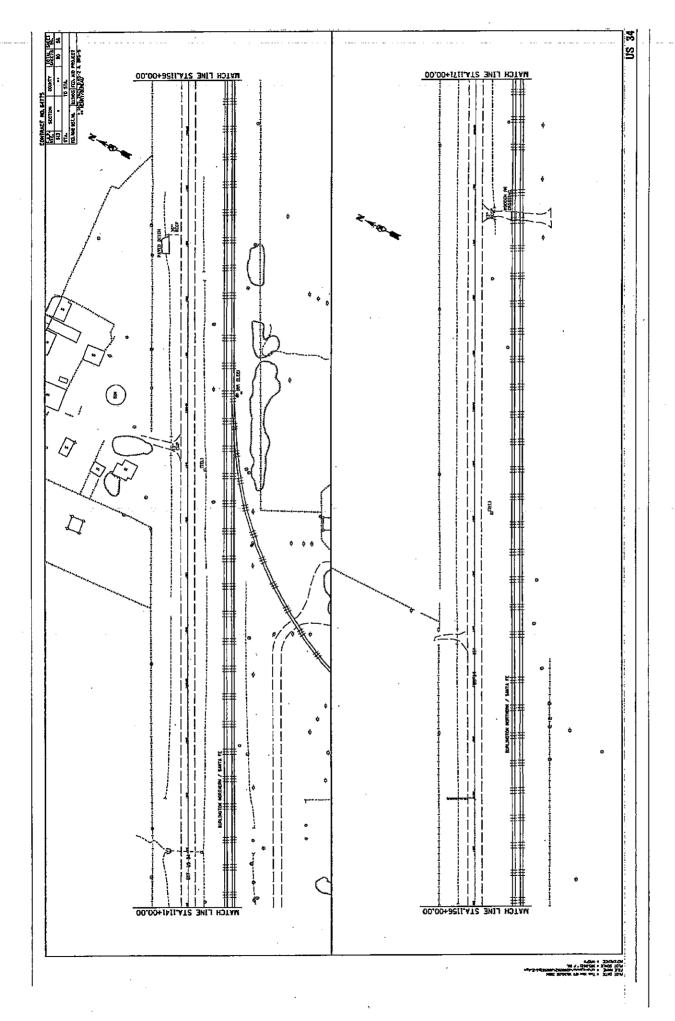


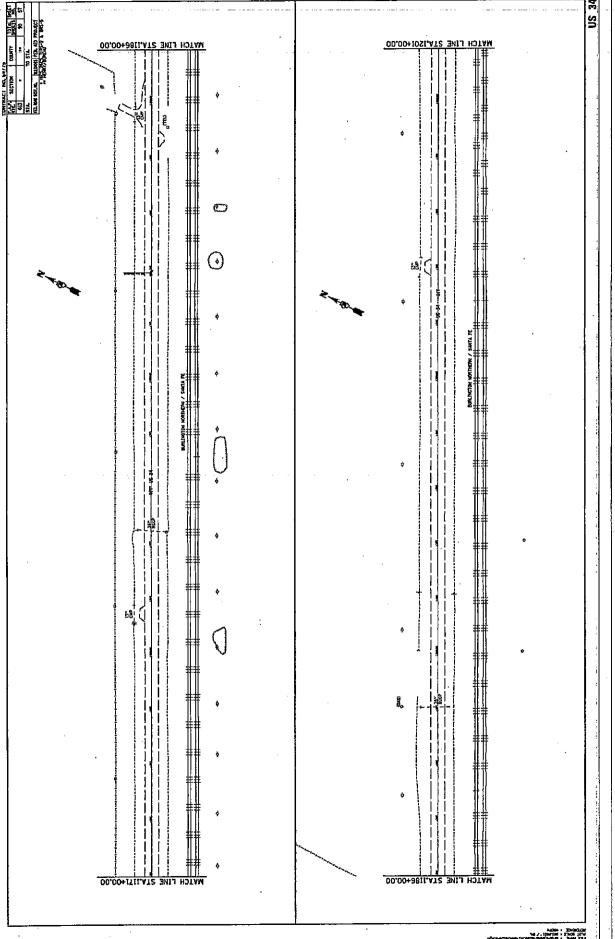


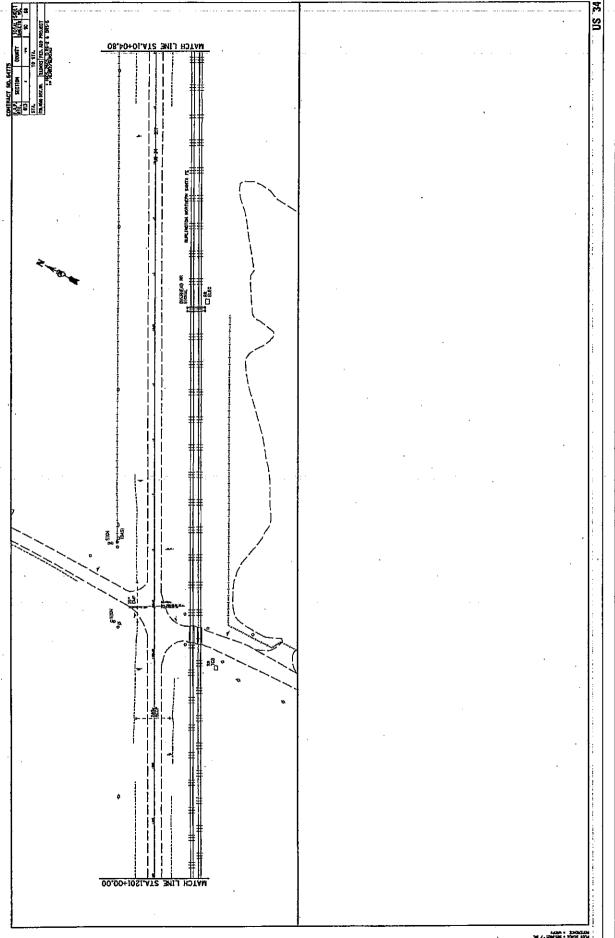




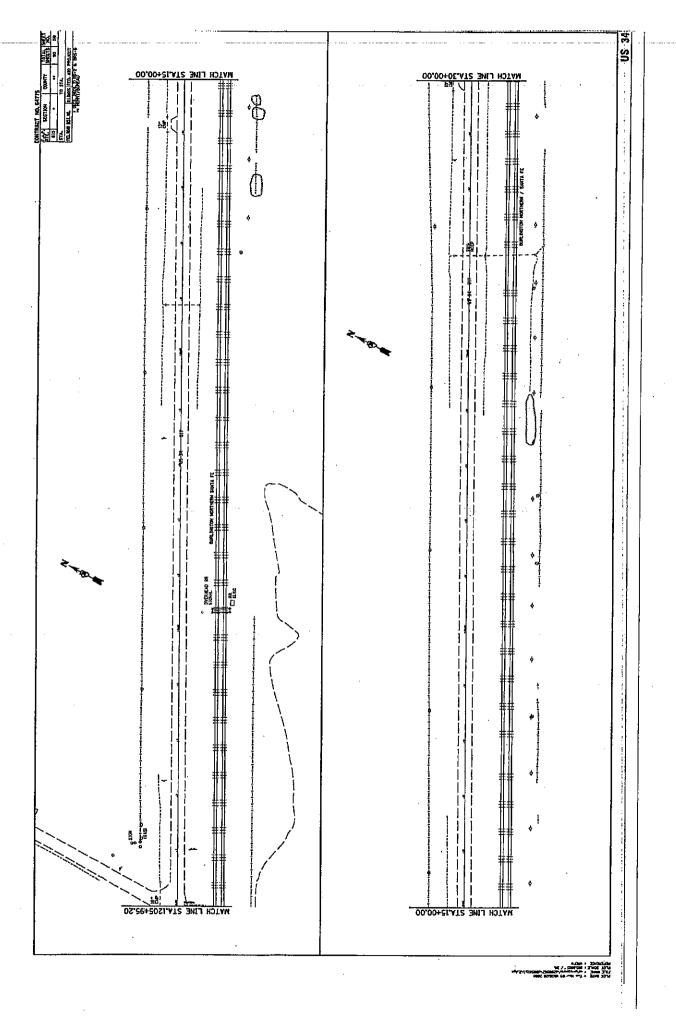


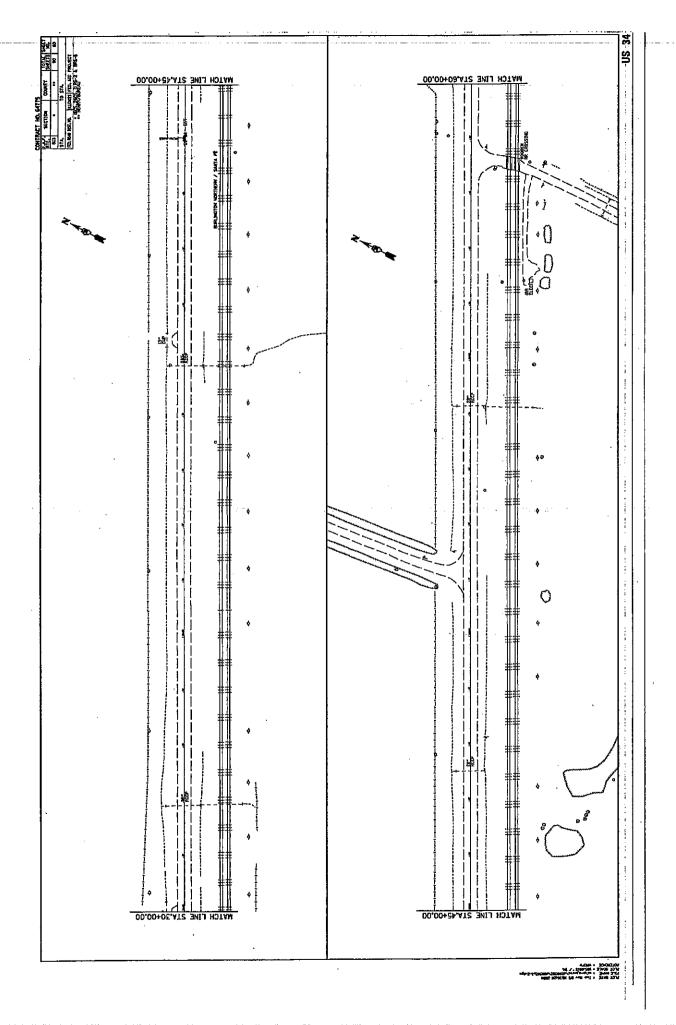


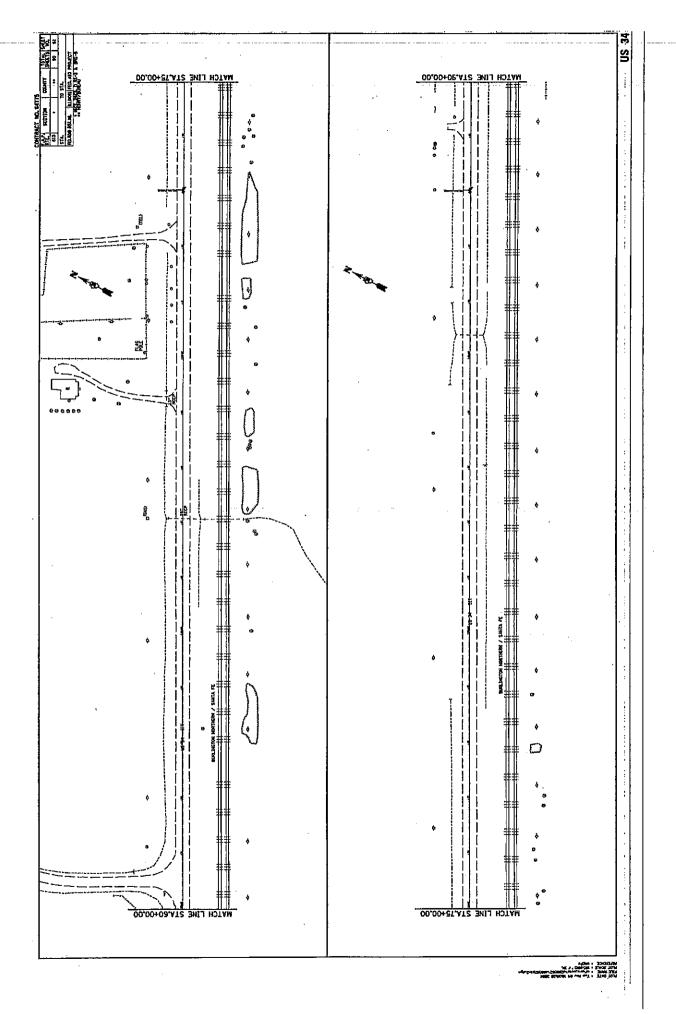


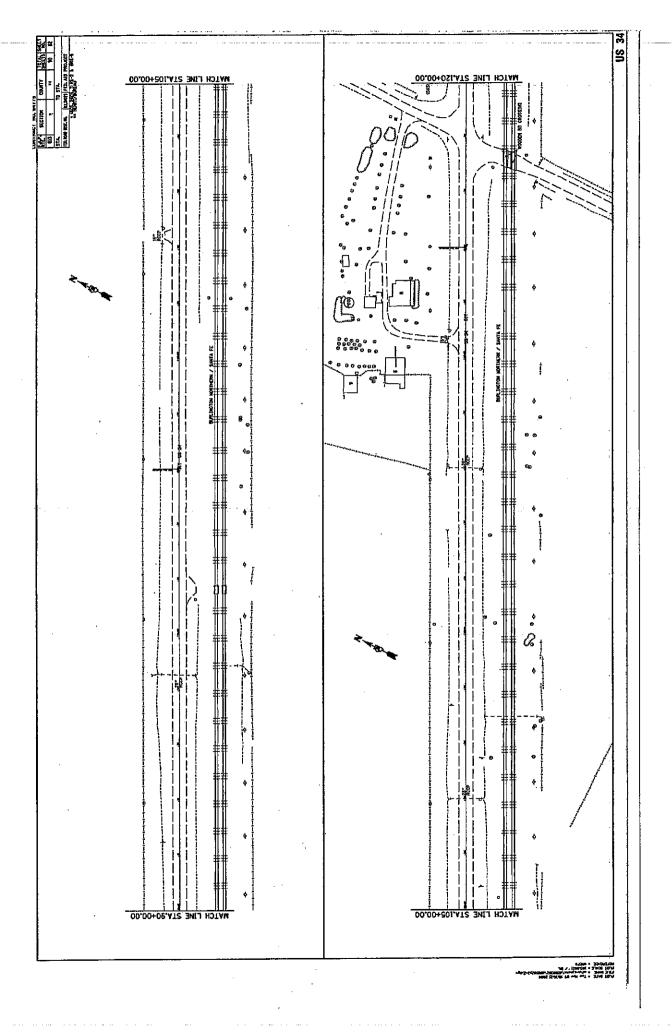


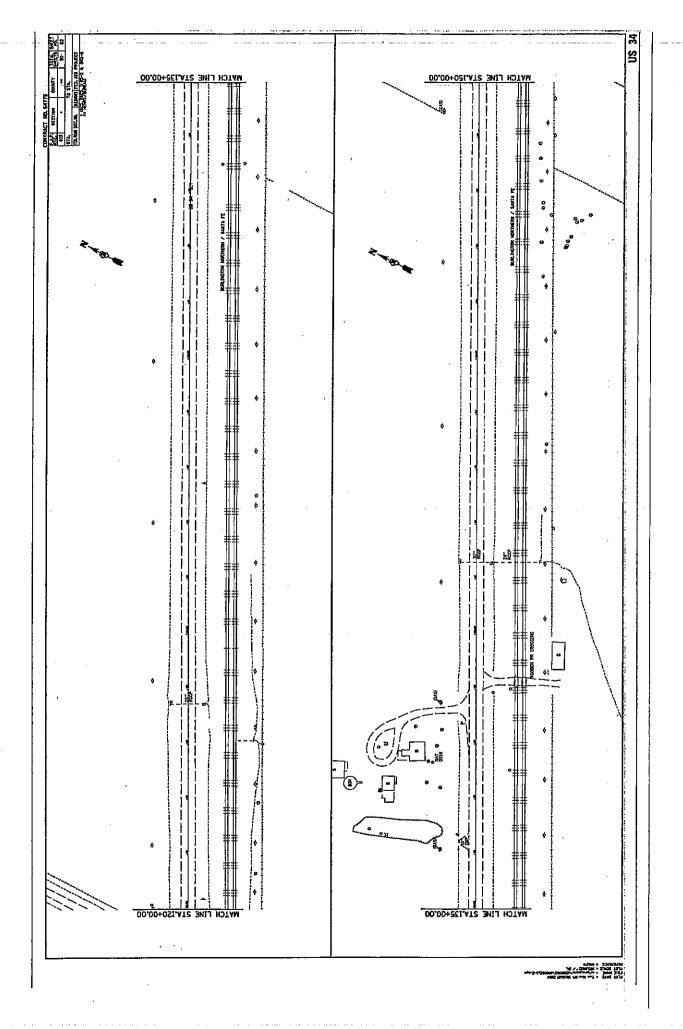
THE PROPERTY AND PROPERTY OF THE PROPERTY OF T

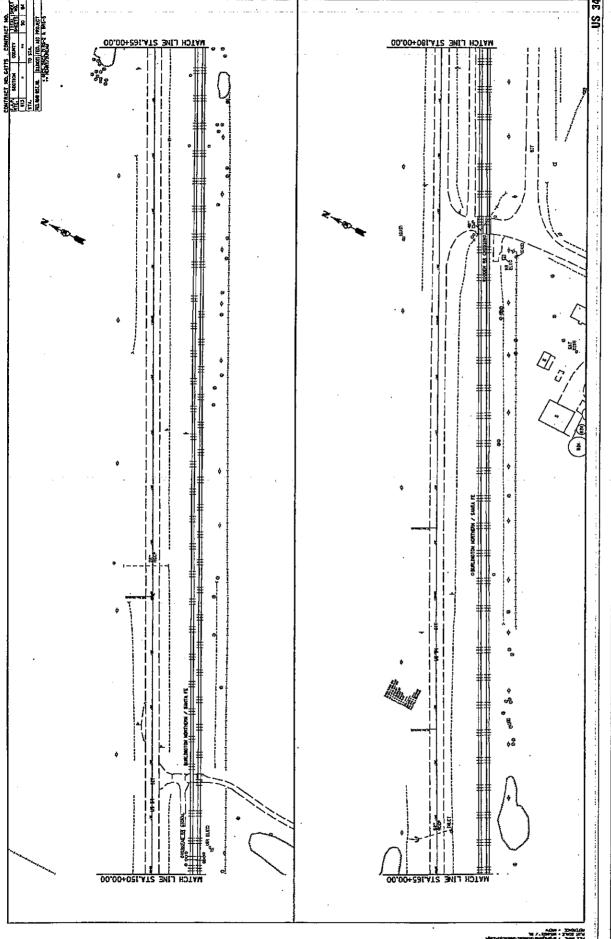


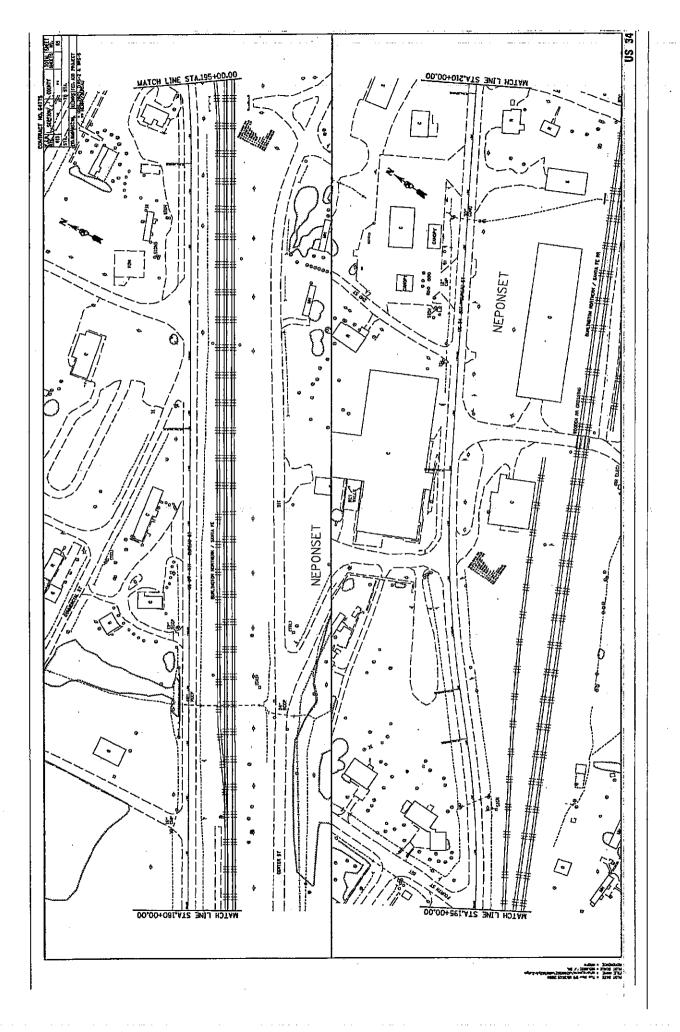


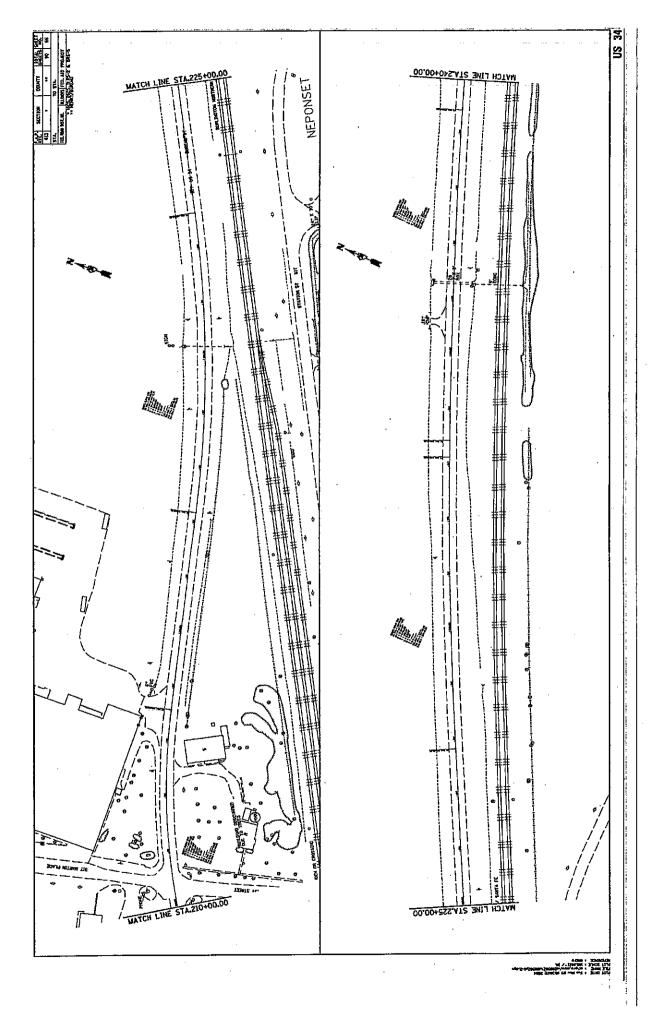


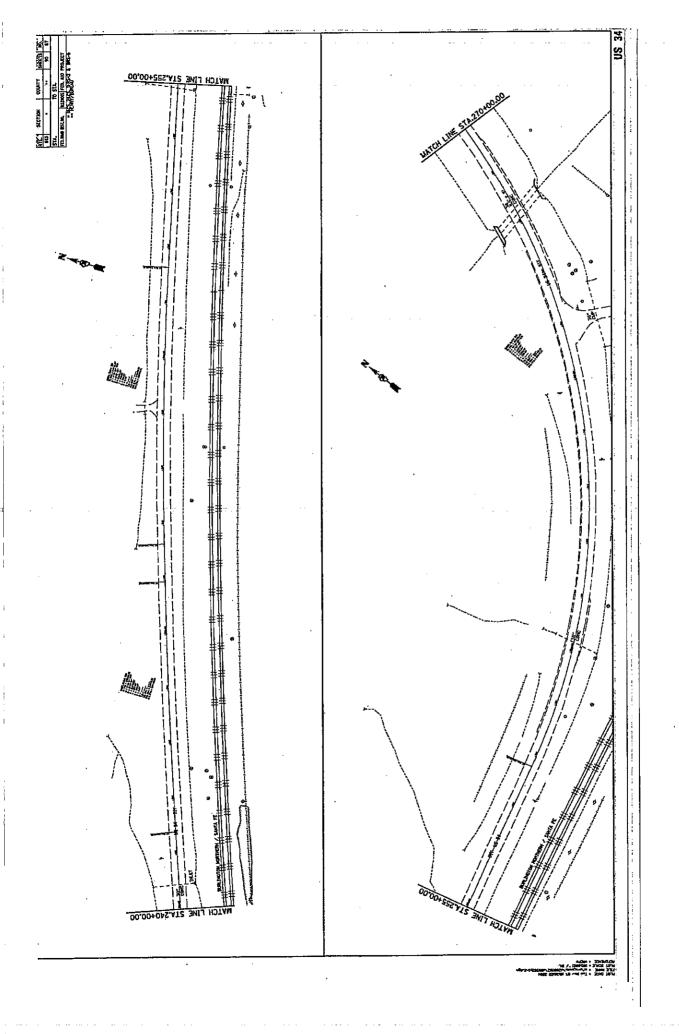


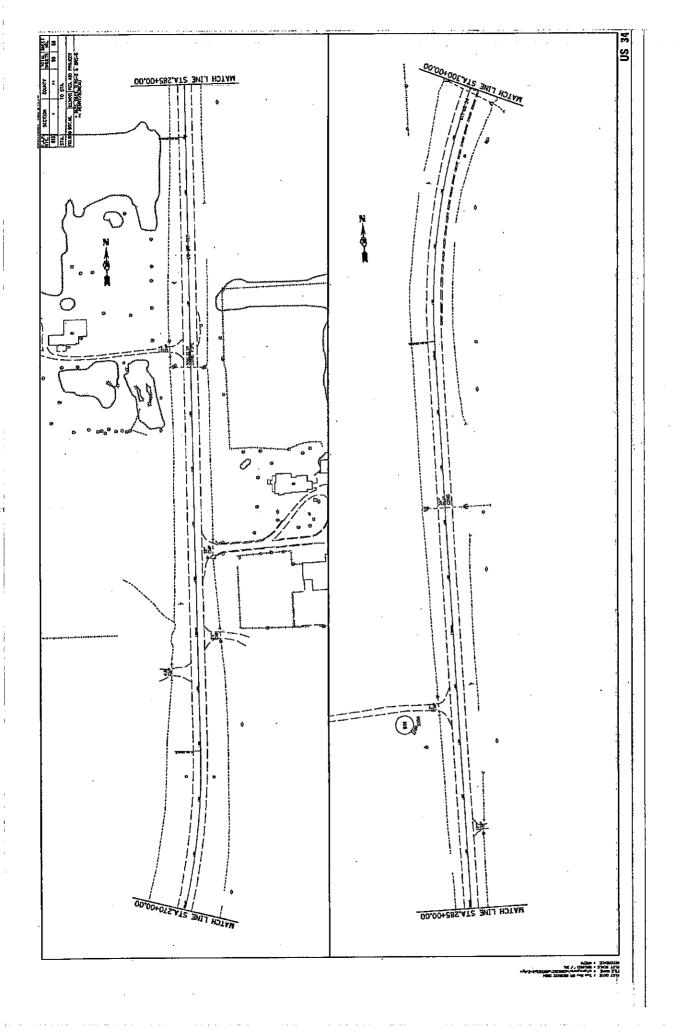


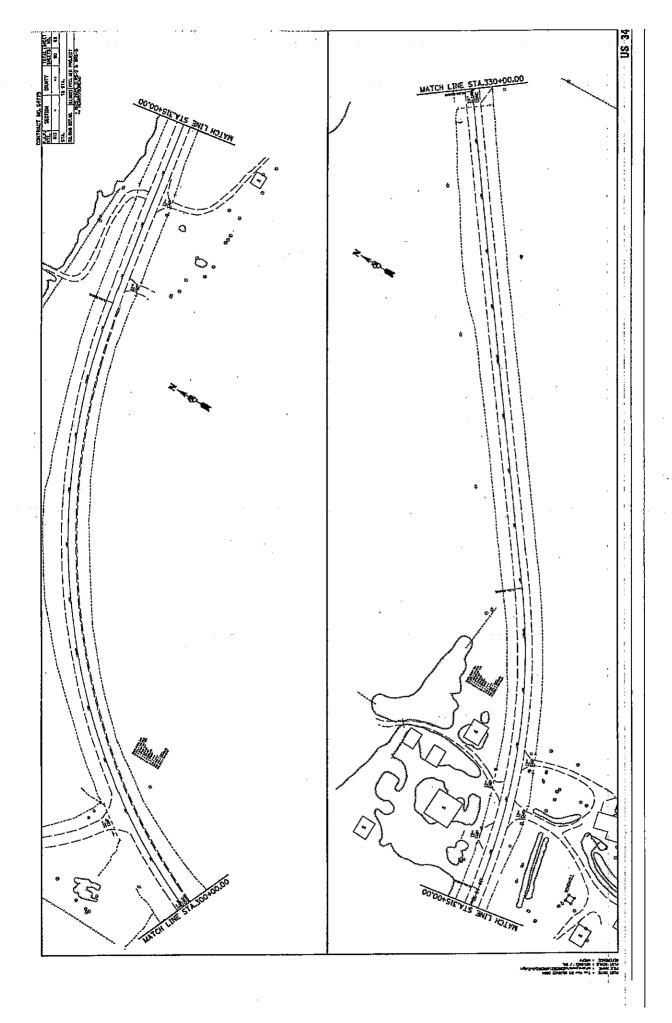


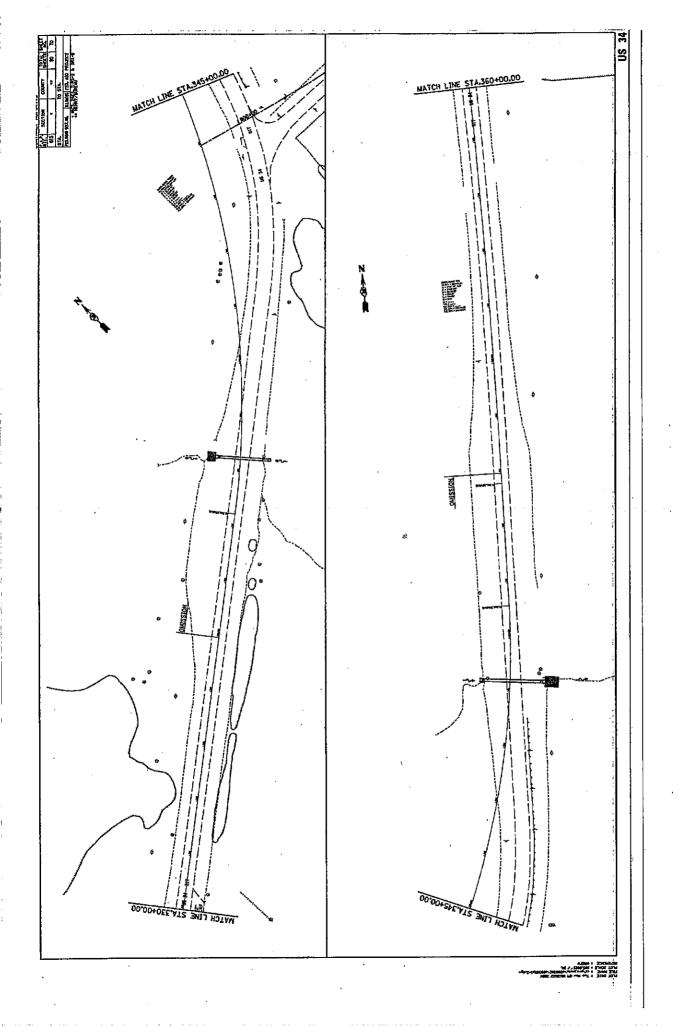


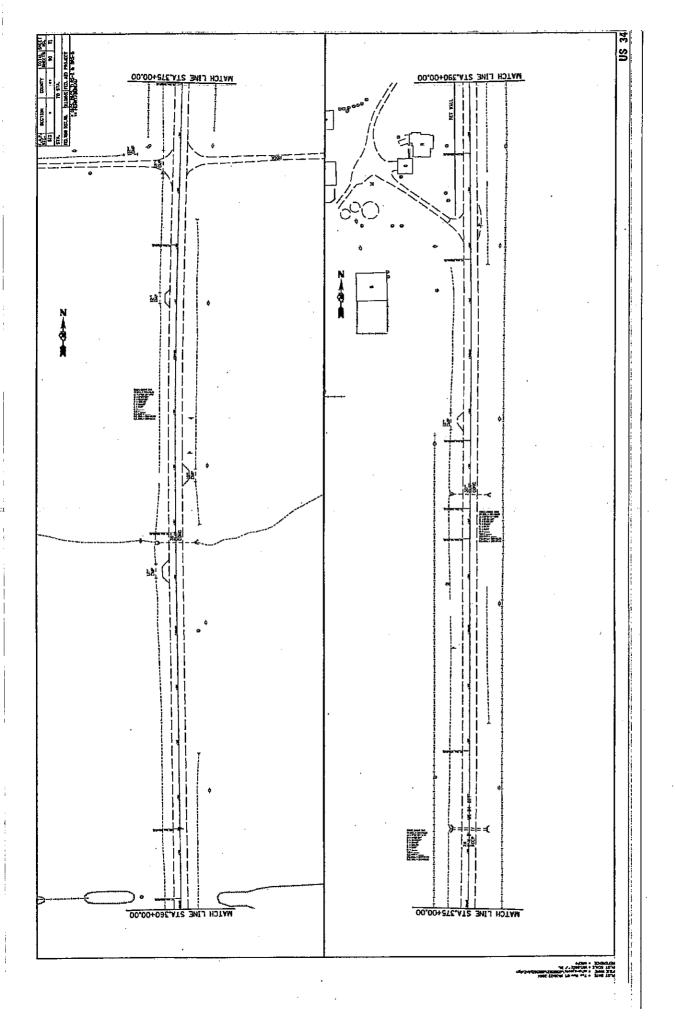


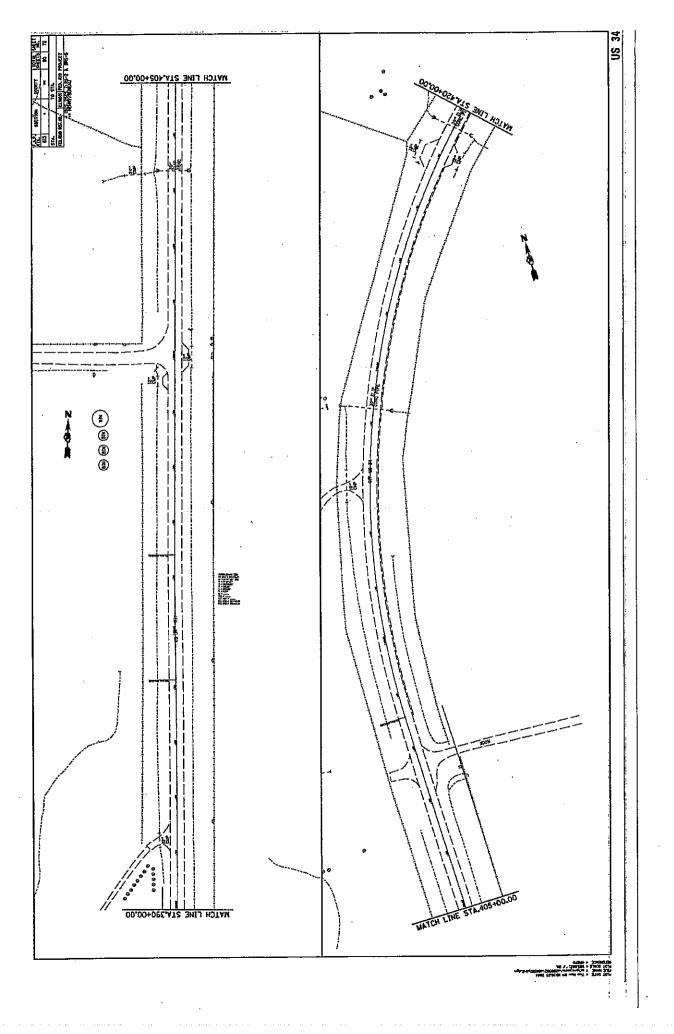


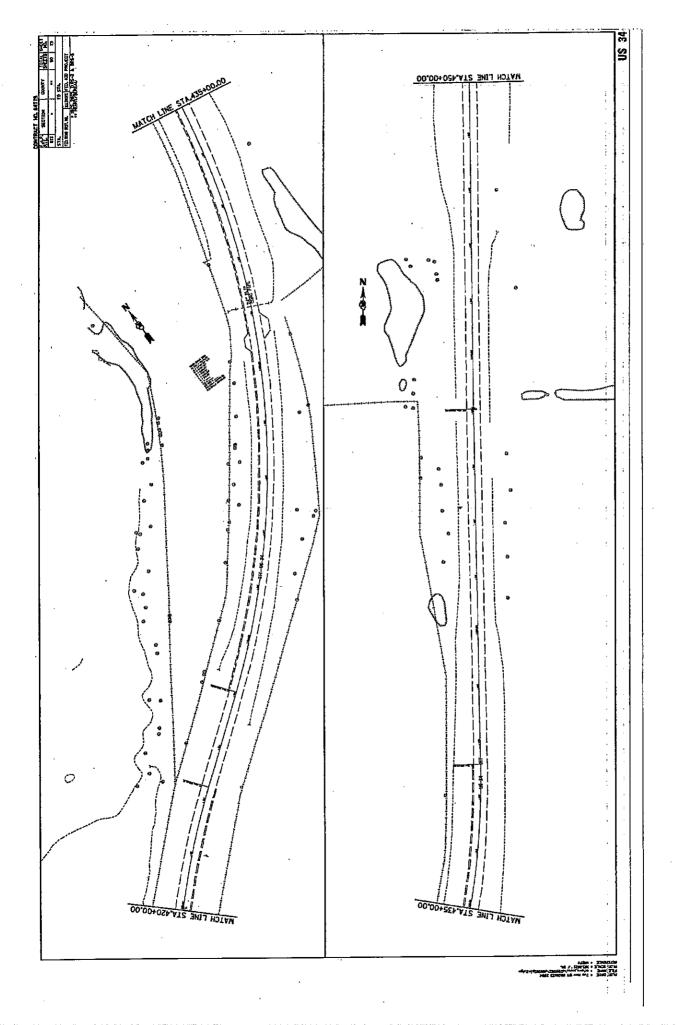


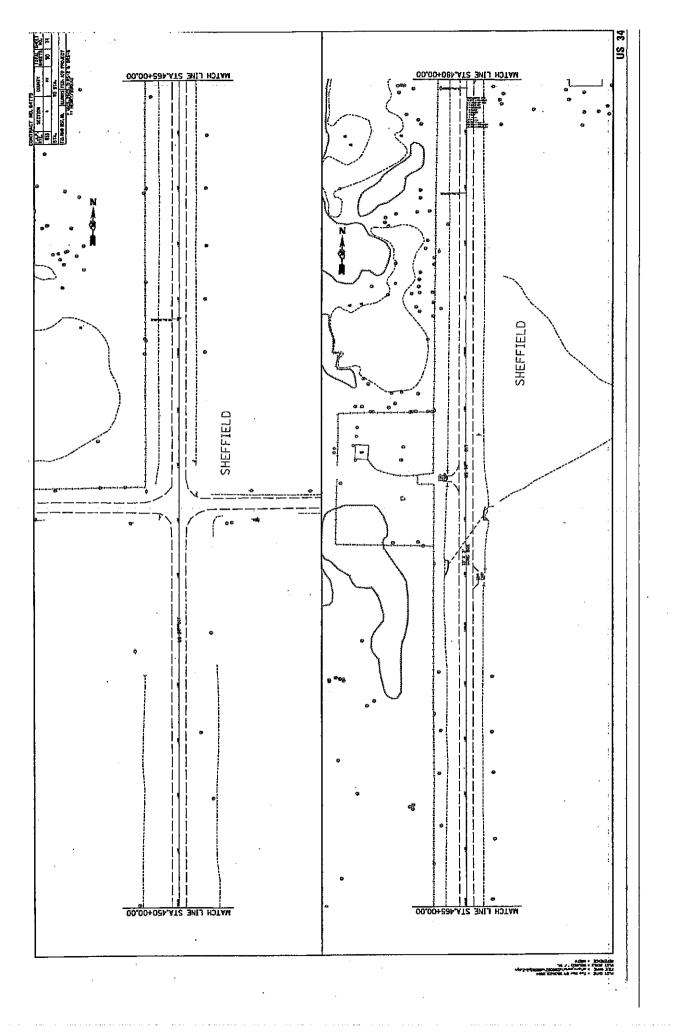


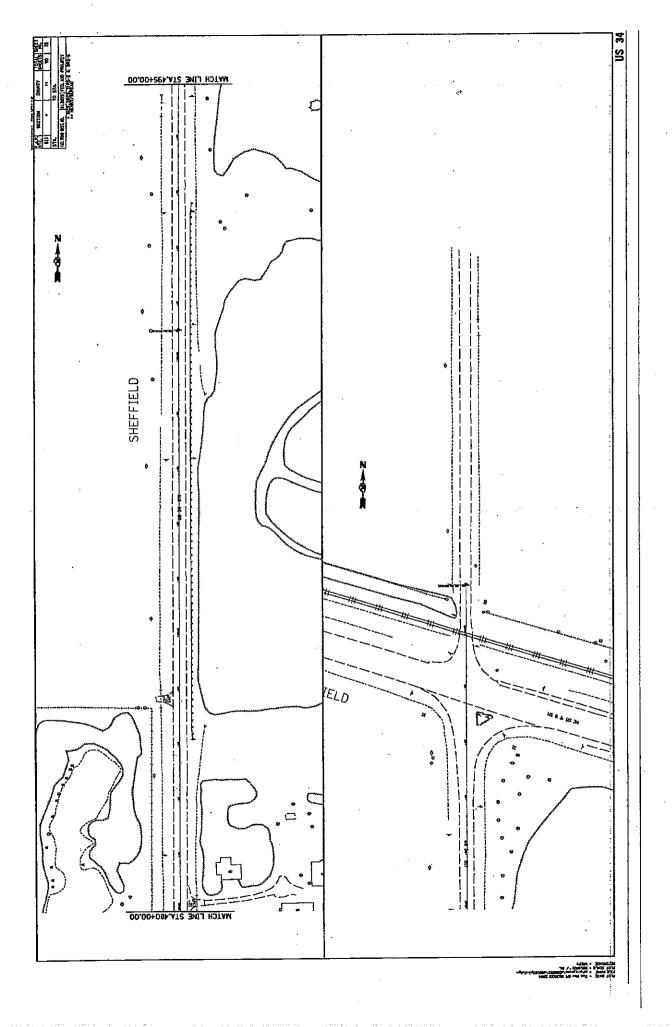


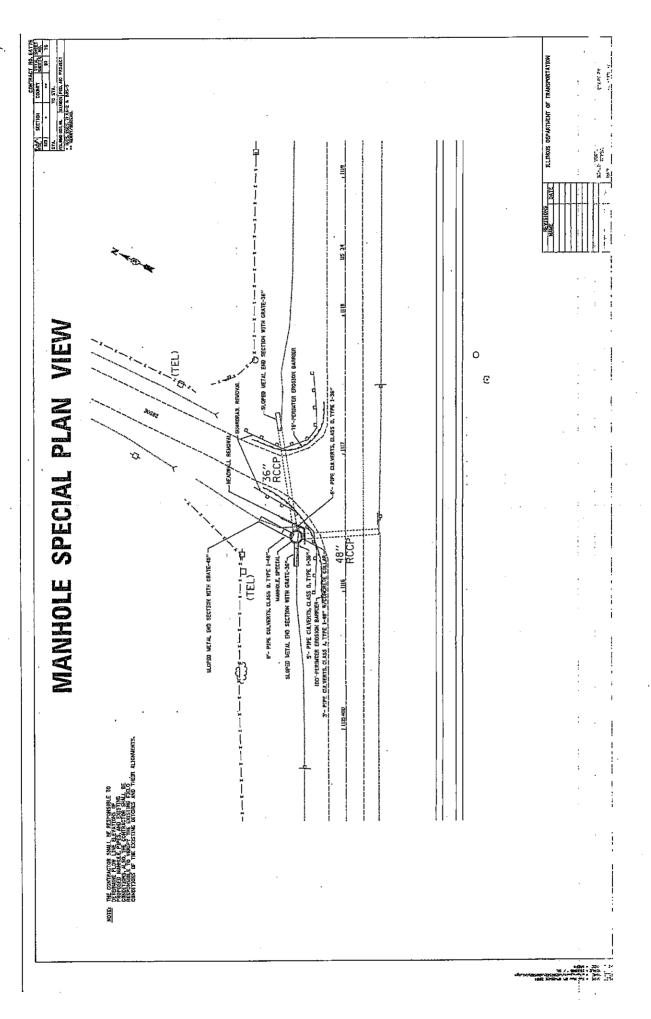












MANHOLES, SPECIAI THE MANHOLES, SPECIAL SHALL BE CONSTRUCTED ACCORDING TO SECTION 602 OF THE STANDARD SPECIFICATION AND AS SPECIFIED HEREIN.

GENERAL NOTES

#5 BAR"C" TOP & BOTTOM

CONTRACT NO. 64175

ACC SCLOB CONNET 1911/1 No. 1811

S14. 19 14. 19 19 19 11

THE MENT SPECTOR NO. 1911/1 NO. 1911

HEAD SETTING THE NO. 1911/1 NO. 1911/

#8 BAR "A" BOTTOM THE MANHOLES, SPECIAL SHALL BE PAID FOR AT THE CONTRACT UNIT PRICE PER EACH, MANHOLES SPECIAL, WHICH PRICE SHALL INCLUDE ALL FRAMES, LIDS, CLASS SI CONCRETE, REINFORCEMENT BARS, SAND CUSHION, FLAT SLAB TOPS AND ALL EXCAVATION AND BACKFILLING.

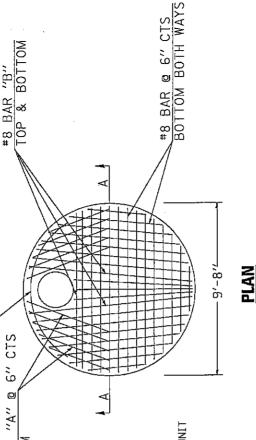
*THE CONTRACTOR SHALL USE AN INVERTED PIPE CULVERT CLASS A, TYPE 1, 96" TO CONSTRUCT THE MANHOLES, SPECIAL.

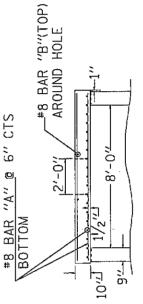
*THE BOTTOM SLAB SHALL BE REINFORCED WITH A MINIMUM OF 0.46 SQ IN/FT IN BOTH DIRECTIONS.

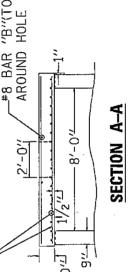
*THE TOP SLAB SHALL BE CONSTRUCTED OF CLASS SI CONCRETE WITH A MINIMUM OF 1.495 SO IN/FT OF REINFORCEMENT.

*LIFTING DEVICES SHALL BE APPROVED BY THE ENGINEER.

*CONCRETE COLLAR FOR PIPE EXTENSION SHALL BE INCLUDED IN THE CONTRACT UNIT PRICE FOR CULVERT CLASS A, TYPE 1 - 48"







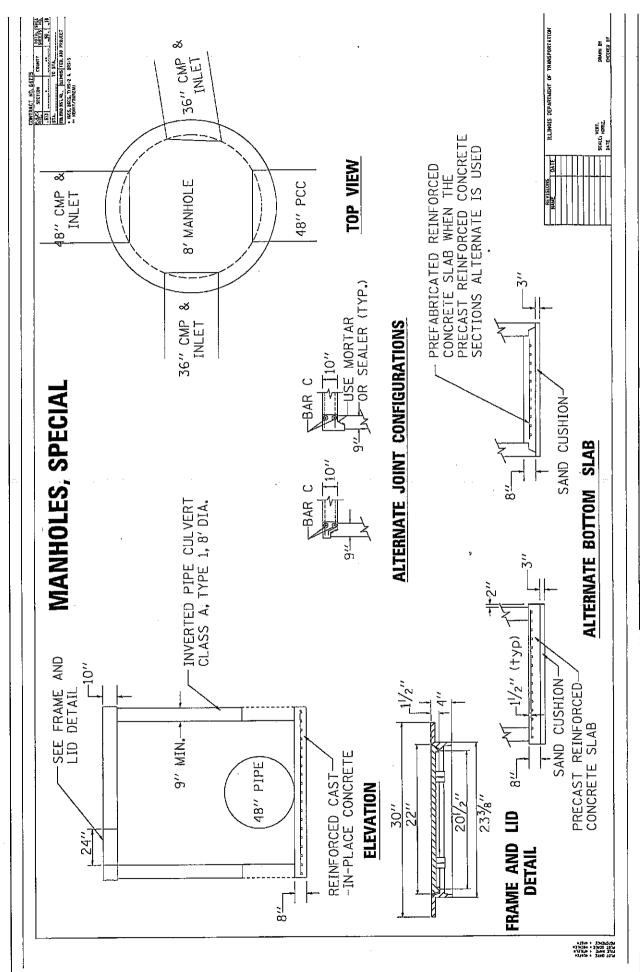
SCALE WORLZ, DATE

DATE

BAR C 70-76

...\d200502\manholes,special.dgn 11/9/2004 10:56:20 AM

#31404 # 3144 3417 #40424 # 3154 3417 #314324 # 31432 1074 #1274 # 31443434



...\d200502\manholes,special.dgn 11/9/2004 10:56:26 AM^{__}

OR RECONSTRUCTED (DETAILS FOR CURB & GUTTER REPLACEMENT) ADJUSTED BE OR INLETS BASIN CATCH

CONTRACT NO. 64775

64.6. SECTION COUNTY 18146, 59

514. To SIA. TO SI

CONCRETE CURB AND GUTTER SHALL BE CONSTRUCTED IN ACCORDANCE WITH SECTION 606 OF THE STANDARD SPECIFICATIONS, SUPPLEMENTAL SPECIFICATIONS, STANDARD 606001 AND THIS DRAWING.

CLASS SI CONCRETE SHALL BE USED THROUGHOUT.

A HOLE 40 (1 1/2) IN DIAMETER AND 225(9) DEEP SHALL BE DRILLED IN THE EXISTING CONCRETE CURB AS SHOWN. A 32x450(1 1/4 x 18) SMOOTH DOWEL BAR SHALL BE GROUTED IN THE HOLE LONGITUDINALLY.

JOINTS OF A TYPE SIMILAR TO THAT IN THE UNDER-LYING PAVEMENT (EXPANSION OR CONTRACTION) SHALL BE INSTALLED IN THE CONCRETE CURB IN ALIGNMENT WITH THE JOINTS IN THE PAVEMENT.

THE PROPOSED CONFIGURATION OF THE CURB AND SUTTER SHALL MATCH THAT REMOVED. THE LOCATION OF THE DOWEL BAR SHALL BE DETERMINED BY THE ENGINEER. ALL EXISTING TIE BARS IN EDGE OF PAVEMENT SLAB THRU REPLACEMENT AREA SHALL BE CUT OFF.

BE ADJUSTED OR RECONSTRUCTED AND SHALL INCLUDED IN THE PAY ITEM OF CATCH BASINS INLETS TO BE ADJUSTED OR RECONSTRUCTED THE WORK SHALL BE DONE IN ACCORDANCE WITH SECTION 602 OF THE STANDARD SPECIFICATIONS AND INCLUDES THE REMOVAL AND REPLACEMENT OF SOD, CONCRETE PAVEMENT AND/OR CURB AND GUTTER ADJACENT TO CATCH BASINS OR INLETS TO BE ADJUSTED OR RECONSTRUCTED AND SHALL BE INCLUDED IN THE PAY ITEM OF CATCH BASIN SPECIFIED,

ALL DIMENSIONS ARE IN MILLIMETERS (INCHES) UNLESS OTHERWISE NOTED.

#31/00 : \$100 10.7 #33/70 : \$645 3.77 #33/22 : \$565 10.9 #33/20 : \$565/21.75

32 (1 1/4) Ø COATED SMOOTH DOWEL BAR WITH CAP TO PROVIDE 25(1) EXPANSION FRAME AND GRATE REMOVE AND REPLACE SOD PROPOSED CURB AND GUTTER SAME REPAIR AS — INDICATED ON OTHER SIDE OF FRAME AND GRATE. 2-M2.15 MO. 4) BARS FILLER, IF EXISTING EXPANSION JOINT IS WITHIN 1.5m (5'-0") THE JOINT FILLER SHALL BE ELIMINATED, 25(1) PREFORMED EXPANSION JOINT Min. 600 (24) OR TO A SAWED JOINT (FULL DEPTH) CURB EXISTING AND GUTTER

WHEN "A" IS GREATER THAN 50(2), 2-NO.15(NO.4) BARS SHALL BE PLACED AS SHOWN.

REVISED 5-4-94

BITUMINOUS SHOULDER

	r 1828 SW	8 30		FED, ATD PROJECT	-
T NO. 647TS	במתאו	Ŀ	TO STA	TEL SUBS FEE	71 RS-2 & BRS-5
DNTRACT NO.	SECTION	•		TELES PELA	5, 2505, 71 8
8	1	6	\$	E	•

t = SEE TYPICAL SECTIONS FOR THICKNESS

ALL DIMENSIONS ARE IN INCHES (MILLIMETERS) UNLESS OTHERWISE NOTED.

GENERAL NOTES

THE BITUMINOUS SHOULDER SHALL BE CONSTRUCTED IN ACCORDANCE WITH SECTION 482 EXCEPT THE TOP LIFT SHALL BE BITUMINOUS CONCRETE SURFACE COURSE, SUPERPAVE, MIXTURE C, N50. THE WORK WILL BE PAID FOR AT THE CONTRACT UNIT PRICE PER TON FOR BITUMINOUS CONCRETE SURFACE COURSE, SUPERPAVE, MIXTURE C, N50, AND SQUARE YARD FOR BITUMINOUS SHOULDERS SUPERPAVE OF THE THICKNESS SPECIFIED.

USE BITUMINOUS CONCRETE SURFACE COURSE, SUPERPAVE, MIXTURE C, N50, WHEN RESURFACING EXISTING BITUMINOUS SHOULDERS, THE THICKNESS IS SHOWN ON THE TYPICAL SECTIONS. THIS WORK WILL BE PAID FOR AT THE CONTRACT UNIT PRICE PER TON FOR BITUMINOUS CONCRETE SURFACE COURSE, SUPERPAVE, MIXTURE C, N50.

REMOVAL OF MATERIAL FOR PLACEMENT OF THE BITUMINOUS SHOULDER TO BE PAID FOR IN UNITS FOR EXCAVATING AND GRADING EXISTING SHOULDERS OR FOR EARTH EXCAVATION OR EARTH EXCAVATION WIDENING.

* 4% WHEN MAINLINE IS ON TANGENT, FOR CROSS SLOPE ON SUPERELEVATION SECTION, SEE HIGHWAY STANDARD 482001 OR 482001.

CALIFORNIA OF TAXABLE PARTITION	LLINOIS DEFARINCIN OF INDOSTURININ					A 1910		ONECKED BY
44.4	1					trang. YOU.	- E	DATE
	DATE							
REVISIONS	NAME	_	-					

REV. 5-30-03

...\projects\d200502\d00502std.dgn 11/9/2004 11:18:26 AM

22140a r 2143 10/9 e12119a r 2040 31/9 e21472a r 21432 16/9 e3247 r 234312134

BITUMINOUS SURFACED PAVEMENT PAVEMENT PATCHING FOR

COMPACT NO. 64775

| ALL | SETTION | DEEPS | SETTION | SET |

LIFT PLACEMENT: SAW CUT/SCORING EXIST. BITUMINOUS SURFACE

< 4" MAY BE PLACED IN ONE LIFT,

t > 4" TO BE PLACED IN TWO LIFTS WITH 2" MIN. COMPACTED

TOP LIFT. (THIS JOINT MUST BE

VERTICAL)

THICKNESS SPECIFIED *CLASS C OR D OF

150 MIN 9

BITUMINOUS-EXISTING

SURFACE

*.

SAW CUT/SCORING

BITUMINOUS REPLACEMENT OVER PATCHES

PROPOSED UNSUITABLE SUBGRADE REMOVAL AND REPLACEMENT

BITUMINOUS REMOVAL OVER PATCHES FOR DEPTH SPECIFIED PATCHING AS DIRECTED BY THE ENGINEER

SEQUENCE OF CONSTRUCTION:

EXISTING PAVEMENT

- 1. REMOVE THE EXISTING BITUMINOUS SURFACE.
- RESIDENT ENGINEER WILL DETERMINE IF LOCATION IS TO BE PATCHED OR TO ONLY REPLACE BITUMINOUS SURFACE.
- REMOVE AND REPLACE FULL DEPTH PATCHES AT LOCATIONS DIRECTED BY THE ENGINEER. ζ,
- REPLACE BITUMINOUS SURFACE OVER FULL DEPTH PATCHES AND AT LOCATIONS OF BITUMINOUS SURFACE REMOVAL,

GENERAL NOTES:

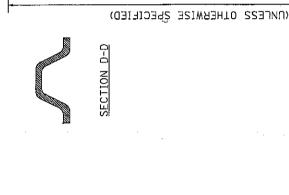
- THE WIDTH OF THE FULL DEPTH PATCH OVER A TRENCH SHALL BE 300 (12) WIDER ON EACH SIDE OF THE TRENCH, Ļ
- PROVISION "PATCHING WITH BITUMINOUS 2. FOR BASIS OF PAYMENT: SEE SPECIAL OVERLAY REMOVAL",

SCALE, YERT, DATE HORIZ,

ALL DIMENSIONS ARE IN MILLIMETERS (INCHES) UNLESS OTHERWISE NOTED

#33160 x 2160 10.4 #33173 x 3744 3.47 #33708 x 2362 10.9 #1878 x 33624337

DELINEATOR AND POST ORIENTATION



(I) S2



POST

MIN. 18 HOLES SPACED
AT 25 (1) CTS

DELINEATORS SHALL BE INSTALLED ACCORDING TO STANDARD 635001 EXCEPT THAT THE POST SHALL BE ROTATED 180°. THE POST WILL HAVE THE WIDE SIDE FACING TRAFFIC AND THE DELINEATOR ATTACHECD AS SHOWN ABOVE.

DELINEATOR

DIRECTION OF TRAFFIC

DATE 1-31-00

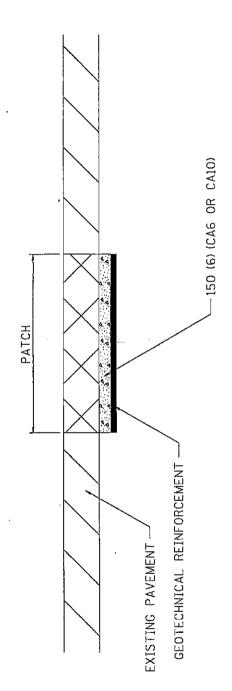
(I₁/4)

...\projects\d200502\d00502std.dgn 11/9/2004 11:19:14 AM

#100 0 100 0

SUBGRADE REPLACEMENT

| CONTRACT NO. 64729 | CONTRACT NO. 64729 | CONTRACT |



NOTES:

The Engineer will determine which patches will require Subgrade Replacement, generally when the Ou of the Subgrade < 0.3TSF or if patch density is questionable.

UNSTABLE SUBGRADE MATERIAL SHALL BE REMOVED AND DISPOSED OF BY THE CONTRACTOR.

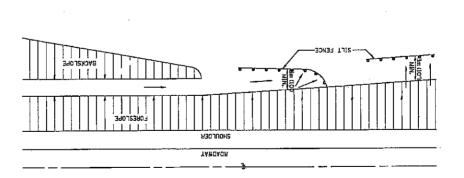
This work willbe paid for at the contract unit price per \mathfrak{m}^3 (CU, YD.) for GRANULAR SUBGRADE REPLACEMENT and per m2 (SQ, YD,) for GEOTECHNICAL REINFORCEMENT.

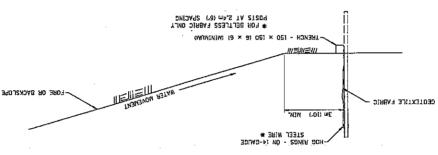
ALL DIMENSIONS ARE IN MILLIMETERS (INCHES) UNLESS OTHERWISE NOTED.

#3160# : \$160 20.0 \$18 947 : \$1620 \$18 95 53 95 53 \$18 95 53 95 53 \$18 95 53 53 \$18 95

...\projects\d200502\d00502std.dgn 11/9/2004 11:19:03 AM

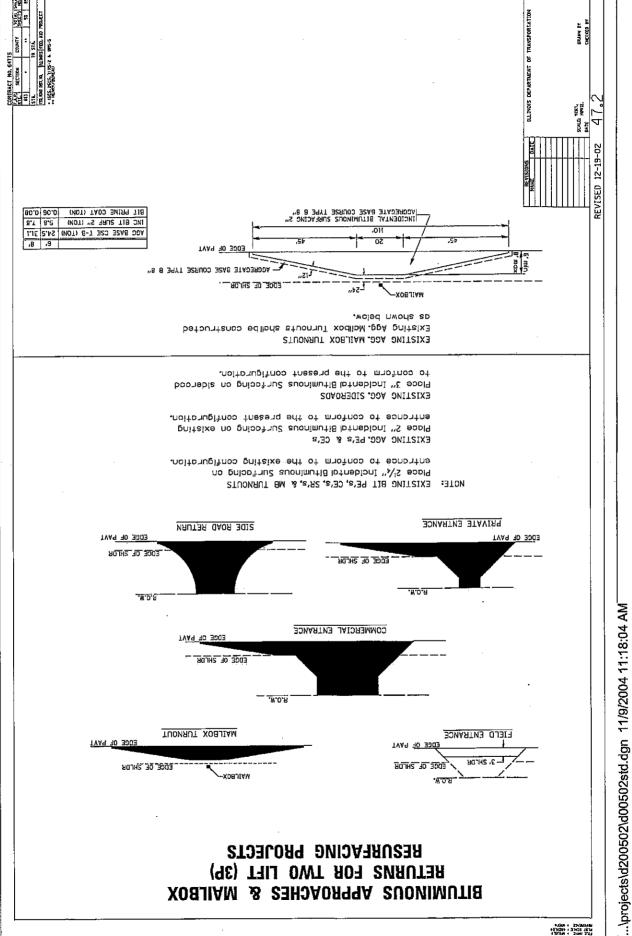
FROSION CONTROL DETAILS FOR





DETAILS OF SILT FENCE-

REVISED 10-22-01

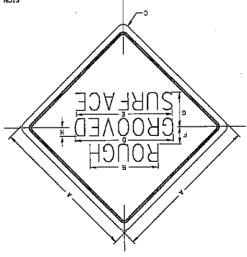


...\projects\d200502\d00502std.dgn 11/9/2004 11:18:09 AM

TLLINOIS STANDARD W8-1107

ROUGH GROOVED SURFACE SIGN

SICN PANEL TYPE 1



CENERAL NOTES

SIGN PANELS AND FACE MATERIALS SHALL BE ACCORDING TO SECTION TSO OF THE STANDARD SPECIFICATIONS METAL POSTS SHALL BE IN ACCORDANCE WITH STD. TSOOIL.

ALL MOUNTING HARDWARE SHALL BE ALUMINUM. STAINLESS STEEL, SINC OR CADMIUM PLATED STEEL AND SHALL BE INCIDENTAL TO THE COST OF THE INSTALLATION.

ALL DIMENSIONS ARE IN MILLIMETERS (INCHES)

COLOR: LEGEND AND BORDER - BLACK NON-RELFLECTIVE

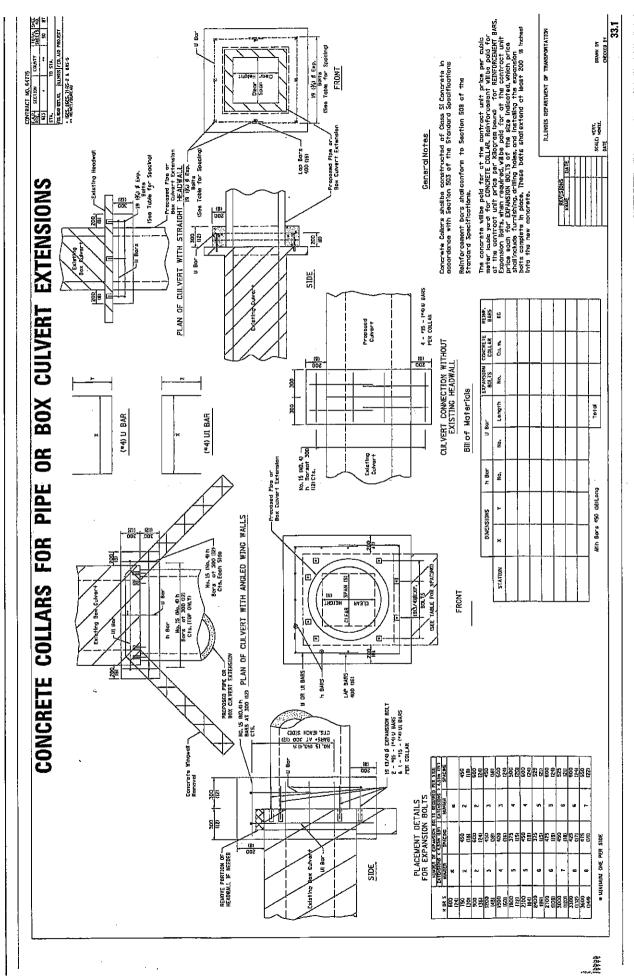
88 (2.5)	325	(6,0) 150	SZ8	(0,6E)	27 (0,ξ)	009	1200	1200×1200
H	5	3	3	D.	0	9	٧	3ZIS

09b-Þ9	30	20 (0.8)	ЭΣ	Эĭ	21	(86×84) 0021×0031	
BLANK STD.		изаям	ε	2 3		7716	
	наовов			SENIT	3ZIS NOLS		
				SERIES	14013		

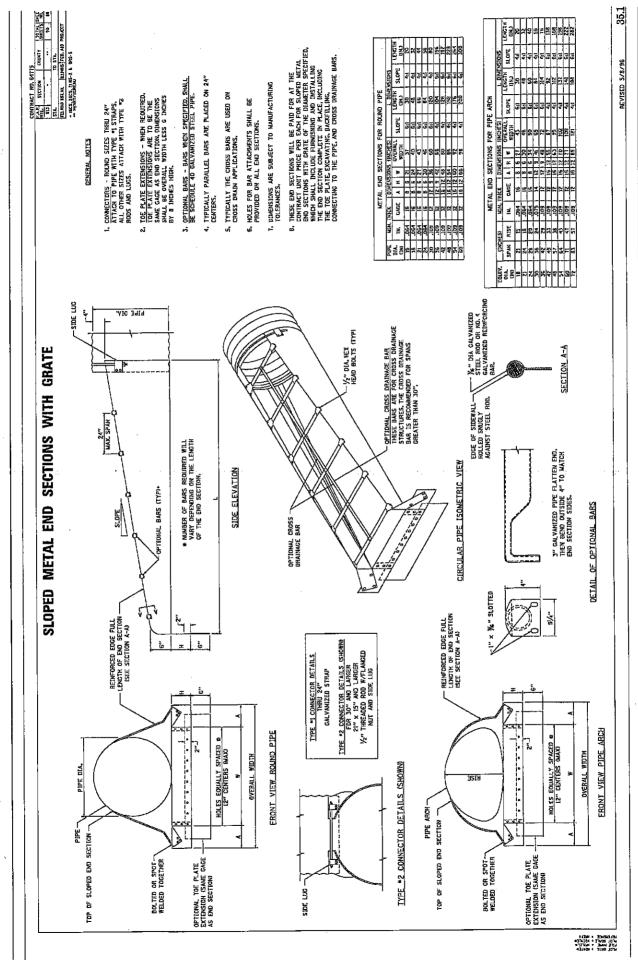
YES DIMENSIONS IN INCHESS

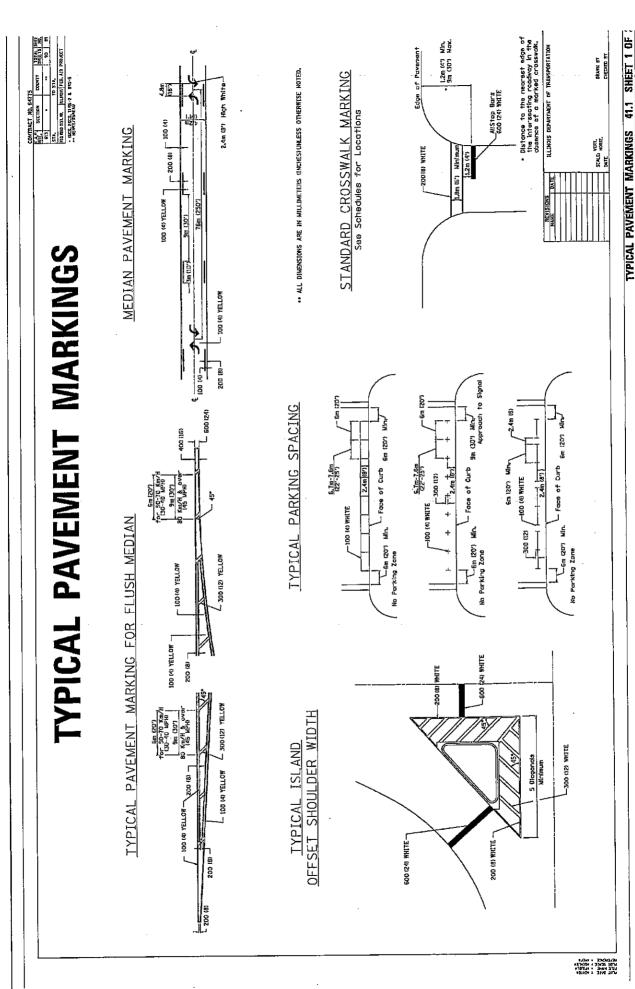
麗島	
40 40 40 40 40 40 40 40 40 40 40 40 40 4	
1 ST	444
CONTRACT NO. 64775	THE VIEW OF THE PARTY AND ADDRESS OF THE PARTY
CONTRACT A	. 1525

ILLENOIS DEPARTMENT OF TRANSPORTATION		CHECKED BY	
EPARTHENT OF			91,2
ILLÉNOTS D		SCALE YERT. DATE	
OATE			8
REVISIONS			REVISED 1-27-00

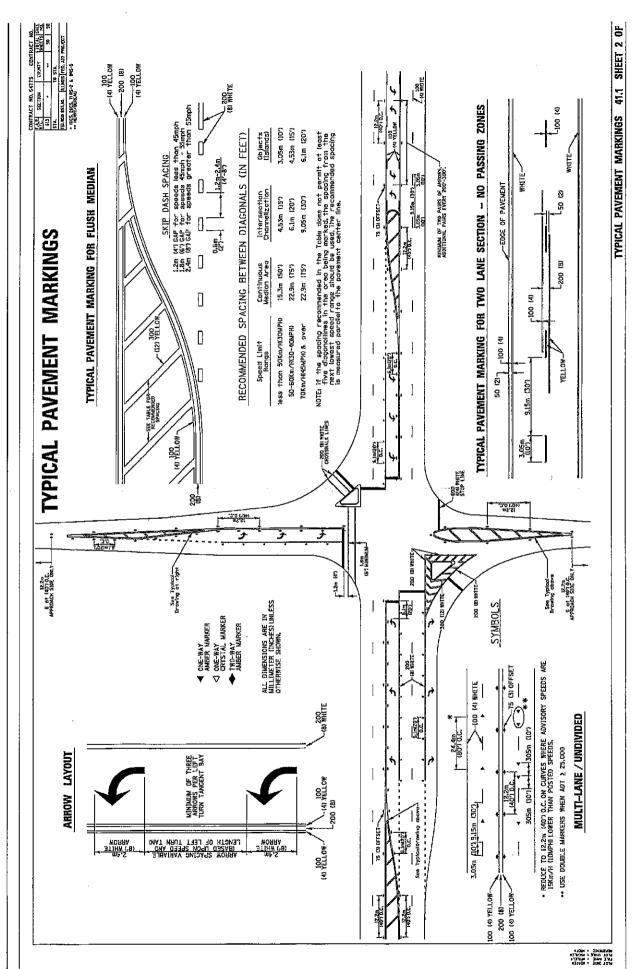


...\projects\d200502\d00502std.dgn 11/9/2004 11:18:49 AM





___.\projects\d200502\d00502std.dgn 11/9/2004 11:17:48 AM^{__}



...\projects\d200502\d00502std.dgn 11/9/2004 11:17:54 AM

ILLINOIS DEPARTMENT OF LABOR

PREVAILING WAGES FOR HENRY AND BUREAU COUNTIES EFFECTIVE FEBRUARY 2005

The Prevailing rates of wages are included in the Contract proposals which are subject to Check Sheet #5 of the Supplemental Specifications and Recurring Special Provisions. The rates have been ascertained and certified by the Illinois Department of Labor for the locality in which the work is to be performed and for each craft or type of work or mechanic needed to execute the work of the Contract. As required by Prevailing Wage Act (820 ILCS 130/0.01, et seq.) and Check Sheet #5 of the Contract, not less than the rates of wages ascertained by the Illinois Department of Labor and as revised during the performance of a Contract shall be paid to all laborers, workers and mechanics performing work under the Contract. Post the scale of wages in a prominent and easily accessible place at the site of work.

If the Illinois Department of Labor revises the prevailing rates of wages to be paid as listed in the specification of rates, the contractor shall post the revised rates of wages and shall pay not less than the revised rates of wages. Current wage rate information shall be obtained by visiting the Illinois Department of Labor web site at http://www.state.il.us/agency/idol/ or by calling 312-793-2814. It is the responsibility of the contractor to review the rates applicable to the work of the contract at regular intervals in order to insure the timely payment of current rates. Provision of this information to the contractor by means of the Illinois Department of Labor web site satisfies the notification of revisions by the Department to the contractor pursuant to the Act, and the contractor agrees that no additional notice is required. The contractor shall notify each of its subcontractors of the revised rates of wages.

Bureau County Prevailing Wage for February 2005

Trade Name		TYP (FRMAN					Pensn	Vac	Trng
ASBESTOS ABT-GEN		ALL			24.140					4.500		
ASBESTOS ABT-MEC		BLD		23.300	24.800	1.5	1.5	2.0	3.640	5.520	0.000	0.000
BOILERMAKER		BLD		28.970	31.970	2.0	2.0	2.0	7.020	6.600	0.000	0.210
BRICK MASON		BLD		26.780	27.780	1.5	1.5	2.0	4.870	5.750	0.000	0.340
CARPENTER		BLD			26.470					6.670		
CARPENTER		HWY			25.510							
CEMENT MASON		ALL			28.000		2.0			6.590		
CERAMIC TILE FNSHER		BLD		22.930	0.000					3.500		
COMMUNICATION TECH		BLD			28.320					8.600		
ELECTRIC PWR EQMT OP ELECTRIC PWR GRNDMAN		ALL ALL			31.060 31.060		1.5 1.5			7.070 4.850		
ELECTRIC PWR GRNDMAN ELECTRIC PWR LINEMAN		ALL			31.060		1.5			7.590		
ELECTRIC PWR TRK DRV		ALL			31.060		1.5			5.090		
ELECTRICIAN		BLD			35.380		1.5	2.0		10.06		
ELEVATOR CONSTRUCTOR		BLD			33.850		2.0			3.420		
GLAZIER		BLD			25.270		1.5			5.550		
HT/FROST INSULATOR		BLD		31.650	33.400	1.5	1.5	2.0	7.260	8.360	0.000	0.230
IRON WORKER		ALL		25.650	27.650	1.5	1.5	2.0	6.440	9.410	0.000	0.570
LABORER		ALL		22.390	23.140	1.5	1.5	2.0	5.000	4.500	0.000	0.500
LABORER, SKILLED		BLD			23.540		1.5			4.500		
LABORER, SKILLED		HWY			23.540		1.5			4.500		
LATHER		BLD			26.470		1.5			6.670		
MACHINIST		BLD			36.290					4.100		
MARBLE FINISHERS		BLD		22.930	0.000					3.500		
MARBLE MASON		BLD			25.780					5.000		
MILLWRIGHT OPERATING ENGINEER	Ε	BLD '	1		33.900 39.800			2.0		8.930 4.850		
OPERATING ENGINEER	E	BLD 2			39.800		2.0			4.850		
OPERATING ENGINEER	E	BLD 3			39.800		2.0			4.850		
OPERATING ENGINEER	E	BLD 4			39.800		2.0			4.850		
OPERATING ENGINEER	E	HWY 1			39.800		1.5			4.850		
OPERATING ENGINEER	E	HWY 2	2	35.250	39.800	1.5	1.5	2.0	6.050	4.850	1.800	0.600
OPERATING ENGINEER	E	HWY 3	3	33.200	39.800	1.5	1.5	2.0	6.050	4.850	1.800	0.600
OPERATING ENGINEER	E	HWY 4	4	31.800	39.800	1.5			6.050	4.850	1.800	0.600
OPERATING ENGINEER	E	HWY !			39.800			2.0		4.850		0.600
OPERATING ENGINEER	M				28.160					7.500		
OPERATING ENGINEER	M				28.160					7.500		
OPERATING ENGINEER	W				28.160					7.500		
OPERATING ENGINEER	W				26.690					7.500		
OPERATING ENGINEER OPERATING ENGINEER	W				26.690 26.690					7.500 7.500		
PAINTER	VV	ALL	ر		26.300					4.200		
PAINTER SIGNS		BLD			28.240					2.010		
PILEDRIVER		BLD			26.720					6.670		
PILEDRIVER		HWY			25.510					6.670		
PIPEFITTER		BLD			37.000					5.600		
PLASTERER		BLD		27.000	28.000	2.0	2.0	2.0	4.800	6.590	0.000	0.050
PLUMBER		BLD		34.960	36.960	1.5	1.5	2.0	4.600	7.490	0.000	0.520
ROOFER		BLD			24.760					2.460		
SHEETMETAL WORKER		BLD			30.990					5.430		
SPRINKLER FITTER		BLD			30.890					4.950		
STONE MASON		BLD			27.780					5.750		
TELECOM WORKER		ALL			23.400					2.650		
TERRAZZO FINISHER TILE LAYER		BLD BLD		22.930	0.000 26.470					3.500 6.670		
TILE LAYER TILE MASON		BLD			25.780					5.000		
TRUCK DRIVER			1	24.235						2.750		
TRUCK DRIVER				24.635						2.750		

TRUCK DRIVER	ALL 3 24	.835 0.000	1.5 1	1.5 2.0	6.500	2.750	0.000	0.000
TRUCK DRIVER	ALL 4 25	.085 0.000	1.5 1	1.5 2.0	6.500	2.750	0.000	0.000
TRUCK DRIVER	ALL 5 25	.835 0.000	1.5 1	1.5 2.0	6.500	2.750	0.000	0.000
TRUCK DRIVER	O&C 1 19	.388 0.000	1.5 1	1.5 2.0	6.500	2.750	0.000	0.000
TRUCK DRIVER	O&C 2 19	.708 0.000	1.5 1	1.5 2.0	6.500	2.750	0.000	0.000
TRUCK DRIVER	O&C 3 19	.868 0.000	1.5 1	1.5 2.0	6.500	2.750	0.000	0.000
TRUCK DRIVER	O&C 4 20	.068 0.000	1.5 1	1.5 2.0	6.500	2.750	0.000	0.000
TRUCK DRIVER	O&C 5 20	.668 0.000	1.5 1	1.5 2.0	6.500	2.750	0.000	0.000
TUCKPOINTER	BLD 26	.780 27.780	1.5 1	1.5 2.0	4.870	5.750	0.000	0.340

Legend:

M-F>8 (Overtime is required for any hour greater than 8 worked each day, Monday through Friday.

OSA (Overtime is required for every hour worked on Saturday)

OSH (Overtime is required for every hour worked on Sunday and Holidays)

H/W (Health & Welfare Insurance)

Pensn (Pension)

Vac (Vacation)

Trng (Training)

Explanations

BUREAU COUNTY

OPERATING ENGINEERS (EAST) - That part of the county East of Route 26.

The following list is considered as those days for which holiday rates of wages for work performed apply: New Years Day, Memorial/Decoration Day, Fourth of July, Labor Day, Veterans Day, Thanksgiving Day, Christmas Day. Generally, any of these holidays which fall on a Sunday is celebrated on the following Monday. This then makes work performed on that Monday payable at the appropriate overtime rate for holiday pay. Common practice in a given local may alter certain days of celebration such as the day after Thanksgiving for Veterans Day. If in doubt, please check with IDOL.

Oil and chip resealing (O&C) means the application of road oils and liquid asphalt to coat an existing road surface, followed by application of aggregate chips or gravel to coated surface, and subsequent rolling of material to seal the surface.

EXPLANATION OF CLASSES

ASBESTOS - GENERAL - removal of asbestos material from any place in a building, including mechanical systems where those mechanical systems are to be removed. This includes the removal of asbestos materials from ductwork or pipes in a building when the building is to be demolished at the time or at some close future date.

ASBESTOS - MECHANICAL - removal of asbestos material from mechanical systems, such as pipes, ducts, and boilers, where the mechanical systems are to remain.

Assisting, helping or supporting the tile, marble and terrazzo mechanic by performing their historic and traditional work assignments required to complete the proper installation of the work covered by said crafts. The term "Ceramic" is used for naming the classification only and is in no way a limitation of the product handled. Ceramic takes into consideration most hard tiles.

COMMUNICATION TECHNICIAN

Installation, operation, inspection, maintenance, repair and service of radio, television, recording, voice, sound and vision production and reproduction, telephone and telephone interconnect, facsimile, equipment and appliances used for domestic, commercial, educational and entertainment purposes, pulling of wire through conduit but not the installation of conduit.

LABORER, SKILLED - BUILDING AND HIGHWAY

The skilled laborer building (BLD) and heavy & highway (HWY) classification shall encompass the following types of work, irrespective of the site of the work: flagging, caisson worker plus depth, gunnite nozzle men, lead man on sewer work, welders, cutter burners and torchmen, chain saw operator, paving breaker, jackhammer and drill operators, layout man and/or drainage tile layer, steel form setter - street and highway, air tamping hammerman, signal man on crane, concrete saw operator, concrete saw operator walk behind, screenman on asphalt pavers, front end man on chip spreader, laborers tending masons with hot material or where foreign materials are used, multiple concrete duct - leadman, luteman, asphalt raker, curb asphalt machine operator, ready mix scalemen (permanent, portable or temporary plant), laborers handling masterplate or similar materials, laser beam operator, coring machine operator, plaster tenders, underpinning and shoring of buildings, material selector when working with fire-brick or castable material, fire watch, signaling of all power equipment, tree topper or trimmer when in connection with construction, and diver tender.

TRUCK DRIVER - BUILDING, HEAVY AND HIGHWAY CONSTRUCTION Class 1. Drivers on 2 axle trucks hauling less than 9 ton. Air compressor and welding machines and brooms, including those pulled by separate units, truck driver helpers, warehouse employees, mechanic helpers, greasers and tiremen, pickup trucks when hauling materials, tools, or workers to and from and on-the-job site, and fork lifts up to 6,000 lb. capacity.

- Class 2. Two or three axle trucks hauling more than 9 ton but hauling less than 16 ton. A-frame winch trucks, hydrolift trucks, vactor trucks or similar equipment when used for transportation purposes. Fork lifts over 6,000 lb. capacity, winch trucks, four axle combination units, and ticket writers.
- Class 3. Two, three or four axle trucks hauling 16 ton or more. Drivers on water pulls, articulated dump trucks, mechanics and working forepersons, and dispatchers. Five axle or more combination units.
- Class 4. Low Boy and Oil Distributors.
- Class 5. Drivers who require special protective clothing while employed on hazardous waste work.

This shall encompass laborers, workers and mechanics who drive contractor or subcontractor owned, leased, or hired pickup, dump, service, or oil distributor trucks. The work includes transporting materials and equipment (including but not limited to, oils, aggregate supplies, parts, machinery and tools) to or from the job site; distributing oil or liquid asphalt and aggregate; stock piling material when in connection with the actual oil and chip contract. The Truck Driver (Oil & Chip Resealing) wage classification does not include supplier delivered materials.

OPERATING ENGINEERS - BUILDING - EAST

- Class 1. Assistant Craft Foreman; Craft Foreman; Mechanic; Asphalt Plant; Asphalt Spreader; Autograde; Backhoes w/Caisson attachment; Batch Plant; Benoto; Boiler and Throttle Valve; Caisson Rigs; Central Redi-Mix Plant; Combination Back Hoe Front End-loader Machine; Compressor and Throttle Valve; Concrete Breaker (Truck Mounted); Concrete Conveyor; Concrete Paver; Concrete Placer; Concrete Pump (Truck Mounted); Concrete Tower; Cranes, All; Cranes, Hammerhead; Creter Crane; Crusher, Stone, etc.; Derricks, All; Derricks, Traveling; Formless Curb and Gutter Machine; Grader, Elevating; Grouting Machines; Highlift Shovels or Front Endloader 2-1/4 yd. and over; Hoists, Elevators, outside type rack and pinion and similar machines; Hoists, one, two and three Drum; Hoists, Two tugger One Floor; Hydraulic Backhoes; Hydraulic Boom Trucks; Hydro Vac (and similar equipment.); Locomotives, All; Motor Patrol; Pile Drivers and Skid Rig; Post Hole Digger; Pre-Stress Machine; Pump Cretes; Squeeze Cretes-screw Type Pumps; Gypsum Bulker and Pump; Roto Mill Grinder; Scoops - Tractor Drawn; Slip-form Paver; Straddle Buggies; Tournapull; Tractor with Boom and Side Boom; Trenching Machines.
- Class 2. Boilers; Broom, All Power Propelled; Bulldozers; Concrete Mixer (Two Bag and Over); Conveyor, Portable; Forklift Trucks; Greaser Engineer; Highlift Shovels or Front Endloaders under 2-1/4 yd.; Hoists, Automatic; Hoists, inside Freight Elevators; Hoists, Sewer Dragging Machine; Hoists, Tugger Single Drum; Laser Screed; Rock Drill (self-propelled); Rock Drill (Truck mounted); Rollers, All; Steam Generators; Tractors, All; Tractor Drawn Vibratory Roller; Winch Trucks with "A" Frame.
- Class 3. Air Compressors; Combination Small Equipment Operator; Generators; Heaters, Mechanical; Hoists, Inside Elevators (Rheostat Manual Controlled); Hoists, Inside Elevators; Hydraulic Power Units (Pile Driving and Extracting); Vibratory Roller; Lowboys; Pumps, over 3" (1 to 3 not to exceed a total of 300 ft.); Pumps, Well Points; Welding Machines (2 through 5); Winches, 4 small Electric Drill Winches.
- Class 4. Bobcat/Skid Steer Loader; Brick Forklift; Hoists, Inside Elevators push button with automatic doors; Oilers.

OPERATING ENGINEERS - HEAVY AND HIGHWAY CONSTRUCTION - EAST

Class 1. Craft Foreman; Asphalt Plant; Asphalt Heater and Planer Combination; Asphalt Heater Scarfire; Asphalt Spreader; Autograder; ABC Paver; Backhoes with Caisson Attachment; Belt Loader; Caisson Rigs; Car Dumper; Central Redi-Mix Plant; Combination Backhoe Front Endloader Machine, (1 cu. yd. Backhoe Bucket or over or with attachments); Concrete Breaker (Truck Mounted); Concrete Conveyor; Concrete Paver over 27E cu. ft.; Concrete Placer; Concrete Tube Float;

Cranes, all attachments; Cranes, Hammerhead, Linden, Peco & Machines of a like nature; Creter Crane; Crusher, Stone, etc.; Derricks, All; Derrick Boats; Derricks, Traveling; Dowell Machine; Dredges; Field Mechanic-Welder; Formless Curb and Gutter Machine; Gradall and Machines of a like nature; Grader, Elevating; Grader, Motor Grader, Motor Patrol, Auto Patrol, Form Grader, Pull Grader, Subgrader; Guard Rail Post Driver Truck Mounted; Hoists, One, Two and Three Drum; Hydraulic Backhoes; Mucking Machine; Pile Drivers and Skid Rig; Pre-Stress Machine; Pump Cretes Dual Ram; Rock/Track Tamper; Rock Drill - Truck Mounted; Roto Mill Grinder; Slip-Form Paver; Soil Test Drill Rig (Truck Mounted); Straddle Buggies; Hydraulic Telescoping form (Tunnel); Tractor Drawn Belt Loader with attached pusher; Tractor with Boom; Tractaire with Attachments; Trenching Machine; Truck Mounted Concrete Pump with Boom; Raised or Blind Hole; Drills (Tunnel Shaft); Underground Boring and/or Mining Machines; Wheel Excavator; Widener (APSCO).

Class 2. Batch Plant; Bituminous Mixer; Boiler and Throttle Valve; Bulldozers; Car Loader Trailing Conveyors; Combination Backhoe Front Endloader Machine (less than 1 cu. yd. Backhoe Bucket or over or with attachments); Compressor and Throttle Valve; Compressor, Common Receiver (3); Concrete Breaker or Hydro Hammer; Concrete Grinding Machine; Concrete Mixer or Paver 7S Series to and including 27 cu. ft.; Concrete Spreader; Concrete Curing Machine, Burlap Machine, Belting Machine and Sealing Machine; Concrete Wheel Saw; Conveyor Muck Cars (Haglund or Similar Type); Drills, All; Finishing Machine -Concrete; Greaser Engineer; Highlift Shovels or Front Endloader; Hoist - Sewer Dragging Machine; Hydraulic Boom Trucks (All Attachments); Hydro-Blaster; Locomotives, Dinky; Laser Screed; Pump Cretes; Squeeze Cretes-Screw Type Pumps, Gypsum Bulker and Pump; Rock Drill - Crawler or Skid Rig; Rock Drill - Truck Mounted; Roller, Asphalt; Rotory Snow Plows; Rototiller, Seaman, etc., self-propelled; Scoops - Tractor Drawn; Self-Propelled Compactor; Spreader - Chip - Stone, etc.; Scraper; Scraper - Prime Mover in Tandem; Tank Car Heater; Tractors, Push, Pulling Sheeps Foot, Disc, Compactor, etc. Tug Boats.

Class 3. Boilers; Brooms, All Power Propelled; Cement Supply Tender; Compressor, Common Receiver (2); Concrete Mixer (Two Bag and Over); Conveyor, Portable; Farm-Type Tractors Used for Mowing, Seeding, etc.; Fireman on Boilers; Forklift Trucks; Grouting Machine; Hoists, Automatic; Hoists, All Elevators; Hoists, Tugger Single Drum; Jeep Diggers; Pipe Jacking Machines; Post-Hole Digger; Power Saw, Concrete Power Driven; Pug Mills; Rollers, other than asphalt; Seed and Straw Blower; Steam Generators; Stump Machine; Winch Trucks with "A" Frame; Work Boats; Tamper - Form-Motor Driven.

Class 4. Air Compressor; Combination - Small Equipment Operator; Directional Boring Machine; Generators; Heaters, Mechanical; Hydraulic Power Unit (Pile Driving, Extracting, or Drilling); Hydro-Blaster; Light Plants, All (1 through 5); Pumps, over 3" (1 to 3 not to exceed a total of 300 ft.); Pumps; Tractaire; Welding Machines (2 through 5); Winches.

Class 5. Bobcats (All); Brick Forklifts; Oilers.

OPERATING ENGINEERS - BUILDING - WEST

Class 1. Cranes; Overhead Cranes; Gradall; All Cherry Pickers; Mechanics; Central Concrete Mixing Plant Operator; Road Pavers (27E - Dual Drum - Tri Batchers); Blacktop Plant Operators and Plant Engineers; 3 Drum Hoist; Derricks; Hydro Cranes; Shovels; Skimmer Scoops; Koehring Scooper; Drag Lines; Backhoe; Derrick Boats; Pile Drivers and Skid Rigs; Clamshells; Locomotive Cranes; Dredge (all

types) Motor Patrol; Power Blades - Dumore - Elevating and similar types; Tower Cranes (Crawler-Mobile) and Stationary; Crane-type Backfiller; Drott Yumbo and similar types considered as Cranes; Caisson Rigs; Dozer; Tournadozer; Work Boats; Ross Carrier; Helicopter; Tournapulls - all and similar types; Scoops (all sizes); Pushcats; Endloaders (all types); Asphalt Surfacing Machine; Slip Form Paver; Rock Crusher; Heavy Equipment Greaser; CMI, CMI Belt Placer, Auto Grade & 3 Track and similar types; Side Booms; Multiple Unit Earth Movers; Creter Crane; Trench Machine; Pump-crete-Belt Crete-Squeeze Cretes-Screw-type Pumps and Gypsum; Bulker & Pump - Operator will clean; Formless Finishing Machine; Flaherty Spreader or similar types; Screed Man on Laydown Machine; Wheel Tractors (industrial or Farm-type w/Dozer-Hoe-Endloader or other attachments); F.W.D. & Similar Types; Vermeer Concrete Saw.

Class 2. Dinkeys; Power Launches; PH One-pass Soil Cement Machine (and similar types); Pugmill with Pump; Backfillers; Euclid Loader; Forklifts; Jeeps w/Ditching Machine or other attachments; Tuneluger; Automatic Cement and Gravel Batching Plants; Mobile Drills (Soil Testing) and similar types; Gurries and Similar Types; (1) and (2) Drum Hoists (Buck Hoist and Similar Types); Chicago Boom; Boring Machine & Pipe Jacking Machine; Hydro Boom; Dewatering System; Straw Blower; Hydro Seeder; Assistant Heavy Equipment Greaser on Spread; Tractors (Track type) without Power Unit pulling Rollers; Rollers on Asphalt -- Brick Macadem; Concrete Breakers; Concrete Spreaders; Mule Pulling Rollers; Center Stripper; Cement Finishing Machines & CMI Texture & Reel Curing Machines; Cement Finishing Machine; Barber Green or similar loaders; Vibro Tamper (All similar types) Self-propelled; Winch or Boom Truck; Mechanical Bull Floats; Mixers over 3 Bag to 27E; Tractor pulling Power Blade or Elevating Grader; Porter Rex Rail; Clary Screed; Truck Type Hoptoe Oilers; Fireman; Spray Machine on Paving; Curb Machines; Truck Crane Oilers; Oil Distributor; Truck-Mounted Saws; Directional boring machine.

Class 3. Air Compressor; Power Subgrader; Straight Tractor; Trac Air without attachments; Herman Nelson Heater, Dravo, Warner, Silent Glo, and similar types; Roller: Five (5) Ton and under on Earth or Gravel; Form Grader; Crawler Crane & Skid Rig Oilers; Freight Elevators - permanently installed; Pump; Light Plant; Generator; Conveyor (1) or (2) - Operator will clean; Welding Machine; Mixer (3) Bag and Under (Standard Capacity with skip); Bulk Cement Plant; Oiler on Central Concrete Mixing Plant; Straight framed articulating end dump vehicle; Truck mounted vac unit (separately powered).

OPERATING ENGINEERS - HEAVY AND HIGHWAY CONSTRUCTION - WEST

Class 1. Cranes; Hydro Crane; Shovels; Crane Type Backfiller; Tower Cranes - Mobile & Crawler & Stationary; Derricks & Hoists (3 Drum); Draglines; Drott Yumbo & similar types considered as Cranes; Back Hoe; Derrick Boats; Pile Driver and Skid Rigs; Clam Shell; Locomotive -Cranes; Road Pavers - Single Drum - Dual Drum - Tri Batcher; Motor Patrols & Power Blades - Dumore - Elevating & Similar Types; Mechanics; Central Concrete Mixing Plant Operator; Asphalt Batch Plant Operators and Plant Engineers; Gradall; Caisson Rigs; Skimmer Scoop -Koering Scooper; Dredges (all types); Hoptoe; All Cherry Pickers; Work Boat; Ross Carrier; Helicopter; Dozer; Tournadozer; Tournapulls - all and similar types; Multiple Unit Earth Movers; Scoops (all sizes); Pushcats; Endloaders (all types); Asphalt Surfacing Machine; Slip Form Paver; Rock Crusher; Heavy Equipment Greaser (top greaser on spread); CMI, Auto Grade, CMI Belt Placer & 3 Track and similar types; Side Booms; Starting Engineer on Pipeline; Asphalt Heater & Planer Combination (used to plane streets); Wheel Tractors (with dozer, hoe or endloader attachments); F.W.D. and Similar types; Blaw Knox

Spreader and Similar types; Trench Machines; Pump Crete - Belt Crete - Squeeze Crete - screw type pumps and gypsum (operator will clean); Formless Finishing Machines; Flaherty Spreader or similar types; Screed Man on Laydown Machine; Vermeer Concrete Saw.

Class 2. Bulker & Pump; Power Launches; Boring Machine & Pipe Jacking Machine; Dinkeys; P-H One Pass Soil Cement Machines and similar types; Wheel Tractors (Industry or farm type - other); Back Fillers; Euclid Loader; Fork Lifts; Jeep w/Ditching Machine or other attachments; Tunneluger; Automatic Cement & Gravel Batching Plants; Mobile Drills - Soil Testing and similar types; Pugmill with pump; All (1) and (2) Drum Hoists; Dewatering System; Straw Blower; Hydro-Seeder; Boring Machine; Hydro-Boom; Bump Grinders (self-propelled); Assistant Heavy Equipment Greaser; Apsco Spreader; Tractors (track-type) without Power Units Pulling Rollers on Asphalt - Brick or Macadam; Concrete Breakers; Concrete Spreaders; Cement Strippers; Cement Finishing Machines & CMI Texture & Reel Curing Machines; Vibro-Tampers (all similar types self-propelled); Mechanical Bull Floats; Self-propelled Concrete Saws; Mixers-over three (3) bags to 27E; Winch and Boom Trucks; Tractor Pulling Power Blade or Elevating Grader; Porter Rex Rail; Clary Screed; Mule Pulling Rollers; Pugmill without Pump; Barber Greene or similar Loaders; Track Type Tractor w/Power Unit attached (minimum); Fireman; Spray Machine on Paving; Curb Machines; Paved Ditch Machine; Power Broom; Self-Propelled Conveyors; Power Subgrader; Oil Distributor; Straight Tractor; Truck Crane Oiler; Truck Type Oilers.

Class 3. Trac Air Machine (without attachments); Herman Nelson Heater, Dravo Warner, Silent Glo & similar types; Rollers - five ton and under on earth and gravel; Form Graders; Pumps; Light Plant; Generator; Air Compressor (1) or (2); Conveyor; Welding Machine; Mixer - 3 bags and under; Bulk Cement Plant; Oilers.

Other Classifications of Work:

For definitions of classifications not otherwise set out, the Department generally has on file such definitions which are available. If a task to be performed is not subject to one of the classifications of pay set out, the Department will upon being contacted state which neighboring county has such a classification and provide such rate, such rate being deemed to exist by reference in this document. If no neighboring county rate applies to the task, the Department shall undertake a special determination, such special determination being then deemed to have existed under this determination. If a project requires these, or any classification not listed, please contact IDOL at 618/993-7271 for wage rates or clarifications.

LANDSCAPING

Landscaping work falls under the existing classifications for laborer, operating engineer and truck driver. The work performed by landscape plantsman and landscape laborer is covered by the existing classification of laborer. The work performed by landscape operators (regardless of equipment used or its size) is covered by the classifications of operating engineer. The work performed by landscape truck drivers (regardless of size of truck driven) is covered by the classifications of truck driver.

Henry County Prevailing Wage for February 2005

Trade Name		TYP		Base		*M-F>8			•	Pensn	Vac	Trng
ASBESTOS ABT-GEN		BLD			23.020					5.980		
ASBESTOS ABT-GEN		HWY		21.870	22.320	1.5	1.5	2.0	5.000	5.650	0.000	0.500
ASBESTOS ABT-MEC		BLD		18.260	19.010	1.5	1.5	2.0	3.750	1.650	0.000	0.000
BOILERMAKER		BLD		28.970	31.970	2.0	2.0	2.0	7.020	6.600	0.000	0.210
BRICK MASON		BLD			27.780					5.750		
CARPENTER		BLD			25.200					4.470		
CARPENTER		HWY			26.670					4.510		
CEMENT MASON		BLD			28.270					6.820		
CEMENT MASON		HWY			28.000					6.590		
CERAMIC TILE FNSHER COMMUNICATION TECH	C E	BLD BLD		22.930	0.000					3.500 8.600		
ELECTRIC PWR EQMT OP	SE	ALL			31.060					7.070		
ELECTRIC PWR GRNDMAN		ALL			31.060					4.850		
ELECTRIC PWR LINEMAN		ALL			31.060					7.590		
ELECTRIC PWR TRK DRV		ALL			31.060					5.090		
ELECTRICIAN	NW	BLD			28.520					6.970		
ELECTRICIAN	SE	BLD		32.460	35.380	1.5	1.5	2.0	6.260	10.06	0.000	0.320
ELECTRONIC SYS TECH	NW	BLD		19.800	20.750	1.5	1.5	2.0	2.800	3.770	0.000	0.310
ELEVATOR CONSTRUCTOR		BLD		30.090	33.850	2.0	2.0	2.0	7.275	3.420	1.810	0.000
GLAZIER		BLD		22.470	23.820	1.5	1.5	2.0	3.900	3.450	0.000	0.000
HT/FROST INSULATOR		BLD			27.060					6.850		
IRON WORKER		ALL			24.170					8.090		
LABORER		BLD			22.020					5.980		
LABORER		HWY			21.320					5.650		
LABORER, SKILLED		BLD			22.020					5.980		
LABORER, SKILLED LATHER		HWY BLD			21.620 25.200					5.650 4.470		
MACHINIST		BLD			36.290					4.100		
MARBLE FINISHERS		BLD		22.930	0.000					3.500		
MARBLE MASON		BLD			25.780					5.000		
MILLWRIGHT	N	BLD			32.800					8.730		
MILLWRIGHT	S	BLD		24.390	26.090	1.5	1.5	2.0	5.550	7.090	0.000	0.560
OPERATING ENGINEER	E	BLD	1	26.410	28.160	1.5	1.5	2.0	4.250	7.500	0.000	0.700
OPERATING ENGINEER	E	BLD	2	24.590	28.160	1.5	1.5	2.0	4.250	7.500	0.000	0.700
OPERATING ENGINEER	E	BLD	3	23.270	28.160	1.5				7.500		0.700
OPERATING ENGINEER	Ε			26.690						7.500		
OPERATING ENGINEER	Ε			24.630						7.500		
OPERATING ENGINEER	E			21.240						7.500		
OPERATING ENGINEER	W			24.800	0.000					5.050		
OPERATING ENGINEER OPERATING ENGINEER	W			24.800 22.150						5.050		
OPERATING ENGINEER OPERATING ENGINEER	W			22.150						5.050 5.050		
OPERATING ENGINEER	W			21.100	0.000					5.050		
OPERATING ENGINEER	W			24.800						5.050		
OPERATING ENGINEER	W			24.800						5.050		
OPERATING ENGINEER	W			23.200						5.050		
OPERATING ENGINEER	M			23.200						5.050		
OPERATING ENGINEER	M			22.050			1.5	2.0	5.400	5.050	1.400	0.400
PAINTER		ALL		22.570	23.570	1.5	1.5	1.5	3.900	4.850	0.000	0.600
PAINTER OVER 30FT		ALL			24.820					4.850		
PAINTER PWR EQMT		ALL			24.070					4.850		
PILEDRIVER		BLD			25.200					4.470		
PILEDRIVER		HWY			26.670					4.510		
PIPEFITTER		ALL			32.690					6.780		
PLASTERER		BLD			28.000					6.590		
PLUMBER ROOFER		ALL BLD			32.690 23.250					6.780 4.820		
SHEETMETAL WORKER		BLD			27.560					6.860		
~		رسد			_ , • 5 5 6	±•0	 0	0	0.010	3.300	3.300	3.300

SPRINKLER FITTER	BLD	29.390	30.890	1.5	1.5 2.	6.100	4.950	0.000	0.250
STONE MASON	BLD	26.780	27.780	1.5	1.5 2.	4.870	5.750	0.000	0.340
TELECOM WORKER	ALL	21.900	23.400	1.5	1.5 2.	3.000	2.650	1.430	0.000
TERRAZZO FINISHER	BLD	22.930	0.000	1.5	1.5 2.	4.800	3.500	0.000	0.300
TILE LAYER	BLD	24.000	25.200	1.5	1.5 2.	5.140	4.470	0.000	0.400
TILE MASON	BLD	25.530	25.780	1.5	1.5 2.	4.800	5.000	0.000	0.320
TRUCK DRIVER	ALL 1	23.535	0.000	1.5	1.5 2.	6.500	3.200	0.000	0.000
TRUCK DRIVER	ALL 2	23.935	0.000	1.5	1.5 2.	6.500	3.200	0.000	0.000
TRUCK DRIVER	ALL 3	24.135	0.000	1.5	1.5 2.	6.500	3.200	0.000	0.000
TRUCK DRIVER	ALL 4	24.385	0.000	1.5	1.5 2.	6.500	3.200	0.000	0.000
TRUCK DRIVER	ALL 5	25.135	0.000	1.5	1.5 2.	6.500	3.200	0.000	0.000
TRUCK DRIVER	0&C 1	18.828	0.000	1.5	1.5 2.	6.500	3.200	0.000	0.000
TRUCK DRIVER	0&C 2	19.148	0.000	1.5	1.5 2.	6.500	3.200	0.000	0.000
TRUCK DRIVER	0&C 3	19.308	0.000	1.5	1.5 2.	6.500	3.200	0.000	0.000
TRUCK DRIVER	O&C 4	19.508	0.000	1.5	1.5 2.	6.500	3.200	0.000	0.000
TRUCK DRIVER	0&C 5	20.108	0.000	1.5	1.5 2.	6.500	3.200	0.000	0.000
TUCKPOINTER	BLD	26.780	27.780	1.5	1.5 2.	4.870	5.750	0.000	0.340

Legend:

M-F>8 (Overtime is required for any hour greater than 8 worked each day, Monday through Friday.

OSA (Overtime is required for every hour worked on Saturday)

OSH (Overtime is required for every hour worked on Sunday and Holidays)

H/W (Health & Welfare Insurance)

Pensn (Pension)

Vac (Vacation)

Trng (Training)

Explanations

HENRY COUNTY

COMMUNICATIONS TECHNICIAN (SE) - Townships of Annawan, Cambridge, Burns, Kewanee, Weller, Galva, and Wethersfield.

ELECTRICIANS AND ELECTRONIC SYSTEMS TECHNICIAN (NW) - That portion North and West of Annawan, Burns, Cambridge, and Weller Townships.

MILLWRIGHT (NORTH) - North of interstate 80.

OPERATING ENGINEERS (EAST) - The eastern half of the county divided by highway 82 excluding Geneseo.

The following list is considered as those days for which holiday rates of wages for work performed apply: New Years Day, Memorial/Decoration Day, Fourth of July, Labor Day, Veterans Day, Thanksgiving Day, Christmas Day. Generally, any of these holidays which fall on a Sunday is celebrated on the following Monday. This then makes work performed on that Monday payable at the appropriate overtime rate for holiday pay. Common practice in a given local may alter certain days of celebration such as the day after Thanksgiving for Veterans Day. If in doubt, please check with IDOL.

Oil and chip resealing (O&C) means the application of road oils and liquid asphalt to coat an existing road surface, followed by application of aggregate chips or gravel to coated surface, and subsequent rolling of material to seal the surface.

EXPLANATION OF CLASSES

ASBESTOS - GENERAL - removal of asbestos material from any place in a building, including mechanical systems where those mechanical systems are to be removed. This includes the removal of asbestos materials from ductwork or pipes in a building when the building is to be demolished at the time or at some close future date.

ASBESTOS - MECHANICAL - removal of asbestos material from mechanical systems, such as pipes, ducts, and boilers, where the mechanical systems are to remain.

CERAMIC TILE FINISHER, MARBLE FINISHER, TERRAZO FINISHER

Assisting, helping or supporting the tile, marble and terrazzo mechanic by performing their historic and traditional work assignments required to complete the proper installation of the work covered by said crafts. The term "Ceramic" is used for naming the classification only and is in no way a limitation of the product handled. Ceramic takes into consideration most hard tiles.

COMMUNICATIONS TECHNICIAN - Southeast

Installation, operation, inspection, maintenance, repair and service of radio, television, recording, voice, sound and vision production and reproduction, telephone and telephone interconnect, facsimile, equipment and appliances used for domestic, commercial, educational and entertainment purposes, pulling of wire through conduit but not the installation of conduit.

ELECTRONIC SYSTEMS TECHNICIAN - Northwest

Installing, assembling and maintaining sound and intercom, protection alarm (security), master antenna television, closed circuit television, computer hardware and software programming and installation to the network's outlet and input (EXCLUDING all cabling, power and cable termination work historically performed by wiremen), door monitoring and control, nurse and emergency call programming and installation to the system's outlet and input (EXCLUDING all cabling, power and cable termination work historically performed by wiremen), clock and timing; and the installation and maintenance of transmit and receive antennas, transmitters, receivers, and associated apparatus which operates in conjunction with the above systems. All work associated with these system installations will be included EXCEPT (1) installation of protective metallic conduit, excluding less than ten-foot runs strictly for protection of cable, and (2) 120 volt AC (or higher) power wiring and associated hardware.

LABORER, SKILLED - BUILDING

The skilled laborer building (BLD) classification shall encompass the following types of work, irrespective of the site of the work: tending of carpenters in unloading, handling, stockpiling and distribution operations, also other building crafts, mixing, handling, and conveying of all materials used by masons, plasterers and other building construction crafts, whether done by hand or by any process. The drying of plastering when done by salamander heat, and the cleaning and clearing of all debris. All work pertaining to and in

preparation of asbestos abatement and removal. The building of scaffolding and staging for masons and plasterers. The excavations for buildings and all other construction, digging, of trenches, piers, foundations and holes, digging, lagging, sheeting, cribbing, bracing and propping of foundations, holes, caissons, cofferdams, and dikes, the setting of all guidelines for machine or hand excavation and subgrading. The mixing, handling, conveying, pouring, vibrating, gunniting and otherwise applying of concrete, whether by hand or other method of concrete for any walls, foundations, floors, or for other construction concrete sealant men. The wrecking, stripping, dismantling, and handling of concrete forms and false work, and the building of centers for fireproofing purposes. Boring machine, gas, electric or air in preparation for shoving pipe, telephone cable, and so forth, under highways, roads, streets and alleys. All hand and power operating cross cut saws when used for clearing. All work in compressed air construction. All work on acetylene burners in salvaging. The blocking and tamping of concrete. The laying of sewer tile and conduit, and pre-cast materials. The assembling and dismantling of all jacks and sectional scaffolding, including elevator construction and running of slip form jacks. The work of drill running and blasting, including wagon drills. The wrecking, stripping, dismantling, cleaning, moving and oiling of forms. The cutting off of concrete piles. The loading, unloading, handling and carrying to place of installation of all rods, (and materials for use in reinforcing) concrete and the hoisting of same and all signaling where hoist is used in this type of construction coming under the jurisdiction of the Laborers' Union. And, all other labor work not awarded to any other craft. Mortar mixers, kettlemen and carrier of hot stuff, tool crib men, watchmen (Laborer), firemen or salamander tenders, flagmen, deck hands, installation and maintenance of temporary gas-fired heating units, gravel box men, dumpmen and spotters, fencing Laborers, cleaning lumber, pit men, material checkers, dispatchers, unloading explosives, asphalt plant laborers, writer of scale tickets, fireproofing laborers, janitors, asbestos abatement and removal laborers, handling of materials treated with oil, creosote, chloride, asphalt, and/or foreign material harmful to skin or clothing, Laborers with de-watering systems, gunnite nozzle men, laborers tending masons with hot material or where foreign materials are used, Laborers handling masterplate or similar materials, laser beam operator, concrete burning machine operator, material selector men working with firebrick or combustible material, dynamite men, track laborers, cement handlers, chloride handlers, the unloading and laborers with steel workers and re-bars, concrete workers (wet), luteman, asphalt raker, curb asphalt machine operator, ready mix scalemen, permanent, portable or temporary plant drilling machine operator, plaster tenders, underpinning and shoring of buildings, fire watch, signaling of all power equipment, to include trucks excavating equipment, etc., tree topper or trimmer when in connection to construction, tunnel helpers in free air, batch dumpers, kettle and tar men, tank cleaners, plastic installers, scaffold workers, motorized buggies or motorized unit used for wet concrete or handling of building materials, sewer workers, rod and chain men, vibrator operators, mortar mixer operator, cement silica, clay, fly ash, lime and plasters, handlers (bulk or bag), cofferdam workers, on concrete paving, placing, cutting and tying of reinforcing, deck hand, dredge hand and shore laborers, bankmen on floating plant, asphalt workers with machine & layers, grade checker, power tools, caisson workers, lead man on sewer work, welders, cutters, burners and torch men, chain saw operators, paving breaker, jackhammer and drill operator, layout man and/or drainage tile layer, steel form setters -street and highway, air tamping hammerman, signal man on crane, concrete saw operator, screen man on asphalt pavers, front end man on chip spreader, multiple concrete duct -- lead man.

The skilled laborer heavy and highway (HWY) classification shall encompass the following types of work, irrespective of the site of the work: handling of materials treated with oil, creosote, asphalt and/or any foreign materials harmful to skin or clothing, track laborers, chloride handlers, the unloading and loading with steel workers and re-bars, concrete workers (wet), tunnel helpers in free air, batch dumpers, mason tenders, kettle and tar men, plastic installers, scaffold workers, motorized buggies or motorized unit used for wet concrete or handling of building materials, laborers with de-watering systems, sewer workers plus depth, rod and chainmen, vibrator operators, mortar mixer operators, cement silica, clay, fly ash, lime and plasters, handlers (bulk or bag), cofferdam workers plus depth, on concrete paving, placing, cutting and tying or reinforcing, deck hand, dredge hand shore laborers, bankmen on floating plant, asphalt workers with machine, and layers, grade checker, power tools, stripping of all concrete forms excluding paving forms, dumpmen and spotters, when necessary, caisson workers plus depth, gunnite nozzle men, welders, cutters, burners and torchmen, chain saw operators, paving breaker, jackhammer and drill operators, layout man and/or drainage tile layer, steel form setters - street and highway, air tamping hammerman, signal man on crane, concrete saw operator, screedman on asphalt pavers, front end man on chip spreader, multiple concrete duct, luteman, asphalt raker, curb asphalt machine operator, ready mix scalemen (portable or temporary plant), laser beam operator, concrete burning machine operator, and coring machine operator.

TRUCK DRIVER - BUILDING, HEAVY AND HIGHWAY CONSTRUCTION Class 1. Drivers on 2 axle trucks hauling less than 9 ton. Air compressor and welding machines and brooms, including those pulled by separate units, truck driver helpers, warehouse employees, mechanic helpers, greasers and tiremen, pickup trucks when hauling materials, tools, or workers to and from and on-the-job site, and fork lifts up to 6,000 lb. capacity.

- Class 2. Two or three axle trucks hauling more than 9 ton but hauling less than 16 ton. A-frame winch trucks, hydrolift trucks, vactor trucks or similar equipment when used for transportation purposes. Fork lifts over 6,000 lb. capacity, winch trucks, four axle combination units, and ticket writers.
- Class 3. Two, three or four axle trucks hauling 16 ton or more. Drivers on water pulls, articulated dump trucks, mechanics and working forepersons, and dispatchers. Five axle or more combination units.
- Class 4. Low Boy and Oil Distributors.
- Class 5. Drivers who require special protective clothing while employed on hazardous waste work.

TRUCK DRIVER - OIL AND CHIP RESEALING ONLY.

This shall encompass laborers, workers and mechanics who drive contractor or subcontractor owned, leased, or hired pickup, dump, service, or oil distributor trucks. The work includes transporting materials and equipment (including but not limited to, oils, aggregate supplies, parts, machinery and tools) to or from the job site; distributing oil or liquid asphalt and aggregate; stock piling material when in connection with the actual oil and chip contract. The Truck Driver (Oil & Chip Resealing) wage classification does not include supplier delivered materials.

Class 1. Cranes; Overhead Cranes; Gradall; All Cherry Pickers; Mechanics; Central Concrete Mixing Plant Operator; Road Pavers (27E -Dual Drum - Tri Batchers); Blacktop Plant Operators and Plant Engineers; 3 Drum Hoist; Derricks; Hydro Cranes; Shovels; Skimmer Scoops; Koehring Scooper; Drag Lines; Backhoe; Derrick Boats; Pile Drivers and Skid Rigs; Clamshells; Locomotive Cranes; Dredge (all types) Motor Patrol; Power Blades - Dumore - Elevating and similar types; Tower Cranes (Crawler-Mobile) and Stationary; Crane-type Backfiller; Drott Yumbo and similar types considered as Cranes; Caisson Rigs; Dozer; Tournadozer; Work Boats; Ross Carrier; Helicopter; Tournapulls - all and similar types; Scoops (all sizes); Pushcats; Endloaders (all types); Asphalt Surfacing Machine; Slip Form Paver; Rock Crusher; Heavy Equipment Greaser; CMI, CMI Belt Placer, Auto Grade & 3 Track and similar types; Side Booms; Multiple Unit Earth Movers; Creter Crane; Trench Machine; Pump-crete-Belt Crete-Squeeze Cretes-Screw-type Pumps and Gypsum; Bulker & Pump -Operator will clean; Formless Finishing Machine; Flaherty Spreader or similar types; Screed Man on Laydown Machine; Wheel Tractors (industrial or Farm-type w/Dozer-Hoe-Endloader or other attachments); F.W.D. & Similar Types; Vermeer Concrete Saw.

Class 2. Dinkeys; Power Launches; PH One-pass Soil Cement Machine (and similar types); Pugmill with Pump; Backfillers; Euclid Loader; Forklifts; Jeeps w/Ditching Machine or other attachments; Tuneluger; Automatic Cement and Gravel Batching Plants; Mobile Drills (Soil Testing) and similar types; Gurries and Similar Types; (1) and (2) Drum Hoists (Buck Hoist and Similar Types); Chicago Boom; Boring Machine & Pipe Jacking Machine; Hydro Boom; Dewatering System; Straw Blower; Hydro Seeder; Assistant Heavy Equipment Greaser on Spread; Tractors (Track type) without Power Unit pulling Rollers; Rollers on Asphalt -- Brick Macadem; Concrete Breakers; Concrete Spreaders; Mule Pulling Rollers; Center Stripper; Cement Finishing Machines & CMI Texture & Reel Curing Machines; Cement Finishing Machine; Barber Green or similar loaders; Vibro Tamper (All similar types) Self-propelled; Winch or Boom Truck; Mechanical Bull Floats; Mixers over 3 Bag to 27E; Tractor pulling Power Blade or Elevating Grader; Porter Rex Rail; Clary Screed; Truck Type Hoptoe Oilers; Fireman; Spray Machine on Paving; Curb Machines; Truck Crane Oilers; Oil Distributor; Truck-Mounted Saws.

Class 3. Air Compressor; Power Subgrader; Straight Tractor; Trac Air without attachments; Herman Nelson Heater, Dravo, Warner, Silent Glo, and similar types; Roller: Five (5) Ton and under on Earth or Gravel; Form Grader; Crawler Crane & Skid Rig Oilers; Freight Elevators - permanently installed; Pump; Light Plant; Generator; Conveyor (1) or (2) - Operator will clean; Welding Machine; Mixer (3) Bag and Under (Standard Capacity with skip); Bulk Cement Plant; Oiler on Central Concrete Mixing Plant.

OPERATING ENGINEERS - HEAVY AND HIGHWAY CONSTRUCTION - EAST

Class 1. Cranes; Hydro Crane; Shovels; Crane Type Backfiller; Tower Cranes - Mobile & Crawler & Stationary; Derricks & Hoists (3 Drum); Draglines; Drott Yumbo & similar types considered as Cranes; Back Hoe; Derrick Boats; Pile Driver and Skid Rigs; Clam Shell; Locomotive - Cranes; Road Pavers - Single Drum - Dual Drum - Tri Batcher; Motor Patrols & Power Blades - Dumore - Elevating & Similar Types; Mechanics; Central Concrete Mixing Plant Operator; Asphalt Batch Plant Operators and Plant Engineers; Gradall; Caisson Rigs; Skimmer Scoop - Koering Scooper; Dredges (all types); Hoptoe; All Cherry Pickers; Work

Boat; Ross Carrier; Helicopter; Dozer; Tournadozer; Tournapulls - all and similar types; Multiple Unit Earth Movers; Scoops (all sizes); Pushcats; Endloaders (all types); Asphalt Surfacing Machine; Slip Form Paver; Rock Crusher; Heavy Equipment Greaser (top greaser on spread); CMI, Auto Grade, CMI Belt Placer & 3 Track and similar types; Side Booms; Starting Engineer on Pipeline; Asphalt Heater & Planer Combination (used to plane streets); Wheel Tractors (with dozer, hoe or endloader attachments); F.W.D. and Similar types; Blaw Knox Spreader and Similar types; Trench Machines; Pump Crete - Belt Crete - Squeeze Crete - screw type pumps and gypsum (operator will clean); Formless Finishing Machines; Flaherty Spreader or similar types; Screed Man on Laydown Machine; Vermeer Concrete Saw.

Class 2. Bulker & Pump; Power Launches; Boring Machine & Pipe Jacking Machine; Dinkeys; P-H One Pass Soil Cement Machines and similar types; Wheel Tractors (Industry or farm type - other); Back Fillers; Euclid Loader; Fork Lifts; Jeep w/Ditching Machine or other attachments; Tunneluger; Automatic Cement & Gravel Batching Plants; Mobile Drills - Soil Testing and similar types; Pugmill with pump; All (1) and (2) Drum Hoists; Dewatering System; Straw Blower; Hydro-Seeder; Boring Machine; Hydro-Boom; Bump Grinders (self-propelled); Assistant Heavy Equipment Greaser; Apsco Spreader; Tractors (track-type) without Power Units Pulling Rollers on Asphalt - Brick or Macadam; Concrete Breakers; Concrete Spreaders; Cement Strippers; Cement Finishing Machines & CMI Texture & Reel Curing Machines; Vibro-Tampers (all similar types self-propelled); Mechanical Bull Floats; Self-propelled Concrete Saws; Mixers-over three (3) bags to 27E; Winch and Boom Trucks; Tractor Pulling Power Blade or Elevating Grader; Porter Rex Rail; Clary Screed; Mule Pulling Rollers; Pugmill without Pump; Barber Greene or similar Loaders; Track Type Tractor w/Power Unit attached (minimum); Fireman; Spray Machine on Paving; Curb Machines; Paved Ditch Machine; Power Broom; Self-Propelled Conveyors; Power Subgrader; Oil Distributor; Straight Tractor; Truck Crane Oiler; Truck Type Oilers; Directional boring machine; Horizontal directional drill.

Class 3. Straight framed articulating end dump vehicles and Truck mounted vac unit (separately powered); Trac Air Machine (without attachments); Herman Nelson Heater, Dravo Warner, Silent Glo & similar types; Rollers - five ton and under on earth and gravel; Form Graders; Pumps; Light Plant; Generator; Air Compressor (1) or (2); Conveyor; Welding Machine; Mixer - 3 bags and under; Bulk Cement Plant; Oilers.

OPERATING ENGINEERS - BUILDING, HEAVY AND HIGHWAY CONSTRUCTION - WEST

Class 1. An engineer on Crane, Shovel, Clamshell, Dragline, Backhoe, Derrick, Tower Crane, Cable Way, Concrete Spreader (servicing two pavers), Asphalt Spreader, Asphalt Mixer, Plant Engineer, Dipper Dredge Operator, Dipper Dredge Craneman, Dual Purpose Truck (boom or winch), Leverman or Engineman (hydraulic dredge), Mechanic, Paving Mixer with tower attached, Pile Driver, Boom Tractor, Stationary, Portable or Floating Mixing Plant, Trenching Machine (over 40 H.P.), Building Hoist (two drums), Hot Paint Wrapping Machine, Cleaning and Priming Machine, Backfiller (throw bucket), Locomotive Engineer, Qualified Welder, Tow or Push Boat, Concrete Paver, Seaman Trav-L-Plant or similar machines, CMI Autograder or similar machines, Slip Form Paver, Caisson Augering Machine, Mucking Machine, Asphalt Heater-Planer Unit, Hydraulic Cranes, Mine Hoists.

Class 2. An engineer on Athey, Barber-Green, Euclid or Haiss Loader, Asphalt Pug Mill, Fireman and Drier, Concrete Pump, Concrete Spreader (servicing one paver) Bulldozer, Endloader, Log Chippers or similar

machines, Elevating Grader, Group Equipment Greaser, LeTourneaupul and similar machines, off-road haul units, DW-10 Hyster Winch and similar machines, Motor Patrol, Power Blade, Push Cat, Tractor Pulling elevating Grader or Power Blade, Tractor Operating Scoop or Scraper, Tractor with Power Attachment, Roller on Asphalt or Blacktop, Single Drum Hoist, Jaeger Mix and Place Machine, Pipe Bending Machine, Flexaplane or similar machines, Automatic Curbing Machines, Automatic Cement and Gravel Batch Plants (one stop set-up), Seaman Pulvi-Mixer or similar machines, Blastholer Self-propelled Rotary Drill or similar machines, Work Boat, Combination Concrete Finishing Machine and Float, Self-propelled Sheep Foot Roller or Compactor (used in conjunction with a Grading Spread), Asphalt Spreader Screed Operator, Apsco spreader or similar machine, Slusher, Forklift (over 6000 lb. cap. or working at heights above 28 ft.) Concrete Conveyors, Chip Spreader, Underground Boring Machine (BUILDING ONLY), Straddle Carrier, Hydro-Hammer (BUILDING ONLY), Hydraulic Pumps or Power Units Driven by any power source (except manually), used to hoist or lift machinery or material.

Class 3. An engineer on Asphalt Booster, Fireman and Pump Operator at Asphalt Plant, Mud Jack, Underground Boring Machine (HIGHWAY ONLY), Concrete Finishing Machine, Form Grader with Roller on Earth, Mixers (3 bag to 16E), Power Operated Bull Float, Tractor without Power attachment, Dope Pot (agitating motor), Dope Chop Machine, Distributor (back end), Straddle Carrier, Portable Machine Fireman, Hydro-Hammer (HIGHWAY ONLY), Power Winch on Paving Work, Self-propelled Roller or Compactor (other than provided for above), Pump Operator (more than one well-point pump), Portable Crusher Operator, Trench Machine (under 40 H.P.), Power Subgrader (on forms) or similar machines, Forklift (6000 or less cap.) Gypsum Pump, Conveyor over 20 H.P., Fuller Kenyon Cement Pump or similar machines.

Class 4. An engineer on Air Compressor (400 c.f.m. or over HIGHWAY ONLY), Light Plant, Mixers (1 or 2 bag), Power Batching Machine (Cement Auger or Conveyor), Boiler (Engineer or Fireman), Water Pumps (HIGHWAY ONLY), Mechanical Broom, Automatic Cement and Gravel Batch Plants (two or three stop set-up), Small Rubber-tired Tractors (not including backhoes or endloaders), Self-propelled Curing Machine, Brush Chipper, Driver on Truck Crane or similar machines.

Class 5. Oiler, Mechanic's Helper, Mechanical Heater (other than steam boiler), Belt Machine, Small Outboard Motor Boats (Safety Boat and Life Boat), Engine Driven Welding Machine, and Small Tractors (used to unroll or roll wire mesh), Water pumps (BUILDING ONLY), Air Compressors (BUILDING ONLY), Permanent Automatic Elevators.

Other Classifications of Work:

For definitions of classifications not otherwise set out, the Department generally has on file such definitions which are available. If a task to be performed is not subject to one of the classifications of pay set out, the Department will upon being contacted state which neighboring county has such a classification and provide such rate, such rate being deemed to exist by reference in this document. If no neighboring county rate applies to the task, the Department shall undertake a special determination, such special determination being then deemed to have existed under this determination. If a project requires these, or any classification not listed, please contact IDOL at 618/993-7271 for wage rates or clarifications.

LANDSCAPING

Landscaping work falls under the existing classifications for laborer,

operating engineer and truck driver. The work performed by landscape plantsman and landscape laborer is covered by the existing classification of laborer. The work performed by landscape operators (regardless of equipment used or its size) is covered by the classifications of operating engineer. The work performed by landscape truck drivers (regardless of size of truck driven) is covered by the classifications of truck driver.