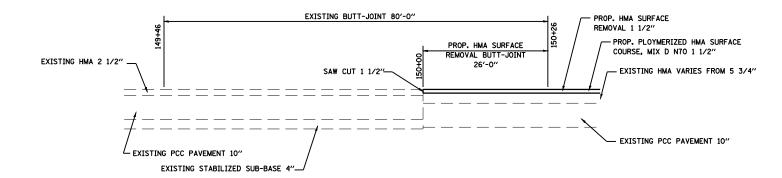


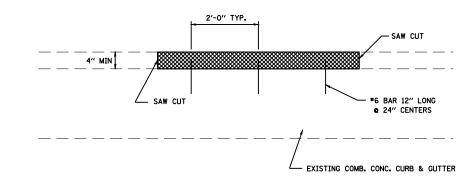
BUTT-JOINT DETAIL

STA. 260+52.70 TO 260+82.70

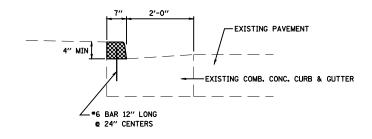


BUTT-JOINT DETAIL

STA. 150+00 TO 150+26



## ELEVATION



SECTION THRU CURB

CURB REPAIR DETAIL

SEE SCHEDULE FOR LOCATIONS

NOTES:

CURB REMOVAL

SEE STANDARD 606001 FOR DETAILS OF COBINATION CURB AND GUTTER NOT SHOWN

NO. 6 BARS SHALL BE INSTALLED AS SPECIFIED IN ARTICALE 420.10(b) OF THE STANDARD SPECIFICATIONS

FILE NAME =	USER NAME = laughlinrl	DESIGNED -	REVISED -					
S:\CADD\72C40 (D9601709)\D672C40\CADDat	a\CADsheets\sht-details.dgn	DRAWN -	REVISED -					
	PLOT SCALE = 100.00000 '/ IN.	CHECKED -	REVISED -					
	PLOT DATE = Jan-15-2009 05:38:17PM	DATE -	REVISED -					

STATE OF ILLINOIS
DEPARTMENT OF TRANSPORTATION

DETAILS					F.A.P. RTE.	SECTION	COUNTY	TOTAL SHEETS	SHEET NO.	
				67	(S)RS-5;(107Z)RS-8	Sangamon	41	32		
								CONTRACT	NO.	72C40
SCALE:	SHEET NO.	OF	SHEETS	STA.	TO STA.		ILLINOIS FED. AID PROJECT			