If you plan to submit a bid directly to the Department of Transportation

PREQUALIFICATION

Any contractor who desires to become pre-qualified to bid on work advertised by IDOT must submit the properly completed pre-qualification forms to the Bureau of Construction no later that 4:30 p.m. prevailing time twenty-one days prior to the letting of interest. This pre-qualification requirement applies to first time contractors, contractors renewing expired ratings, contractors maintaining continuous pre-qualification or contractors requesting revised ratings. To be eligible to bid, existing pre-qualification ratings must be effective through the date of letting.

REQUESTS FOR AUTHORIZATION TO BID

Contractors receiving paper proposals and plans who are wanting to bid on items included in a particular letting must submit the properly completed "Request for Proposal Forms and Plans & Request for Authorization to Bid" (BDE 124) or Contractors downloading proposals and plans who are wanting to bid on items included in a particular letting must submit the properly completed "Request for Authorization to Bid/or Not For Bid Status" (BDE 124INT) and the ORIGINAL "Affidavit of Availability" (BC 57) to the proper office no later than 4:30 p.m. prevailing time, three (3) days prior to the letting date.

WHO CAN BID ?

Bids will be accepted from only those companies that request and receive written **Authorization to Bid** from IDOT's Central Bureau of Construction.

WHAT CONSTITUTES WRITTEN AUTHORIZATION TO BID?: When a prospective prime bidder submits a "Request for Proposal Forms and Plans" (BDE 124) or "Request for Authorization to Bid/or Not For Bid Status" (BDE 124INT) he/she must indicate at that time which items are being requested For Bidding purposes. Only those items requested For Bidding will be analyzed. After the request has been analyzed, the bidder will be issued a **Proposal Denial and/or Authorization Form**, approved by the Central Bureau of Construction, that indicates which items have been approved For Bidding. If **Authorization to Bid** cannot be approved, the **Proposal Denial and/or Authorization Form** will indicate the reason for denial.

ABOUT AUTHORIZATION TO BID: Firms that have not received an authorization form within a reasonable time of complete and correct original document submittal should contact the department as to status. This is critical in the week before the letting. These documents must be received three days before the letting date. Firms unsure as to authorization status should call the Prequalification Section of the Bureau of Construction at the number listed at the end of these instructions.

ADDENDA: It is the contractor's responsibility to determine which, if any, addenda pertains to any project they may be bidding. Failure to incorporate all relevant addenda may cause the bid to be declared unacceptable. When the Department implements electronic <u>ONLY</u> Proposals and Plans it will not send addenda to individual plan holders. Beginning with the May 7, 2004 Notice of Letting Bulletin for the June 11, 2004 Letting, Proposals and Plans will be available on the Departments web site at <u>http://www.dot.il.gov/desenv/delett.html</u> or on CD-ROM ONLY.

Each addendum will be placed with the contract number. Addenda will also be placed on the Addendum/Revision Checksheet and each subscription service subscriber will be notified by e-mail of each addendum issued.

The Internet is the Department's primary way of doing business. The subscription server e-mails are an added courtesy the Department provides. It is suggested that bidder check IDOT's website http://www.dot.il.gov/desenv/delett.html before submitting final bid information.

IDOT is not responsible for any e-mail related failures.

Addenda Questions may be directed to the Contracts Office at (217)-782-7806 or D&Econtracts@nt.dot.state.il.us

Technical Questions about downloading these files may be directed to Roseanne Nance (217)-785-5875 or nancer@nt.dot.state.il.us

WHAT MUST BE INCLUDED WHEN BIDS ARE SUBMITTED?: Bidders need not return the entire proposal when bids are submitted. That portion of the proposal that must be returned includes the following:

- 1. All documents from the Proposal Cover Sheet through the Proposal Bid Bond
- 2. Other special documentation and/or information that may be required by the contract special provisions

All proposal documents, including Proposal Guaranty Checks or Proposal Bid Bonds, should be stapled together to prevent loss when bids are processed by IDOT personnel.

ABOUT SUBMITTING BIDS: It is recommended that bidders deliver bids in person to insure they arrive at the proper location prior to the time specified for the receipt of bids. Any bid received at the place of letting after the time specified will not be accepted.

WHO SHOULD BE CALLED IF ASSISTANCE IS NEEDED?

Questions Regarding	Call
Prequalification and/or Authorization to Bid	217/782-3413
Preparation and submittal of bids	217/782-7806
Mailing of plans and proposals	217/782-7806
Electronic plans and proposals	217/785-5875

ADDENDUMS TO THE PROPOSAL FORMS

Planholders should verify that they have received and incorporated the revisions prior to submitting their bid. If plans/proposals were requested/downloaded prior to the date of the addendum, an addendum package should have been mailed to the planholder or updated electronically on IDOT's website. If plans/proposals were ordered/downloaded after the date of the addendum, the plans/proposal package should already include all revisions and an identifying addendum sheet immediately after the proposal cover sheet. Failure by the bidder to include an addendum could result in a bid being rejected as irregular. If a planholder has not received an addendum within 5 days after the addendum date noted, they should call 217-782-7806.

	Proposal Submitted By
1	Name
	Naine
	Address
	City

Letting April 23, 2004

NOTICE TO PROSPECTIVE BIDDERS

This proposal can be used for bidding purposes by only those companies that request and receive written AUTHORIZATION TO BID from IDOT's Central Bureau of Construction. (SEE INSTRUCTIONS ON THE INSIDE OF COVER)

Notice To Bidders, Specifications, Proposal, Contract and Contract Bond



Springfield, Illinois 62764

Contract No. 98861 SALINE-GALLATIN Counties Section D-9 CONT MAINT FY04-12 Route FAP 776 District 9 Construction Funds

PLEASE MARK THE APPROPRIATE BOX BELOW:

A <u>Bid</u> Bond is included.

A Cashier's Check or a Certified Check is included.

Plans Included Herein

Prepared by

S

Checked by Printed by authority of the State of Illinois)

INSTRUCTIONS

ABOUT IDOT PROPOSALS: All proposals issued by IDOT are potential bidding proposals. Each proposal contains all Certifications and Affidavits, a Proposal Signature Sheet and a Proposal Bid Bond required for Prime Contractors to submit a bid after written **Authorization to Bid** has been issued by IDOT's Central Bureau of Construction.

HOW MANY PROPOSALS SHOULD PROSPECTIVE BIDDERS REQUEST?: Prospective bidders should, prior to submitting their initial request for plans and proposals, determine their needs and request the total number of plans and proposals needed for each item requested. There will be a nonrefundable charge of \$15 for each set of plans and specifications issued.

WHO CAN BID?: Bids will be accepted from only those companies that request and receive written **Authorization to Bid** from IDOT's Central Bureau of Construction. To request authorization, a potential bidder <u>must complete and submit Part</u> <u>B of the Request for Proposal Forms and Plans & Request for Authorization to Bid form (BDE 124) and submit an origional Affidavit of Availability (BC 57).</u>

WHAT CONSTITUTES WRITTEN AUTHORIZATION TO BID?: When a prospective prime bidder submits a "Request for Proposal Forms and Plans" he/she must indicate at that time which items are being requested For Bidding purposes. Only those items requested For Bidding will be analyzed. After the request has been analyzed, the bidder will be issued a **Proposal Denial and/or Authorization Form**, approved by the Central Bureau of Construction, that indicates which items have been approved For Bidding. If **Authorization to Bid** cannot be approved, the **Proposal Denial and/or Authorization Form**, they should contact the Central Bureau of Construction in advance of the letting date.

WHAT MUST BE INCLUDED WHEN BIDS ARE SUBMITTED?: Bidders need not return the entire proposal when bids are submitted. That portion of the proposal that must be returned includes the following:

- 1. All documents from the Proposal Cover Sheet through the Proposal Bid Bond
- 2. Other special documentation and/or information that may be required by the contract special provisions

All proposal documents, including Proposal Guaranty Checks or Proposal Bid Bonds, should be stapled together to prevent loss when bids are processed by IDOT personnel.

ABOUT SUBMITTING BIDS: It is recommended that bidders deliver bids in person to insure they arrive at the proper location prior to the time specified for the receipt of bids. Any bid received at the place of letting after the time specified will not be accepted.

WHO SHOULD BE CALLED IF ASSISTANCE IS NEEDED?

Questions Regarding	Call
Prequalification and/or Authorization to Bid	217/782-3413
Preparation and submittal of bids	217/782-7806
Mailing of plans and proposals	217/782-7806



PROPOSAL

TO THE DEPARTMENT OF TRANSPORTATION

1. Proposal of _____

for the improvement identified and advertised for bids in the Invitation for Bids as:

Contract No. 98861 SALINE-GALLATIN Counties Section D-9 CONT MAINT FY04-12 Route FAP 776 District 9 Construction Funds

2.91 miles of 24 feet and variable width of coldmilling and bituminous concrete resurfacing at two locations. First location is on IL Route 142 from Raleigh Road north of Eldorado to a structure south of Eldorado. Second location is also on IL Route 142 from IL Route 13 north for approximately two miles ending at Mine Road.

2. The undersigned bidder will furnish all labor, material and equipment to complete the above described project in a good and workmanlike manner as provided in the contract documents provided by the Department of Transportation. This proposal will become part of the contract and the terms and conditions contained in the contract documents shall govern performance and payments.

BD 353A (Rev. 11/2001)

- 3. ASSURANCE OF EXAMINATION AND INSPECTION/WAIVER. The undersigned further declares that he/she has carefully examined the proposal, plans, specifications, form of contract and contract bond, and special provisions, and that he/she has inspected in detail the site of the proposed work, and that he/she has familiarized themselves with all of the local conditions affecting the contract and the detailed requirements of construction, and understands that in making this proposal he/she waives all right to plead any misunderstanding regarding the same.
- 4. EXECUTION OF CONTRACT AND CONTRACT BOND. The undersigned further agrees to execute a contract for this work and present the same to the department within fifteen (15) days after the contract has been mailed to him/her. The undersigned further agrees that he/she and his/her surety will execute and present within fifteen (15) days after the contract has been mailed to him/her contract bond satisfactory to and in the form prescribed by the Department of Transportation, in the penal sum of the full amount of the contract, guaranteeing the faithful performance of the work in accordance with the terms of the contract.
- 5. **PROPOSAL GUARANTY.** Accompanying this proposal is either a bid bond on the department form, executed by a corporate surety company satisfactory to the department, or a proposal guaranty check consisting of a bank cashier's check or a properly certified check for not less than 5 per cent of the amount bid or for the amount specified in the following schedule:

			Proposal				Proposal
<u>A</u>	mount	of Bid	<u>Guaranty</u>	<u>An</u>	nount c	of Bid	<u>Guaranty</u>
Up to		\$5,000	\$150	\$2,000,000	to	\$3,000,000	\$100,000
\$5,000	to	\$10,000	\$300	\$3,000,000	to	\$5,000,000	\$150,000
\$10,000	to	\$50,000	\$1,000	\$5,000,000	to	\$7,500,000	\$250,000
\$50,000	to	\$100,000	\$3,000	\$7,500,000	to	\$10,000,000	\$400,000
\$100,000	to	\$150,000	\$5,000	\$10,000,000	to	\$15,000,000	\$500,000
\$150,000	to	\$250,000	\$7,500	\$15,000,000	to	\$20,000,000	\$600,000
\$250,000	to	\$500,000	\$12,500	\$20,000,000	to	\$25,000,000	\$700,000
\$500,000	to	\$1,000,000	\$25,000	\$25,000,000	to	\$30,000,000	\$800,000
\$1,000,000	to	\$1,500,000	\$50,000	\$30,000,000	to	\$35,000,000	\$900,000
\$1,500,000	to	\$2,000,000	\$75,000	over		\$35,000,000	\$1,000,000

Bank cashier's checks or properly certified checks accompanying proposals shall be made payable to the Treasurer, State of Illinois, when the state is awarding authority; the county treasurer, when a county is the awarding authority; or the city, village, or town treasurer, when a city, village, or town is the awarding authority.

If a combination bid is submitted, the proposal guaranties which accompany the individual proposals making up the combination will be considered as also covering the combination bid.

The amount of the proposal guaranty check is $\$). If this proposal is accepted and the undersigned shall fail to execute a contract bond as required herein, it is hereby agreed that the amount of the proposal guaranty shall become the property of the State of Illinois, and shall be considered as payment of damages due to delay and other causes suffered by the State because of the failure to execute said contract and contract bond; otherwise, the bid bond shall become void or the proposal guaranty check shall be returned to the undersigned.

Attach Cashier's Check or Certified Check Here

In the event that one proposal guaranty check is intended to cover two or more proposals, the amount must be equal to the sum of the proposal guaranties which would be required for each individual proposal. If the guaranty check is placed in another proposal, state below where it may be found.

Mark the proposal cover sheet as to the type of proposal guaranty submitted.

BD 354 (Rev. 11/2001)

6. COMBINATION BIDS. The undersigned further agrees that if awarded the contract for the sections contained in the following combination, he/she will perform the work in accordance with the requirements of each individual proposal comprising the combination bid specified in the schedule below, and that the combination bid shall be prorated against each section in proportion to the bid submitted for the same. If an error is found to exist in the gross sum bid for one or more of the individual sections included in a combination, the combination bid shall be corrected as provided in the specifications.

When a combination bid is submitted, the schedule below must be completed in each proposal comprising the combination.

If alternate bids are submitted for one or more of the sections comprising the combination, a combination bid must be submitted for each alternate.

Schedule of Combination Bids

Combination		Combination	Bid
No.	Sections Included in Combination	Dollars	Cents

- 7. SCHEDULE OF PRICES. The undersigned bidder submits herewith, in accordance with the rules and instructions, a schedule of prices for the items of work for which bids are sought. The unit prices bid are in U.S. dollars and cents, and all extensions and summations have been made. The bidder understands that the quantities appearing in the bid schedule are approximate and are provided for the purpose of obtaining a gross sum for the comparison of bids. If there is an error in the extension of the unit prices, the unit prices shall govern. Payment to the contractor awarded the contract will be made only for actual quantities of work performed and accepted or materials furnished according to the contract. The scheduled quantities of work to be done and materials to be furnished may be increased, decreased or omitted as provided elsewhere in the contract.
- 8. **CERTIFICATE OF AUTHORITY.** The undersigned bidder, if a business organized under the laws of another State, assures the Department that it will furnish a copy of its certificate of authority to do business in the State of Illinois with the return of the executed contract and bond. Failure to furnish the certificate within the time provided for execution of an awarded contract may be cause for cancellation of the award and forfeiture of the proposal guaranty to the State.

ILLINOIS DEPARTMENT OF TRANSPORTATION SCHEDULE OF PRICES CONTRACT NUMBER -

 State Job # C-99-020-04

 PPS NBR 0-00844-9019

 County Name GALLATIN- SALINE

 Code 59 - 165

Project Number

Route

FAP 776

District -9 - 9 -Section Number -D-9 CONT MAINT FY 04-12

ltem Number	Pay Item Description	Unit of Measure	Quantity	x	Unit Price	=	Total Price
X0322729	MATL TRANSFER DEVICE	TON	1,285.000				
X4066528	P BCSC SUPER "D" N90	TON	2,462.000				
40600100	BIT MATLS PR CT	GALLON	2,638.000				
40600300	AGG PR CT	TON	44.000				
40600990	TEMPORARY RAMP	SQ YD	44.000				
44000006	BIT SURF REM 1 1/2	SQ YD	29,303.000				
44200140	PAVT PATCH T1 12	SQ YD	4.000				
44200144	PAVT PATCH T2 12	SQ YD	414.000				
44200148	PAVT PATCH T3 12	SQ YD	88.000				
44200176	PAVT PATCH T1 15	SQ YD	27.000				
44200180	PAVT PATCH T2 15	SQ YD	199.000				
44200184	PAVT PATCH T3 15	SQ YD	16.000				
44200186	PAVT PATCH T4 15	SQ YD	124.000				
44300200	STRIP REF CR CON TR	FOOT	1,000.000				
48101200	AGGREGATE SHLDS B	TON	7.000				

Page 1 03/19/2004

ILLINOIS DEPARTMENT OF TRANSPORTATION SCHEDULE OF PRICES CONTRACT 98861 NUMBER -

C-99-020-04 State Job # -0-00844-9019 59 - 165 -

Project Number

Route

FAP 776

PPS NBR -County Name -GALLATIN- SALINE-Code -District -9 - 9 -Section Number - D-9 CONT MAINT FY 04-12

ltem Number	Pay Item Description	Unit of Measure	Quantity	x	Unit Price	=	Total Price
60255500	MAN ADJUST	EACH	6.000				
60266600	VALVE BOX ADJ	EACH	7.000				
67100100	MOBILIZATION	L SUM	1.000				
70100450	TRAF CONT-PROT 701201	L SUM	1.000				
70100460	TRAF CONT-PROT 701306	L SUM	1.000				
70300100	SHORT-TERM PAVT MKING	FOOT	2,797.000				
70300220	TEMP PVT MK LINE 4	FOOT	23,109.000				
70300280	TEMP PVT MK LINE 24	FOOT	24.000				
70301000	WORK ZONE PAVT MK REM	SQ FT	8,684.000				
78001110	PAINT PVT MK LINE 4	FOOT	23,109.000				
78001150	PAINT PVT MK LINE 12	FOOT	24.000				
78300200	RAISED REF PVT MK REM	EACH	192.000				

Page 2 03/19/2004

CONTRACT NUMBER 98861

THIS IS THE TOTAL BID \$

NOTES:

- 1. Each PAY ITEM should have a UNIT PRICE and a TOTAL PRICE.
- 2. The UNIT PRICE shall govern if no TOTAL PRICE is shown or if there is a discrepancy between the product of the UNIT PRICE multiplied by the QUANTITY.
- 3. If a UNIT PRICE is omitted, the TOTAL PRICE will be divided by the QUANTITY in order to establish a UNIT PRICE.
- 4. A bid may be declared UNACCEPTABLE if neither a unit price nor a total price is shown.

STATE REQUIRED ETHICAL STANDARDS GOVERNING CONTRACT PROCUREMENT: ASSURANCES, CERTIFICATIONS AND DISCLOSURES

I. GENERAL

A. Article 50 of the Illinois Procurement Code establishes the duty of all State chief procurement officers, State purchasing officers, and their designees to maximize the value of the expenditure of public moneys in procuring goods, services, and contracts for the State of Illinois and to act in a manner that maintains the integrity and public trust of State government. In discharging this duty, they are charged by law to use all available information, reasonable efforts, and reasonable actions to protect, safeguard, and maintain the procurement process of the State of Illinois.

B. In order to comply with the provisions of Article 50 and to carry out the duty established therein, all bidders are to adhere to ethical standards established for the procurement process, and to make such assurances, disclosures and certifications required by law. By execution of the Proposal Signature Sheet, the bidder indicates that each of the mandated assurances has been read and understood, that each certification is made and understood, and that each disclosure requirement has been understood and completed.

C. In addition to all other remedies provided by law, failure to comply with any assurance, failure to make any disclosure or the making of a false certification shall be grounds for termination of the contract and the suspension or debarment of the bidder.

II. ASSURANCES

A. The assurances hereinafter made by the bidder are each a material representation of fact upon which reliance is placed should the Department enter into the contract with the bidder. The Department may terminate the contract if it is later determined that the bidder rendered a false or erroneous assurance, and the surety providing the performance bond shall be responsible for the completion of the contract.

B. Felons

1. The Illinois Procurement Code provides:

Section 50-10. Felons. Unless otherwise provided, no person or business convicted of a felony shall do business with the State of Illinois or any state agency from the date of conviction until 5 years after the date of completion of the sentence for that felony, unless no person held responsible by a prosecutorial office for the facts upon which the conviction was based continues to have any involvement with the business.

2. The bidder assures the Department that the award and execution of the contract would not cause a violation of Section 50-10.

C. Conflicts of Interest

1. The Illinois Procurement Code provides in pertinent part:

Section 50-13. Conflicts of Interest.

(a) Prohibition. It is unlawful for any person holding an elective office in this State, holding a seat in the General Assembly, or appointed to or employed in any of the offices or agencies of state government and who receives compensation for such employment in excess of 60% of the salary of the Governor of the State of Illinois, or who is an officer or employee of the Capital Development Board or the Illinois Toll Highway Authority, or who is the spouse or minor child of any such person to have or acquire any contract, or any direct pecuniary interest in any contract therein, whether for stationery, printing, paper, or any services, materials, or supplies, that will be wholly or partially satisfied by the payment of funds appropriated by the General Assembly of the State of Illinois or in any contract of the Capital Development Board or the Illinois Toll Highway authority.

(b) Interests. It is unlawful for any firm, partnership, association or corporation, in which any person listed in subsection (a) is entitled to receive (i) more than 7 1/2% of the total distributable income or (ii) an amount in excess of the salary of the Governor, to have or acquire any such contract or direct pecuniary interest therein.

(c) Combined interests. It is unlawful for any firm, partnership, association, or corporation, in which any person listed in subsection (a) together with his or her spouse or minor children is entitled to receive (i) more than 15%, in the aggregate, of the total distributable income or (ii) an amount in excess of 2 times the salary of the Governor, to have or acquire any such contract or direct pecuniary interest therein.

(d) Securities. Nothing in this Section invalidates the provisions of any bond or other security previously offered or to be offered for sale or sold by or for the State of Illinois.

(e) Prior interests. This Section does not affect the validity of any contract made between the State and an officer or employee of the State or member of the General Assembly, his or her spouse, minor child or any combination of those persons if that contract was in existence before his or her election or employment as an officer, member, or employee. The contract is voidable, however, if it cannot be completed within 365 days after the officer, member, or employee takes office or is employed.

The current salary of the Governor is \$150,700.00. Sixty percent of the salary is \$90,420.00.

2. The bidder assures the Department that the award and execution of the contract would not cause a violation of Section 50-13, or that an effective exemption has been issued by the Board of Ethics to any individual subject to the Section 50-13 prohibitions pursuant to the provisions of Section 50-20 of the Code and Executive Order Number 3 (1998). Information concerning the exemption process is available from the Department upon request.

D. Negotiations

1. The Illinois Procurement Code provides in pertinent part:

Section 50-15. Negotiations.

(a) It is unlawful for any person employed in or on a continual contractual relationship with any of the offices or agencies of State government to participate in contract negotiations on behalf of that office or agency with any firm, partnership, association, or corporation with whom that person has a contract for future employment or is negotiating concerning possible future employment.

2. The bidder assures the Department that the award and execution of the contract would not cause a violation of Section 50-15, and that the bidder has no knowledge of any facts relevant to the kinds of acts prohibited therein.

E. Inducements

1. The Illinois Procurement Code provides:

Section 50-25. Inducement. Any person who offers or pays any money or other valuable thing to any person to induce him or her not to bid for a State contract or as recompense for not having bid on a State contract is guilty of a Class 4 felony. Any person who accepts any money or other valuable thing for not bidding for a State contract or who withholds a bid in consideration of the promise for the payment of money or other valuable thing is guilty of a Class 4 felony.

2. The bidder assures the Department that the award and execution of the contract would not cause a violation of Section 50-25, and that the bidder has no knowledge of any facts relevant to the kinds of acts prohibited therein.

F. Revolving Door Prohibition

1. The Illinois Procurement Code provides:

Section 50-30. Revolving door prohibition. Chief procurement officers, associate procurement officers, State purchasing officers, their designees whose principal duties are directly related to State procurement, and executive officers confirmed by the Senate are expressly prohibited for a period of 2 years after terminating an affected position from engaging in any procurement activity relating to the State agency most recently employing them in an affected position for a period of at least 6 months. The prohibition includes, but is not limited to: lobbying the procurement process; specifying; bidding; proposing bid, proposal, or contract documents; on their own behalf or on behalf of any firm, partnership, association, or corporation. This Section applies only to persons who terminate an affected position on or after January 15, 1999.

2. The bidder assures the Department that the award and execution of the contract would not cause a violation of Section 50-30, and that the bidder has no knowledge of any facts relevant to the kinds of acts prohibited therein.

G. Reporting Anticompetitive Practices

1. The Illinois Procurement Code provides:

Section 50-40. Reporting anticompetitive practices. When, for any reason, any vendor, bidder, contractor, chief procurement officer, State purchasing officer, designee, elected official, or State employee suspects collusion or other anticompetitive practice among any bidders, offerors, contractors, proposers, or employees of the State, a notice of the relevant facts shall be transmitted to the Attorney General and the chief procurement officer.

2. The bidder assures the Department that it has not failed to report any relevant facts concerning the practices addressed in Section 50-40 which may involve the contract for which the bid is submitted.

H. Confidentiality

1. The Illinois Procurement Code provides:

Section 50-45. Confidentiality. Any chief procurement officer, State purchasing officer, designee, or executive officer who willfully uses or allows the use of specifications, competitive bid documents, proprietary competitive information, proposals, contracts, or selection information to compromise the fairness or integrity of the procurement, bidding, or contract process shall be subject to immediate dismissal, regardless of the Personnel code, any contract, or any collective bargaining agreement, and may in addition be subject to criminal prosecution.

2. The bidder assures the Department that it has no knowledge of any fact relevant to the practices addressed in Section 50-45 which may involve the contract for which the bid is submitted.

I. Insider Information

1. The Illinois Procurement Act provides:

Section 50-50. Insider information. It is unlawful for any current or former elected or appointed State official or State employee to knowingly use confidential information available only by virtue of that office or employment for actual or anticipated gain for themselves or another person.

2. The bidder assures the Department that it has no knowledge of any facts relevant to the practices addressed in Section 50-50 which may involve the contract for which the bid is submitted.

III. CERTIFICATIONS

A. The certifications hereinafter made by the bidder are each a material representation of fact upon which reliance is placed should the Department enter into the contract with the bidder. The Department may terminate the contract if it is later determined that the bidder rendered a false or erroneous certification, and the surety providing the performance bond shall be responsible for completion of the contract.

B. Bribery

1. The Illinois Procurement Code provides:

Section 50-5. Bribery.

(a) Prohibition. No person or business shall be awarded a contract or subcontract under this Code who:

(1) has been convicted under the laws of Illinois or any other state of bribery or attempting to bribe an officer or employee of the State of Illinois or any other state in that officer's or employee's official capacity; or

(2) has made an admission of guilt of that conduct that is a matter of record but has not been prosecuted for that conduct.

(b) Businesses. No business shall be barred from contracting with any unit of State or local government as a result of a conviction under this Section of any employee or agent of the business if the employee or agent is no longer employed by the business and:

(1) the business has been finally adjudicated not guilty; or

(2) the business demonstrates to the governmental entity with which it seeks to contract, and that entity finds that the commission of the offense was not authorized, requested, commanded, or performed by a director, officer, or high managerial agent on behalf of the business as provided in paragraph (2) of subsection (a) of Section 5-4 of the Criminal Code of 1961.

(c) Conduct on behalf of business. For purposes of this Section, when an official, agent, or employee of a business committed the bribery or attempted bribery on behalf of the business and in accordance with the direction or authorization of a responsible official of the business, the business shall be chargeable with the conduct.

(d) Certification. Every bid submitted to and contract executed by the State shall contain a certification by the contractor that the contractor is not barred from being awarded a contract or subcontract under this Section. A contractor who makes a false statement, material to the certification, commits a Class 3 felony.

2. The bidder certifies that it is not barred from being awarded a contract under Section 50.5.

C. Educational Loan

1. Section 3 of the Educational Loan Default Act provides:

§ 3. No State agency shall contract with an individual for goods or services if that individual is in default, as defined in Section 2 of this Act, on an educational loan. Any contract used by any State agency shall include a statement certifying that the individual is not in default on an educational loan as provided in this Section.

2. The bidder, if an individual as opposed to a corporation, partnership or other form of business organization, certifies that the bidder is not in default on an educational loan as provided in Section 3 of the Act.

D. Bid-Rigging/Bid Rotating

1. Section 33E-11 of the Criminal Code of 1961 provides:

§ 33E-11. (a) Every bid submitted to and public contract executed pursuant to such bid by the State or a unit of local government shall contain a certification by the prime contractor that the prime contractor is not barred from contracting with any unit of State or local government as a result of a violation of either Section 33E-3 or 33E-4 of this Article. The State and units of local government shall provide the appropriate forms for such certification.

(b) A contractor who makes a false statement, material to the certification, commits a Class 3 felony.

A violation of Section 33E-3 would be represented by a conviction of the crime of bid-rigging which, in addition to Class 3 felony sentencing, provides that any person convicted of this offense or any similar offense of any state or the United States which contains the same elements as this offense shall be barred for 5 years from the date of conviction from contracting with any unit of State or local government. No corporation shall be barred from contracting with any unit of State or local government as a result of a conviction under this Section of any employee or agent of such corporation if the employee so convicted is no longer employed by the corporation and: (1) it has been finally adjudicated not guilty or (2) if it demonstrates to the governmental entity with which it seeks to contract and that entity finds that the commission of the offense was neither authorized, requested, commanded, nor performed by a director, officer or a high managerial agent in behalf of the corporation.

A violation of Section 33E-4 would be represented by a conviction of the crime of bid-rotating which, in addition to Class 2 felony sentencing, provides that any person convicted of this offense or any similar offense of any state or the United States which contains the same elements as this offense shall be permanently barred from contracting with any unit of State or local government. No corporation shall be barred from contracting with any unit of State or local government. No corporation shall be barred from contracting with any unit of state or local government. No corporation shall be barred from contracting with any unit of state or local government. No corporation shall be barred from contracting with any unit of state or local government as a result of a conviction under this Section of any employee or agent of such corporation if the employee so convicted is no longer employed by the corporation and: (1) it has been finally adjudicated not guilty or (2) if it demonstrates to the governmental entity with which it seeks to contract and that entity finds that the commission of the offense was neither authorized, requested, commanded, nor performed by a director, officer or a high managerial agent in behalf of the corporation.

2. The bidder certifies that it is not barred from contracting with the Department by reason of a violation of either Section 33E-3 or Section 33E-4.

E. International Anti-Boycott

1. Section 5 of the International Anti-Boycott Certification Act provides:

§ 5. State contracts. Every contract entered into by the State of Illinois for the manufacture, furnishing, or purchasing of supplies, material, or equipment or for the furnishing of work, labor, or services, in an amount exceeding the threshold for small purchases according to the purchasing laws of this State or \$10,000.00, whichever is less, shall contain certification, as a material condition of the contract, by which the contractor agrees that neither the contractor nor any substantially-owned affiliated company is participating or shall participate in an international boycott in violation of the provisions of the U.S. Export Administration Act of 1979 or the regulations of the U.S. Department of Commerce promulgated under that Act.

2. The bidder makes the certification set forth in Section 5 of the Act.

F. Drug Free Workplace

1. The Illinois "Drug Free Workplace Act" applies to this contract and it is necessary to comply with the provisions of the "Act" if the contractor is a corporation, partnership, or other entity (including a sole proprietorship) which has 25 or more employees.

2. The bidder certifies that if awarded a contract in excess of \$5,000 it will provide a drug free workplace by:

(a) Publishing a statement notifying employees that the unlawful manufacture, distribution, dispensation, possession or use of a controlled substance, including cannabis, is prohibited in the contractor's workplace; specifying the actions that will be taken against employees for violations of such prohibition; and notifying the employee that, as a condition of employment on such contract, the employee shall abide by the terms of the statement, and notify the employer of any criminal drug statute conviction for a violation occurring in the workplace no later than five (5) days after such conviction.

(b) Establishing a drug free awareness program to inform employees about the dangers of drug abuse in the workplace; the contractor's policy of maintaining a drug free workplace; any available drug counseling, rehabilitation, and employee assistance programs; and the penalties that may be imposed upon employees for drug violations.

(c) Providing a copy of the statement required by subparagraph (1) to each employee engaged in the performance of the contract and to post the statement in a prominent place in the workplace.

(d) Notifying the Department within ten (10) days after receiving notice from an employee or otherwise receiving actual notice of the conviction of an employee for a violation of any criminal drug statute occurring in the workplace.

(e) Imposing or requiring, within 30 days after receiving notice from an employee of a conviction or actual notice of such a conviction, an appropriate personnel action, up to and including termination, or the satisfactory participation in a drug abuse assistance or rehabilitation program approved by a federal, state or local health, law enforcement or other appropriate agency.

(f) Assisting employees in selecting a course of action in the event drug counseling, treatment, and rehabilitation is required and indicating that a trained referral team is in place.

(g) Making a good faith effort to continue to maintain a drug free workplace through implementation of the actions and efforts stated in this certification.

G. Debt Delinguency

1. The Illinois Procurement Code provides:

Section 50-11 and 50-12. Debt Delinquency.

The contractor or bidder certifies that it, or any affiliate, is not barred from being awarded a contract under 30 ILCS 500. Section 50-11 prohibits a person from entering into a contract with a State agency if it knows or should know that it, or any affiliate, is delinquent in the payment of any debt to the State as defined by the Debt Collection Board. Section 50-12 prohibits a person from entering into a contract with a State agency if it, or any affiliate, has failed to collect and remit Illinois Use Tax on all sales of tangible personal property into the State of Illinois in accordance with the provisions of the Illinois Use Tax Act. The contractor further acknowledges that the contracting State agency may declare the contract void if this certification is false or if the contractor, or any affiliate, is determined to be delinquent in the payment of any debt to the State during the term of the contract.

H. Sarbanes-Oxley Act of 2002

1. The Illinois Procurement Code provides:

Section 50-60(c).

The contractor certifies in accordance with 30 ILCS 500/50-10.5 that no officer, director, partner or other managerial agent of the contracting business has been convicted of a felony under the Sarbanes-Oxley Act of 2002 or a Class 3 or Class 2 felony under the Illinois Securities Law of 1953 for a period of five years prior to the date of the bid or contract. The contractor acknowledges that the contracting agency shall declare the contract void if this certification is false.

I. ADDENDA

The contractor or bidder certifies that all relevant addenda have been incorporated in to this contract. Failure to do so may cause the bid to be declared unacceptable.

J. Section 42 of the Environmental Protection Act

The contractor certifies in accordance with 30 ILCS 500/50-12 that the bidder or contractor is not barred from being awarded a contract under this Section which prohibits the bidding on or entering into contracts with the State of Illinois or a State agency by a person or business found by a court or the Pollution Control Board to have committed a willful or knowing violation of Section 42 of the Environmental Protection Act for a period of five years from the date of the order. The contractor acknowledges that the contracting agency may declare the contract void if this certification is false.

TO BE RETURNED WITH BID

IV. DISCLOSURES

A. The disclosures hereinafter made by the bidder are each a material representation of fact upon which reliance is placed should the Department enter into the contract with the bidder. The Department may terminate the contract if it is later determined that the bidder rendered a false or erroneous disclosure, and the surety providing the performance bond shall be responsible for completion of the contract.

B. Financial Interests and Conflicts of Interest

1. Section 50-35 of the Illinois Procurement Code provides that all bids of more than \$10,000 shall be accompanied by disclosure of the financial interests of the bidder. This disclosed information for the successful bidder, will be maintained as public information subject to release by request pursuant to the Freedom of Information Act.

The financial interests to be disclosed shall include ownership or distributive income share that is in excess of 5%, or an amount greater than 60% of the annual salary of the Governor, of the bidding entity or its parent entity, whichever is less, unless the contractor or bidder is a publicly traded entity subject to Federal 10K reporting, in which case it may submit its 10K disclosure in place of the prescribed disclosure. If a bidder is a privately held entity that is exempt from Federal 10K reporting, but has more than 400 shareholders, it may submit the information that Federal 10K companies are required to report, and list the names of any person or entity holding any ownership share that is in excess of 5%. The disclosure shall include the names, addresses, and dollar or proportionate share of ownership of each person making the disclosure, their instrument of ownership or beneficial relationship, and notice of any potential conflict of interest resulting from the current ownership or beneficial interest of each person making the disclosure having any of the relationships identified in Section 50-35 and on the disclosure form.

In addition, all disclosures shall indicate any other current or pending contracts, proposals, leases, or other ongoing procurement relationships the bidding entity has with any other unit of state government and shall clearly identify the unit and the contract, proposal, lease, or other relationship.

2. <u>Disclosure Forms</u>. Disclosure Form A is attached for use concerning the individuals meeting the above ownership or distributive share requirements. Subject individuals should be covered each by one form. In addition, a second form (Disclosure Form B) provides for the disclosure of current or pending procurement relationships with other (non-IDOT) state agencies. **The forms must be included with each bid or incorporated by reference.**

C. Disclosure Form Instructions

Form A: For bidders that have previously submitted the information requested in Form A

The Department has retained the Form A disclosures submitted by all bidders responding to these requirements for the April 24, 1998 or any subsequent letting conducted by the Department. The bidder has the option of submitting the information again or the bidder may sign the following certification statement indicating that the information previously submitted by the bidder is, as of the date of signature, current and accurate. The Certification must be signed and dated by a person who is authorized to execute contracts for the bidding company. Before signing this certification, the bidder should carefully review its prior submissions to ensure the Certification is correct. If the Bidder signs the Certification, the Bidder should proceed to Form B instructions.

CERTIFICATION STATEMENT

I have determined that the Form A disclosure information previously submitted is current and accurate, and all forms are hereby incorporated by reference in this bid. Any necessary additional forms or amendments to previously submitted forms are attached to this bid.

(Bidding Company)

Name of Authorized Representative (type or print)

Title of Authorized Representative (type or print)

Date

Signature of Authorized Representative

Form A: For bidders who have NOT previously submitted the information requested in Form A

If the bidder is a publicly traded entity subject to Federal 10K reporting, the 10K Report may be submitted to meet the requirements of Form A. If a bidder is a privately held entity that is exempt from Federal 10K reporting, but has more than 400 shareholders, it may submit the information that Federal 10K companies are required to report, and list the names of any person or entity holding any ownership share that is in excess of 5%. If a bidder is not subject to Federal 10K reporting, the bidder must determine if any individuals are required by law to complete a financial disclosure form. To do this, the bidder should answer each of the following questions. A "YES" answer indicates Form A must be completed. If the answer to each of the following questions is "NO", then the <u>NOT APPLICABLE STATEMENT</u> on the second page of Form A must be signed and dated by a person that is authorized to execute contracts for the bidding company. Note: These questions are for assistance only and are not required to be completed.

- 1. Does anyone in your organization have a direct or beneficial ownership share of greater than 5% of the bidding entity or parent entity? YES ____ NO
- Does anyone in your organization have a direct or beneficial ownership share of less than 5%, but which has a value greater than \$90,420.00? YES ____ NO____
- Does anyone in your organization receive more than \$90,420.00 of the bidding entity's or parent entity's distributive income? (Note: Distributive income is, for these purposes, any type of distribution of profits. An annual salary is not distributive income.) YES ____ NO ___
- 4. Does anyone in your organization receive greater than 5% of the bidding entity's or parent entity's total distributive income, but which is less than \$90,420.00? YES ____ NO ___

(Note: Only one set of forms needs to be completed <u>per person per bid</u> even if a specific individual would require a yes answer to more than one question.)

A "YES" answer to any of these questions requires the completion of Form A. The bidder must determine each individual in the bidding entity or the bidding entity's parent company that would cause the questions to be answered "Yes". Each form must be signed and dated by a person that is authorized to execute contracts for your organization. **Photocopied or stamped signatures are not acceptable**. The person signing can be, but does not have to be, the person for which the form is being completed. The bidder is responsible for the accuracy of any information provided.

If the answer to each of the above questions is "NO", then the <u>NOT APPLICABLE STATEMENT</u> on page 2 of Form A must be signed and dated by a person that is authorized to execute contracts for your company.

Form B: Identifying Other Contracts & Procurement Related Information Disclosure Form B must be completed for each bid submitted by the bidding entity. It must be signed by an individual who is authorized to execute contracts for the bidding entity. Note: Signing the <u>NOT</u> <u>APPLICABLE STATEMENT</u> on Form A <u>does not</u> allow the bidder to ignore Form B. Form B must be completed, signed and dated or the bidder may be considered nonresponsive and the bid will not be accepted.

The Bidder shall identify, by checking Yes or No on Form B, whether it has any pending contracts (including leases), bids, proposals, or other ongoing procurement relationship with any other (non-IDOT) State of Illinois agency. If "No" is checked, the bidder only needs to complete the signature box on the bottom of Form B. If "Yes" is checked, the bidder must do one of the following:

Option I: If the bidder did not submit an Affidavit of Availability to obtain authorization to bid, the bidder must list all non-IDOT State of Illinois agency pending contracts, leases, bids, proposals, and other ongoing procurement relationships. These items may be listed on Form B or on an attached sheet(s). Do not include IDOT contracts. Contracts with cities, counties, villages, etc. are not considered State of Illinois agency contracts and are not to be included. Contracts with other State of Illinois agencies such as the Department of Natural Resources or the Capital Development Board must be included. Bidders who submit Affidavits of Availability are suggested to use Option II.

Option II: If the bidder is required and has submitted an Affidavit of Availability in order to obtain authorization to bid, the bidder may write or type "See Affidavit of Availability" which indicates that the Affidavit of Availability is incorporated by reference and includes all non-IDOT State of Illinois agency pending contracts, leases, bids, proposals, and other ongoing procurement relationships. For any contracts that are not covered by the Affidavit of Availability, the bidder must identify them on Form B or on an attached sheet(s). These might be such things as leases.

D. Bidders Submitting More Than One Bid

Bidders submitting multiple bids may submit one set of forms consisting of all required Form A disclosures and one Form B for use with all bids. Please indicate in the space provided below the bid item that contains the original disclosure forms and the bid items which incorporate the forms by reference.

• The bid submitted for letting item _____ contains the Form A disclosures or Certification Statement and the Form B disclosures. The following letting items incorporate the said forms by reference:

RETURN WITH BID/OFFER

ILLINOIS DEPARTMENT OF TRANSPORTATION

Form A Financial Information & Potential Conflicts of Interest Disclosure

Yes No

Email Address	Fax Number (if available)
	Email Address

Disclosure of the information contained in this Form is required by the Section 50-35 of the Illinois Procurement Code (30 ILCS 500). Vendors desiring to enter into a contract with the State of Illinois must disclose the financial information and potential conflict of interest information as specified in this Disclosure Form. This information shall become part of the publicly available contract file. This Form A must be completed for bids in excess of \$10,000, and for all open-ended contracts. A publicly traded company may submit a 10K disclosure (or equivalent if applicable) in satisfaction of the requirements set forth in Form A. See Disclosure Form Instructions.

DISCLOSURE OF FINANCIAL INFORMATION

1. Disclosure of Financial Information. The individual named below has an interest in the BIDDER (or its parent) in terms of ownership or distributive income share in excess of 5%, or an interest which has a value of more than \$90,420.00 (60% of the Governor's salary as of 7/1/01). (Make copies of this form as necessary and attach a separate Disclosure Form A for each individual meeting these requirements)

FOR INDIVIDUAL	(type or print information)		
NAME:			
ADDRESS			
Type of own	ership/distributable income share):	
stock % or \$ value	sole proprietorship	Partnership	other: (explain on separate sheet):
	-		

2. Disclosure of Potential Conflicts of Interest. Check "Yes" or "No" to indicate which, if any, of the following potential conflict of interest relationships apply. If the answer to any question is "Yes", please attach additional pages and describe.

(a) State employment, currently or in the previous 3 years, including contractual employment of services.

If your answer is yes, please answer each of the following questions.

- 1. Are you currently an officer or employee of either the Capitol Development Board or the Illinois Toll Highway Authority? Yes ____No ___
- Are you currently appointed to or employed by any agency of the State of Illinois? If you are currently appointed to or employed by any agency of the State of Illinois, and your annual salary exceeds \$90,420.00, (60% of the Governor's salary as of 7/1/01) provide the name the State agency for which you are employed and your annual salary.

RETURN WITH BID/OFFER

- If you are currently appointed to or employed by any agency of the State of Illinois, and your annual salary exceeds \$90,420.00, (60% of the Governor's salary as of 7/1/01) are you entitled to receive (i) more than 7 1/2% of the total distributable income of your firm, partnership, association or corporation, or (ii) an amount in excess of the salary of the Governor? Yes ____No ___
- 4. If you are currently appointed to or employed by any agency of the State of Illinois, and your annual salary exceeds \$90,420.00, (60% of the Governor's salary as of 7/1/01) are you and your spouse or minor children entitled to receive (i) more than 15 % in the aggregate of the total distributable income of your firm, partnership, association or corporation, or (ii) an amount in excess of 2 times the salary of the Governor? Yes ____No ___
- (b) State employment of spouse, father, mother, son, or daughter, including contractual employment services in the previous 2 years.

Yes <u>No</u>

If your answer is yes, please answer each of the following questions.

- 1. Is your spouse or any minor children currently an officer or employee of the Capitol Development Board or the Illinois Toll Highway Authority? Yes ____No ___
- 2. Is your spouse or any minor children currently appointed to or employed by any agency of the State of Illinois? If your spouse or minor children is/are currently appointed to or employed by any agency of the State of Illinois, and his/her annual salary exceeds \$90,420.00, (60 % of the Governor's salary as of 7/1/01) provide the name of your spouse and/or minor children, the name of the State agency for which he/she is employed and his/her annual salary.
- 3. If your spouse or any minor children is/are currently appointed to or employed by any agency of the State of Illinois, and his/her annual salary exceeds \$90,420.00, (60% of the salary of the Governor as of 7/1/01) are you entitled to receive (i) more then 71/2% of the total distributable income of your firm, partnership, association or corporation, or (ii) an amount in excess of the salary of the Governor? Yes ____No ___
- 4. If your spouse or any minor children are currently appointed to or employed by any agency of the State of Illinois, and his/her annual salary exceeds \$90,420.00, (60% of the Governor's salary as of 7/1/01) are you and your spouse or minor children entitled to receive (i) more than 15 % in the aggregate of the total distributable income of your firm, partnership, association or corporation, or (ii) an amount in excess of 2 times the salary of the Governor?

Yes <u>No</u>

- (c) Elective status; the holding of elective office of the State of Illinois, the government of the United States, any unit of local government authorized by the Constitution of the State of Illinois or the statutes of the State of Illinois currently or in the previous 3 years.
- (d) Relationship to anyone holding elective office currently or in the previous 2 years; spouse, father, mother, son, or daughter. Yes ____No ___
- (e) Appointive office; the holding of any appointive government office of the State of Illinois, the United States of America, or any unit of local government authorized by the Constitution of the State of Illinois or the statutes of the State of Illinois, which office entitles the holder to compensation in excess of the expenses incurred in the discharge of that office currently or in the previous 3 years. Yes ____No ___
- (f) Relationship to anyone holding appointive office currently or in the previous 2 years; spouse, father, mother, son, or daughter. Yes <u>No</u>
- (g) Employment, currently or in the previous 3 years, as or by any registered lobbyist of the State government. Yes ____No ___

RETURN WITH BID/OFFER

- (h) Relationship to anyone who is or was a registered lobbyist in the previous 2 years; spouse, father, mother, son, or daughter. Yes <u>No</u>
- (i) Compensated employment, currently or in the previous 3 years, by any registered election or reelection committee registered with the Secretary of State or any county clerk of the State of Illinois, or any political action committee registered with either the Secretary of State or the Federal Board of Elections. Yes ___ No ___
- (j) Relationship to anyone; spouse, father, mother, son, or daughter; who was a compensated employee in the last 2 years by any registered election or re-election committee registered with the Secretary of State or any county clerk of the State of Illinois, or any political action committee registered with either the Secretary of State or the Federal Board of Elections.

Yes No ____

This Disclosure F		
	orm A is submitted on behalf of the INDIVIDUAL named on prev	ious page.
Completed by:		
	Name of Authorized Representative (type or print)	
Completed by:		
. ,	Title of Authorized Representative (type or print)	
Completed by:		
	Signature of Individual or Authorized Representative	Date
	NOT APPLICABLE STATEMENT	
	that no individuals associated with this organization meet the option of this Form A.	criteria that would
This Disclosure E		
This Disclosure F	orm A is submitted on behalf of the CONTRACTOR listed on the	e previous page.
	orm A is submitted on behalf of the CONTRACTOR listed on the	e previous page.
	Name of Authorized Representative (type or print)	e previous page.
	Name of Authorized Representative (type or print)	e previous page.
		e previous page.
	Name of Authorized Representative (type or print)	e previous page.

ILLINOIS DEPARTMENT OF TRANSPORTATION

Form B Other Contracts & Procurement Related Information Disclosure

Contractor Name		
Legal Address		
City, State, Zip		
Telephone Number	Email Address	Fax Number (if available)

Disclosure of the information contained in this Form is required by the Section 50-35 of the Illinois Procurement Act (30 ILCS 500). This information shall become part of the publicly available contract file. This Form B must be completed for bids in excess of \$10,000, and for all open-ended contracts.

DISCLOSURE OF OTHER CONTRACTS AND PROCUREMENT RELATED INFORMATION

1. Identifying Other Contracts & Procurement Related Information. The BIDDER shall identify whether it has any pending contracts (including leases), bids, proposals, or other ongoing procurement relationship with any other State of Illinois agency: Yes No

If "No" is checked, the bidder only needs to complete the signature box on the bottom of this page.

2. If "Yes" is checked. Identify each such relationship by showing State of Illinois agency name and other descriptive information such as bid or project number (attach additional pages as necessary). SEE DISCLOSURE FORM INSTRUCTIONS:

THE FOLLOWING STATEMENT MUST BE SIGNED

Name of Authorized Representative (type or print)	
 Title of Authorized Representative (type or print)	
 Signature of Authorized Representative	Da

SPECIAL NOTICE TO CONTRACTORS

The following requirements of the Illinois Department of Human Rights' Rules and Regulations are applicable to bidders on all construction contracts advertised by the Illinois Department of Transportation:

CONSTRUCTION EMPLOYEE UTILIZATION PROJECTION

- (a) All bidders on construction contracts shall complete and submit, along with and as part of their bids, a Bidder's Employee Utilization Form (Form BC-1256) setting forth a projection and breakdown of the total workforce intended to be hired and/or allocated to such contract work by the bidder including a projection of minority and female employee utilization in all job classifications on the contract project.
- (b) The Department of Transportation shall review the Employee Utilization Form, and workforce projections contained therein, of the contract awardee to determine if such projections reflect an underutilization of minority persons and/or women in any job classification in accordance with the Equal Employment Opportunity Clause and Section 7.2 of the Illinois Department of Human Rights' Rules and Regulations for Public Contracts adopted as amended on September 17, 1980. If it is determined that the contract awardee's projections reflect an underutilization of minority persons and/or women in any job classification, it shall be advised in writing of the manner in which it is underutilizing and such awardee shall be considered to be in breach of the contract unless, prior to commencement of work on the contract project, it submits revised satisfactory projections or an acceptable written affirmative action plan to correct such underutilization including a specific timetable geared to the completion stages of the contract.
- (c) The Department of Transportation shall provide to the Department of Human Rights a copy of the contract awardee's Employee Utilization Form, a copy of any required written affirmative action plan, and any written correspondence related thereto. The Department of Human Rights may review and revise any action taken by the Department of Transportation with respect to these requirements.



Contract No. 98861 SALINE-GALLATIN Counties Section D-9 CONT MAINT FY04-12 Route FAP 776 District 9 Construction Funds

PART I. IDENTIFICATION

Dept. Human Rights #_____ Duration of Project: _____

Name of Bidder:

PART II. WORKFORCE PROJECTION

A. The undersigned bidder has analyzed minority group and female populations, unemployment rates and availability of workers for the location in which this contract work is to be performed, and for the locations from which the bidder recruits employees, and hereby submits the following workforce projection including a projection for minority and female employee utilization in all job categories in the workforce to be allocated to this contract: TABLE B

TOTAL Workforce Projection for Contract											1							
		1017		KIUICE	FIUJEC		Conti	aci	1									
		MINORITY EMPLOYEES						TRAINEES			TO BE ASSIGNED TO CONTRACT							
JOB TOTAL												ON THE JOB		тс			MINC	
CATEGORIES		OYEES		NCK	HISPANIC			MINOR.		TICES		TRAINEES		TOTAL EMPLOYEES			EMPLO	
CATEGORIES	M	F			M	F	M F		MF			M	F		M	F		
OFFICIALS	IVI	Г	IVI	Г	IVI	Г	IVI	Г	IVI	Г	IVI	Г		IVI	Г		IVI	Г
(MANAGERS)																		
SUPERVISORS																		
FOREMEN																		
CLERICAL																		
EQUIPMENT																		
OPERATORS																		
MECHANICS																		
TRUCK DRIVERS																		
IRONWORKERS																		
CARPENTERS																		
GARTENTERS			-															
CEMENT MASONS																		
ELECTRICIANS																		
PIPEFITTERS,																		
PLUMBERS																		
PAINTERS																		
LABORERS,		1						1										
SEMI-SKILLED																		
LABORERS,																		
UNSKILLED																		
TOTAL																		

	TAI	BLE C						
TOTAL Training Projection for Contract								
EMPLOYEES	TO	TAL				*OTHER		
IN	EMPLO	DYEES	BLACK		HISPANIC		MINOR.	
TRAINING	М	F	М	F	М	F	М	F
APPRENTICES								
ON THE JOB TRAINEES								

*Other minorities are defined as Asians (A) or Native Americans (N).

Please specify race of each employee shown in Other Minorities column. Note: See instructions on the next page BC 1256 - Pg 1 (Rev. 3/98) IL 494-0454

FOR DEPARTMENT USE ONLY

Contract No. 98861 SALINE-GALLATIN Counties Section D-9 CONT MAINT FY04-12 Route FAP 776 District 9 Construction Funds

PART II. WORKFORCE PROJECTION - continued

B. Included in "Total Employees" under Table A is the total number of **new hires** that would be employed in the event the undersigned bidder is awarded this contract.

The unders	signed b	idder	projects	that:	(number)						_ new hire	s would be
recruited	from	the	area	in	which	the	contract	project	is	located;	and/or	(number)
					_ new hires	s would	be recrui	ted from th	e area	a in which	the bidder	's principal
office or ba	ase of op	peratio	n is loca	ited.								

C. Included in "Total Employees" under Table A is a projection of numbers of persons to be employed directly by the undersigned bidder as well as a projection of numbers of persons to be employed by subcontractors.

The undersigned bidder estimates that (number) ______ persons will be directly employed by the prime contractor and that (number) ______ persons will be employed by subcontractors.

PART III. AFFIRMATIVE ACTION PLAN

- A. The undersigned bidder understands and agrees that in the event the foregoing minority and female employee utilization projection included under **PART II** is determined to be an underutilization of minority persons or women in any job category, and in the event that the undersigned bidder is awarded this contract, he/she will, prior to commencement of work, develop and submit a written Affirmative Action Plan including a specific timetable (geared to the completion stages of the contract) whereby deficiencies in minority and/or female employee utilization are corrected. Such Affirmative Action Plan will be subject to approval by the contracting agency and the **Department of Human Rights**.
- B. The undersigned bidder understands and agrees that the minority and female employee utilization projection submitted herein, and the goals and timetable included under an Affirmative Action Plan if required, are deemed to be part of the contract specifications.

Company _____

Telephone Number _____

Address _____

NOTICE REGARDING SIGNATURE

The Bidder's signature on the Proposal Signature Sheet will constitute the signing of this form. The following signature block needs to be completed only if revisions are required.

Signature:

Title:	
--------	--

_____ Date: ____

Instructions: All tables must include subcontractor personnel in addition to prime contractor personnel.

- Table A Include both the number of employees that would be hired to perform the contract work and the total number currently employed (Table B) that will be allocated to contract work, and include all apprentices and on-the-job trainees. The "Total Employees" column should include all employees including all minorities, apprentices and on-the-job trainees to be employed on the contract work.
- Table B Include all employees currently employed that will be allocated to the contract work including any apprentices and on-the-job trainees currently employed.

Table C - Indicate the racial breakdown of the total apprentices and on-the-job trainees shown in Table A.

BC-1256-Pg. 2 (Rev. 3/98)

Contract No. 98861 SALINE-GALLATIN Counties Section D-9 CONT MAINT FY04-12 Route FAP 776 District 9 Construction Funds

PROPOSAL SIGNATURE SHEET

The undersigned bidder hereby makes and submits this bid on the subject Proposal, thereby assuring the Department that all requirements of the Invitation for Bids and rules of the Department have been met, that there is no misunderstanding of the requirements of paragraph 3 of this Proposal, and that the contract will be executed in accordance with the rules of the Department if an award is made on this bid.

	Firm Name	
(IF AN INDIVIDUAL)		
	2001100071001000	
	Firm Name	
(IF A CO-PARTNERSHIP)		
		Name and Address of All Members of the Firm:
-		
-		
	Corporate Name	
	Ву	Signature of Authorized Representative
		Signature of Authorized Representative
		Typed or printed name and title of Authorized Representative
(IF A CORPORATION)	Attest	
(IF A JOINT VENTURE, USE THIS SECTION	N Aucor	Signature
FOR THE MANAGING PARTY AND THE SECOND PARTY SHOULD SIGN BELOW)	Business Address	
	Corporate Name	
	Ву	
		Signature of Authorized Representative
		Typed or printed name and title of Authorized Representative
(IF A JOINT VENTURE)	Attest	
	Allest	Signature
	Business Address	

If more than two parties are in the joint venture, please attach an additional signature sheet.



Division of Highways Proposal Bid Bond (Effective November 1, 1992)

Item No.

KNOW ALL MEN BY THESE PRESENTS, That We

as PRINCIPAL, and

as SURETY, are

held jointly, severally and firmly bound unto the STATE OF ILLINOIS in the penal sum of 5 percent of the total bid price, or for the amount specified in Article 102.09 of the "Standard Specifications for Road and Bridge Construction" in effect on the date of invitation for bids, whichever is the lesser sum, well and truly to be paid unto said STATE OF ILLINOIS, for the payment of which we bind ourselves, our heirs, executors, administrators, successors and assigns.

THE CONDITION OF THE FOREGOING OBLIGATION IS SUCH, That Whereas, the PRINCIPAL has submitted a bid proposal to the STATE OF ILLINOIS, acting through the Department of Transportation, for the improvement designated by the Transportation Bulletin Item Number and Letting Date indicated above.

NOW, THEREFORE, if the Department shall accept the bid proposal of the PRINCIPAL; and if the PRINCIPAL shall, within the time and as specified in the bidding and contract documents, submit a DBE Utilization Plan that is accepted and approved by the Department; and if, after award by the Department, the PRINCIPAL shall enter into a contract in accordance with the terms of the bidding and contract documents including evidence of the required insurance coverages and providing such bond as specified with good and sufficient surety for the faithful performance of such contract and for the prompt payment of labor and material furnished in the prosecution thereof; or if, in the event of the failure of the PRINCIPAL to make the required DBE submission or to enter into such contract and to give the specified bond, the PRINCIPAL pays to the Department the difference not to exceed the penalty hereof between the amount specified in the bid proposal and such larger amount for which the Department may contract with another party to perform the work covered by said bid proposal, then this obligation shall be null and void, otherwise, it shall remain in full force and effect.

IN THE EVENT the Department determines the PRINCIPAL has failed to comply with any requirement as set forth in the preceding paragraph, then Surety shall pay the penal sum to the Department within fifteen (15) days of written demand therefor. If Surety does not make full payment within such period of time, the Department may bring an action to collect the amount owed. Surety is liable to the Department for all its expenses, including attorney's fees, incurred in any litigation in which it prevails either in whole or in part.

PRINCIPAL	SURETY
(Company Name)	(Company Name)
Ву:	By:
By:(Signature & Title)	By: (Signature of Attorney-in-Fact)
STATE OF ILLINOIS,	Notary Certification for Principal and Surety
COUNTY OF	
	, a Notary Public in and for said County, do hereby certify that
an	nd
(Insert names of ind	dividuals signing on behalf of PRINCIPAL & SURETY)
	e persons whose names are subscribed to the foregoing instrument on behalf of ay in person and acknowledged respectively, that they signed and delivered said and purposes therein set forth.
instrument as their free and voluntary act for the uses a	
instrument as their free and voluntary act for the uses a	day of, A.D
instrument as their free and voluntary act for the uses a	

the conditions of the bid bond as shown above.

Electronic Bid Bond ID#

Signature and Title

PROPOSAL ENVELOPE



PROPOSALS

for construction work advertised for bids by the Illinois Department of Transportation

Item No.	Item No.	Item No.

Submitted By:

Name:	
Address:	
Phone No.	

Bidders should use an IDOT proposal envelope or affix this form to the front of a 10" x 13" envelope for the submittal of bids. If proposals are mailed, they should be enclosed in a second or outer envelope addressed to:

Engineer of Design and Environment - Room 323 Illinois Department of Transportation 2300 South Dirksen Parkway Springfield, Illinois 62764

NOTICE

Individual bids, including Bid Bond and/or supplemental information if required, should be securely stapled.

CONTRACTOR OFFICE COPY OF CONTRACT SPECIFICATIONS

NOTICE

None of the following material needs to be returned with the bid package unless the special provisions require documentation and/or other information to be submitted.

Contract No. 98861 SALINE-GALLATIN Counties Section D-9 CONT MAINT FY04-12 Route FAP 776 District 9 Construction Funds



Illinois Department of Transportation

NOTICE TO BIDDERS

- TIME AND PLACE OF OPENING BIDS. Sealed proposals for the improvement described herein will be received by the Department of Transportation at the Harry R. Hanley Building, 2300 South Dirksen Parkway, in Springfield, Illinois until 10:00 o'clock a.m., April 23, 2004. All bids will be gathered, sorted, publicly opened and read in the auditorium at the Department of Transportation's Harry R. Hanley Building shortly after the 10:00 a.m. cut off time.
- 2. DESCRIPTION OF WORK. The proposed improvement is identified and advertised for bids in the Invitation for Bids as:

Contract No. 98861 SALINE-GALLATIN Counties Section D-9 CONT MAINT FY04-12 Route FAP 776 District 9 Construction Funds

2.91 miles of 24 feet and variable width of coldmilling and bituminous concrete resurfacing at two locations. First location is on IL Route 142 from Raleigh Road north of Eldorado to a structure south of Eldorado. Second location is also on IL Route 142 from IL Route 13 north for approximately two miles ending at Mine Road.

- **3. INSTRUCTIONS TO BIDDERS**. (a) This Notice, the invitation for bids, proposal and letter of award shall, together with all other documents in accordance with Article 101.09 of the Standard Specifications for Road and Bridge Construction, become part of the contract. Bidders are cautioned to read and examine carefully all documents, to make all required inspections, and to inquire or seek explanation of the same prior to submission of a bid.
 - (b) State law, and, if the work is to be paid wholly or in part with Federal-aid funds, Federal law requires the bidder to make various certifications as a part of the proposal and contract. By execution and submission of the proposal, the bidder makes the certification contained therein. A false or fraudulent certification shall, in addition to all other remedies provided by law, be a breach of contract and may result in termination of the contract.
- 4. AWARD CRITERIA AND REJECTION OF BIDS. This contract will be awarded to the lowest responsive and responsible bidder considering conformity with the terms and conditions established by the Department in the rules, Invitation for Bids and contract documents. The issuance of plans and proposal forms for bidding based upon a prequalification rating shall not be the sole determinant of responsibility. The Department reserves the right to determine responsibility at the time of award, to reject any or all proposals, to readvertise the proposed improvement, and to waive technicalities.

By Order of the Illinois Department of Transportation

Timothy W. Martin, Secretary

BD 351 (Rev. 01/2003)

INDEX

FOR SUPPLEMENTAL SPECIFICATIONS AND RECURRING SPECIAL PROVISIONS

Adopted January 1, 2004

This index contains a listing of SUPPLEMENTAL SPECIFICATIONS and frequently used RECURRING SPECIAL PROVISIONS.

ERRATA Standard Specifications for Road and Bridge Construction (Adopted 1-1-02) (Revised 1-1-04)

SUPPLEMENTAL SPECIFICATIONS

Std. Sp	ec. Sec.	Page No.
101	Definition of Terms	1
105	Control of Work	
205	Embankment	
251	Mulch	
440	Removal of Existing Pavement and Appurtenances	
442	Pavement Patching	
449	Removal and Replacement of Preformed Elastomeric Compression Joint Seal	7
501	Removal of Existing Structures	8
503	Concrete Structures	
505	Steel Structures	
506	Cleaning and Painting Metal Structures	
508	Reinforcement Bars	
512	Piling	
540	Box Culverts	
669	Removal and Disposal of Regulated Substances	
671	Mobilization	
702	Work Zone Traffic Control Devices	
1003	Fine Aggregates	
1004	Coarse Aggregate	
1020	Portland Cement Concrete	
1021	Concrete Admixtures	
1022	Concrete Curing Materials	
1024	Nonshrink Grout	
1056	Preformed Flexible Gaskets and Mastic Joint Sealer for Sewer and Culvert Pipe	
1060	Waterproofing Materials	
1069	Pole and Tower	
1070	Foundation and Breakaway Devices	
1077	Post and Foundation	42
1080	Fabric Materials	
1083	Elastomeric Bearings	
1094	Overhead Sign Structures	47
1103	Portland Cement Concrete Equipment	

RECURRING SPECIAL PROVISIONS

The following RECURRING SPECIAL PROVISIONS indicated by an "X" are applicable to this contract and are included by reference:

<u>СН</u>	EC	K SHEET # PAG	GE NO.
1		State Required Contract Provisions All Federal-aid Construction Contracts (Eff. 2-1-69) (Rev. 10-1-83) .	49
2		Subletting of Contracts (Federal-aid Contracts) (Eff. 1-1-88) (Rev. 5-1-93)	51
3	Х	EEO (Eff. 7-21-78) (Rev. 11-18-80)	
		Specific Equal Employment Opportunity Responsibilities NonFederal-aid Contracts	
		(Eff. 3-20-69) (Rev. 1-1-94)	63
5	Х	Required Provisions - State Contracts (Eff. 4-1-65) (Rev. 4-1-93)	69
6		Reserved	
7	Х	Asphalt Quantities and Cost Reviews (Eff. 7-1-88)	
8		National Pollutant Discharge Elimination System Permit (Eff. 7-1-94) (Rev. 1-1-03)	
9		Haul Road Stream Crossings, Other Temporary Stream Crossings and In-Stream Work Pads	
Ũ		(Eff. 1-2-92) (Rev. 1-1-98)	77
10		Construction Layout Stakes Except for Bridges (Eff. 1-1-99) (Rev. 1-1-02)	
11		Construction Layout Stakes (Eff. 5-1-93) (Rev. 1-1-02)	
12		Use of Geotextile Fabric for Railroad Crossing (Eff. 1-1-95) (Rev. 1-1-97)	84
13		Asphaltic Emulsion Slurry Seal and Fibrated Asphaltic Emulsion Slurry Seal (Eff. 8-1-89) (Rev. 2-1-97).	86
14		Bituminous Surface Treatments Half-Smart (Eff. 7-1-93) (Rev. 1-1-97)	
15	v	Quality Control/Quality Assurance of Bituminous Concrete Mixtures (Eff. 1-1-00) (Rev. 1-1-04)	
16	^	Subsealing of Concrete Pavements (Eff. 11-1-84) (Rev. 2-1-95)	
		Bituminous Surface Removal (Cold Milling) (Eff. 11-1-87) (Rev. 2-1-95)	
17	v		
18	Х		
19		PCC Partial Depth Bituminous Patching (Eff. 1-1-98)	
20		Patching with Bituminous Overlay Removal (Eff. 10-1-95) (Rev. 7-1-99)	
21		Reserved	128
22		Protective Shield System (Eff. 4-1-95) (Rev. 1-1-03)	129
23		Polymer Concrete (Eff. 8-1-95) (Rev.1-1-04)	131
24		Controlled Low-Strength Material (CLSM) (Eff. 1-1-90) (Rev. 1-1-00)	
25		Pipe Underdrains (Eff. 9-9-87) (Rev. 1-1-98)	138
26		Guardrail and Barrier Wall Delineation (Eff. 12-15-93) (Rev. 1-1-97)	139
27		Bicycle Racks (Eff. 4-1-94) (Rev. 1-1-97)	
28		Give em a Brake Sign (Eff. 8-1-89) (Rev. 8-1-91)	
29		Portable Changeable Message Signs (Eff. 11-1-93) (Rev. 2-1-96)	147
30		Reserved	148
31		Night Time Inspection of Roadway Lighting (Eff. 5-1-96)	
32		Reserved	150
33		English Substitution of Metric Bolts (Eff. 7-1-96)	
34		English Substitution of Metric Reinforcement Bars (Eff. 4-1-96) (Rev. 1-1-03)	152
35		Polymer Modified Emulsified Asphalt (Eff. 5-15-89) (Rev. 1-1-04)	154
36		Corrosion Inhibitor (Eff. 3-1-80) (Rev. 7-1-99)	156
37		Quality Control of Concrete Mixtures at the Plant-Single A (Eff. 8-1-00) (Rev. 1-1-04)	157
38		Quality Control of Concrete Mixtures at the Plant-Double A (Eff. 8-1-00) (Rev. 1-1-04)	
39		Quality Control/Quality Assurance of Concrete Mixtures (Eff. 4-1-92) (Rev. 1-1-04)	
40		Traffic Barrier Terminal Type 1, Special (Eff. 8-1-94) (Rev. 1-1-03)	185
41		Reserved	
42	х		
43	-	Reserved	

TABLE OF CONTENTS

LOCATION OF PROJECT	1
DECRIPTION OF PROJECT	1
UTILITIES	2
TRAFFIC CONTROL PLAN	2
PREPARATION OF AGGREGATES	3
BITUMINOUS SURFACE REMOVAL 1 1/2"	3
BITUMINOUS CONCRETE SURFACE COURSE (BDE)	4
BUTT JOINTS (BDE)	5
CONCRETE ADMIXTURES (BDE)	6
CURING AND PROTECTION OF CONCRETE CONSTRUCTION (BDE)	10
FLAGGER VESTS (BDE)	18
MATERIAL TRANSFER DEVICE (BDE)	18
PARTIAL PAYMENTS (BDE)	20
PAYMENTS TO SUBCONTRACTORS (BDE)	21
PORTLAND CEMENT CONCRETE (BDE)	22
PORTLAND CEMENT CONCRETE PATCHING (BDE)	23
RAP FOR USE IN BITUMINOUS CONCRETE MIXTURES (BDE)	27
SUPERPAVE BITUMINOUS CONCRETE MIXTURES (BDE)	30
TRAFFIC CONTROL DEFICIENCY DEDUCTION (BDE)	37
TRUCK BED RELEASE AGENT (BDE)	37
WEIGHT CONTROL DEFICIENCY DEDUCTION	38
WORK ZONE TRAFFIC CONTROL DEVICES (BDE)	39
WORKING DAYS (BDE)	40

STATE OF ILLINOIS

SPECIAL PROVISIONS

The following Special Provisions supplement the "Standard Specifications for Road and Bridge Construction," adopted January 1, 2003, the latest edition of the "Manual on Uniform Traffic Control Devices for Streets and Highways," and the "Manual of Test Procedures for Materials" in effect on the date of invitation for bids, and the Supplemental Specifications and Recurring Special Provisions indicated on the Check Sheet included herein which apply to and govern the construction of FA 776 (IL 142), Section D-9 CONT MAINT FY 04-12, Saline and Gallatin County, and in case of conflict with any part or parts of said Specifications, the said Special Provisions shall take precedence and shall govern.

ROUTE: FA 776 (IL 142)

SECTION: D-9 CONT MAINT FY 04-12

COUNTY: Saline and Gallatin

CONTRACT: 98861

LOCATION OF PROJECT

The improvement is located on FA 776 (IL 142) in Saline and Gallatin Counties. This job will be broken up into two locations. The first location begins at Raleigh Road and ends at Structure #083-0029. The second location begins at IL 13 and proceeds north for approximately two miles ending at the Mine Road crossing. The proposed improvement for the second location will apply only to the southbound driving lane.

DECRIPTION OF PROJECT

This project consists of bituminous surface removal 1 1/2", Pavement Patching, replacing the milled surfaces with bituminous materials prime coat then placing Bituminous Concrete Surface Course 1-1/2".

UTILITIES

Eff. 1984 Rev. 1/2/97

Additional utility information may be obtained by calling the "Joint Utility Location Information for Excavators" phone number, 800-892-0123. This project is located in the Denning & Anna Townships.

TRAFFIC CONTROL PLAN

Eff. 1985 Rev. 2/17/99

Traffic control shall be in accordance with the applicable sections of the Standard Specifications for Road and Bridge Construction, the guidelines contained in the National Manual on Uniform Traffic Control Devices for Streets and Highways, the Supplemental Specifications, these Special Provisions, and any special details and highway standards contained herein and in the plans.

Special attention is called to Articles 107.09 and 107.14 of the Standard Specifications for Road and Bridge Construction and the following traffic control related (1) Highway Standards; (2) Supplemental Specifications and Recurring Special Provisions; (3) other Special Provisions; and (4) Plan Details which are included in this contract:

- 1. Standards: 701011, 701201, 701301, 701306, 701311, 702001
- 2. Supplemental Specifications and Recurring Special Provisions: Work Zone Traffic Control
- 3. Special Provisions: Traffic Control Deficiency Deduction
- 4. Plan Details: "Rough Grooved Surface" Sign "Uneven Pavement" Sign Temporary Bituminous Concrete Transitions

Traffic control standards shall be applied as directed by the Engineer. Suggested applications for each standard are as follow:

- <u>701011</u> This standard should be used for off road moving operations, 2L, 2W day only for shoulder work.
- <u>701201</u> This standard should be used for lane closure, 2L, 2W day only on road to 24" off road for patching.
- <u>701301</u> This standard should be used for lane closure 2L, 2W short time operations for marking patches and cleaning up debris on pavement.
- <u>701306</u> This standard should be used when the Contractor's milling operations, prime coat, and surface course are performed under traffic.
- <u>701311</u> This standard should be used for pavement marking or other continuous or intermittent moving operations where the average speed is greater than 5 km/h (3 mph).

702001 This standard should be used for Traffic Control Devices.

During the entire construction period, the road shall be kept open to traffic as follows:

- (a) In accordance with the applicable portions of the Standard Specifications during the patching, milling, and resurfacing operations.
- (b) The highway shall be kept open to at least one lane of traffic at all times, and to two lanes of traffic to the greatest extent possible.
- (c) Access to all public roads and private entrances shall be maintained during all stages of the work.

Prior to allowing traffic on any portion of the roadway that has been coldmilled, the Contractor shall have erected "Rough Grooved Surface" and "Uneven Pavement" signs that conform to the details shown in the plans. A minimum of one sign at each end of the improvement will be required. The Contractor shall maintain the "Rough Grooved Surface" signs until the coldmilled surface is covered with surface course. The Contractor shall maintain the "Uneven Pavement" signs until the resurfacing operations are completed.

If at any time the signs are in place but not applicable, they shall be turned from the view of motorists or covered as directed by the Engineer.

The cost of furnishing, erecting, maintaining, and removing the required signs shall be included in the total cost of the contract.

PREPARATION OF AGGREGATES

Eff. 1985

Add the following to the second paragraph of Article 406.09:

The maximum allowable moisture in any one hot bin shall be 0.3% by weight for batch type plants and for continuous mix plants. For drum mixing plants, the limitation shall be 0.5% moisture in the mixture as discharged from the drum.

BITUMINOUS SURFACE REMOVAL 1 1/2"

BITUMINOUS SURFACE REMOVAL 1 1/2" shall include the areas commonly referred to as butt joints. Since there is no variable depth milling at the start and end of each location. Butt joints along with sawcuts, shall be included in the price of BITUMINOUS SURFACE REMOVAL 1 1/2".

BITUMINOUS CONCRETE SURFACE COURSE (BDE)

Effective: April 1, 2001 Revised: April 1, 2003

Replace the fourth paragraph of Article 406.23(b) of the Standard Specifications with the following:

"Mixture for cracks, joints, flangeways, leveling binder (machine method), leveling binder (hand method) and binder course in excess of 103 percent of the quantity specified by the Engineer will not be measured for payment.

Surface course mixture in excess of 103 percent of adjusted plan quantity will not be measured for payment. The adjusted plan quantity for surface course mixtures will be calculated as follows:

Adjusted Plan Quantity = $C \times quantity$ shown on the plans or as specified by the Engineer.

where C = metric:
$$C = \frac{G_{mb} \times 24.99}{U}$$
 English: $C = \frac{G_{mb} \times 46.8}{U}$

and where:

 G_{mb} = average bulk specific gravity from approved mix design.

U = Unit weight of surface course shown on the plans in kg/sq m/25 mm (lb/sq yd/in.), used to estimate plan quantity.

24.99 = metric constant.

46.8 = English constant.

If project circumstances warrant a new surface course mix design, the above equations shall be used to calculate the adjusted plan quantity for each mix design using its respective average bulk specific gravity."

80050

BUTT JOINTS (BDE)

Effective: April 1, 2004

Revise Article 406.18 of the Standard Specifications to read:

"406.18 Butt Joints. Butt joints shall be constructed according to the details shown on the plans. The surface removal shall be performed according to Section 440. Construction of butt joints shall not begin prior to beginning general operations on the project.

When butt joints are to be constructed under traffic, temporary ramps shall be constructed and maintained at both the upstream and downstream ends of the surface removal areas immediately upon completion of the surface removal operation. The temporary ramps shall be constructed by the following methods.

- (a) Temporary Bituminous Ramps. Temporary bituminous ramps shall have a minimum taper rate of 1:40 (V:H). The bituminous material used shall meet the approval of the Engineer. Cold-milled bituminous tailings will not be acceptable.
- (b) Temporary Rubber Ramps. Temporary rubber ramps shall only be used on roadways with permanent posted speeds of 45 mph or less. The ramps shall have a minimum taper rate of 1:30 (V:H). The leading edge of the rubber ramp shall have a maximum thickness of 6 mm (1/4 in.) and the trailing edge shall match the height of the adjacent pavement ± 6 mm (1/4 in.).

Property	Test Method	Requirement
Durometer Hardness, Shore A	ASTM D 2240	80 ±10
Tensile Strength	ASTM D 412	5500 kPa (800 psi) min.
Elongation, percent	ASTM D 412	100 min.
Specific Gravity	ASTM D 297	1.1-1.3
Brittleness	ASTM D 746	-40 °C (-40 °F)

The rubber material shall conform to the following:

The rubber ramps shall be installed according to the manufacturer's specifications and fastened with the anchors provided. Rubber ramps that fail to stay in place or create a traffic hazard shall be replaced immediately with temporary bituminous ramps at the Contractor's expense.

The temporary ramps shall be removed just prior to placing the proposed surface course. If work is suspended for the winter season prior to completion of surface course construction, precut butt joints shall be filled to the elevation of the existing pavement surface with compacted bituminous concrete surface course or binder course."

CONCRETE ADMIXTURES (BDE)

Effective: January 1, 2003 Revised: January 1, 2004

Revise Article 1020.05(b) of the Standard Specifications to read:

"(b) Admixtures. Except as specified, the use of admixtures to increase the workability or to accelerate the hardening of the concrete will be permitted only when approved in writing by the Engineer. The Department will maintain an Approved List of Concrete Admixtures. When the Department permits the use of a calcium chloride accelerator, it shall be according to Article 442.02, Note 5.

When the atmosphere or concrete temperature is 18 °C (65 °F) or higher, a retarding admixture meeting the requirements of Article 1021.03 shall be used in the Class BD Concrete and portland cement concrete bridge deck overlays. The amount of retarding admixture to be used will be determined by the Engineer. The proportions of the ingredients of the concrete shall be the same as without the retarding admixture except that the amount of mixing water shall be reduced, as may be necessary, in order to maintain the consistency of the concrete as required. In addition, a high range water-reducing admixture shall be used in Class BD Concrete. The amount of high range water-reducing admixture will be determined by the Engineer. At the option of the Contractor, a water-reducing admixture may be used. Type I cement shall be used.

For Class PC and PS Concrete, a retarding admixture may be added to the concrete mixture when the concrete temperature is 18 °C (65 °F) or higher. The Engineer may order or permit the use of a retarding or water-reducing admixture whenever the Engineer considers it appropriate.

At the Contractor's option, admixtures in addition to an air-entraining admixture may be used for Class PP-1 concrete. The accelerator shall be the non-chloride type. If a water-reducing or retarding admixture is used, the cement factor may be reduced a maximum 18 kg/cu m (0.30 hundredweight/cu yd). If a high range water-reducing admixture is used, the cement factor may be reduced a maximum 36 kg/cu m (0.60 hundredweight/cu yd). Cement factor reductions shall not be cumulative when using multiple admixtures. An accelerator shall always be added prior to a high range water-reducing admixture, if both are used.

If Class C fly ash or ground granulated blast-furnace slag is used in Class PP-1 concrete, a water-reducing or high range water-reducing admixture shall be used. However, the cement factor shall not be reduced if a water-reducing, retarding, or high range water-reducing admixture is used. In addition, an accelerator shall not be used.

For Class PP-2 or PP-3 concrete, a non-chloride accelerator followed by a high range water-reducing admixture shall be used, in addition to the air-entraining admixture. For Class PP-3 concrete, the non-chloride accelerator shall be calcium nitrite.

For Class PP-2 or PP-3 concrete, the Contractor has the option to use a water-reducing admixture. A retarding admixture shall not be used unless approved by the Engineer. A water-reducing, retarding, or high range water-reducing admixture shall not be used to reduce the cement factor.

When the air temperature is less than 13 °C (55 °F) for Class PP-1 or PP-2 concrete, the non-chloride accelerator shall be calcium nitrite.

For Class PP-4 concrete, a high range water-reducing admixture shall be used in addition to the air-entraining admixture. The Contractor has the option to use a water-reducing admixture. An accelerator shall not be used. For stationary or truck mixed concrete, a retarding admixture shall be used to allow for haul time. The Contractor has the option to use a mobile portland cement concrete plant according to Article 1103.04, but a retarding admixture shall not be used unless approved by the Engineer. A water-reducing, retarding, or high range water-reducing admixture shall not be used to reduce the cement factor.

If the Department specifies a calcium chloride accelerator for Class PP-1 concrete, the maximum chloride dosage shall be 1.0 L (1.0 quart) of solution per 45 kg (100 lb) of cement. The dosage may be increased to a maximum 2.0 L (2.0 quarts) per 45 kg (100 lb) of cement if approved by the Engineer. If the Department specifies a calcium chloride accelerator for Class PP-2 concrete, the maximum chloride dosage shall be 1.3 L (1.3 quarts) of solution per 45 kg (100 lb) of cement. The dosage may be increased to a maximum 2.6 L (2.6 quarts) per 45 kg (100 lb) of cement if approved by the Engineer.

For Class PV, MS, SI, RR, SC and SH concrete, at the option of the Contractor, or when specified by the Engineer, a water-reducing admixture or a retarding admixture may be used. The amount of water-reducing admixture or retarding admixture permitted will be determined by the Engineer. The air-entraining admixture and other admixtures shall be added to the concrete separately, and shall be permitted to intermingle only after they have separately entered the concrete batch. The sequence, method and equipment for adding the admixtures shall be approved by the Engineer. The water-reducing admixture shall not delay the initial set of the concrete by more than one hour. Type I cement shall be used.

When a water-reducing admixture is added, a cement factor reduction of up to 18 kg/cu m (0.30 hundredweight/cu yd), from the concrete designed for a specific slump without the admixture, will be permitted for Class PV, MS, SI, RR, SC and SH concrete. When an approved high range water-reducing admixture is used, a cement factor reduction of up to 36 kg/cu m (0.60 hundredweight/cu yd), from a specific water cement/ratio without the admixture, will be permitted based on a 14 percent minimum water reduction. This is applicable to Class PV, MS, SI, RR, SC and SH concrete. A cement factor below 320 kg/cu m (5.35 hundredweight/cu yd) will not be permitted for Class PV, MS, SI, RR, SC and SH concrete. A cement factor reduction will not be allowed for concrete placed underwater. Cement factor reductions shall not be cumulative when using multiple admixtures.

For use of admixtures to control concrete temperature, refer to Articles 1020.14(a) and 1020.14(b).

The maximum slumps given in Table 1 may be increased to 175 mm (7 in.) when a high range water-reducing admixture is used for all classes of concrete except Class PV and PP."

Revise Section 1021 of the Standard Specifications to read:

SECTION 1021 – CONCRETE ADMIXTURES

1021.01 General. Admixtures shall be furnished in liquid form ready for use. The admixtures may be delivered in the manufacturer's original containers, bulk tank trucks or such containers or tanks as are acceptable to the Engineer. Delivery shall be accompanied by a ticket which clearly identifies the manufacturer and trade name of the material. In all cases, containers shall be readily identifiable to the satisfaction of the Engineer as to manufacturer and trade name of the material they contain.

Prior to inclusion of a product on the Department's Approved List of Concrete Admixtures, the manufacturer shall submit a report prepared by an independent laboratory accredited by the AASHTO Accreditation Program. The report shall show the results of physical tests conducted no more than five years prior to the time of submittal, according to applicable specifications.

Tests shall be conducted using materials and methods specified on a "test" concrete and a "reference" concrete, together with a certification that no changes have been made in the formulation of the material since the performance of the tests. The report shall also include water contents and results of set time tests according to AASHTO T 197 that were conducted on both a test and reference concrete, using cement from the source that is used as a standard by the Bureau of Materials and Physical Research. The cement content for all required tests shall either be according to applicable specifications or 335 kg/cu m (5.65 cwt/cu yd). Compressive strength test results for six months and one year will not be required.

Prior to the approval of an admixture, the Engineer may conduct all or part of the applicable tests on a sample that is representative of the material to be furnished. The test and reference concrete mixtures tested by the Engineer will contain a cement content of 335 kg/cu m (5.65 cwt/cu yd).

The manufacturer shall submit certification, both initially and annually thereafter, giving the following information according to ASTM C 494; the average and manufacturing range of specific gravity, the average and manufacturing range of solids in the solution, and the average and manufacturing range of pH. The initial and annual certifications shall further state that all admixtures, except chloride-based accelerators, shall contain no more than 0.3 percent chloride by mass. The initial submittal shall also include an infrared spectrophotometer trace no more than five years old.

Annual re-submittals will be required and shall include certification that no changes have been made in the formulation since it was initially approved. The certification shall state that the admixture is the same as previously approved, and the Engineer may conduct such tests as deemed desirable to check the properties of the material before re-approval is granted.

When test results are more than seven years old, the manufacturer shall re-submit the infrared spectrophotometer trace and the report prepared by an independent laboratory that is accredited by AASHTO Accreditation Program.

1021.02 Air-Entraining Admixtures. Air-entraining admixtures shall conform to the requirements of AASHTO M 154.

If the manufacturer certifies that the air-entraining admixture is an aqueous solution of Vinsol resin that has been neutralized with sodium hydroxide (caustic soda), testing for compliance with the requirements may be waived by the Engineer. In the certification, the manufacturer shall show complete information with respect to the formulation of the solution, including the number of parts of Vinsol resin to each part of sodium hydroxide. Before the approval of its use is granted, the Engineer will test the solution for its air-entraining quality in comparison with a solution prepared and kept for that purpose.

1021.03 Retarding and Water-Reducing Admixtures. The admixture shall comply with the following requirements:

- (a) The retarding admixture shall comply with the requirements of AASHTO M 194, Type B (retarding) or Type D (water-reducing and retarding).
- (b) The water-reducing admixture shall comply with the requirements of AASHTO M 194, Type A.
- (c) The high range water-reducing admixture shall comply with the requirements of AASHTO M 194, Type F (high range water-reducing) or Type G (high range water-reducing and retarding).

When a Type F or Type G high range water-reducing admixture is used, water-cement ratios shall be a minimum of 0.32.

Type F or Type G admixtures may be used, subject to the following restrictions:

For Class MS, SI, RR, SC and SH concrete, the water-cement ratio shall be a maximum of 0.44.

The Type F or Type G admixture shall be added at the jobsite unless otherwise directed by the Engineer. The initial slump shall be a minimum of 40 mm (1 1/2 in.) prior to addition of the Type F or Type G admixture, except as approved by the Engineer.

When a Type F or Type G admixture is used, retempering with water or with a Type G admixture will not be allowed. An additional dosage of a Type F admixture, not to exceed 40 percent of the original dosage, may be used to retemper concrete once, provided set time is not unduly affected. A second retempering with a Type F admixture may be used for all classes of concrete except Class PP and SC, provided that the dosage does not exceed the dosage used for the first retempering, and provided that the set time is not unduly affected. No further retempering will be allowed.

Air tests shall be performed after the addition of the Type F or Type G admixture.

1021.04 Set Accelerating Admixtures. The admixture shall comply with the requirements of AASHTO M 194, Type C (accelerating) or Type E (water reducing and accelerating)"

CURING AND PROTECTION OF CONCRETE CONSTRUCTION (BDE)

Effective: January 1, 2004

Revise the second and third sentences of the eleventh paragraph of Article 503.06 of the Standard Specifications to read:

"Forms on substructure units shall remain in place at least 24 hours. The method of form removal shall not result in damage to the concrete."

Delete the twentieth paragraph of Article 503.22 of the Standard Specifications.

Revise the "Unit Price Adjustments" table of Article 503.22 of the Standard Specifications to read:

"UNIT PRICE ADJUSTMENTS	
Type of Construction	Percent Adjustment in Unit Price
For concrete in substructures, culverts (having a waterway opening of more than 1 sq m (10 sq ft)), pump houses, and retaining walls (except concrete pilings, footings and	
foundation seals): When protected by: Protection Method II Protection Method I	115% 110%
For concrete in superstructures: When protected by: Protection Method II Protection Method I	123% 115%
For concrete in footings: When protected by: Protection Method I, II or III For concrete in slope walls:	107%
When protected by: Protection Method I	107%"

Delete the fourth paragraph of Article 504.05(a) of the Standard Specifications.

Revise the second and third sentences of the fifth paragraph of Article 504.05(a) of the Standard Specifications to read:

"All test specimens shall be cured with the units according to Article 1020.13."

Revise the first paragraph of Article 504.06(c)(6) of the Standard Specifications to read:

"Curing and Low Air Temperature Protection. The curing and protection for precast, prestressed concrete members shall be according to Article 1020.13 and this Article."

Revise the first sentence of the second paragraph of Article 504.06(c)(6) of the Standard Specifications to read:

"For curing, air vents shall be in place, and shall be so arranged that no water can enter the void tubes during the curing of the members."

Revise the first sentence of the third paragraph of Article 504.06(c)(6) of the Standard Specifications to read:

"As soon as each member is finished, the concrete shall be covered with curing material according to Article 1020.13."

Revise the eighth paragraph of Article 504.06(c)(6) of the Standard Specifications to read:

"The prestressing force shall not be transferred to any member before the concrete has attained the compressive strength of 28,000 kPa (4000 psi) or other higher compressive release strength specified on the plans, as determined from tests of 150 mm (6 in.) by 300 mm (12 in.) cylinders cured with the member according to Article 1020.13. Members shall not be shipped until 28-day strengths have been attained and members have a yard age of at least 4 days."

Delete the third paragraph of Article 512.03(a) of the Standard Specifications.

Delete the last sentence of the second paragraph of Article 512.04(d) of the Standard Specifications.

Revise the "Index Table of Curing and Protection of Concrete Construction" table of Article 1020.13 of the Standard Specifications to read:

"INDEX TABLE OF	CURING AND PROTECTION OF	CONCRETE C	ONSTRUCTION
TYPE OF CONSTRUCTION	CURING METHODS	CURING PERIOD DAYS	LOW AIR TEMPERATURE PROTECTION METHODS
Cast-in-Place Concrete: 11/			
Pavement	0151		
Shoulder	1020.13(a)(1)(2)(3)(4)(5) ^{3/5/}	3	1020.13(c)
Base Course	1/2/		
Base Course Widening	1020.13(a)(1)(2)(3)(4)(5) ^{1/2/}	3	1020.13(c)
Driveway			
Median Curb			
Gutter	1020.13(a)(1)(2)(3)(4)(5) ^{4/5/}	3	1020.13(c) ^{16/}
Curb and Gutter	1020.13(8)(1)(2)(3)(4)(3)	5	1020.13(0)
Sidewalk			
Slope Wall			
Paved Ditch			
Catch Basin			
Manhole	1020.13(a)(1)(2)(3)(4)(5) ^{4/}	3	1020.13(c)
Inlet			
Valve Vault		40/	
Pavement Patching	1020.13(a)(1)(2)(3)(4)(5) ^{2/}	3 ^{12/}	1020.13(c)
Pavement Replacement	1020.13(a)(1)(2)(3)(4)(5) ^{1/2/}	3	442.06(h) and 1020.13(c)
Railroad Crossing	1020.13(a)(3)(5)	1	1020.13(c)
Piles	1020.13(a)(3)(5)	7	1020.13(e)(1)(2)(3)
Footings	40		
Foundation Seals	1020.13(a)(1)(2)(3)(4)(5) ^{4/6/}	7	1020.13(e)(1)(2)(3)
Substructure	1020.13(a)(1)(2)(3)(4)(5) ^{1/7/}	7	1020.13(e)(1)(2)(3)
Superstructure (except deck)	1020.13(a)(1)(2)(3)(5) ^{8/}	7	1020.13(e)(1)(2)
Deck	1020.13(a)(5)	7	1020.13(e)(1)(2) ^{17/}
Retaining Walls	1020.13(a)(1)(2)(3)(4)(5) ^{1/7/}	7	1020.13(e)(1)(2)
Pump Houses	1020.13(a)(1)(2)(3)(4)(5) ^{1/}	7	1020.13(e)(1)(2)
Culverts	1020.13(a)(1)(2)(3)(4)(5) ^{4/6/}	7	1020.13(e)(1)(2) ^{18/}
Other Incidental Concrete	1020.13(a)(1)(2)(3)(5)	3	1020.13(c)
Precast Concrete: 11/			
Bridge Beams			
Piles	0/10/	10	
Bridge Slabs	1020.13(a)(3)(5) ^{9/10/}	As required. ^{13/}	[/] 504.06(c)(6), 1020.13(e)(2) ^{19/}
Nelson Type Structural Member	00404		
All Other Precast Items	1020.13(a)(3)(4)(5) ^{2/9/10/}	As required. ^{14,}	[/] 504.06(c)(6), 1020.13(e)(2) ^{19/}
Precast, Prestressed Concrete: 11/			
All Items	1020.13(a)(3)(5) ^{9/10/}		d504.06(c)(6), 1020.13(e)(2) ^{19/} s

Notes-General:

- 1/ Type I, membrane curing only
- 2/ Type II, membrane curing only
- 3/ Type III, membrane curing only
- 4/ Type I, II and III membrane curing
- 5/ Membrane curing will not be permitted between November 1 and April 15.
- 6/ The use of water to inundate footings, foundation seals or the bottom slab of culverts is permissible when approved by the Engineer, provided the water temperature can be maintained at 7 °C (45 °F) or higher.
- 7/ Asphalt Emulsion for Waterproofing may be used in lieu of other curing methods when specified and permitted according to Article 503.18.
- 8/ On non-traffic surfaces which receive protective coat according to Article 503.19, a linseed oil emulsion curing compound may be used as a substitute for protective coat and other curing methods. The linseed emulsion curing compound will be permitted between April 16 and October 31 of the same year, provided it is applied with a mechanical sprayer according to Article 1101.09 (b), and meets the material requirements of Article 1022.07.
- 9/ Steam curing (heat and moisture) is acceptable and shall be accomplished by the method specified in Article 504.06(c)(6).
- 10/ A moist room according to AASHTO M 201 is acceptable for curing.
- 11/ If curing is required and interrupted because of form removal for cast-in-place concrete items, precast concrete products, or precast prestressed concrete products, the curing shall be resumed within two hours from the start of the form removal.
- 12/ Curing maintained only until opening strength is attained, with a maximum curing period of three days.
- 13/ The curing period shall end when the concrete has attained the mix design strength. The producer has the option to discontinue curing when the concrete has attained 80 percent of the mix design strength or after seven days. All strength test specimens shall remain with the units and shall be subjected to the same curing method and environmental condition as the units, until the time of testing.
- 14/ The producer shall determine the curing period or may elect to not cure the product. All strength test specimens shall remain with the units and shall be subjected to the same curing method and environmental condition as the units, until the time of testing.
- 15/ The producer has the option to continue curing after strand release.

- 16/When structural steel or structural concrete is in place above slope wall, Article 1020.13(c) shall not apply. The protection method shall be according to Article 1020.13(e)(1).
- 17/ When Article 1020.13(e)(2) is used to protect the deck, the housing may enclose only the bottom and sides. The top surface shall be protected according to Article 1020.13(e)(1).
- 18/ For culverts having a waterway opening of 1 sq m (10 sq ft) or less, the culverts may be protected according to Article 1020.13(e)(3).
- 19/ The seven day protection period in the first paragraph of Article 1020.13(e)(2) shall not apply. The protection period shall end when curing is finished. For the third paragraph of Article 1020.13(e)(2), the decrease in temperature shall be according to Article 504.06(c)(6)."

Add the following to Article 1020.13(a) of the Standard Specifications:

"(5) Wetted Cotton Mat Method. After the surface of concrete has been textured or finished, it shall be covered immediately with dry cotton mats. The cotton mats shall be placed in a manner which will not mar the concrete surface. A texture resulting from the cotton mat material is acceptable. The cotton mats shall then be wetted immediately and thoroughly soaked with a gentle spray of water. For bridge decks, a foot bridge shall be used to place and wet the cotton mats.

The cotton mats shall be maintained in a wetted condition until the concrete has hardened sufficiently to place soaker hoses without marring the concrete surface. The soaker hoses shall be placed on top of the cotton mats at a maximum 1.2 m (4 ft) spacing. The cotton mats shall be kept wet with a continuous supply of water for the remainder of the curing period. Other continuous wetting systems may be used if approved by the Engineer.

After placement of the soaker hoses, the cotton mats shall be covered with white polyethylene sheeting or burlap-polyethylene blankets.

For construction items other than bridge decks, soaker hoses or a continuous wetting system will not be required if the alternative method keeps the cotton mats wet. Periodic wetting of the cotton mats is acceptable.

For areas inaccessible to the cotton mats on bridge decks, curing shall be according to Article 1020.13(a)(3)."

Revise the first paragraph of Article 1020.13(c) of the Standard Specifications to read:

"Protection of Portland Cement Concrete, Other Than Structures, From Low Air Temperatures. When the official National Weather Service forecast for the construction area predicts a low of 0 °C (32 °F), or lower, or if the actual temperature drops to 0 °C (32 °F), or lower, concrete less than 72 hours old shall be provided at least the following protection:"

Delete Article 1020.13(d) and Articles 1020.13(d)(1),(2),(3),(4) of the Standard Specifications.

Revise the first five paragraphs of Article 1020.13(e) of the Standard Specifications to read:

"Protection of Portland Cement Concrete Structures From Low Air Temperatures. When the official National Weather Service Forecast for the construction area predicts a low below 7 °C (45 °F), or if the actual temperature drops below 7 °C (45 °F), concrete less than 72 hours old shall be provided protection. Concrete shall also be provided protection when placed during the winter period of December 1 through March 15. Concrete shall not be placed until the materials, facilities and equipment for protection are approved by the Engineer.

When directed by the Engineer, the Contractor may be required to place concrete during the winter period. If winter construction is specified, the Contractor shall proceed with the construction, including concrete, excavation, pile driving, steel erection and all appurtenant work required for the complete construction of the item, except at times when weather conditions make such operations impracticable.

Regardless of the precautions taken, the Contractor shall be responsible for protection of the concrete placed and any concrete damaged by cold temperatures shall be removed and replaced by the Contractor at his/her own expense."

Add the following at the end of the third paragraph of Article 1020.13(e)(1) of the Standard Specifications:

"The Contractor shall provide means for checking the temperature of the surface of the concrete during the protection period."

Revise the second sentence of the first paragraph of Article 1020.13(e)(2) of the Standard Specifications to read:

"The Contractor shall provide means for checking the temperature of the surface of the concrete or air temperature within the housing during the protection period."

Delete the last sentence of the first paragraph of Article 1020.13(e)(3) of the Standard Specifications.

Add the following Article to Section 1022 of the Standard Specifications:

"**1022.06 Cotton Mats.** Cotton mats shall consist of a cotton fill material, minimum 400 g/sq m (11.8 oz/sq yd), covered with unsized cloth or burlap, minimum 200 g/sq m (5.9 oz/sq yd), and be tufted or stitched to maintain stability.

Cotton mats shall be in a condition satisfactory to the Engineer. Any tears or holes in the mats shall be repaired.

Add the following Article to Section 1022 of the Standard Specifications:

"1022.07 Linseed Oil Emulsion Curing Compound. Linseed oil emulsion curing compound shall be composed of a blend of boiled linseed oil and high viscosity, heavy bodied linseed oil emulsified in a water solution. The curing compound shall meet the requirements of a Type I, II, or III according to Article 1022.01, except the drying time requirement will be waived. The oil phase shall be 50 ± 4 percent by volume. The oil phase shall consist of 80 percent by mass (weight) boiled linseed oil and 20 percent by mass (weight) Z-8 viscosity linseed oil. The water phase shall be 50 ± 4 percent by volume."

Revise Article 1020.14 of the Standard Specifications to read:

"1020.14 Temperature Control for Placement. Temperature control for concrete placement shall conform to the following requirements:

(a) Temperature Control other than Structures. The temperature of concrete immediately before placing, shall be not less than 10 °C (50 °F) nor more than 32 °C (90 °F). Aggregates and/or water shall be heated or cooled as necessary to produce concrete within these temperature limits.

When the temperature of the plastic concrete reaches 30 °C (85 °F), an approved retarding admixture shall be used or the approved water reducing admixture in use shall have its dosage increased by 50 percent over the dosage recommended on the Department's Approved List of Concrete Admixtures for the temperature experienced. The amount of retarding admixture to be used will be determined by the Engineer. This requirement may be waived by the Engineer when fly ash compensated mixtures are used.

Plastic concrete temperatures up to 35 °C (96 °F), as placed, may be permitted provided job site conditions permit placement and finishing without excessive use of water on and/or overworking of the surface. The occurrence within 24 hours of unusual surface distress shall be cause to revert to a maximum 32 °C (90 °F) plastic concrete temperature.

Concrete shall not be placed when the air temperature is below 5 °C (40 °F) and falling or below 2 °C (35 °F), without permission of the Engineer. When placing of concrete is authorized during cold weather, the Engineer may require the water and/or the aggregates to be heated to not less than 20 °C (70 °F) nor more than 65 °C (150 °F). The aggregates may be heated by either steam or dry heat prior to being placed in the mixer. The apparatus used shall heat the mass uniformly and shall be so arranged as to preclude the possible occurrence of overheated areas which might damage the materials. No frozen aggregates shall be used in the concrete.

For pavement patching, refer to Article 442.06(e) for additional information on temperature control for placement.

(b) Temperature Control for Structures. The temperature of concrete as placed in the forms shall be not less than 10 °C (50 °F) nor more than 32 °C (90 °F). Aggregates and/or water shall be heated or cooled as necessary to produce concrete within these temperature limits. When insulated forms are used, the temperature of the concrete mixture shall not exceed 25 °C (80 °F). If the Engineer determines that heat of hydration might cause excessive temperatures in the concrete, the concrete shall be placed at a temperature between 10 °C (50 °F) and 15 °C (60 °F), per the Engineer's instructions. When concrete is placed in contact with previously placed concrete, the temperature of the concrete may be increased as required to offset anticipated heat loss.

Concrete shall not be placed when the air temperature is below 7 °C (45 °F) and falling or below 4 °C (40 °F), without permission of the Engineer. When placing of concrete is authorized during cold weather, the Engineer may require the water and/or the aggregates to be heated to not less than 20 °C (70 °F) nor more than 65 °C (150 °F). The aggregates may be heated by either steam or dry heat prior to being placed in the mixer. The apparatus used shall heat the mass uniformly and shall be so arranged as to preclude the possible occurrence of overheated areas which might damage the materials. No frozen aggregates shall be used in the concrete.

When the temperature of the plastic concrete reaches 30 °C (85 °F), an approved retarding admixture shall be used or the approved water reducing admixture in use shall have its dosage increased by 50 percent over the dosage recommended on the Department's Approved List of Concrete Admixtures for the temperature experienced. The amount of retarding admixture to be used will be determined by the Engineer. This requirement may be waived by the Engineer when fly ash compensated mixtures are used.

(c) Temperature. The concrete temperature shall be determined according to ASTM C 1064."

FLAGGER VESTS (BDE)

Effective: April 1, 2003

Revise the first sentence of Article 701.04(c)(1) of the Standard Specifications to read:

"The flagger shall be stationed to the satisfaction of the Engineer and be equipped with a fluorescent orange, fluorescent yellow/green or a combination of fluorescent orange and fluorescent yellow/green vest meeting the requirements of the American National Standards Institute specification ANSI/ISEA 107-1999 for Conspicuity Class 2 garments and approved flagger traffic control signs conforming to Standard 702001 and Article 702.05(e)."

Revise Article 701.04(c)(6) of the Standard Specifications to read:

"(6) Nighttime Flagging. The flagger station shall be lit by additional overhead lighting other than streetlights. The flagger shall be equipped with a fluorescent orange or fluorescent orange and fluorescent yellow/green garment meeting the requirements of the American National Standards Institute specification ANSI/ISEA 107-1999 for Conspicuity Class 2 garments."

80101

MATERIAL TRANSFER DEVICE (BDE)

Effective Date: June 15, 1999 Revised Date: March 1, 2001

<u>Description</u>. This work shall consist of placing surface course mixtures according to Section 406 of the Standard Specifications, except that these materials shall be placed using a material transfer device.

<u>Materials and Equipment.</u> The Material Transfer Device shall have a minimum surge capacity of 13.5 metric tons (15 tons), shall be self-propelled and capable of moving independent of the paver, and shall be equipped with the following:

- (a) Front-Dump Hopper and Conveyor. The conveyor shall provide a positive restraint along the sides of the conveyor to prevent material spillage.
- (b) Paver Hopper Insert. The paver hopper insert shall have a minimum capacity of 12.7 metric tons (14 tons).
- (c) Mixer/Agitator Mechanism. This re-mixing mechanism shall consist of a segmented, antisegregation, re-mixing auger or two full-length longitudinal paddle mixers designed for the purpose of re-mixing the bituminous material. The longitudinal paddle mixers shall be located in the paver hopper insert.

<u>Construction Requirements.</u> The material transfer device shall be used for the placement of Bituminous concrete surface course mixtures placed on the mainline. The material transfer device speed shall be adjusted to the speed of the paver to maintain a continuous, non-stop paving operation.

The material transfer device will be permitted on partially completed segments of full-depth bituminous concrete pavement if the thickness of binder in place is 250 mm (10 in.) or greater.

<u>Structures.</u> The Material Transfer Device may be allowed to travel over structures under the following conditions:

- (a) Approval will be given by the Engineer.
- (b) The vehicle shall be emptied of bituminous material prior to crossing the structure and shall travel at crawl speed across the structure.
- (c) The tires of the vehicle shall travel on or in close proximity and parallel to the beam and/or girder lines of the structure.

<u>Method of Measurement.</u> This work will be measured for payment in metric tons (tons) for all bituminous concrete surface course materials placed with a material transfer device.

<u>Basis of Payment.</u> This work will be paid for at the contract unit price per metric ton (ton) for MATERIAL TRANSFER DEVICE.

The various bituminous mixtures placed with the material transfer device will be paid for as specified in their respective specifications. The Contractor may choose to use the material transfer device for other applications on this project; however, no additional compensation will be allowed.

PARTIAL PAYMENTS (BDE)

Effective: September 1, 2003

Revise Article 109.07 of the Standard Specifications to read:

"**109.07 Partial Payments.** Partial payments will be made as follows:

(a) Progress Payments. At least once each month, the Engineer will make a written estimate of the amount of work performed in accordance with the contract, and the value thereof at the contract unit prices. The amount of the estimate approved as due for payment will be vouchered by the Department and presented to the State Comptroller for payment. No amount less than \$1000.00 will be approved for payment other than the final payment.

The failure to perform any requirement, obligation, or term of the contract by the Contractor shall be reason for withholding any progress payments until the Department determines that compliance has been achieved. Furthermore, progress payments may be reduced by liens filed pursuant to Section 23(c) of the Mechanics Lien Act, 770 ILCS 60/23(c).

(b) Material Allowances. At the discretion of the Department, payment may be made for materials, prior to their use in the work, when satisfactory evidence is presented by the Contractor. Satisfactory evidence includes justification for the allowance (to expedite the work, meet project schedules, regional or national material shortages, etc.), documentation of material and transportation costs, and evidence that such material is properly stored on the project or at a secure location acceptable and accessible to the Department.

Material allowances will be considered only for nonperishable materials when the cost, including transportation, exceeds \$10,000 and such materials are not expected to be utilized within 60 days of the request for the allowance. For contracts valued under \$500,000, the minimum \$10,000 requirement may be met by combining the principal (material) product of no more than two contract items. An exception to this two item limitation may be considered for any contract regardless of value for items in which material (products) are similar except for type and/or size.

Material allowances shall not exceed the value of the contract items in which used and shall not include the cost of installation or related markups. Amounts paid by the Department for material allowances will be deducted from estimates due the Contractor as the material is used. Two-sided copies of the Contractor's cancelled checks for materials and transportation must be furnished to the Department within 60 days of payment of the allowances or the amounts will be reclaimed by the Department."

PAYMENTS TO SUBCONTRACTORS (BDE)

Effective: June 1, 2000 Revised: September 1, 2003

Federal regulations found at 49 CFR §26.29 mandate the Department to establish a contract clause to require Contractors to pay subcontractors for satisfactory performance of their subcontracts no later than 30 days from the receipt of each payment made to the Contractor.

State law addresses the timing of payments to be made to subcontractors. Section 7 of the Prompt Payment Act, 30 ILCS 540/7, generally requires that when a Contractor receives any payment from the Department, the Contractor is required to make corresponding, proportional payments to each subcontractor performing work within 15 calendar days after receipt of the state payment. Section 7 of the State Prompt Payment Act further provides that interest in the amount of 2% per month, in addition to the payment due, shall be paid to any subcontractor by the Contractor if the payment required by the Act is withheld or delayed without reasonable cause. The Act also provides that the time for payment required and the calculation of any interest due applies to transactions between subcontractors and lower-tier subcontractors throughout the contracting chain.

This Special Provision establishes the required federal contract clause, and adopts the 15 calendar day requirement of the Act for purposes of compliance with the federal regulation regarding payments to subcontractors. This contract is subject to the following payment obligations.

As progress payments are made to the Contractor in accordance with Article 109.07 of the Standard Specifications for Road and Bridge Construction, the Contractor shall make a corresponding partial payment within 15 calendar days to each subcontractor in proportion to the work satisfactorily completed by each subcontractor. The proportionate amount of partial payment due to each subcontractor shall be determined by the quantities measured or otherwise determined as eligible for payment by the Department and included in the progress payment to the Contractor. Subcontractors shall be paid in full within 15 calendar days after the subcontractor's work has been satisfactorily completed. The Contractor shall hold no retainage from the subcontractors.

This Special Provision does not create any rights in favor of any subcontractor against the State of Illinois or authorize any cause of action against the State of Illinois on account of any payment, nonpayment, delayed payment or interest claimed by application of the State Prompt Payment Act. The Department will neither determine the reasonableness of any cause for delay of payment nor enforce any claim to payment, including interest. Moreover, the Department will not approve any delay or postponement of the 15 day requirement. State law creates remedies available to any subcontractor or material supplier, regardless of tier, who has not been paid for work properly performed or material furnished. These remedies are a lien against public funds set forth in Section 23(c) of the Mechanics Lien Act, 770 ILCS 60/23(c), and a recovery on the Contractor's payment bond in accordance with the Public Construction Bond Act, 30 ILCS 550.

PORTLAND CEMENT CONCRETE (BDE)

Effective: November 1, 2002

Add the following paragraph after the fourth paragraph of Article 1103.01(b) of the Standard Specifications:

"The truck mixer shall be approved before use according to the Bureau of Materials and Physical Research's Policy Memorandum, "Approval of Concrete Plants and Delivery Trucks"."

Add the following paragraph after the first paragraph of Article 1103.01(c) of the Standard Specifications:

"The truck agitator shall be approved before use according to the Bureau of Materials and Physical Research's Policy Memorandum, "Approval of Concrete Plants and Delivery Trucks"."

Add the following paragraph after the first paragraph of Article 1103.01(d) of the Standard Specifications:

"The nonagitator truck shall be approved before use according to the Bureau of Materials and Physical Research's Policy Memorandum, "Approval of Concrete Plants and Delivery Trucks"."

Revise the first sentence of the first paragraph of Article 1103.02 of the Standard Specifications to read:

"The plant shall be approved before production begins according to the Bureau of Materials and Physical Research's Policy Memorandum, "Approval of Concrete Plants and Delivery Trucks"."

PORTLAND CEMENT CONCRETE PATCHING (BDE)

Effective: January 1, 2001 Revised: January 1, 2004

Revise Note 1 of Article 442.02 of the Standard Specifications, to read:

"Note 1. When patching ramp pavements and two lane pavements with two way traffic, Class PP-2, PP-3, or PP-4 concrete shall be used for Class A, Class B and Class C patching. For all other pavements, Class PP-1, PP-2, PP-3, or PP-4 concrete shall be used, at the Contractor's option, for Class A, Class B and Class C patching."

Delete Note 2 of Article 442.02 of the Standard Specifications.

Add the following to Article 442.02 of the Standard Specifications:

Note 5. The calcium chloride accelerator, when permitted by the Department, shall be Type L (Liquid) with a minimum of 32.0 percent by mass (weight) of calcium chloride."

Revise the first paragraph of Article 442.06(e) of the Standard Specifications to read:

"(e) Concrete Placement. For Class A, Class B and Class C Patches, concrete shall be placed according to Article 420.07 and governed by the limitations set forth in Article 1020.14, except that the maximum temperature of the mixed concrete immediately before placing shall be 35 °C (96 °F), the required use of an approved retarding admixture when the plastic concrete reaches 30 °C (85 °F) shall not apply."

Revise the first paragraph of Article 442.06(h) of the Standard Specifications to read:

"(h) Curing and Protection. In addition to Article 1020.13, when the air temperature is less than 13 °C (55 °F), the Contractor shall cover the patch with minimum R12 insulation until opening strength is reached. Insulation is optional when the air temperature is 13 °C - 35 °C (55 °F - 96 °F). Insulation shall not be placed when the air temperature is greater than 35 °C (96 °F)."

Revise the second paragraph of Article 701.05(e)(1)d.1. of the Standard Specifications to read:

"No open holes, broken pavement, or partially filled holes shall remain overnight for bituminous patching or when the Department specifies only Class PP-2, PP-3, or PP-4 concrete be used. The only exception is conditions beyond the control of the Contractor." Revise Article 701.05(e)(2)b. of the Standard Specifications to read:

"b. Strength Tests. For patches constructed with Class PP-1, PP-2, PP-3, or PP-4 concrete, the pavement may be opened to traffic when test specimens cured with the patches have obtained a minimum flexural strength of 4150 kPa (600 psi) or a minimum compressive strength of 22,100 kPa (3200 psi) according to Article 1020.09.

For patches constructed with Class PP-2, PP-3, or PP-4 concrete which can obtain a minimum flexural strength of 4150 kPa (600 psi) or a minimum of compressive strength of 22,100 kPa (3200 psi) in 16 hours, the pavement may be opened to traffic at a lower opening strength. The specimens cured with the patches shall have obtained a minimum flexural strength of 2050 kPa (300 psi) or a minimum compressive strength of 11,000 kPa (1600 psi) according to Article 1020.09, to permit opening pavement to traffic.

With the approval of the Engineer, concrete strength may be determined according to AASHTO T 276. The strength-maturity relationship shall be developed from concrete which has an air content near the upper specification limit. The strength-maturity relationship shall be re-established if the mix design or materials are changed."

Revise Article 701.05(e)(2)c. of the Standard Specifications to read:

"c. Construction Operations. For Class PP-2, PP-3, or PP-4 concrete used on ramp pavements and two lane pavements with two way traffic, or when the Department specifies only Class PP-2, PP-3, or PP-4 concrete be used for other pavements, Contractor construction operations shall be performed in a manner which allows the patches to be opened the same day and before nightfall. If patches are not opened before nightfall, the additional traffic control shall be at the Contractor's expense. Any time patches cannot be opened before nightfall, the Contractor shall change subsequent construction operations or the mix design. The changes shall be at no additional cost to the Department."

Revise Table 1 of Article 1020.04 of the Standard Specifications by replacing Class PP concrete with the following:

"TABI	"TABLE 1. CLASSES OF PORTLAND CEMENT CONCRETE AND MIX DESIGN CRITERIA						
Class of Concret e	Use	Specificatio n Section Reference	Cement Factor kg/cu m (cwt/cu yd)	Max. Water/Cemen t Ratio kg/kg (lb/lb)			
PP-1	PCC Pavement Patching Bridge Deck Patching	442	Type I Cement 385 to 445 (6.50 to 7.50) Type III Cement 365 to 425 (6.20 to 7.20)	0.44			
PP-2	PCC Pavement Patching Bridge Deck Patching	442	Type I Cement 435 (7.35)	0.38			
PP-3	PCC Pavement Patching Bridge Deck Patching	442	Type III Cement 435 (7.35)	0.35			
PP-4	PCC Pavement Patching Bridge Deck Patching	442	Rapid Hardening Cement 355 to 370 (6.00 to 6.25)	0.50			

For PP-1, the Contractor has the option to replace the Type I Cement with Class C fly ash or ground granulated blast-furnace slag. The amount of cement replaced shall not exceed 15 percent by mass (weight), at a minimum replacement ratio of 1.5:1.

For PP-2, the Contractor has the option to replace the Type I cement with ground granulated blast-furnace slag. The amount of cement replaced shall not exceed 30 percent by mass (weight), at a minimum replacement ratio of 1:1.

For PP-3, in addition to the cement, 60 kg/cu m (100 lb/cu yd) of ground granulated blastfurnace slag and 30 kg/cu m (50 lb/cu yd) of microsilica are required. For an air temperature greater than 30 °C (85 °F), the Contractor has the option to replace the Type III cement with Type I cement.

TABLE 1.	TABLE 1. (CONT'D) CLASSES OF PORTLAND CEMENT CONCRETE AND MIX DESIGN CRITERIA					
Class of Concrete	Slump, mm (in.)	Mix Design Compressive Strength, kPa (psi) Hours 48	Mix Design Flexural Strength, kPa (psi) Hours 48	Air Content, %	Coarse Aggregate Gradations Permitted	
PP – 1	100 (4) Max	22,100 (3200)	4150 (600)	4.0 - 7.0	CA-7, CA-11, CA-13, CA14, or CA-16	
PP – 2	150 (6) Max	22,100 (3200)	4150 (600)	4.0 - 6.0	CA-7, CA-11, CA-13, CA14, or CA-16	
PP – 3	100 (4) Max	22,100 (3200)	4150 (600)	4.0 - 6.0	CA-7, CA-11, CA-13, CA14, or CA-16	
PP – 4	150 (6) Max	22,100 (3200)	4150 (600)	4.0 - 6.0	CA-7, CA-11, CA-13, CA14, or CA-16	

For PP-4, the cement shall be from the Department's "Approved List of Packaged, Dry, Rapid Hardening Cementitious Materials for Concrete Repairs".

For PP-1, PP-2, PP-3 or PP-4; only CA-13, CA-14, or CA-16 may be used for bridge deck patching. In addition, the mix design strength at 48 hours shall be increased to 27,500 kPa (4,000 psi) compressive or 4,650 kPa (675 psi) flexural for bridge deck patching.

For PP-1, the slump may be increased to 150 mm (6 in.) Max if a high range water-reducing admixture is used."

Delete Article 1020.05(g) of the Standard Specifications.

RAP FOR USE IN BITUMINOUS CONCRETE MIXTURES (BDE)

Effective: January 1, 2000 Revised: April 1, 2002

Revise Article 1004.07 to read:

"**1004.07 RAP Materials.** RAP is reclaimed asphalt pavement resulting from cold milling or crushing of an existing dense graded hot-mix asphalt pavement. RAP must originate from routes or airfields under federal, state or local agency jurisdiction. The Contractor shall supply documentation that the RAP meets these requirements.

- (a) Stockpiles. The Contractor shall construct individual, sealed RAP stockpiles meeting one of the following definitions. No additional RAP will be allowed on top of the pile after the pile has been sealed.
 - (1) Homogeneous. Homogeneous RAP stockpiles shall consist of RAP from Class I/ Superpave, or equivalent mixtures only and represent the same aggregate quality, but shall be at least C quality or better, the same type of crushed aggregate (either crushed natural aggregate, ACBF slag, or steel slag), similar gradation and similar AC content. If approved by the Engineer, combined single pass surface/binder millings may be considered "homogenous", with a quality rating dictated by the lowest coarse aggregate quality present in the mixture. Homogenous stockpiles shall meet the requirements of Article 1004.07(d). Homogeneous RAP stockpiles not meeting these requirements may be processed (crushing and screening) and retested.
 - (2) Conglomerate. Conglomerate RAP stockpiles shall consist of RAP from Class I/ Superpave, or equivalent mixtures only. The coarse aggregate in this RAP shall be crushed aggregate only and may represent more than one aggregate type and/or quality but shall be at least C quality or better. This RAP may have an inconsistent gradation and/or asphalt cement content prior to processing. All conglomerate RAP shall be processed prior to testing by crushing to where all RAP shall pass the 16 mm (5/8 in.) or smaller screen. Conglomerate RAP stockpiles shall not contain steel slag or other expansive material as determined by the Department. Conglomerate RAP stockpiles shall meet the requirements of Article 1004.07(d).
 - (3) Conglomerate "D" Quality (DQ). Conglomerate DQ RAP stockpiles shall consist of RAP containing coarse aggregate (crushed or round) that is at least D quality or better. This RAP may have an inconsistent gradation and/or asphalt content. Conglomerate DQ RAP stockpiles shall not contain steel slag or other expansive material as determined by the Department. Conglomerate DQ RAP shall meet the requirements of Article 1004.07(d).

Reclaimed Superpave Low ESAL IL-9.5L surface mixtures shall only be placed in conglomerate DQ RAP stockpiles due to the potential for rounded aggregate.

- (4) Other. RAP stockpiles that do not meet the requirements of the stockpile categories listed above shall be classified as "Other". "Other" RAP stockpiles shall not be used in any of the Department's bituminous mixtures.
- (b) Use. The allowable use of a RAP stockpile shall be set by the lowest quality of coarse aggregate in the RAP stockpile. Class I/Superpave surface mixtures are designated as containing Class B quality coarse aggregate only. Superpave Low ESAL IL-19.0L binder and IL-9.5L surface mixtures are designated as Class C quality coarse aggregate only. Class I/Superpave binder mixtures, bituminous base course mixtures, and bituminous base course widening mixtures are designated as containing Class C quality coarse aggregate only. Bituminous stabilized subbase and BAM shoulders are designated as containing Class D quality coarse aggregate only. Any mixture not listed above shall have the designated quality determined by the Department.

RAP containing steel slag or other expansive material, as determined by the Department, shall be homogeneous and will be approved for use in Class I/Superpave (including Low ESAL) surface mixtures only. RAP stockpiles for use in Class I/Superpave mixtures (including Low ESAL), base course, base course widening and Class B mixtures shall be either homogeneous or conglomerate RAP stockpiles except conglomerate RAP stockpiles shall not be used in Superpave surface mixture Ndesign 50 or greater. RAP for use in bituminous aggregate mixtures (BAM) shoulders and BAM stabilized subbase shall be from homogeneous, conglomerate, or conglomerate DQ stockpiles.

Additionally, RAP used in Class I/Superpave surface mixtures shall originate from milled or crushed mixtures only, in which the coarse aggregate is of Class B quality or better. RAP stockpiles for use in Class I/Superpave (including Low ESAL) binder mixes as well as base course, base course widening and Class B mixtures shall originate from milled or processed surface mixture, binder mixture, or a combination of both mixtures uniformly blended to the satisfaction of the Engineer, in which the coarse aggregate is of Class C quality or better.

- (c) Contaminants. RAP containing contaminants, such as earth, brick, sand, concrete, sheet asphalt, bituminous surface treatment (i.e. chip seal), pavement fabric, etc., will be unacceptable unless the contaminants are removed to the satisfaction of the Engineer. Sheet asphalt shall be stockpiled separately.
- (d) Testing. All RAP shall be sampled and tested either during or after stockpiling.

For testing during stockpiling, washed extraction samples shall be run at the minimum frequency of one sample per 450 metric tons (500 tons) for the first 1800 metric tons (2,000 tons) and one sample per 1800 metric tons (2,000 tons) thereafter. A minimum of five tests shall be required for stockpiles less than 3600 metric tons (4,000 tons).

For testing existing stockpiles, the Contractor shall submit a plan for approval to the District proposing a satisfactory method of sampling and testing the RAP pile either insitu or by restockpiling. The sampling plan shall meet the minimum frequency required above and detail the procedure used to extract representative samples throughout the pile for testing.

Before extraction, each field sample shall be split to test sample size. One of the two test samples from the final split shall be labeled and stored for Department use. The Contractor shall extract the other test sample according to Department procedure. The Engineer reserves the right to test any sample (split or Department-taken) to verify Contractor test results.

All of the extraction results shall be compiled and averaged for asphalt content and gradation. Individual extraction test results, when compared to the averages, will be accepted if within the tolerances listed below.

Parameter	Homogeneous / Conglomerate	Conglomerate "D" Quality
25 mm (1 in.)		± 5%
12.5 mm (1/2 in.)	± 8%	± 15%
4.75 mm (No. 4)	± 6%	± 13%
2.36 mm (No. 8)	± 5%	
1.18 mm (No. 16)		± 15%
600 μm (No. 30)	± 5%	
75 μm (No. 200)	± 2.0%	\pm 4.0%
AC	\pm 0.4%	\pm 0.5%

If more than 20 percent of the individual sieves are out of the gradation tolerances, or if more than 20 percent of the asphalt content test results fall outside the appropriate tolerances, the RAP will not be allowed to be used in the Department's bituminous concrete mixtures unless the RAP representing the failing tests is removed from the stockpile to the satisfaction of the Engineer. All test data and acceptance ranges shall be sent to the District for evaluation.

With the approval of the Engineer, the ignition oven may be substituted for extractions according to the Illinois Test Procedure, "Calibration of the Ignition Oven for the Purpose of Characterizing Reclaimed Asphalt Pavement (RAP)".

(e) Designs. At the Contractor's option, bituminous concrete mixtures may be constructed utilizing RAP material meeting the above detailed requirements. The amount of RAP included in the mixture shall not exceed the percentages specified in the plans.

RAP designs shall be submitted for volumetric verification. If additional RAP stockpiles are tested and found that no more than 20 percent of the results, as defined under "Testing" herein, are outside of the control tolerances set for the original RAP stockpile and design, and meets all of the requirements herein, the additional RAP stockpiles may be used in the original mix design at the percent previously verified.

(f) Production. The coarse aggregate in all RAP used shall be equal to or less than the nominal maximum size requirement for the bituminous mixture being produced.

To remove or reduce agglomerated material, a scalping screen, crushing unit or comparable sizing device approved by the Engineer shall be used in the RAP feed system to remove or reduce oversized material. If material passing the sizing device adversely affects the mix production or quality of the mix, the sizing device shall be set at a size specified by the Engineer.

If the RAP control tolerances or QC/QA test results require corrective action, the Contractor shall cease production of the mixture containing RAP and either switch to the virgin aggregate design or submit a new RAP design.

80011

SUPERPAVE BITUMINOUS CONCRETE MIXTURES (BDE)

Effective: January 1, 2000

Revised: April 1, 2004

<u>Description</u>. This work shall consist of designing, producing and constructing Superpave bituminous concrete mixtures using Illinois Modified Strategic Highway Research Program (SHRP) Superpave criteria. This work shall be according to Sections 406 and 407 of the Standard Specifications and the special provision, "Quality Control/Quality Assurance of Bituminous Concrete Mixtures", except as follows.

Materials.

- (a) Fine Aggregate Blend Requirement. The Contractor may be required to provide FA 20 manufactured sand to meet the design requirements. For mixtures with Ndesign ≥ 90, at least 50 percent of the required fine aggregate fraction shall consist of either stone sand, slag sand, or steel slag sand meeting the FA/FM 20 gradation.
- (b) Reclaimed Asphalt Pavement (RAP). If the Contractor is allowed to use more than 15 percent RAP, as specified in the plans, a softer performance-graded binder may be required as determined by the Engineer.

RAP shall meet the requirements of the special provision, "RAP for Use in Bituminous Concrete Mixtures".

RAP will not be permitted in mixtures containing polymer modifiers.

RAP containing steel slag will be permitted for use in top-lift surface mixtures only.

(c) Bituminous Material. The asphalt cement (AC) shall be performance-graded (PG) or polymer modified performance-graded (SBS-PG or SBR-PG) meeting the requirements of Article 1009.05 of the Standard Specifications for the grade specified on the plans.

The following additional guidelines shall be used if a polymer modified asphalt is specified:

(1) The polymer modified asphalt cement shall be shipped, maintained, and stored at the mix plant according to the manufacturer's requirements. Polymer modified asphalt cement shall be placed in an empty tank and shall not be blended with other asphalt cements.

- (2) The mixture shall be designed using a mixing temperature of $163 \pm 3 \degree C (325 \pm 5 \degree F)$ and a gyratory compaction temperature of $152 \pm 3 \degree C (305 \pm 5 \degree F)$.
- (3) Pneumatic-tired rollers will not be allowed unless otherwise specified by the Engineer. A vibratory roller meeting the requirements of Article 406.16 of the Standard Specifications shall be required in the absence of the pneumatic-tired roller.

Laboratory Equipment.

- (a) Superpave Gyratory Compactor. The superpave gyratory compactor (SGC) shall be used for all QC/QA testing.
- (b) Ignition Oven. The ignition oven shall be used to determine the AC content. The ignition oven shall also be used to recover aggregates for all required washed gradations.

The Engineer may waive the ignition oven requirement for AC content if the aggregates to be used are known to have ignition AC content calibration factors which exceed 1.5 percent. If the ignition oven requirement is waived, other Department approved methods shall be used to determine the AC content.

<u>Mixture Design</u>. The Contractor shall submit mix designs, for approval, for each required mixture. Mix designs shall be developed by Level III personnel who have successfully completed the course, "Superpave Mix Design Upgrade". Articles 406.10 and 406.13 of the Standard Specifications shall not apply. The mixtures shall be designed according to the respective Illinois Modified AASHTO references listed below.

- AASHTO MP 2 Standard Specification for Superpave Volumetric Mix Design
- AASHTO R 30 Standard Practice for Mixture Conditioning of Hot-Mix Asphalt (HMA)
- AASHTO PP 28 Standard Practice for Designing Superpave HMA
- AASHTO T 209 Theoretical Maximum Specific Gravity and Density of Bituminous Paving Mixtures
- AASHTO T 312 Preparing and Determining the Density of Hot Mix Asphalt (HMA) Specimens by Means of the Superpave Gyratory Compactor

- AASHTO T 308 Determining the Asphalt Content of Hot Mix Asphalt (HMA) by the Ignition Method
 - (a) Mixture Composition. The ingredients of the bituminous mixture shall be combined in such proportions as to produce a mixture conforming to the composition limits by weight. The gradation mixture specified on the plans shall produce a mixture falling within the limits specified in Table 1.

TA	TABLE 1. MIXTURE COMPOSITION (% PASSING) ^{1/}							
Sieve	IL-25.	0 mm	IL-19.	0 mm	IL-12.5 mm ^{4/}		IL-9.5 mm ^{4/}	
Size	min	max	min	max	Min	max	min	max
37.5 mm (1 1/2 in.)		100						
25 mm (1 in.)	90	100		100				
19 mm (3/4 in.)		90	82	100		100		
12.5 mm (1/2 in.)	45	75	50	85	90	100		100
9.5 mm (3/8 in.)						89	90	100
4.75 mm (#4)	24	42 ^{2/}	24	50 ^{2/}	28	65	28	65
2.36 mm (#8)	16	31	20	36	28	48 ^{3/}	28	48 ^{3/}
1.18 mm (#16)	10	22	10	25	10	32	10	32
600 μm (#30)								
300 μm (#50)	4	12	4	12	4	15	4	15
150 μm (#100)	3	9	3	9	3	10	3	10
75 μm (#200)	3	6	3	6	4	6	4	6

- 1/ Based on percent of total aggregate weight.
- 2/ The mixture composition shall not exceed 40 percent passing the 4.75 mm (#4) sieve for binder courses with Ndesign \geq 90.
- 3/ The mixture composition shall not exceed 40 percent passing the 2.36 mm (#8) sieve for surface courses with Ndesign \ge 90.
- 4/ The mixture composition for surface courses shall be according to IL-12.5 mm or IL-9.5 mm, unless otherwise specified by the Engineer.

One of the above gradations shall be used for leveling binder as specified in the plans and according to Article 406.04 of the Standard Specifications.

It is recommended that the selected combined aggregate gradation not pass through the restricted zones specified in Illinois Modified AASHTO MP 2.

- (b) Dust/AC Ratio for Superpave. The ratio of material passing the 75 μm (#200) sieve to total asphalt cement shall not exceed 1.0 for mixture design (based on total weight of mixture).
- (c) Volumetric Requirements. The target value for the air voids of the hot mix asphalt (HMA) shall be 4.0 percent at the design number of gyrations. The VMA and VFA of the HMA design shall be based on the nominal maximum size of the aggregate in the mix and shall conform to the requirements listed in Table 2.

	TABLE 2. VOLUMETRIC REQUIREMENTS				
	Voids in the Mineral Aggregate (VMA), % minimum				Voids Filled with Asphalt (VFA),
Ndesign	IL-25.0	IL-19.0	IL-12.5	IL-9.5	%
50					65 - 78
70	12.0	12.0	11.0	15	
90	12.0	13.0	14.0	15	65 - 75
105					

(d) Determination of Need for Anti-Stripping Additive. The mixture designer shall determine if an additive is needed in the mix to prevent stripping. The determination will be made on the basis of tests performed according to Illinois Modified T 283 using 4 in. Marshall bricks. To be considered acceptable by the Department as a mixture not susceptible to stripping, the ratio of conditioned to unconditioned split tensile strengths (TSRs) shall be equal to or greater than 0.75. Mixtures, either with or without an additive, with TSRs less than 0.75 will be considered unacceptable.

If it is determined that an additive is required, the additive may be hydrated lime, slaked quicklime, or a liquid additive, at the Contractor's option. The liquid additive shall be selected from the Department's list of approved additives and may be limited to those which have exhibited satisfactory performance in similar mixes.

Dry hydrated lime shall be added at a rate of 1.0 to 1.5 percent by weight of total dry aggregate. Slurry shall be added in such quantity as to provide the required amount of hydrated lime solids by weight of total dry aggregate. The exact rate of application for all anti-stripping additives will be determined by the Department. The method of application shall be according to Article 406.12 of the Standard Specifications.

<u>Personnel</u>. The QC Manager and Level I Technician shall have successfully completed the Department's "Superpave Field Control Course".

<u>Required Plant Tests</u>. Testing shall be conducted to control the production of the bituminous mixture. The Contractor shall use the test methods identified to perform the following mixture tests at a frequency not less than that indicated in Table 3.

	TABLE 3. REQUIRED PLANT TESTS for SUPERPAVE				
Pa	arameter	Frequency of Tests	Test Method		
Aggregate Gradation Hot bins for batch and continuous plants		1 dry gradation per day of production (either morning or afternoon sample).	Illinois Procedure (See Manual of Test Procedures for		
Individual cold-feeds or combined belt-feed for drier drum plants.		1 washed ignition oven test on the mix per day of production (conduct in afternoon if dry gradation is conducted in the morning or vice versa).	Materials).		
(% passing sieves: 12.5 mm (1/2 in.), 4.75 mm (No. 4), 2.36 mm (No. 8), 600 μm (No. 30), 75 μm (No. 200))		NOTE. The order in which the above tests are conducted shall alternate from the previous production day (example: a dry gradation conducted in the morning will be conducted in the afternoon on the next production day and so forth).			
		The dry gradation and washed ignition oven test results shall be plotted on the same control chart.			
Asphalt Content by Ignition Oven (Note 1.)		1 per half day of production	Illinois Modified AASHTO T 308		
Air Voids	Bulk Specific Gravity of Gyratory Sample	1 per half day of production for first 2 days and 1 per day thereafter (first sample of the	Illinois Modified AASHTO T 312		
	Maximum Specific Gravity of Mixture	day)	Illinois Modified AASHTO T 209		

Note 1. The Engineer may waive the ignition oven requirement for AC content if the aggregates to be used are known to have ignition AC content calibration factors which exceed 1.5 percent. If the ignition oven requirement is waived, other Department approved methods shall be used to determine the AC content.

During production, the ratio of minus 75 μ m (#200) sieve material to total asphalt cement shall be not less than 0.6 nor more than 1.2 and the moisture content of the mixture at discharge from the mixer shall not exceed 0.5 percent. If at any time the ratio of minus 75 μ m (#200) material to asphalt or moisture content of the mixture falls outside the stated limits, production of the mix shall cease. The cause shall be determined and corrective action satisfactory to the Engineer shall be initiated prior to resuming production. During production, mixtures containing an anti-stripping additive will be tested by the Department for stripping according to Illinois Modified T 283. If the mixture fails to meet the TSR criteria for acceptance, no further mixture will be accepted until the Contractor takes such action as is necessary to furnish a mixture meeting the criteria.

Construction Requirements

Lift Thickness.

(a) Binder and Surface Courses. The minimum compacted lift thickness for constructing bituminous concrete binder and surface courses shall be according to Table 4:

TABLE 4 – MINIMU	TABLE 4 – MINIMUM COMPACTED LIFT THICKNESS				
Mixture	Thickness, mm (in.)				
IL-9.5	32 (1 1/4)				
IL-12.5	38 (1 1/2)				
IL-19.0	57 (2 1/4)				
IL-25.0	76 (3)				

(b) Leveling Binder. Mixtures used for leveling binder shall be as follows:

TABLE 5 – LEVELING BINDER				
Nominal, Compacted, Leveling	Mixture			
Binder Thickness, mm (in.)				
≤ 32 (1 1/4)	IL-9.5			
32 (1 1/4) to 50 (2)	IL 9.5 or IL-12.5			

Density requirements shall apply for leveling binder when the nominal, compacted thickness is 32 mm (1 1/4 in.) or greater for IL-9.5 mixtures and 38 mm (1 1/2 in.) or greater for IL-12.5 mixtures.

(c) Full-Depth Pavement. The compacted thickness of the initial lift of binder course shall be 100 mm (4 in.). The compacted thickness of succeeding lifts shall meet the minimums specified in Table 4 but not exceed 100 mm (4 in.).

If a vibratory roller is used for breakdown, the compacted thickness of the binder lifts, excluding the top lift, may be increased to 150 mm (6 in.) provided the required density is obtained.

(d) Bituminous Patching. The minimum compacted lift thickness for constructing bituminous patches shall be according to Table 4.

<u>Control Charts/Limits</u>. Control charts/limits shall be according to QC/QA Class I requirements, except density shall be plotted on the control charts within the following control limits:

TABLE 6. DENSITY CONTROL LIMITS					
Mixture	Parameter	Individual Test			
12.5 mm / 9.5 mm	Ndesign ≥ 90	92.0 - 96.0%			
12.5 mm / 9.5 mm	Ndesign < 90	92.5 - 97.4%			
19.0 mm / 25.0 mm	Ndesign ≥ 90	93.0 - 96.0%			
19.0 mm / 25.0 mm	Ndesign < 90	93.0 - 97.4%			

Basis of Payment. On resurfacing projects, this work will be paid for at the contract unit price per metric ton (ton) for BITUMINOUS CONCRETE SURFACE COURSE, SUPERPAVE, of the friction aggregate mixture and Ndesign specified, LEVELING BINDER (HAND METHOD), SUPERPAVE, of the Ndesign specified, LEVELING BINDER (MACHINE METHOD), SUPERPAVE, of the Ndesign specified, and BITUMINOUS CONCRETE BINDER COURSE, SUPERPAVE, of the mixture composition and Ndesign specified.

On resurfacing projects in which polymer modifiers are required, this work will be paid for at the contract unit price per metric ton (ton) for POLYMERIZED BITUMINOUS CONCRETE SURFACE COURSE, SUPERPAVE, of the friction aggregate mixture and Ndesign specified, POLYMERIZED LEVELING BINDER (HAND METHOD), SUPERPAVE, of the Ndesign specified, POLYMERIZED LEVELING BINDER (MACHINE METHOD), SUPERPAVE, of the Ndesign specified, and POLYMERIZED BITUMINOUS CONCRETE BINDER COURSE, SUPERPAVE, of the mixture composition and Ndesign specified.

On full-depth pavement projects, this work will be paid for at the contract unit price per square meter (square yard) for BITUMINOUS CONCRETE PAVEMENT, (FULL-DEPTH), SUPERPAVE, of the thickness specified.

On projects where widening is constructed and the entire pavement is then resurfaced, the binder for the widening will be paid for at the contract unit price per square meter (square yard) for BITUMINOUS CONCRETE BINDER COURSE, SUPERPAVE, of the mixture composition, Ndesign, and thickness specified. The surface and binder used to resurface the entire pavement will be paid for according to the paragraphs above for resurfacing projects.

TRAFFIC CONTROL DEFICIENCY DEDUCTION (BDE)

Effective: April 1, 1992

Revised: January 1, 2003

To ensure a prompt response to incidents involving the integrity of work zone traffic control, the Contractor shall provide a telephone number where a responsible individual can be contacted 24 hours-a-day.

When the Engineer is notified, or determines a traffic control deficiency exists, he/she will notify and direct the Contractor to correct the deficiency within a specified time. The specified time, which begins upon notification to the Contractor, will be from $\frac{1}{2}$ hour to 12 hours based upon the urgency of the situation and the nature of the deficiency. The Engineer shall be the sole judge.

The deficiency may be any lack of repair, maintenance or non-compliance with the traffic control plan.

If the Contractor fails to correct the deficiency within the specified time, a daily monetary deduction will be imposed for each calendar day or fraction thereof the deficiency exists. The calendar day(s) will begin with notification to the Contractor and end with the Engineer's acceptance of the correction. The daily monetary deduction will be either \$1,000 or 0.05 percent of the awarded contract value, whichever is greater.

In addition, if the Contractor fails to respond, the Engineer may correct the deficiency and the cost thereof will be deducted from monies due or which may become due the Contractor. This corrective action will in no way relieve the Contractor of his/her contractual requirements or responsibilities.

57291

TRUCK BED RELEASE AGENT (BDE)

Effective: April 1, 2004

Add the following sentence after the third sentence of the first paragraph of Article 406.14 of the Standard Specifications.

"In addition to the release agent, the Contractor may use a light scatter of manufactured sand (FA 20 or FA 21) evenly distributed over the bed of the vehicle."

WEIGHT CONTROL DEFICIENCY DEDUCTION

Effective: April 1, 2001 Revised: August 1, 2002

The Contractor shall provide accurate weights of materials delivered to the contract for incorporation into the work (whether temporary or permanent) and for which the basis of payment is by weight. These weights shall be documented on delivery tickets which shall identify the source of the material, type of material, the date and time the material was loaded, the contract number, the net weight, the tare weight when applicable and the identification of the transporting vehicle. For aggregates, the Contractor shall have the driver of the vehicle furnish or establish an acceptable alternative to provide the contract number and a copy of the material order to the source for each load. The source is defined as that facility that produces the final material product that is to be incorporated into the contract pay items.

The Department will conduct random, independent vehicle weight checks for material sources according to the procedures outlined in the Documentation Section Policy Statement of the Department's Construction Manual and hereby incorporated by reference. The results of the independent weight checks shall be applicable to all contracts containing this Special Provision. Should the vehicle weight check for a source result in the net weight of material on the vehicle exceeding the net weight of material shown on the delivery ticket by 0.50% (0.70% for aggregates) or more, the Engineer will document the independent vehicle weight check and immediately furnish a copy of the results to the Contractor. No adjustment in pay quantity will be made. Should the vehicle weight check for a source result in the net weight of material shown on the delivery ticket exceeding the net weight of material on the vehicle weight check for a source result in the net weight of material shown on the delivery ticket exceeding the net weight of material on the vehicle by 0.50% (0.70% for aggregates) or more, the Engineer will document the independent vehicle by 0.50% (0.70% for aggregates) or more, the Engineer will document the independent vehicle by 0.50% (0.70% for aggregates) or more, the Engineer will document the independent vehicle weight check and immediately furnish a copy of the results to the Contractor. The Engineer will adjust the net weight shown on the delivery ticket to the checked delivered net weight as determined by the independent vehicle weight check.

The Engineer will also adjust the method of measurement for all contracts for subsequent deliveries of all materials from the source based on the independent weight check. The net weight of all materials delivered to all contracts containing this Special Provision from this source, for which the basis of payment is by weight, will be adjusted by applying a correction factor "A" as determined by the following formula:

$$A = 1.0 - \left(\frac{B-C}{B}\right); \text{ Where } A \le 1.0; \ \left(\frac{B-C}{C}\right) > 0.50\% \text{ (0.70\% for aggregates)}$$

Where A = Adjustment factor

B = Net weight shown on delivery ticket

C = Net weight determined from independent weight check

The adjustment factor will be applied as follows:

Adjusted Net Weight = $A \times Delivery Ticket Net Weight$

The adjustment factor will be imposed until the cause of the deficient weight is identified and corrected by the Contractor to the satisfaction of the Engineer. If the cause of the deficient weight is not identified and corrected within seven (7) calendar days, the source shall cease delivery of all materials to all contracts containing this Special Provision for which the basis of payment is by weight.

Should the Contractor elect to challenge the results of the independent weight check, the Engineer will continue to document the weight of material for which the adjustment factor would be applied. However, provided the Contractor furnishes the Engineer with written documentation that the source scale has been calibrated within seven (7) calendar days after the date of the independent weight check, adjustments in the weight of material paid for will not be applied unless the scale calibration demonstrates that the source scale was not within the specified Department of Agriculture tolerance.

At the Contractor's option, the vehicle may be weighed on a second independent Department of Agriculture certified scale to verify the accuracy of the scale used for the independent weight check.

80048

WORK ZONE TRAFFIC CONTROL DEVICES (BDE)

Effective: January 1, 2003 Revised: April 2, 2004

Add the following to Article 702.01 of the Standard Specifications:

"All devices and combinations of devices shall meet the requirements of the National Cooperative Highway Research Program (NCHRP) Report 350 for their respective categories. The categories are as follows:

Category 1 includes small, lightweight, channelizing and delineating devices that have been in common use for many years and are known to be crashworthy by crash testing of similar devices or years of demonstrable safe performance. These include cones, tubular markers, flexible delineators and plastic drums with no attachments. Category 1 devices shall be crash tested and accepted or may be self-certified by the manufacturer.

Category 2 includes devices that are not expected to produce significant vehicular velocity change but may otherwise be hazardous. These include drums and vertical panels with lights, barricades and portable sign supports. Category 2 devices shall be crash tested and accepted for Test Level 3.

Category 3 includes devices that are expected to cause significant velocity changes or other potentially harmful reactions to impacting vehicles. These include crash cushions, truck mounted attenuators and other devices not meeting the definitions of Category 1 or 2. Category 3 devices shall be crash tested and accepted for Test Level 3.

Category 4 includes portable or trailer-mounted devices such as arrow boards, changeable message signs, temporary traffic signals and area lighting supports. Currently, there is no implementation date set for this category and it is exempt from the NCHRP 350 compliance requirement.

The Contractor shall provide a manufacturer's self-certification letter for each Category 1 device and an FHWA acceptance letter for each Category 2 and Category 3 device used on the contract. The letters shall state the device meets the NCHRP 350 requirements for its respective category and test level, and shall include a detail drawing of the device."

Delete the third, fourth and fifth paragraphs of Article 702.03(b) of the Standard Specifications.

Delete the third sentence of the first paragraph of Article 702.03(c) of the Standard Specifications.

Revise the first sentence of the first paragraph of Article 702.03(e) of the Standard Specifications to read:

"Drums shall be nonmetallic and have alternating reflectorized Type AA or Type AP fluorescent orange and reflectorized white horizontal, circumferential stripes."

Add the following to Article 702.03 of the Standard Specifications:

"(h) Vertical Barricades. Vertical barricades may be used in lieu of cones, drums or Type II barricades to channelize traffic."

Delete the fourth paragraph of Article 702.05(a) of the Standard Specifications.

Revise the sixth paragraph of Article 702.05(a) of the Standard Specifications to read:

"When the work operations exceed four days, all signs shall be post mounted unless the signs are located on the pavement or define a moving or intermittent operation. When approved by the Engineer, a temporary sign stand may be used to support a sign at 1.2 m (5 ft) minimum where posts are impractical. Longitudinal dimensions shown on the plans for the placement of signs may be increased up to 30 m (100 ft) to avoid obstacles, hazards or to improve sight distance, when approved by the Engineer. "ROAD CONSTRUCTION AHEAD" signs will also be required on side roads located within the limits of the mainline "ROAD CONSTRUCTION AHEAD" signs."

Delete all references to "Type 1A barricades" and "wing barricades" throughout Section 702 of the Standard Specifications.

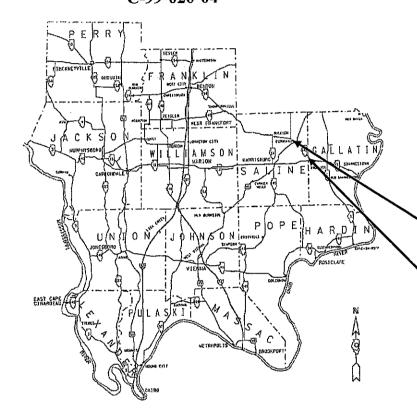
80097

WORKING DAYS (BDE)

Effective: January 1, 2002

The Contractor shall complete the work within 15 working days.

STATE OF ILLINOIS DEPARTMENT OF TRANSPORTATION DIVISION OF HIGHWAYS PLANS FOR PROPOSED HIGHWAY F.A.P 776 (ILL. 142) D-9 CONT MAINT FY 04-12 SALINE & GALLATIN COUNTIES C-99-020-04



F, AP 776 (ILL. 142) D-9 CONT MAINT FY 04-12 SALINE/GALLATIN CO. CONTRACT # 98861 SHEET 1 OF 21



LOCATION OF SECTION INDICATED THUS:

LOCATION #1

 $\mathcal{F}, \mathcal{A}, \mathcal{P}, \mathcal{F}, \mathcal{A}, \mathcal{P}, \mathcal{F}, \mathcal{A}, \mathcal{P}, \mathcal{F}, \mathcal{F}$

LOCATION #2

f = A + P = 776 (ILL. 142) Sta. 210+07 to Sta. 267+00 BK = Sta. 267 +15.4 AH to Sta. 297+96.3 BK = Sta. 298+00 AH to Sta. 315+67

FOR SIGNATURE SHEET, SEE SHEET NO. 2 FOR INDEX OF SHEETS/ STANDARDS, SEE SHEET NO. 3 FOR GENERAL NOTES, SEE SHEET NO. 4 FOR MIX DESIGN, SEE SHEET NO. 5 FOR SUMMARY OF QUANTITIES, SEE SHEET NO. 6 AND NO. 7

TOWNSHIPS: ELDORADO & EQUALITY

NET LENGTH OF PROJECT: 15,380.9 FEET (2.91 Miles) GROSS LENGTH OF PROJECT: 15,380.9 FEET (2.91 Miles)

CONTRACT NO. 98861

T	RAFFIC DA'	ГА
EAL	<i>0</i> 776 (ILL. 1	42)
	LOCATION a	
	(2003)	(2024)
PC=	7,900	9,740
SU=	400	495
MU=	200	245
ADT=	8,500	10,480
	0 776 (ILL. 1	
	LOCATION i	# 2 .
	(2003)	(2024)
PC=	2,700	3,325
SU=	650	800
MU=	1,400	1,725
ADT=	4,750	5,850

FA 776 (ILL. 142) D-9 CONT MAINT FY 04-12 SALINE/GALLATIN CO. CONTRACT # 98861 SHEET 2 OF 21

SIGNATURE SHEET

م ب ب ب ب

0.

	STATE OF ILLINOIS DEPARTMENT OF TRANSPORTATION DIVISION OF HIGHWAYS
SUBMITTED	February 6 20 04
	DISTRICT ENGINEER
PREPARED BY:	One Blanciewics DISTRICT STUDIES & PLANS ENGINEER
EXAMINED BY:	James Javis Men pistrict LAND ACQUISTION ENGINEER
EXAMINED BY:	DISTRICT PROGRAM DEVELOPMENT ENGINEER
EXAMINED BY:	DISTRICT OPERATIONS ENGINEER
EXAMINED BY:	DISTRICT CONSTRUCTION ENGINEER
EXAMINED BY:	Bruce w Puebles DISTRICT MATERIALS ENGINEER
EXAMINED BY:	DISTRICT PROJECT IMPLEMENTATION ENGINEER

FA 776 (ILL. 142) D-9 CONT MAINT FY 04-12 SALINE/GALLATIN CO. CONTRACT # 98861 SHEET 3 OF 21

INDEX OF SHEETS

SHEET NO.

ر ر ۱۹۹۰ - ۱۹۹۹ ۱۹۹۰ - ۱۹۹۹ - ۱۹۹۹ - ۱۹۹۹ - ۱۹۹۹ - ۱۹۹۹ - ۱۹۹۹ - ۱۹۹۹ - ۱۹۹۹ - ۱۹۹۹ - ۱۹۹۹ - ۱۹۹۹ - ۱۹۹۹ - ۱۹۹۹ - ۱۹

2

DESCRIPTION

1	COVER SHEET
2	SIGNATURE SHEET
3 [.]	INDEX OF SHEETS & STANDARDS
4	GENERAL NOTES
5	MIX DESIGN
6	RESURFACING SCHEDULE
7-9	SUMMARY OF QUANTITIES
10	LOCATION #1 MAP
11	LOCATION #2 MAP
12	PAVEMENT MARKING SCHEDULE
13	PAVEMENT PATCHING SCHEDULE
14-16	LOCATION #1 TYPICAL SECTIONS
17-18	LOCATION #2 TYPICAL SECTIONS
19	TEMPORARY BITUMINOUS CONCRETE TRANSITIONS DETAIL
20	"ROUGH GROOVED SURFACE" SIGN DETAIL
21	"UNEVEN PAVEMENT" SIGN DETAIL

STANDARDS

442201-01	701301-01	702001-03
701011	701306	780001-01
701201-01	701311-02	

FA 776 (ILL. 142) D9 CONT MAINT FY 04-12 SALINE/GALLATIN CO. CONTRACT # 98861 SHEET 4 OF 21

GENERAL NOTES

THE THICKNESS OF BITUMINOUS MIXTURE SHOWN ON THE PLANS IS THE NOMINAL THICKNESS. DEVIATIONS FROM THE NOMINAL THICKNESS WILL BE PERMITTED WHEN SUCH DEVIATIONS OCCUR DUE TO IRREGULARITIES IN THE EXISTING SURFACE OR BASE ON WHICH THE BITUMINOUS MIXTURE IS PLACED.

FACTORS USED FOR ESTIMATING PLAN QUANTITIES ARE AS FOLLOWS AND SHALL NOT BE USED FOR THE BASIS OF FINAL QUANTITIES:

ALL BITUMINOUS CONCRETE	2.016 TONS/CU.YD.
ALL AGGREGATE	2.05 TONS/CU.YD.
BITUMINOUS MATERIALS: ON PAVEMENT	0.09 GAL./SQ.YD.
AGGREGATE (PRIME COAT)	0.0015 TONS/SQ.YD.

UNLESS OTHERWISE DIRECTED BY THE ENGINEER, BITUMINOUS RESURFACING SHALL BE PLACED IN A SEQUENCE THAT WILL MINIMIZE THE TIME THE CENTERLINE EDGE IS EXPOSED TO TRAFFIC. WHEN AT THE END OF A DAY'S OPERATION THE EXPOSED CENTERLINE EDGE IS GREATER THAN 2,000 FT., THE CONTRACTOR SHALL BE REQUIRED TO PAVE IN THE ADJACENT LANE ON THE FOLLOWING WORK DAY. PRIOR TO WINTER SHUTDOWN, RESURFACING ON ADJACENT LANES IS TO BE BROUGHT UP TO THE SAME ELEVATION.

THE QUANTITY OF SHORT TERM PAVEMENT MARKING SHOWN IN THE PLANS IS BASED ON ONE APPLICATION EACH FOR THE BITUMINOUS SURFACE REMOVAL AND BITUMINOUS SURFACE COURSE.

ATTAINMENT OF PROPER CROWN OR SUPERELEVATION SHALL BE FULLY ACCOMPLISHED WITH THE BITUMINOUS SURFACE REMOVAL. THERE ARE NO SUPERELEVATED CURVES AT LOCATION #1 OR LOCATION #2.

RECLAIMED ASPHALT PAVEMENT (RAP) WILL NOT BE ALLOWED FOR USE AS AGGREGATE IN AGGREGATE SHOULDERS TYPE "B".

THE CONTRACTOR SHALL STAMP STATIONING IN THE BITUMINOUS SURFACE AT 300 FT. INTERVALS ALTERNATING SIDES ON THE OUTSIDE EDGE OF PAVEMENT AND AS DIRECTED BY THE ENGINEER. THE STATION SYMBOL STAMPS USED SHALL BE FURNISHED BY THE CONTRACTOR. THEY SHALL BE 5 1/2 IN. TALL OF A DESIGN APPROVED BY THE ENGINEER, AND SHALL REMAIN THE PROPERTY OF THE CONTRACTOR.

THE MATERIAL TRANSFER DEVICE WILL BE USED IN LOCATION #2 SALINE & GALLATIN COUNTIES ONLY.

QUANTITIES SHOWN IN THE PLANS FOR STRIP REFLECTIVE CRACK CONTROL ARE ESTIMATES FOR THE CENTERLINE OF LOCATION #1 ONLY. THE ACTUAL AMOUNT OF STRIP REFLECTIVE CRACK CONTROL REQUIRED SHALL BE DETERMINED BY THE ENGINEER.

QUANTITIES SHOWN IN THE PLANS FOR PATCHING ARE ESTIMATES. THE ACTUAL AMOUNT OF PATCHING REQUIRED SHALL BE DETERMINED BY THE ENGINEER.

THERE ARE NO AVAILABLE WASTE SITES IN THIS PROJECT LOCATION.

A TEST STRIP WILL NOT BE REQUIRED FOR THE SURFACE MIX.

THERE ARE NO COMMITMENTS.

٠.

FA 776 (ILL. 142) D-9 CONT MAINT FY 04-12 SALINE/GALLATIN CO. CONTRACT # 98861 SHEET 5 OF 21

MIX DESIGN

· · ·

Location(s):	Bituminous Surface Course
Mixture Use(s)	Polymerized Bituminous Concrete Surface Course,
	Superpave, Mix "D", N90
AC/PG	SBS PG70-22
RAP% (Max):	0
Design Air Voids:	4.0%, 90 Gyration Superpave Design
Mixture Composition:	IL-9.5 mm or IL 12.5 mm
(Gradation Mixture)	
Friction Aggregate:	D Surface

Location(s):	Pavement Patching
Mixture Use(s)	Bituminous Concrete Binder Course,
	Superpave, N90, IL. 19.0
AC/PG	PG64-22
RAP% (Max):	10
Design Air Voids:	4.0%, 90 Gyration Superpave Design
Mixture Composition:	IL-19.0
(Gradation Mixture)	
Friction Aggregate:	None

FA 776 (ILL. 142) D-9 CONT MAINT FY 04-12 SALINE/GALLATIN CO. **CONTRACT # 98861** SHEET 6 OF 21

RESURFACING SCHEDULE

× . • •

· • • •

				AVG		
	LENGTH	WIDTH	AREA	DEPTH	<u>VOLUME</u>	
LOCATION	(FEET)	(FEET)	(SQ YD)	(INCH)	(CU YD)	TONS
LOCATION #1			4. ····	· ·		
STA. 323+78 TO STA. 342+70	1892	24.6	5171.47	1.5	215.48	434.40
STA. 342+70 TO STA. 344+00	130	29.6	427.56	1.5	17.81	35.91
STA. 344+00 TO STA. 344+50	50	31	172.22	1.5	7.18	14.47
STA. 344+50 TO STA. 345+00	50	35.3	196.11	1.5	8.17	16.47
STA. 345+00 TO STA. 345+50	50	30.6	170.00	1:5	7.08	14.28
STA, 345+50 TO STA, 346+00	50	25	138.89	1.5	5.79	<u>11.67</u>
STA. 346+00 TO STA. 357+00	1100	24	2933.33	1.5	122.22	246.40
STA. 357+00 TO STA. 365+20	820	29	2642.22	1.5	110.09	221.95
STA. 365+20 TO STA. 366+78.5 BK =	158.5	29	510.72	1.5	21.28	42.90 -
STA. 0+00 AH TO STA. 3+08.5	308.5	29	994.06	1.5	41.42	83.50
STA. 3+08.5 TO STA. 5+39.5	231	25.5	654.50	1.5	27.27	54.98
		TOTAL I	OCATION #	SALINE (CO. (TON) =	1,176.93
· · · · · · · · · · · · · · · · · · ·						
LOCATION #2						
STA. 210+07 TO STA. 254+30	4423	13	6,388.78	1.5	266.20	536.66
		TOTAL	OCATION #2	2 SALINE (CO. (TON) =	536.66
					· · · · · · · · · · · · · · · · · · ·	
LOCATION #2						
STA. 254+30 TO STA. 267+00 BK =	1270	13	1,834.44	1.5	76.44	154.09
STA. 267+15.4 AH TO STA. 297+96.3 BK =	3080.9	13	4,450.19	1.5	185.42	373.82
STA. 298+00 AH TO STA. 314+83	1683	13	2,431.00	1.5	101.29	204.20
STA. 314+83 TO STA. 315+67	84	20	186.67	1.5	7.78	15.68
		TOTAL LO	DCATION #2	GALLATIN	I CO. (TON) =	747.79

TON 1,177 TOTAL LOCATION #1 SALINE CO. =

TOTAL LOCATION #2 SALINE CO. = 537 TON TON

748 TOTAL LOCATION #2 GALLATIN CO. =

TON TOTAL = 2,462

.

SUMMARY OF QUANTITIES

۰ ر • • •

				SALINE CO.	GALLATIN CO.
CODE NUMBER	ITEM DESCRIPTION	UNIT	TOTAL QUANTITY	RURAL 100 % STATE	RURAL 100 % STATE
	CONSTRUCTION TYPE CODE		1000	1000	1000
40600100	BITUMINOUS MATERIALS (PRIME COAT)	GAL	2,638	1,836	802
40600300	AGGREGATE (PRIME COAT)	TON	44	31	13
40600990	TEMPORARY RAMP	SQ YD	44	35	5
4400006	BITUMINOUS SURFACE REMOVAL - 1 1/2"	SQ YD	29,303	20,400	8,903
44200140	PAVEMENT PATCHING, TYPE I, 12 INCH	SQ YD	4	0	4
44200144	PAVEMENT PATCHING, TYPE II, 12 INCH	SQ YD	414	0	414
44200148	PAVEMENT PATCHING, TYPE III, 12 INCH	SQ YD	88	0	88
44200176	PAVEMENT PATCHING. TYPE I. 15 INCH	sq YD	27	27	0
44200180	PATCHING. TYPE II.	sq Yb	199	199	0
44200184	YPE III.	sq YD	16	16	0
44200186	 	sq YD	124	124	0
44300200					
	TREATMENT	FOOT	1,000	1,000	0
48101200	AGGREGATE SHOLIL DER TYPE R	TON	2	2	C
					•
60255500	MANHOLES TO BE ADJUSTED	EACH	9	9	0

FA 776 (ILL. 142) D-9 CONT MAINT FY 04-12 SALINE/GALLATIN CO. CONTRACT # 98861 SHEET 7 OF 21

SUMMARY OF QUANTITIES

د این در بار ب

* * * *

	L					SALINE CO	
CODE TERM DESCRIPTION UNIT TOTAL RURAL NUMBER CONSTRUCTION TYPE CODE MO 000 000 000 60266600 VALVE BOXES TO BE ADJUSTED EACH 7 7 7 60266600 VALVE BOXES TO BE ADJUSTED EACH 7 7 7 60266600 VALVE BOXES TO BE ADJUSTED EACH 7 7 7 60266600 VALVE BOXES TO BE ADJUSTED EACH 7 7 7 6010450 TRAFFIC CONTROL AND PROTECTION, LSUM 1 0.5 7 70100450 TRAFFIC CONTROL AND PROTECTION, LSUM 1 0.5 7 70300100 SHORT-TERM PAVEMENT MARKING LSUM 1 0.5 7 70300100 SHORT-TERM PAVEMENT MARKING FOOT 2,797 1685 7 70300100 SHORT-TERM PAVEMENT MARKING COT 2,797 1685 7 70300200 TEMPORARY PAVEMENT MARKING FOOT 2,797 1685 7						SALINE CO.	GALLATIN CU.
NUMBER TEM DESCRIPTION UNIT QUANTITY T00° ×SIALE 60266600 VALVE BOXES TO BE ADJUSTED EACH 7 7 7 67100100 MOBILIZATION TOTO 1000 1000 1000 70100450 TRAFFIC CONTROL AND PROTECTION, LSUM 1 0.5 70300100 SHORT-TERM PAVEMENT MARKING LSUM 1 0.5 70300100 SHORT-TERM PAVEMENT MARKING FOOT 2,797 1685 70300100 SHORT-TERM PAVEMENT MARKING FOOT 2,797 1685 70300220 TEMPORARY PAVEMENT MARKING FOOT 2,797 1685 70300100 SHORT-TERM PAVEMENT MARKING FOOT 2,797 1685 70300100 SHORT-TERM PAVEMENT MARKING FOOT 2,797 1685	_	CODE			TOTAL	RURAL	RURAL
CONSTRUCTION TYPE CODE 000 000 000 62766600 VALVE BOXES TO BE ADJUSTED EACH 7 7 67100106 MOBILIZATION LSUM 1 0.5 7 67100106 MOBILIZATION LSUM 1 0.5 7 70100450 TRAFFIC CONTROL AND PROTECTION, LSUM 1 0.5 7 70100450 TRAFFIC CONTROL AND PROTECTION, LSUM 1 0.5 7 70100450 TRAFFIC CONTROL AND PROTECTION, LSUM 1 0.5 7 70100450 TRAFFIC CONTROL AND PROTECTION, LSUM 1 0.5 7 70300100 SHORT-TERM PAVEMENT MARKING LSUM 1 0.5 7 70300200 TEMPORARY PAVEMENT MARKING - FOOT 2,797 1685 7 70300200 TEMPORARY PAVEMENT MARKING - FOOT 2,797 1685 7 70300200 TEMPORARY PAVEMENT MARKING - FOOT 2,797 1685 7 70300200 TEMPORARY PA		NUMBER	ITEM DESCRIPTION	UNIT	QUANTITY	100 % STATE	100 % SIAIE
60266600 VALVE BOXES TO BE ADJUSTED EACH 7 7 67100100 MOBILIZATION LSUM 1 0.5 7 70100450 TRAFFIC CONTROL AND PROTECTION, LSUM 1 0.5 7 70100450 TRAFFIC CONTROL AND PROTECTION, LSUM 1 0.5 7 70100450 TRAFFIC CONTROL AND PROTECTION, LSUM 1 0.5 7 70100450 TRAFFIC CONTROL AND PROTECTION, LSUM 1 0.5 7 70100450 TRAFFIC CONTROL AND PROTECTION, LSUM 1 0.5 7 70300100 SHORT-TERM PAVEMENT MARKING FOOT 2,797 16855 7 703002200 TEMPORARY PAVEMENT MARKING FOOT 2,797 16855 7 703002300 TEMPORARY PAVEMENT MARKING FOOT 2,797 16855 7 703002300 TEMPORARY PAVEMENT MARKING FOOT 2,797 16855 7 703002300 TEMPORARY PAVEMENT MARKING FOOT 2,44 4,277 <					1000	1000	1000
60266600 VALVE BOXES TO BE ADJUSTED EACH 7							
67100100 MOBILIZATION L SUM 1 0.5 70100450 TRAFFIC CONTROL AND PROTECTION, STANDARD 701201 L SUM 1 0.5 70100450 TRAFFIC CONTROL AND PROTECTION, STANDARD 701201 L SUM 1 0.5 70100460 TRAFFIC CONTROL AND PROTECTION, STANDARD 701306 L SUM 1 0.5 70300100 SHORT-TERM PAVEMENT MARKING FOOT 2,797 1685 70300220 TEMPORARY PAVEMENT MARKING FOOT 2,49 2,4 70301000 WORK ZONE PAVEMENT MARKING FOOT 2,4 2,4 70301000 WORK ZONE PAVEMENT MARKING FOOT 2,4 2,4		60266600	BE	EACH	7	7	0
67100100 MOBILIZATION L SUM 1 0.5 70100450 TRAFFIC CONTROL AND PROTECTION, L SUM 1 0.5 70100450 TRAFFIC CONTROL AND PROTECTION, L SUM 1 0.5 70100450 TRAFFIC CONTROL AND PROTECTION, L SUM 1 0.5 70100450 TRAFFIC CONTROL AND PROTECTION, L SUM 1 0.5 70300100 SHORT-TERM PAVEMENT MARKING FOOT 2,797 1685 70300200 TEMPORARY PAVEMENT MARKING FOOT 2,709 10852 70300200 TEMPORARY PAVEMENT MARKING FOOT 2,709 10852 70300200 TEMPORARY PAVEMENT MARKING FOOT 2,709 10852 70301000 WORK ZONE PAVEMENT MARKING FOOT 24 24 70301000 WORK ZONE PAVEMENT MARKING SQ FT 8,684 4227 70301000 WORK ZONE PAVEMENT MARKING SQ FT 8,684 4227 70301000 WORK ZONE PAVEMENT MARKING - LINE 4" SQ FT 24 78001110							
70100450 TRAFFIC CONTROL AND PROTECTION, STANDARD 701201 LSUM 1 0.5 70100460 TRAFFIC CONTROL AND PROTECTION, STANDARD 701306 LSUM 1 0.5 70100460 TRAFFIC CONTROL AND PROTECTION, STANDARD 701306 LSUM 1 0.5 70300100 SHORT-TERM PAVEMENT MARKING FOOT 2,797 1685 70300220 TEMPORARY PAVEMENT MARKING FOOT 2,797 1685 70300220 TEMPORARY PAVEMENT MARKING FOOT 2,797 1685 70300220 TEMPORARY PAVEMENT MARKING FOOT 2,7109 10852 70300280 TEMPORARY PAVEMENT MARKING FOOT 2,44 2,4 70301000 WORK ZONE PAVEMENT MARKING FOOT 2,4 2		67100100	MOBILIZATION	L SUM	~	0.5	0.5
70100450 TRAFFIC CONTROL AND PROTECTION, STANDARD 701201 LSUM 1 0.5 70100460 TRAFFIC CONTROL AND PROTECTION, STANDARD 701306 LSUM 1 0.5 70100460 TRAFFIC CONTROL AND PROTECTION, STANDARD 701306 LSUM 1 0.5 70300100 SHORT-TERM PAVEMENT MARKING FOOT 2,797 1685 70300200 TEMPORARY PAVEMENT MARKING FOOT 2,797 1685 70300200 TEMPORARY PAVEMENT MARKING FOOT 2,797 1685 70300200 TEMPORARY PAVEMENT MARKING FOOT 23,109 10852 70300200 TEMPORARY PAVEMENT MARKING FOOT 23,109 10852 70300200 TEMPORARY PAVEMENT MARKING FOOT 23,109 10852 70301000 WORK ZONE PAVEMENT MARKING Z4 24 24 70301010 WORK ZONE PAVEMENT MARKING S0,FT 8,684 4227 70301010 WORK ZONE PAVEMENT MARKING S0,FT 8,684 4227 70301110 PANT PAVEMENT MARKING - LINE 4" FOOT 23,1		ļ					
STANDARD 701201 LSUM 0.5 70100460 TRAFFIC CONTROL AND PROTECTION, LSUM 0.5 70100460 TRAFFIC CONTROL AND PROTECTION, LSUM 0.5 70300100 STANDARD 701306 LSUM 0.5 1685 70300100 SHORT-TERM PAVEMENT MARKING FOOT 2,797 1685 1 70300200 TEMPORARY PAVEMENT MARKING FOOT 2,7109 10852 1 70300200 TEMPORARY PAVEMENT MARKING FOOT 23,109 10852 1 70300200 TEMPORARY PAVEMENT MARKING FOOT 23,109 10852 1 70300200 TEMPORARY PAVEMENT MARKING FOOT 24 24 24 70301000 WORK ZONE PAVEMENT MARKING SQ FT 8,684 4227 1 70301000 WORK ZONE PAVEMENT MARKING FOOT 23,109 10852 1 1 70301100 WORK ZONE PAVEMENT MARKING FOOT 23,109 10852 1 1 1 1 70301100 WORK ZONE PAVEMENT MARKING FOOT 23,109 10852 1 1		70100450					
70100460 TRAFFIC CONTROL AND PROTECTION, STANDARD 701306 L SUM 1 0.5 70300100 STANDARD 701306 L SUM 1 0.5 70300100 SHORT-TERM PAVEMENT MARKING FOOT 2,797 1685 70300200 TEMPORARY PAVEMENT MARKING FOOT 2,7109 10852 70300230 TEMPORARY PAVEMENT MARKING FOOT 23,109 10852 70300230 TEMPORARY PAVEMENT MARKING FOOT 23,109 10852 70300230 TEMPORARY PAVEMENT MARKING FOOT 24 24 70300100 WORK ZONE PAVEMENT MARKING FOOT 24 24 70301000 WORK ZONE PAVEMENT MARKING FOOT 23,109 10852 70301100 WORK ZONE PAVEMENT MARKING FOOT 23,109 10852 70301100 WORK ZONE PAVEMENT MARKING FOOT 23,109 10852 78001110 PANT PAVEMENT MARKING LINE 4" FOOT 23,109 108			STANDARD 701201		4	0.5	0.5
70100460 TRAFFIC CONTROL AND PROTECTION, STANDARD 701306 L SUM 1 0.5 70300100 SHORT-TERM PAVEMENT MARKING FOOT 2,797 1685 1 70300200 SHORT-TERM PAVEMENT MARKING FOOT 2,797 1685 1 70300220 TEMPORARY PAVEMENT MARKING FOOT 2,797 1685 1 70300220 TEMPORARY PAVEMENT MARKING FOOT 2,709 10852 1 70300280 TEMPORARY PAVEMENT MARKING FOOT 23,109 10852 1 70300280 TEMPORARY PAVEMENT MARKING FOOT 24 24 1 70301000 WORK ZONE PAVEMENT MARKING FOOT 24 24 1 70301000 WORK ZONE PAVEMENT MARKING SQFT 8,684 4227 1 70301000 WORK ZONE PAVEMENT MARKING SQFT 8,684 4227 1 70301000 WORK ZONE PAVEMENT MARKING SQFT 8,684 4227 1 70301100 WORK ZONE PAVEMENT MARKING SQFT 8,684							
STANDARD 701306 L SUM 1 0.5 0.5 70300100 SHORT-TERM PAVEMENT MARKING FOOT 2,797 1685 70300200 TEMPORARY PAVEMENT MARKING FOOT 2,797 1685 70300220 TEMPORARY PAVEMENT MARKING FOOT 2,797 1685 70300220 TEMPORARY PAVEMENT MARKING FOOT 23,109 10852 70300280 TEMPORARY PAVEMENT MARKING FOOT 23,109 10852 70300280 TEMPORARY PAVEMENT MARKING FOOT 23,109 10852 70301000 WORK ZONE PAVEMENT MARKING FOOT 24 24 70301000 WORK ZONE PAVEMENT MARKING FOOT 24 24 70301000 WORK ZONE PAVEMENT MARKING FOOT 23,109 10852 70301000 WORK ZONE PAVEMENT MARKING SQ FT 8,684 4227 70301000 WORK ZONE PAVEMENT MARKING SQ FT 8,684 4227 70301110 PINT PAVEMENT MARKING SQ FT 8,684 4227 78001150 PANT FOOT 23,109 10852 78001150		70100460	TRAFFIC CONTROL AND PROTECTION,				
70300100 SHORT-TERM PAVEMENT MARKING FOOT 2,797 1685 70300220 TEMPORARY PAVEMENT MARKING - FOOT 2,797 1685 70300220 TEMPORARY PAVEMENT MARKING - FOOT 23,109 10852 70300220 TEMPORARY PAVEMENT MARKING - FOOT 23,109 10852 70300280 TEMPORARY PAVEMENT MARKING - FOOT 23,109 10852 70300280 TEMPORARY PAVEMENT MARKING - FOOT 24 24 70301000 WORK ZONE PAVEMENT MARKING - FOOT 24 24 70301100 WORK ZONE PAVEMENT MARKING - FOOT 24 24 70301100 WORK ZONE PAVEMENT MARKING - SG FT 8,684 4227 70301110 PANT PAVEMENT MARKING - LINE 4" FOOT 23,109 10852 78001110 PAINT PAVEMENT MARKING - LINE 4" FOOT 24 24 78001150 PANT PAVEMENT MARKING - LINE 4" FOOT 23,109 10852 78001150 PAINT PAVEMENT MARKING - LINE 4" FOOT 24 24 78001150 PAINT PAVEMENT MARKING - LINE 4" FOOT			STANDARD 701306	L SUM	L	0.5	0.5
70300100 SHORT-TERM PAVEMENT MARKING FOOT 2,797 1685 1685 70300220 TEMPORARY PAVEMENT MARKING FOOT 23,109 10852 1 70300220 TEMPORARY PAVEMENT MARKING FOOT 23,109 10852 1 70300280 TEMPORARY PAVEMENT MARKING FOOT 23,109 10852 1 70300280 TEMPORARY PAVEMENT MARKING FOOT 24 24 1 70301000 WORK ZONE PAVEMENT MARKING FOOT 24 24 1 70301000 WORK ZONE PAVEMENT MARKING FOOT 24 24 1 70301000 WORK ZONE PAVEMENT MARKING FOOT 24 24 1 70301100 WORK ZONE PAVEMENT MARKING SQ FT 8,684 4227 1 70301110 PAINT PAVEMENT MARKING - LINE 4" FOOT 23,109 10852 1 78001110 PAINT PAVEMENT MARKING - LINE 24" FOOT 24 24 1 78001150 PAINT PAVEMENT MARKING - LINE 24" FOOT <t< td=""><td></td><td></td><td></td><td></td><td></td><td></td><td>-</td></t<>							-
70300220 TEMPORARY PAVEMENT MARKING - FOOT 23,109 10852 LINE 4" LINE 4" FOOT 23,109 10852 70300280 TEMPORARY PAVEMENT MARKING - FOOT 23,109 10852 70300280 TEMPORARY PAVEMENT MARKING - FOOT 23,109 10852 70301000 WORK ZONE PAVEMENT MARKING - FOOT 24 24 70301000 WORK ZONE PAVEMENT MARKING SQ FT 8,684 4227 70301100 WORK ZONE PAVEMENT MARKING SQ FT 8,684 4227 78001110 PAINT PAVEMENT MARKING - LINE 4" FOOT 23,109 10852 78001150 PAINT PAVEMENT MARKING - LINE 24" FOOT 24 24 78001150 PAINT PAVEMENT MARKING - LINE 24" FOOT 24 24 78001150 PAINT PAVEMENT MARKING - LINE 24" FOOT 24 24 78001150 PAINT PAVEMENT MARKING - LINE 24" FOOT 24 24 78001150 PAINT PAVEMENT FINE 24" FOOT 24 24		70300100	!.	FOOT	2,797	1685	1,112
70300220 TEMPORARY PAVEMENT MARKING - FOOT 23,109 10852 1016 LINE 4" FOOT 23,109 10852 1 70300280 TEMPORARY PAVEMENT MARKING - FOOT 23,109 10852 1 70300280 TEMPORARY PAVEMENT MARKING - FOOT 24 24 24 70301000 WORK ZONE PAVEMENT MARKING FOOT 24 24 24 70301000 WORK ZONE PAVEMENT MARKING REMOVAL 8,684 4227 1 70301100 WORK ZONE PAVEMENT MARKING SQ FT 8,684 4227 1 78001110 PAINT PAVEMENT MARKING - LINE 4" FOOT 23,109 10852 1 78001150 PAINT PAVEMENT MARKING - LINE 24" FOOT 23,109 10852 1 78001150 PAINT PAVEMENT MARKING - LINE 24" FOOT 24 24 1 78001150 PAINT PAVEMENT MARKING - LINE 24" FOOT 24 24 1 78001150 PAINT PAVEMENT MARKING - LINE 24" FOOT 24							
LINE 4" FOOT 23,109 10852 70300280 TEMPORARY PAVEMENT MARKING - FOOT 23,109 10852 70300280 TEMPORARY PAVEMENT MARKING - FOOT 23,109 10852 70301000 WORK ZONE PAVEMENT MARKING FOOT 24 24 70301000 WORK ZONE PAVEMENT MARKING SQ FT 8,684 4227 70301100 PANENT MARKING - LINE 4" FOOT 23,109 10852 78001110 PAINT PAVEMENT MARKING - LINE 24" FOOT 23,109 10852 78001150 PAINT PAVEMENT MARKING - LINE 24" FOOT 23,109 10852 78001150 PAINT PAVEMENT MARKING - LINE 24" FOOT 24 24 78001150 PAINT PAVEMENT MARKING - LINE 24" FOOT 24 24 78001150 PAINT PAVEMENT MARKING - LINE 24" FOOT 24 24 78001150 PAINT PAVEMENT MARKING - LINE 24" FOOT 24 24 78001150 PAINT PAVEMENT MARKING - LINE 24" FOOT 24 24 78001150 PAINT PAVEMENT FOOT 24 24 24 <td></td> <td>70300220</td> <td>- 1</td> <td></td> <td></td> <td></td> <td></td>		70300220	- 1				
70300280 TEMPORARY PAVEMENT MARKING - FOOT 24 24 70300280 TEMPORARY PAVEMENT MARKING - FOOT 24 24 70301000 WORK ZONE PAVEMENT MARKING FOOT 24 24 70301000 WORK ZONE PAVEMENT MARKING SQ FT 8,684 4227 70301100 WORK ZONE PAVEMENT MARKING - LINE 4" FOOT 23,109 10852 78001110 PAINT PAVEMENT MARKING - LINE 4" FOOT 23,109 10852 78001150 PAINT PAVEMENT MARKING - LINE 24" FOOT 24 24 7833002 RATEEO RETLECTEVE PAVEMENT FOOT 24 24 7833002 RATEEO RETLECTEVE PAVEMENT FOOT 24 24 7833002 RATEEO RETLECTEVE PAVEMENT FOOT 24 24 78001150 PARKER REAOVAL FOOT 24 24		-	LINE 4"	FOOT	23,109	10852	12,257
70300280 TEMPORARY PAVEMENT MARKING FOOT 24 24 70301000 LINE 24" FOOT 24 24 24 70301000 WORK ZONE PAVEMENT MARKING FOOT 24 24 24 70301000 WORK ZONE PAVEMENT MARKING SQ FT 8,684 4227 24 70301100 WORK ZONE PAVEMENT MARKING SQ FT 8,684 4227 24 78001110 PAINT PAVEMENT MARKING - LINE 4" FOOT 23,109 10852 24 78001150 PAINT PAVEMENT MARKING - LINE 24" FOOT 24 24 24 7833000 MARKER REM OVAL FACH rACH rACH 172 112							
LINE 24" EOOT 24 24 70301000 WORK ZONE PAVEMENT MARKING EOOT 24 24 70301000 WORK ZONE PAVEMENT MARKING SQFT 8,684 4227 70301100 PAINT PAVEMENT MARKING - LINE 4" FOOT 23,109 10852 78001150 PAINT PAVEMENT MARKING - LINE 4" FOOT 23,109 10852 78001150 PAINT PAVEMENT MARKING - LINE 24" FOOT 23,109 10852 78001150 PAINT PAVEMENT MARKING - LINE 24" FOOT 23,109 10852 78001150 PAINT PAVEMENT MARKING - LINE 24" FOOT 24 24 78001150 PAINT PAVEMENT MARKING - LINE 24" FOOT 24 24 7832000 RAFEL ECTIVE PAVEMENT EACH 192 112		70300280					
70301000WORK ZONE PAVEMENT MARKINGSQ FT8,684422778001110REMOVALSQ FT8,684422778001110PAINT PAVEMENT MARKING - LINE 4"FOOT23,1091085278001150PAINT PAVEMENT MARKING - LINE 24"FOOT23,1091085278001150PAINT PAVEMENT MARKING - LINE 24"FOOT24247830000RATSED REFLECTIVE PAVEMENTEACH192112MARKER REAOVALMARKEACH192112			LINE 24"	FOOT	24	24	0
70301000WORK ZONE PAVEMENT MARKINGSQ FT8,684422778001110REMOVALSQ FT8,684422778001110PAINT PAVEMENT MARKING - LINE 4"FOOT23,1091085278001150PAINT PAVEMENT MARKING - LINE 24"FOOT242478001150PAINT PAVEMENT FAV EM ENTFOOT2424							
REMOVALSQFT8,684422778001110PAINT PAVEMENT MARKING - LINE 4"FOOT23,1091085278001150PAINT PAVEMENT MARKING - LINE 24"FOOT24247830200RATSED REFLECTIVE PAVEMENTFOOT24247830200RATSED REFLECTIVE PAVEMENTEACH192112MARKER REMOVALMARKEACH192112	j	70301000					
78001110 PAINT PAVEMENT MARKING - LINE 4" FOOT 23,109 10852 78001150 PAINT PAVEMENT MARKING - LINE 24" FOOT 24 24 7830200 RATSED REFLECTIVE PAVEMENT EACH 192 112 MARKER REMOVAL			REMOVAL	SQ FT	8,684	4227	4,457
78001110 PAINT PAVEMENT MARKING - LINE 4" FOOT 23,109 10852 78001150 PAINT PAVEMENT MARKING - LINE 24" FOOT 24 24 7830200 RATSED REFLECTIVE PAVEMENT EACH 192 112 MARKER REMOVAL				-			
78001150 PAINT PAVEMENT MARKING - LINE 24" FOOT 24 24 7830200 RATSED REFLECTIVE PAVEMENT EACH 1922 112 MARKER REMOVAL		78001110	ING - LINE	FOOT	23,109	10852	12,257
78001150 PAINT PAVEMENT MARKING - LINE 24" FOOT 24 24 7830200 RAISED REFLECTIVE PAVEMENT EACH 192 112 MARKER REMOVAL							
78300200 RAISED REFLECTIVE PAVEMENT EACH 192 112 MARKER REMOVAL		78001150		FOOT	24	24	0
MARKER REMOVAL		78300200	RAISED REFLECTIVE	EACH	192	211	80
		, I		4	·	1	•

FA 776 (ILL. 142) D-9 CONT MAINT FY 04-12 SALINE/GALLATIN CO. CONTRACT # 98861 SHEET 8 OF 21

SUMMARY OF QUANTITIES

۰. . .

×*** ,

				SALINE CO.	GALLATIN CO.
CODE			TOTAL	RURAL	RURAL
NUMBER	ITEM DESCRIPTION	UNIT	QUANTITY	100 % STATE	100 % STATE
	CONSTRUCTION TYPE CODE		1000	1000	1000
		į		r T	-
X0322729	X0322729 MATERIAL TRANSFER DEVICE	TON	1,285	0	1,285
			г.		
X4066528	POLYMERIZED BITUMINOUS CONCRETE				
	SURFACE COURSE, SUPERPAVE,				
	MIX "D", N90	TON	2,462	1,714	748

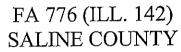
* Specialty Homs

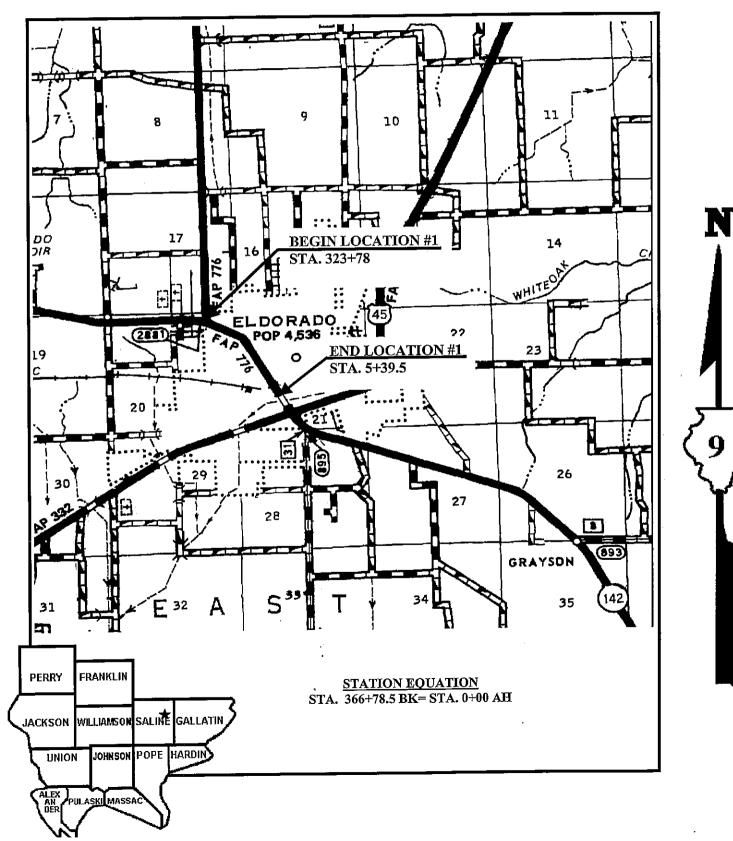
FA 776 (ILL. 142) D-9 CONT MAINT FY 04-12 SALINE/GALLATIN CO. CONTRACT # 98861 SHEET 9 OF 21

FA 776 (ILL. 142) D-9 CONT MAINT FY 04-12 SALINE/GALLATIN CO. CONTRACT # 98861 SHEET 10 OF 21

LOCATION #1 MAP

Ì



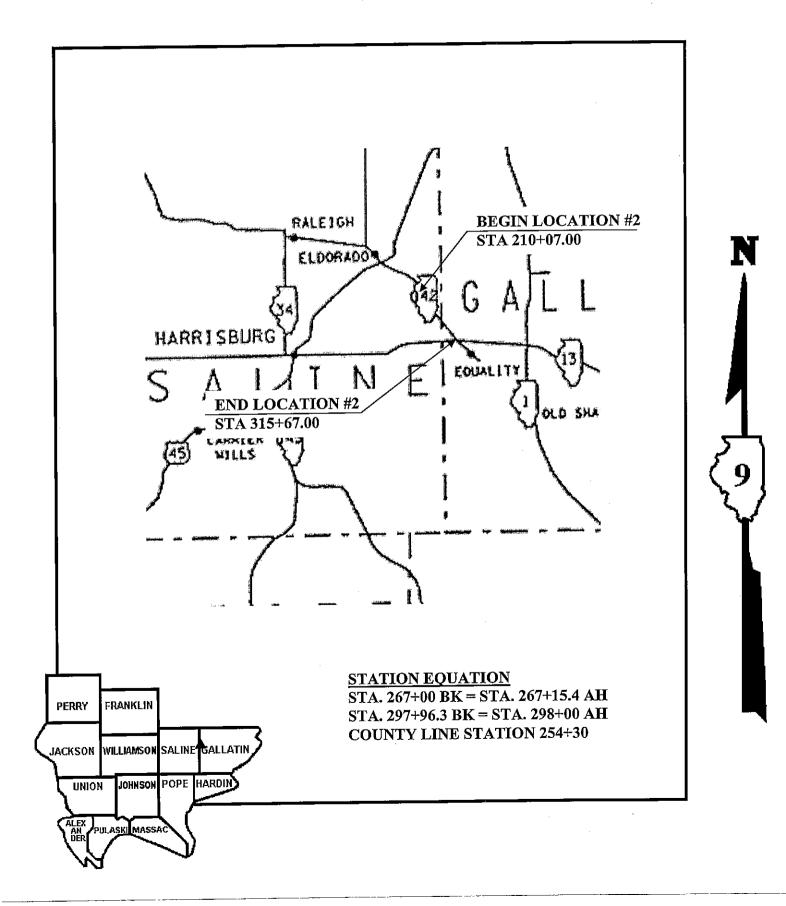


LOCATION #2 MAP

•

FA 776 (ILL. 142) D-9 CONT MAINT FY 04-12 SALINE/GALLATIN CO. CONTRACT # 98861 SHEET 11 OF 21

FA 776 (ILL. 142) SALINE/GALLATIN COUNTIES



PAVEMENT MARKING SCHEDULE

LICCATION LINE - 4" VELLOW LINE - 4" WHITE STATION TO STATION EIFT CENTER RIGHT SOLID STATION TO STATION ELET CENTER RIGHT SOLID FEET FEET FEET FEET FEET TO STA 324+18 40 A TO STA 324+18 40 A TO STA 324+18 525 13/25 39/ TO STA 324+48 963 97/75 39/ 254 TO STA 332+44 963 97/75 39/7 963 97/7 TO STA 356+55 47/7 14/425 963 97/7 963 963 TO STA 569+56 47/7 14/425 963 97/7 963 963 963 963 963 963 963 963 963 963 963 963 963 963 963 963 963 963								
Image: constraint of the state of			LIN	-4	NV.	LINE- 4" WHITE	LINE-24"	
FET FET FET CODNT FET CONNT FET CONNT FET CONNT FET S29-43 S2 13125 40 FET S29-43 FS2-44 FS2-44 <th cols<="" td=""><td>STA</td><td>LOCATION TION TO STATION</td><td>LEFT SOLID</td><td>CENTER DASHED</td><td>RIGHT</td><td>SOLID</td><td>WHITE</td></th>	<td>STA</td> <td>LOCATION TION TO STATION</td> <td>LEFT SOLID</td> <td>CENTER DASHED</td> <td>RIGHT</td> <td>SOLID</td> <td>WHITE</td>	STA	LOCATION TION TO STATION	LEFT SOLID	CENTER DASHED	RIGHT	SOLID	WHITE
LOCATION #1 SALINE COUNTY 233-78 LOCATION #1 SALINE COUNTY 233-78 TO 57.1 323-41 40 52.5 31.25 301 233-418 TO 57.1 323-41 55.25 31.25 301 52.4 52.5				FEET		FEET	FEET	
323+78 TO STA 324+18 40 40 324+18 TO STA 329+43 525 131.25 391 329+43 TO STA 332+44 525 131.25 391 329+43 TO STA 332+44 TO STA 332+44 Sto 329+43 TO STA 332+45 Sto 97.75 391 563 3250+55 TO STA 356+56 TO 367 14.25 963 963 345+98 TO STA 356+56 TO 517 356+56 563 63.50 63.50 63.50 63.50 97.55 963 97.55 963 963 97.55 963 97.55 963 963 97.50 963 963 97.50 963 963 97.50 963 97.50 97.50 97.50 97.50 97.50 97.50 97.50 97.50 97.50 97.50 97.50 97.50		LOCATION #	SALINE	OUNTY				
324+18 TO STA 329-443 52.5 131.25	STA. 323+78	STA.	40		40			
329-43 TO STA 322-44 TO STA 322-44 TO STA 323-44 TO STA 323-44 TO STA 323-44 TO STA 323-44 TO STA 323-45 Sta	STA. 324+18	STA.	525	131.25				
332+44 TO STA 36+55 391 391 335+35 TO STA 36+55 953 953 963 963 336+35 TO STA 365+56 457 114.25 963 963 345+98 TO STA 3695.5 RT 645 87.5 963 963 345+98 TO STA 3695.5 RT 645.8 BK = 405.8 BK 963 963 2+86.5 RT TO STA 349.6.5 LT 71.38 97.5 963.50 953.50 71.38 97.5 2+86.5 RT TO STA 3+39.5 RT 63.50 83.50 83.50 83.50 83.50 2+86.5 RT TO STA 3+39.5 RT 83.50 83.50 83.50 83.50 2+86.5 TON OF STATE ST. (LL. 142) & LOCUST ST. A.83.53 A.83.53 A.83.53 201407 TO STA SALINE COUNTY 4,82.3 215450 TO STA 2156.0 135.56 <td>STA. 329+43</td> <td>STA.</td> <td></td> <td>75.25</td> <td></td> <td></td> <td></td>	STA. 329+43	STA.		75.25				
336+35 TO STA 356+98 TO STA 356+98 TO STA 356+56 TO STA 366+78.5 BK = 457 114.25 963 <td>STA. 332+44</td> <td>STA.</td> <td></td> <td>97.75</td> <td>391</td> <td></td> <td></td>	STA. 332+44	STA.		97.75	391			
345-98 TO 57.4 350-55 TO 57.4 350-55 TO 14.25 A 300-05 TO STA 366-78.5 RT 457 14.25 405.88 A 0+00 AH TO STA 368-55 RT C 405.88 A 5.30-55 A 5.30-55 A 7.1.38 A A 0+00 AH TO STA 3+83.5 RT 6.3.50 A <td>STA. 336+35</td> <td>STA.</td> <td>963</td> <td></td> <td>963</td> <td></td> <td></td>	STA. 336+35	STA.	963		963			
350+55 TO STA 366+78.5 BK = 405.88<	STA. 345+98	STA.	457	114.25				
0+00 AH TO STA 2+85.5 RT T 138 1 2+85.5 RT TO STA 5+39.5 RT 63.50 P P 2+85.5 RT TO STA 5+39.5 RT 63.50 P P 0+00 AH TO STA 5+39.5 RT 63.50 P P 0+00 AH TO STA 5+39.5 RT B.100LUST ST R R R 3+08.5 LT TO STA 14.2 8.4 LOCUST ST A A A 215-50 TO STALINE COUNTY A A,823 A 216+50 TO STA 216+50 125 A,823 216+50 TO STA 216+10 A A,823 216+50 TO STA 216+10 A A,823 216+50 TO STA A A A 216+50 TO STA A A A 216-50 TO STA	STA. 350+55	STA. 366+78.5 BK	-	405.88				
2+66.5 RT TO STA 5+39.5 RT 63.50 63.50 63.50 0+00 AH TO STA 3+08.5 LT TO STA 3+08.5 LT P 3+08.5 LT TO STA 3+08.5 LT STA 3+08.5 LT P P 3+08.5 LT TO STA 5+39.5 RT ST 4,823 ST ERSECTION OF STATE ST (ILL 142) & LOCUST ST A,823 A,823 ERSECTION OF STATE ST (ILL 142) & LOCUST ST A,823 A,823 ERSECTION OF STATE ST (ILL 142) & LOCUST ST A,823 A,823 ERSECTION OF STATE ST LOCATION #Z SALINE COUNTY A,823 A,825 216+60 TO STA 220+60 126 135,75 216+50 TO STA 220+50 845 A,823 216+60 TO STA 220+50 845 A,85 216+60 TO STA 220+50 845 A,75 220+60 TO STA 286+75	STA. 0+00 AH	STA.		71.38				
0+00 AH TO STA 3+08.5 LT TO STA 3+08.5 LT TO STA 5+39.5 RT ST Stole Sto	STA. 2+85.5 RT	STA.		63.50		254		
3+08.5 LT TO STA 5+39.5 RT 9 9 ERSECTION OF STATE ST. (ILL. 142) & LOCUST ST. 120 8 9 ERSECTION OF STATE ST. (ILL. 142) & LOCUST ST. 4,823 TOTAL LOCATION #1 SALINE COUNTY 4,823 TOTAL LOCATION #1 SALINE COUNTY 4,823 216+60 TO STA. 216+60 135.75 216+60 TO STA. 216+60 125 216+60 TO STA. 220+50 845 216+60 TO STA. 254+30 845 216+75 TO STA. 254+30 845 216+60 TO STA. 254+30 845 216+15 H TO STA. 254+30 216+15 TO STA. 254+30 845 216+15 TO STA. 256+30 845 216+15 TO STA. 256+30 845 216+15 TO STA. 259+30 275 216+15 TO STA. 279+25 275 216+15 TO STA. 290+50 275 219+25 TO STO <td>STA. 0+00 AH</td> <td>STA.</td> <td></td> <td></td> <td></td> <td></td> <td></td>	STA. 0+00 AH	STA.						
ERSECTION OF STATE ST. (ILL. 142) & LOCUST ST. A ERSECTION OF STATE ST. (ILL. 142) & LOCUST ST. A.823 TOTAL LOCATION #1 SALINE COUNTY 4,823 TOTAL LOCATION #1 SALINE COUNTY 4,823 TOTAL LOCATION #1 SALINE COUNTY 4,823 216+60 TO 500 125 200-60 TO STA 216+60 135.75 215+60 TO STA 216+50 500 215+60 TO STA 2154-30 845 200-60 TO STA 254+30 845 254+30 TO STA 264+30 845 264+30 TO STA 264+30 845 27.15 TO STA 264+30 500 264+30 TO STA 264+30 845 264+30 TO STA 264+75 500 264+15 TO STA 264+75 27.5 268+25 TO STA 264+75 25 279+50 TO STA 27.5 1100 279+50 TO STA 264+75 25 209+50 TO STA 264+75 25 296+75 TO STA	STA. 3+08.5 LT	STA.				231		
ERSECTION OF STATE ST. (ILL. 142) & LOCUGT ST. 4,823 TOTAL LOCATION #1 SALINE COUNTY 4,823 TOTAL LOCATION #1 SALINE COUNTY 4,823 TOTAL LOCATION #1 SALINE COUNTY 4,823 210+07 TO STA 215+50 500 135.75 215+50 TO STA 215+50 500 125 215+50 TO STA 215+50 500 125 215+50 TO STA 220+50 500 135.75 215-50 TO STA 220+50 845 205 215-61 TO STA 220+10 845 205 2012ALLOCATION #2 SALINE COUNTY 4,823 4,823 4,823 215-61 TO STA 201 125 1100 215-150 TO STA 201-15 1 5,029 20141 TO STA 201-16 27.5 1100 219-155 TO STA 201-55 27.5 1100 219+50 TO STA 201-55 27.5 1100 219+50 TO STA 201-55 27.5 1100 219+50 TO STA 201-55 27.5 1100 <	N OF	Ŀ					12	
TOTAL LOCATION #1 SALINE COUNTY 4,823 TOTAL LOCATION #1 SALINE COUNTY 4,823 LOCATION #2 SALINE COUNTY 4,823 $210+07$ TO STA $215+50$ 500 125 20 $215+50$ TO STA $215+50$ 500 125 20 $215+50$ TO STA $220+50$ 500 125 20 $220+50$ TO STA $254+30$ 845 20 125 20 $220+50$ TO STA $267+00$ BK 317.5 $6,029$ $5,029$ $254+30$ TO TO STA $267+00$ BK 317.5 $6,029$ $254+30$ TO STA $267+00$ BK 217.5 1100 27.5 1100 $279+26$ TO TO STA 207.5 217.5 1100 $279+26$ TO TO STA 209.75 255 255 255 <t< td=""><td>INTERSECTION OF</td><td>, ILL</td><td></td><td></td><td></td><td></td><td>12</td></t<>	INTERSECTION OF	, ILL					12	
LOCATION #2 SALINE COUNTY LOCATION #2 SALINE COUNTY 216+50 TO STA. 215+50 135.75 A 215+50 TO STA. 215+50 500 125 A 215+50 TO STA. 220+50 500 125 A 220+50 TO STA. 254+30 845 A A COUNTY COCATION #2 CALINE COUNTY LOCATION #2 CALINE COUNTY 6,029 Z20+50 845 5,029 COCATION #2 CALINTY 6,029 COCATION #2 CALINTY 6,029 TOCATION #2 CALINTY 6,029 COCATION #2 CALINTY COCATION #2 CALINTY COCATION #2 CALINTY COCATION #2 CALION #2 CALINTY COCATION #2 CALINA <td< td=""><td>TOTAL L</td><td>+#</td><td>TY</td><td></td><td>4,823</td><td></td><td>24</td></td<>	TOTAL L	+#	TY		4,823		24	
210+07 TO STA $215+50$ TS $215+50$ TS $220+50$ 500 125 125 $215+50$ TO STA $220+50$ 500 125 125 $220+50$ TO STA $220+50$ 500 125 845 $TOTAL LOCATION$ Z $254+30$ 845 S $S029$ $TOTAL LOCATION$ Z $26+76$ $SALINE$ $COUNTY$ $6,029$ $TOTAL LOCATION$ Z $267+16$ R 317.5 $6,029$ $267+15$ TO STA $268+25$ 217.5 1100 $5,026$ $267+15$ TO STA $268+75$ 27.5 1100 57.5 1100 $268+75$ TO STA $286+75$ 72.5 1100 27.5 2100 $286+75$ TO STA $286+75$ 72.5 1102 27.5 27.5 27.5 27.5		LOCATION #		COUNTY				
215+50 TO TO STA. 220+50 500 125 125 220+50 TO STA. 254+30 845 502 220+50 TO STA. 254+30 845 5029 250+50 TO STA. 254+30 845 6,029 257+15 TO STA. 267+00 BK = 317.5 6,029 267+15 TO STA. 267+00 BK = 317.5 6,029 268+25 TO STA. 268+25 217.5 1100 279+50 TO STA. 286+75 255 317.5 1100 279+50 TO STA. 2795 255 181.25 25 255 279+50 TO STA. 2795 181.25 255 255 255 296+75 TO STA. 296+75 725 181.25 255 255 255 255 255 255 255 255 255 255 255 255 255 256 256 256 256 256		STA.		135.75		543		
220+50 TO STA. 254+30 845 6,029 TOTAL LOCATION #2 SALINE COUNTY COMTY 6,029 COMTY 6,029 COMTY COMTY COMMTY COMMTY <td c<="" td=""><td></td><td>STA.</td><td></td><td>125</td><td></td><td>500</td><td></td></td>	<td></td> <td>STA.</td> <td></td> <td>125</td> <td></td> <td>500</td> <td></td>		STA.		125		500	
TOTAL LOCATION #2 SALINE COUNTY 6,029 IDTAL LOCATION #2 SALINE COUNTY Control #2 GALLATIN COUNTY $254+30$ TO STA $267+16$ BK = 317.5 1100 $267+15$ AH TO STA $267+00$ BK = 317.5 1100 $268+25$ TO STA $268+25$ 27.5 1100 $268+75$ TO STA $279+26$ 27.5 1100 $279+50$ TO STA $279+50$ 25 275 1100 $279+50$ TO STA $279+50$ 275 1100 275 275 1100 $279+50$ TO STA $209+50$ 275 181.25 255 255 255 255 255 255 255 255 275		STA. 254+30				3380		
LOCATION #2 GALLATIN COUNTY 254+30 IT.5 IT.5 267+15 AH TO STA. 267+00 BK = 317.5 1100 268+25 TO STA. 268+25 27.5 1100 268+25 TO STA. 268+25 27.5 1100 279+25 TO STA. 279+50 25 25 25 279+50 TO STA. 279+50 25 181.25 1100 279+50 TO STA. 296+75 725 181.25 375 25 286+75 TO STA. 297+96 BK = 375 265 625 265 290+50 TO STA. 297+96 BK = 375 30.25 625 625 298+00 AH TO STA. 297+96 BK = 375 73 30.25 625 625 298+00 AH TO STA. 297+96 BK = 975 73 73 73 307+75 TO STA. 297+96 BK = 975 243.75 73 <t< td=""><td>TOTAL I</td><td>TION #2 SALINE</td><td>TΥ</td><td></td><td>6,029</td><td></td><td>0</td></t<>	TOTAL I	TION #2 SALINE	TΥ		6,029		0	
254+30 TO STA. 267+00 BK = 317.5 1 267+15 AH TO STA. 268+25 27.5 1 1 268+25 TO STA. 268+25 27.5 1 1 1 268+25 TO STA. 279+50 25 275 1 100 279+25 TO STA. 279+50 25 275 1 2.5 2 279+25 TO STA. 279+50 25 725 181.25 25 25 279+50 TO STA. 296+75 725 181.25 625 25 290+50 TO STA. 296+75 725 156.25 625 25 296+75 TO STA. 296+75 725 156.25 625 25 296+75 TO STA. 297+75 975 30.25 625 625 296+75 TO STA. 296+75 975 243.75 73 10 307+75 TO STA. 307+75 97 </td <td></td> <td>LOCATION #2</td> <td>GALLATIN</td> <td>COUNTY</td> <td></td> <td></td> <td></td>		LOCATION #2	GALLATIN	COUNTY				
267+15 AH TO STA. 268+25 27.5 1100 268+25 TO STA. 279+25 27.5 1100 279+25 TO STA. 279+50 25 1100 25 279+50 TO STA. 279+50 25 181.25 1100 279+50 TO STA. 290+50 25 181.25 55 55 296+75 TO STA. 290+50 375 156.25 525 55 296+75 TO STA. 296+75 975 56.55 525 57 296+75 TO STA. 296+75 975 30.25 625 57 298+00 AH TO STA. 297+96 BK = 975 243.75 73 57 207+75 TO STA. 210+67 975 73 73 73 57 298+00 AH TO STA. 210+67 975 73 73 543.75 73 307+75 TO STA. 310+67 TO 73 73 <td></td> <td>STA.</td> <td></td> <td>317.5</td> <td></td> <td>1270</td> <td></td>		STA.		317.5		1270		
268+25 TO STA. 279+26 275 1100 25 1100 279+25 TO STA. 279+50 25 25 25 25 25 279+50 TO STA. 286+75 725 181.25 25 25 25 286+75 TO STA. 296+75 775 78.2 375 255 27 290+50 TO STA. 296+75 775 78.2 375 275	267+15	STA.		27.5		110		
279+25 TO STA. 279+50 25 25 25 279+50 TO STA. 286+75 725 181.25 25 375 286+75 TO STA. 290+50 375 375 375 375 286+75 TO STA. 296+75 375 375 375 375 296+75 TO STA. 297+96 BK = 30.25 625 625 52 296+75 TO STA. 297+96 BK = 975 243.75 625 5 207+75 TO STA. 310+67 975 243.75 7 5 307+75 TO STA. 310+67 73 109 436 5 310+67 TO STA. 315+03 109 73 436 7 315+03 TO STA. 315+67 S 64 5 5 315+03 TO STA. 315+67 S 64 5 5 5 5 315+03 TO STA. S </td <td></td> <td>STA.</td> <td></td> <td>275</td> <td>1100</td> <td>1100</td> <td></td>		STA.		275	1100	1100		
Z79+50 TO STA. 286+75 725 181.25 286+75 TO STA. 290+50 375 375 375 375 290+50 TO STA. 296+75 375 625 655 290+50 TO STA. 296+75 0.76 975 625 625 296+75 TO STA. 297+96 BK = 975 30.25 625 298+00 AH TO STA. 307+75 975 30.25 625 307+75 TO STA. 307+75 975 73 436.77 310+67 TO STA. 310+67 73 73 436 315+03 TO STA. 315+67 73 64 TOTAL OCATION #7 CALINITY TO STA 210 10 57 <		STA.	25		25	25		
286+75 TO STA. 290+50 375 375 375 290+50 TO STA. 296+75 156.25 625 625 296+75 TO STA. 297+96 BK = 30.25 625 625 298+00 AH TO STA. 297+96 BK = 975 243.75 625 73 307+75 TO STA. 310+67 975 73 436 73 310+67 TO STA. 315+03 109 73 436 73 315+03 TO STA. 315+67 109 436 73 64 73 TOTAL OCATION #2 CALLINITY TOTAL OCATION #2 CALLINITY 109 436 73 73 73		STA.	725	181.25		725		
290+50 TO STA. 296+75 625 625 625 296+75 TO STA. 297+96 BK = 30.25 625 62 298+00 AH TO STA. 307+75 975 243.75 62 73 307+75 TO STA. 310+67 97 243.75 73 73 310+67 TO STA. 310+67 73 73 73 73 310+67 TO STA. 315+03 109 73 436 73 315+103 TO STA. 315+67 64 73 64 73 TOTAL OCATION #2 CALLATINICOLINITY 109 436 73 73 73 73	1	STA.	375		375	375		
296+75 TO STA. 297+96 BK = 30.25 298+00 AH TO STA. 307+75 975 243.75 307+75 TO STA. 307+75 975 243.75 307+75 TO STA. 310+67 73 73 310+67 TO STA. 315+03 109 436 315+03 TO STA. 315+67 109 64		STA.		156.25	625	625		
298+00 AH TO STA. 307+75 975 243.75 975		STA. 297+96 BK		30.25		121		
307+75 TO STA. 310+67 73 73 310+67 TO STA. 315+03 109 436 315+03 TO STA. 315+67 64 64 TOTAL LOCATION #7 GALLATIN COUNTY 12 257 12 257 12 257		STA.	975	243.75		975		
310+67 TO STA. 315+03 109 436 436 435 435 435 435 436 4	-	STA.		73		292		
315+03 TO STA 315+67 64 64 70 TO TAI LOCATION #2 GALLATIN COLINITY		STA.		109	436	436		
I OCATION #2 GALLATIN COLINEY		STA.			64	64		
	TOTAL LO	ON #2 GALLATIN	ITV		10 057		-	

FA 776 (ILL. 142) D-9 CONT MAINT FY 04-12 SALINE/GALLATIN CO. CONTRACT # 98861 SHEET 12 OF 21

FA 776 (ILL. 142) D-9 CONT MAINT FY 04-12 SALINE/GALLATIN CO. CONTRACT # 98861 SHEET 13 OF 21

PAVEMENT PATCHING SCHEDULE

تر بر بر بر

*

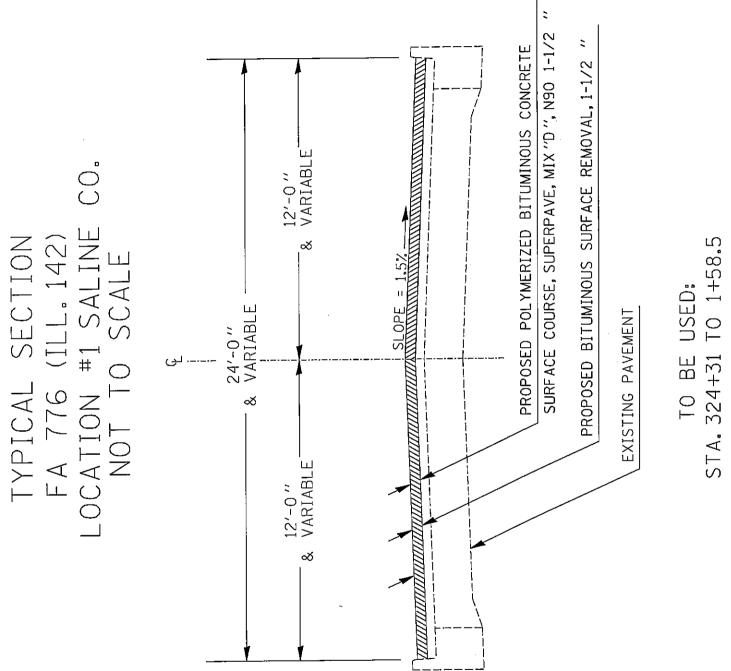
ТҮРЕ	LENGTH (FT.)	WIDTH (FT.)	QUANTTIY	TOTAL (SQ.YD.)							
PAVEMENT PATCHING, TYPE I, 15 INCH	4	6	4	10.67							
PAVEMENT PATCHING, TYPE I, 15 INCH	6	6	4	16.00							
PAVEMENT PATCHING, TYPE II, 15 INCH	4	12	22	117.33							
PAVEMENT PATCHING, TYPE II, 15 INCH	4	18	2	16.00							
PAVEMENT PATCHING, TYPE II, 15 INCH	25	5	1	13.89							
PAVEMENT PATCHING, TYPE II, 15 INCH	6	12	3	24.00							
PAVEMENT PATCHING, TYPE II, 15 INCH	6	10	1	6.67							
PAVEMENT PATCHING, TYPE II, 15 INCH	8	12	2	21.33							
PAVEMENT PATCHING, TYPE III, 15 INCH	12	12	1	16.00							
PAVEMENT PATCHING, TYPE IV, 15 INCH	15	12	4	80.00							
PAVEMENT PATCHING, TYPE IV, 15 INCH	80	5	1	44.44							

LOCATION #1

LOCATION #2

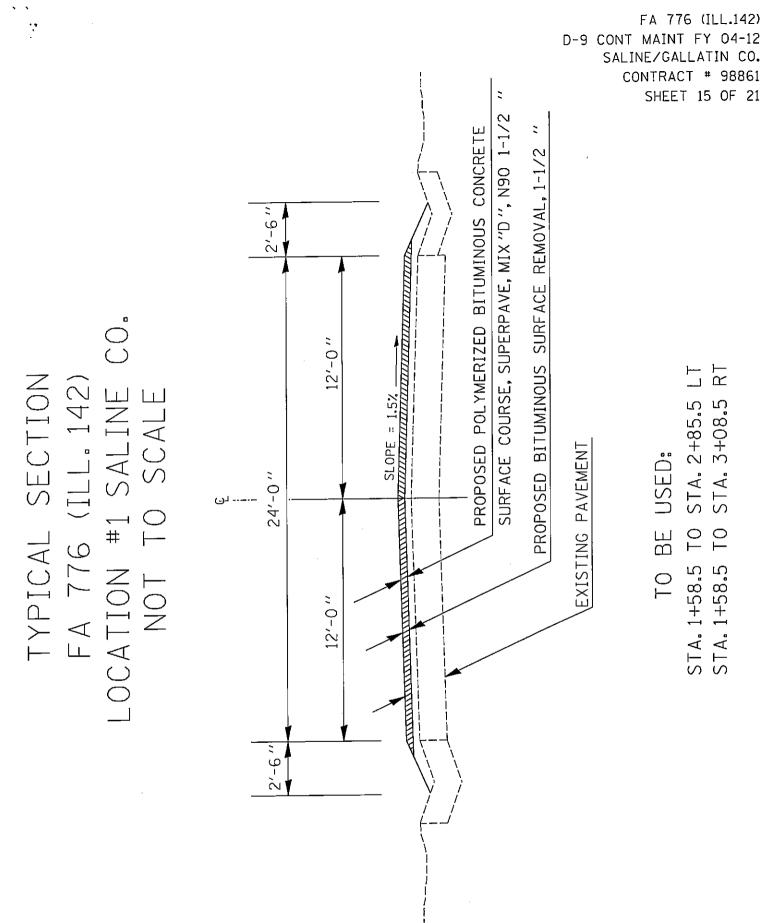
TYPE	LENGTH (FT.)	WIDTH (FT.)	QUANTTIY	TOTAL (SQ.YD.)
PAVEMENT PATCHING, TYPE I, 12 INCH	6	6	1	4.00
PAVEMENT PATCHING, TYPE II, 12 INCH	4	13	28	161.78
PAVEMENT PATCHING, TYPE II, 12 INCH	10	6	3	20.00
PAVEMENT PATCHING, TYPE II, 12 INCH	6	13	7	60.67
PAVEMENT PATCHING, TYPE II, 12 INCH	5	13	2	14.44
PAVEMENT PATCHING, TYPE II, 12 INCH	15	6	1	10.00
PAVEMENT PATCHING, TYPE II, 12 INCH	12	13	_1	17.33
PAVEMENT PATCHING, TYPE III, 12 INCH	25	6	11	16.67

FA 776 (ILL. 142) D-9 CONT MAINT FY 04-12 SALINE/GALLATIN CO. CONTRACT # 98861 SHEET 14 OF 21



•

, ,



, , ,

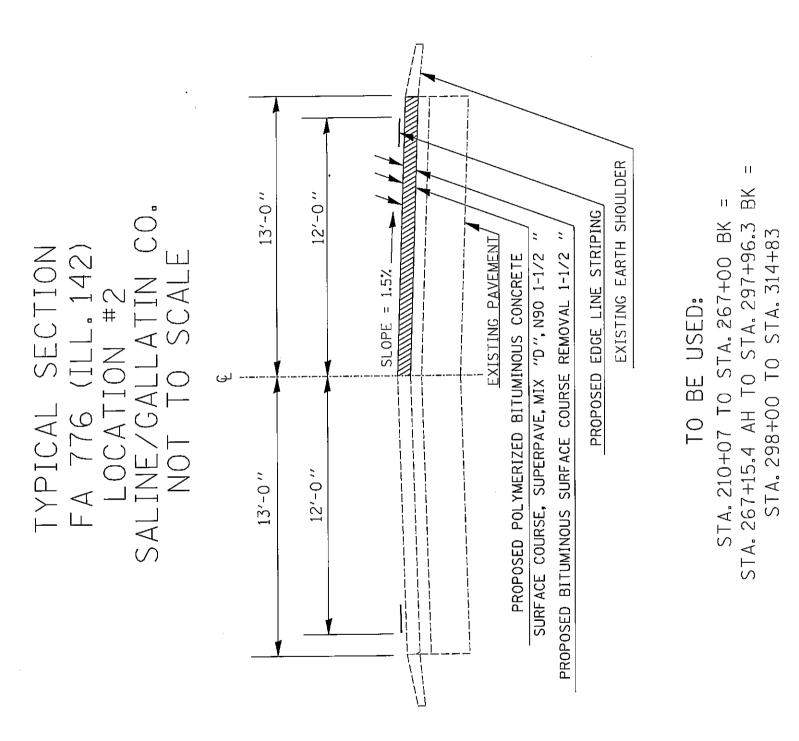
-'/2 '' 2 1 - 1 / 22 PROPOSED BITUMINOUS SURFACE COURSE REMOVAL SURFACE COURSE, SUPERPAVE, MIX "D ", N90 1-1/2 PROPOSED POLYMERIZED BITUMINOUS CONCRETE _OCATION #1 SALINE CO. 3'-0 '' 12'-0 '' STA. 2+85.5 TO STA. 5+39.5 LT STA. 3+08.5 TO STA. 5+39.5 RT TYPICAL SECTION FA 776 (ILL. 142) PROPOSED 2' AGGREGATE SHOULDER WEDGE NOT TO SCALE SLOPE = 1.5%PROPOSED EDGE LINE STRIPING EXISTING PAVEMENT TO BE USED: 12'-0 '' 13'-0 '' 2'-0 ''

۰ **۱**

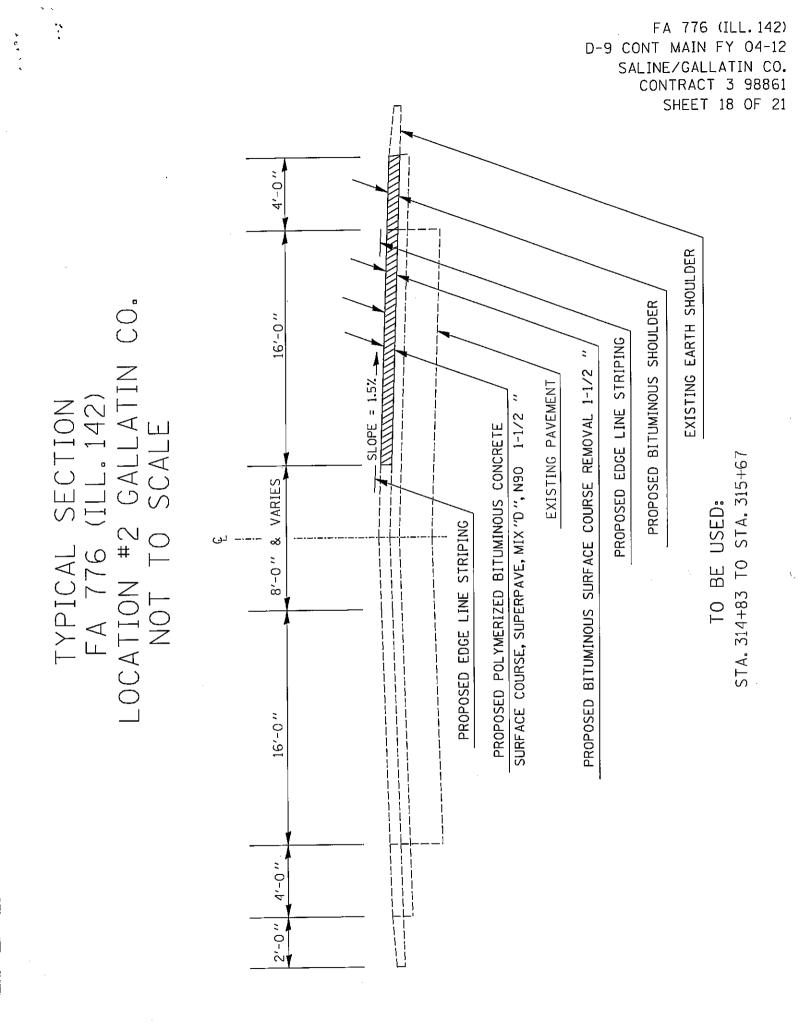
۲ . •

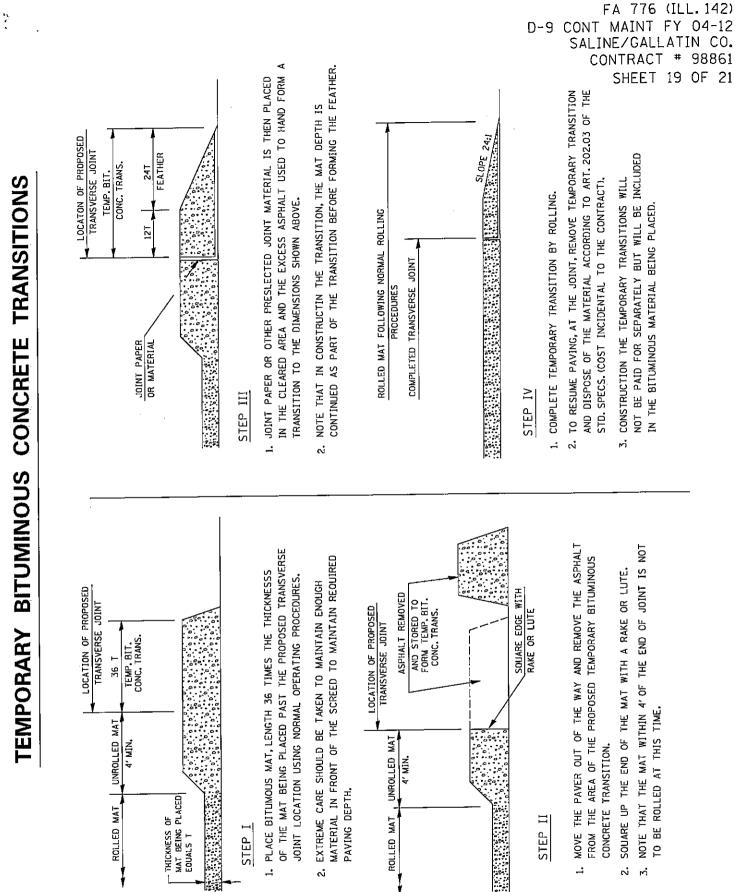
FA 776 (ILL.142) D-9 CONT MAIN FY 04-12 SALINE/GALLATIN CO. CONTRACT # 98861 SHEET 16 OF 21

FA 776 (ILL.142) D-9 CONT MAIN FY 04-12 SALINE/GALLATIN CO. CONTRACT # 98861 SHEET 17 OF 21

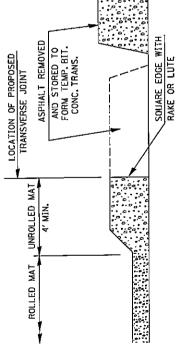


* 4: * * . .





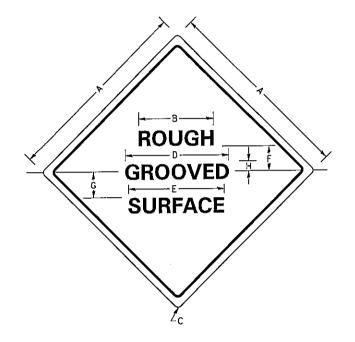
, , ,



FA 776 (ILL.142) D-9 CONT MAINT FY 04-12 SALINE/GALLATIN CO. CONTRACT # 98861 SHEET 20 OF 21



W8-I106



COLORS: LEGEND AND BORD

1

LEGEND AND BORDER BLACK NON-REFLECTORIZED BACKGROUND ORANGE REFLECTORIZED

SIGN SIZE			ÐIN	ENSION	S			
	A	В	С	D	E	म	G	н
48×48	48.0	24.1	3.0	34.0	33.0	6,0	13.0	3.5

	5	SERIE	s			
SIGN		LINES	5	MAR-		BLANK
SIZE	1	2	3	GIN	DER	STD.
48×48	7C	7C	7C	0.8	1.2	B4-48D

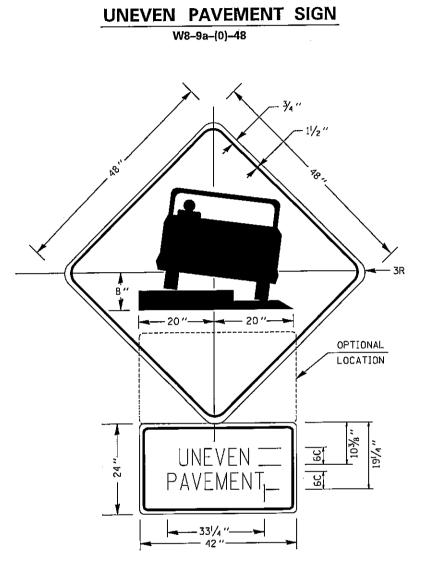
NOTE: PRIOR TO ALLOWING TRAFFIC ON ANY PORTION OF THE ROADWAY THAT HAS BEEN COLDMILLED, THE CONTRACTOR SHALL HAVE ERECTED "ROUGH GROOVED SURFACE" SIGNS THAT CONFORM TO THE ABOVE DETAILS. A MINIMUM OF ONE SIGN AT EACH END OF THE IMPROVEMENT WILL BE REDUIRED. THE CONTRACTOR SHALL MAINTAIN THE "ROUGH GROOVED SURFACE" SIGNS UNTIL THE COLDMILLED SURFACE IS COVERED WITH LEVELING BINDER OR SURFACE COARSE.

IF AT ANY TIME THE SIGNS ARE IN PLACE BUT NOT APPLICABLE, THEY SHALL BE TURNED FROM THE VIEW OF MOTORISTS OR COVERED AS DIRECTED BY THE ENGINEER.

THE COST OF FURNISHING, ERECTING, MAINTAINING, AND REMOVING THE REQUIRED SIGNS SHALL BE INCLUDED IN THE CONTRACT.

ALL DIMENSIONS ARE IN INCHES UNLESS OTHERWISE NOTED.

FA 776 (ILL.142) D-9 CONT MAINT FY 04-12 SALINE/GALLATIN CO. SHEET 21 OF 21 CONTRACT # 98861



COLORS:

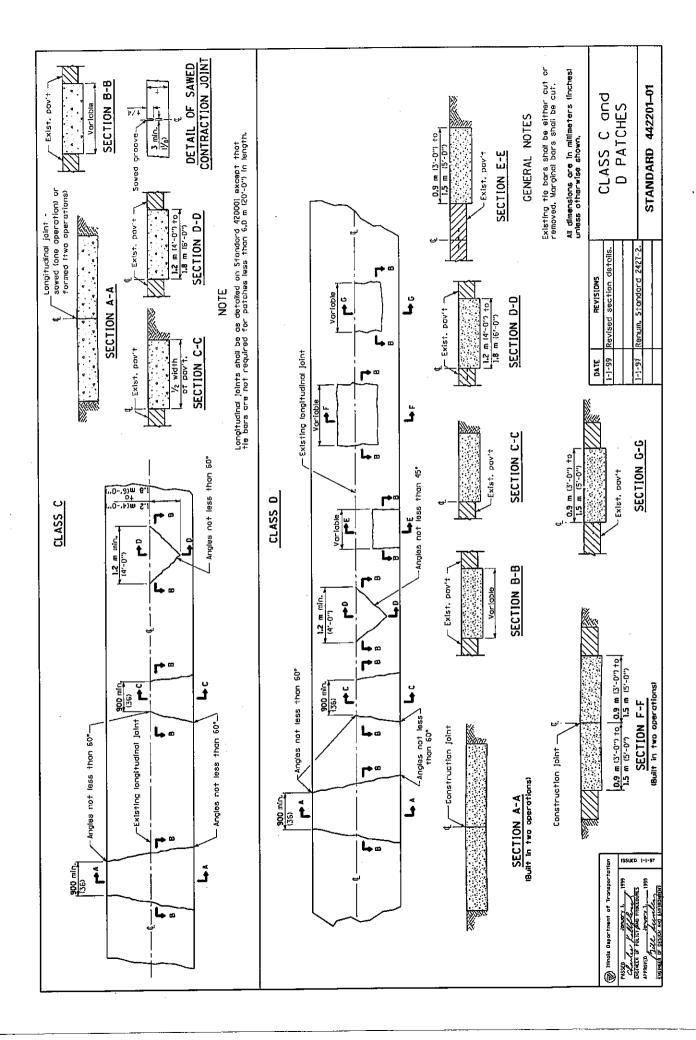
•÷

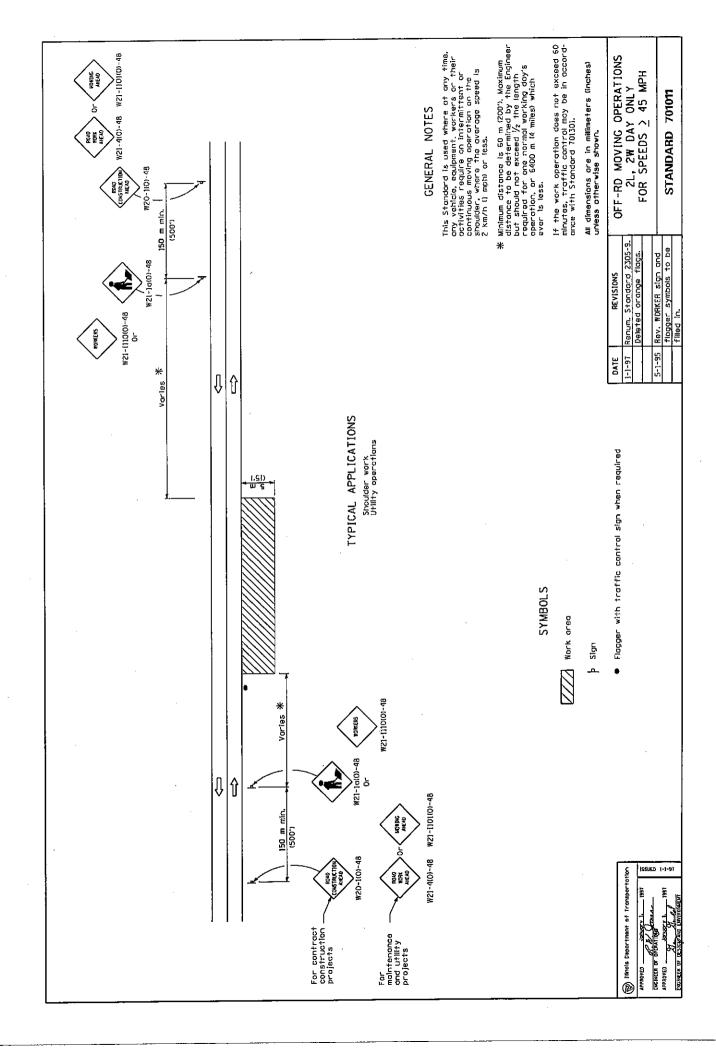
LEGEND AND BORDER - BLACK NON-REFLECTORIZED BACKGROUND - ORANGE REFLECTORIZED

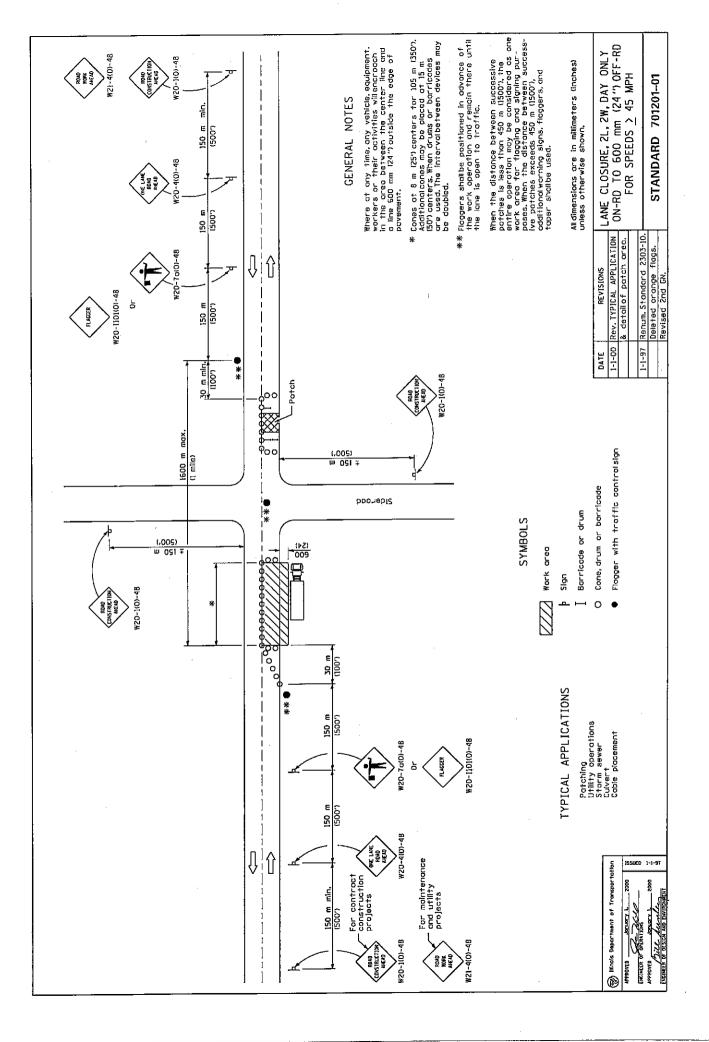
NOTE: PRIOR TO ALLOWING TRAFFIC ON ANY PORTION OF THE ROADWAY THAT HAS BEEN COLDMILLED OR BEFORE RESURFACING OPERATIONS BEGIN, THE CONTRACTOR SHALL HAVE ERECTED "UNEVEN PAVEMENT" SIGNS THAT CONFORM TO THE ABOVE DETAILS. A MINIMUM OF ONE SIGN AT EACH END OF THE IMPROVEMENT WILL BE REQUIRED. THE CONTRACTOR SHALL MAINTAIN THE "UNEVEN PAVEMENT" SIGNS UNTIL THE RESURFACING OPERATIONS ARE COMPLETED.

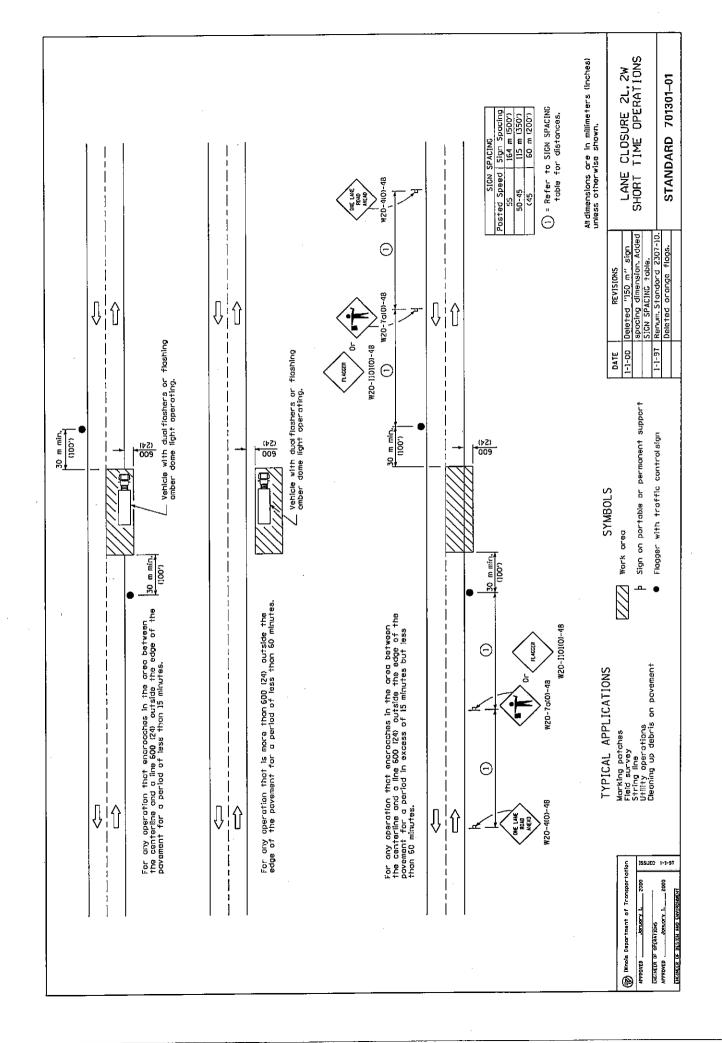
> IF AT ANY TIME THE SIGNS ARE IN PLACE BUT NOT APPLICABLE, THEY SHALL BE TURNED FROM THE VIEW OF MOTORISTS OR COVERED AS DIRECTED BY THE ENGINEER.

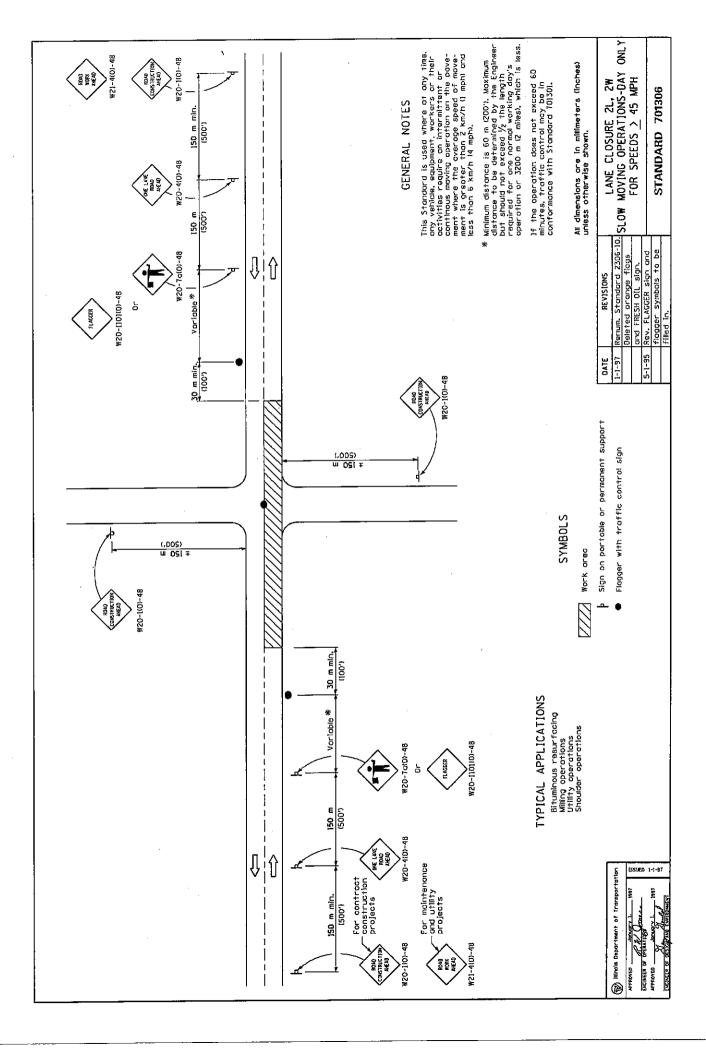
THE COST OF FURNISHING, ERECTING, MAINTAINING, AND REMOVING THE REQUIRED SIGNS SHALL BE INCLUDED IN THE CONTRACT.

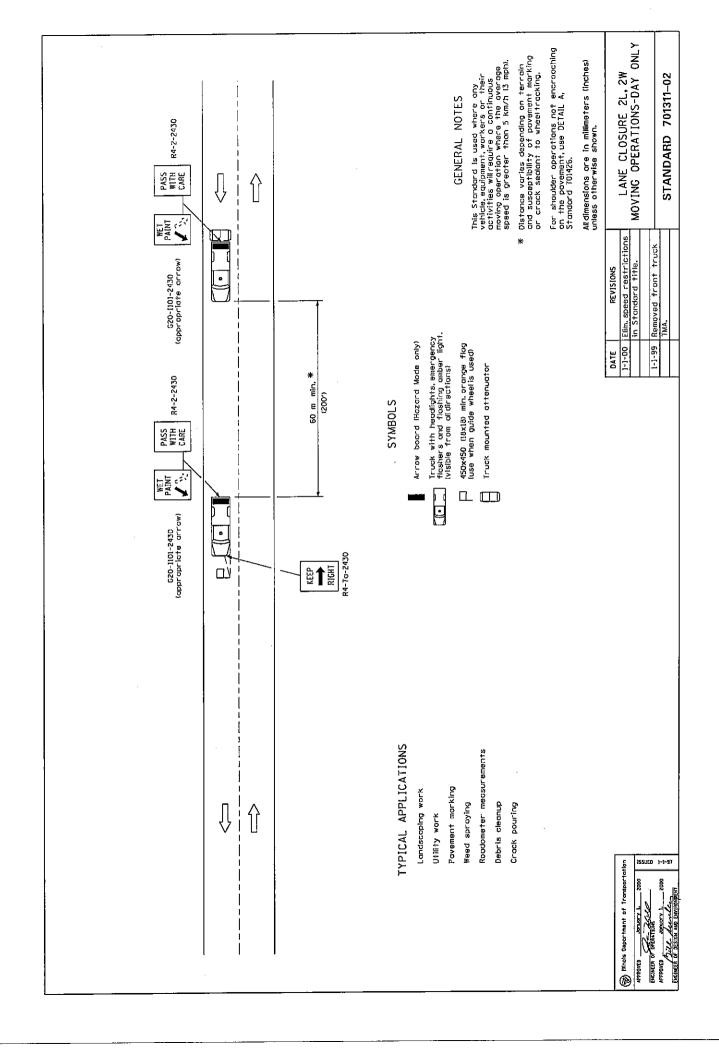


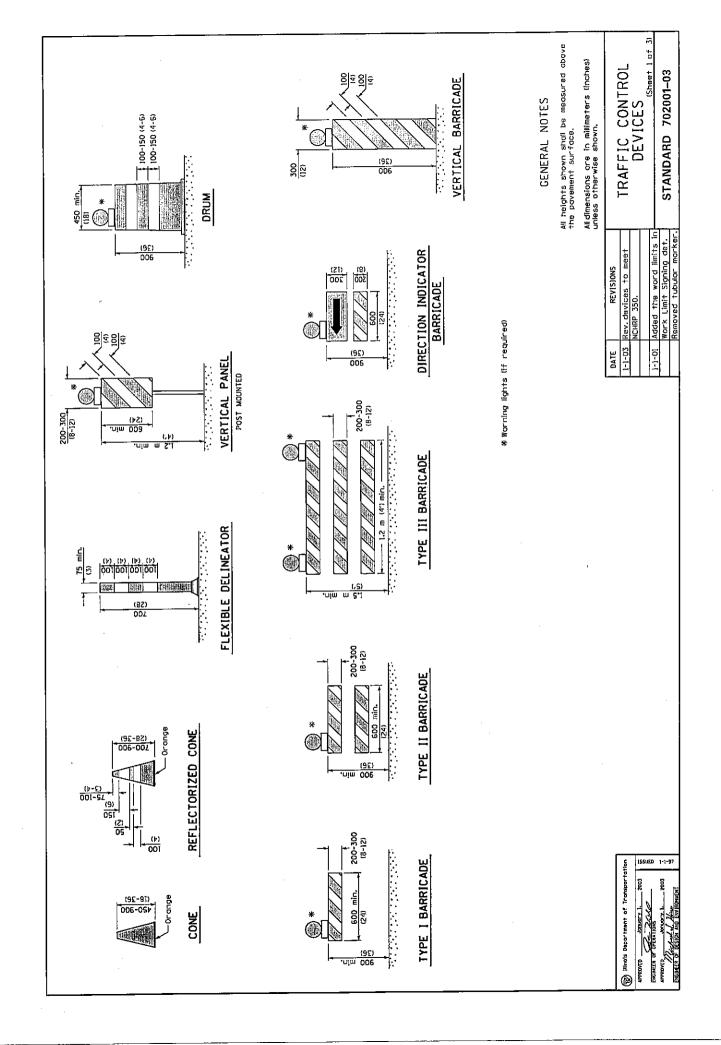


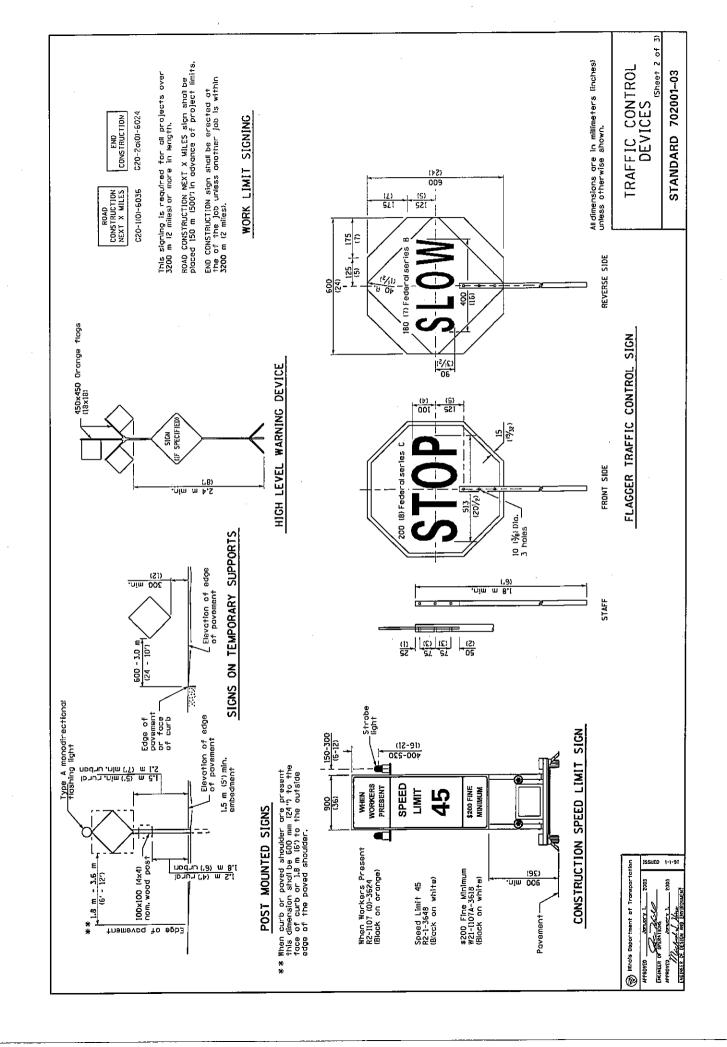


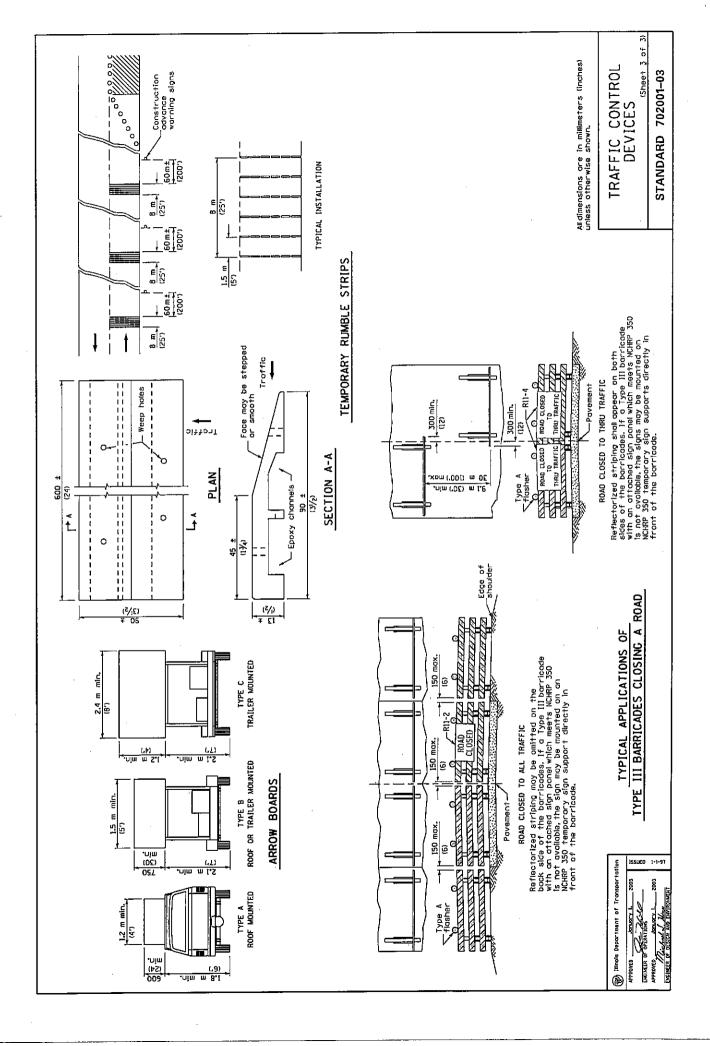


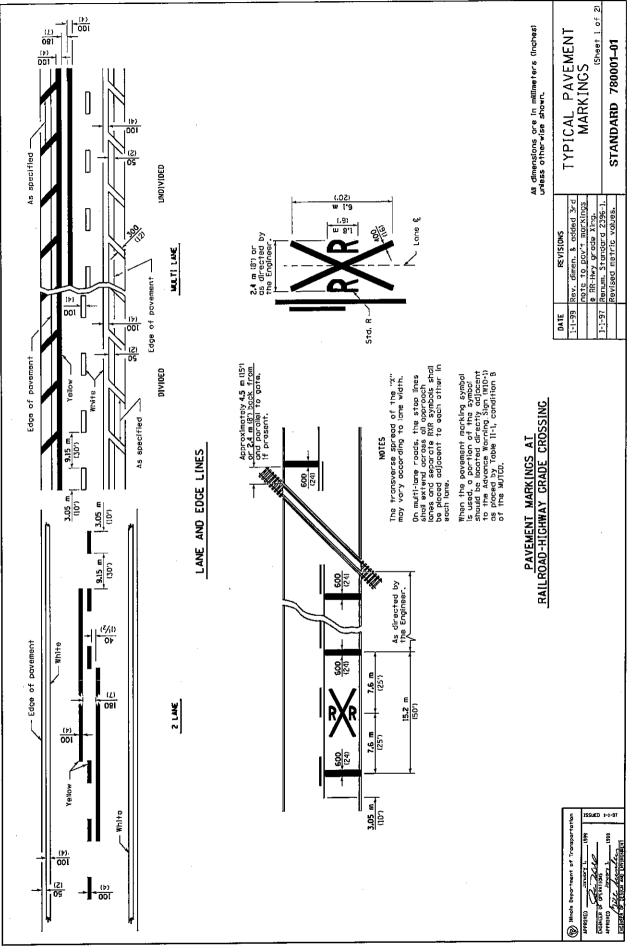


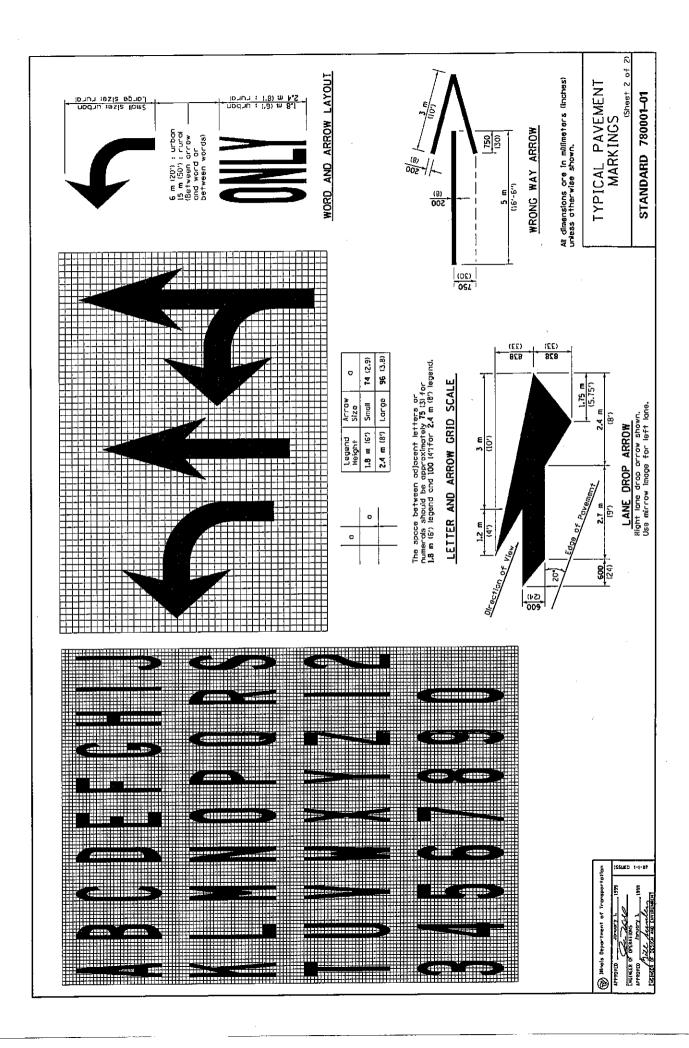












ILLINOIS DEPARTMENT OF LABOR

PREVAILING WAGES FOR GALLATIN & SALINE COUNTY EFFECTIVE APRIL 2004

The Prevailing rates of wages are included in the Contract proposals which are subject to Check Sheet #5 of the Supplemental Specifications and Recurring Special Provisions. The rates have been ascertained and certified by the Illinois Department of Labor for the locality in which the work is to be performed and for each craft or type of work or mechanic needed to execute the work of the Contract. As required by Prevailing Wage Act (820 ILCS 130/0.01, et seq.) and Check Sheet #5 of the Contract, not less than the rates of wages ascertained by the Illinois Department of Labor and as revised during the performance of a Contract shall be paid to all laborers, workers and mechanics performing work under the Contract. Post the scale of wages in a prominent and easily accessible place at the site of work.

If the Illinois Department of Labor revises the prevailing rates of wages to be paid as listed in the specification of rates, the contractor shall post the revised rates of wages and shall pay not less than the revised rates of wages. Current wage rate information shall be obtained by visiting the Illinois Department of Labor web site at http://www.state.il.us/agency/idol/ or by calling 312-793-2814. It is the responsibility of the contractor to review the rates applicable to the work of the contract at regular intervals in order to insure the timely payment of current rates. Provision of this information to the contractor by means of the Illinois Department of Labor web site satisfies the notification of revisions by the Department to the contractor pursuant to the Act, and the contractor agrees that no additional notice is required. The contractor shall notify each of its subcontractors of the revised rates of wages.

Gallatin County Prevailing Wage for April 2004

- Trade Name ====================================	TYP (*M-F>8				Pensn	Vac	Trng
ASBESTOS ABT-GEN	ALL		19.500						4.700		
ASBESTOS ABT-MEC	BLD		20.800	0.000	2.0				2.980		
BOILERMAKER	BLD		27.000	29.500) 1.5	1.5	2.0	4.650	8.950	0.000	0.210
BRICK MASON	BLD		23.890	25.390) 1.5	1.5	2.0	4.250	4.900	0.000	0.425
CARPENTER	BLD		25.580	27.080) 1.5	1.5	2.0	4.200	3.000	0.000	0.350
CARPENTER	HWY		25.580	27.080) 1.5	1.5	2.0	4.200	3.000	0.000	0.350
CEMENT MASON	BLD		23.500	24.000) 1.5	1.5	2.0	3.200	2.050	0.000	0.100
CEMENT MASON	HWY		23.350	24.350) 1.5	1.5	2.0	3.200	3.250	0.000	0.200
CERAMIC TILE FNSHER	BLD		23.890	0.000) 1.5	1.5	2.0	4.250	4.900	0.000	0.100
ELECTRICIAN	ALL		29.690	31.940) 1.5				5.340		
ELECTRONIC SYS TECH	BLD		21.880						2.850		
FLOOR LAYER	BLD		24.820						3.000		
GLAZIER	BLD		21.610	0.000					3.400		
HT/FROST INSULATOR	BLD		25.050			1.5			5.710		
IRON WORKER	ALL		23.500						5.550		
LABORER	BLD		19.500						4.700		
LABORER	HWY		19.450						4.650		
LABORER	O&C		14.590						4.650		
MACHINIST	BLD		33.230						3.600		
MARBLE FINISHERS	BLD		23.890	0.000					4.900		
MARBLE MASON	BLD		23.890						4.900 3.000		
MILLWRIGHT MILLWRIGHT	BLD HWY		25.580						3.000		
OE RIVER 1		1	24.800	0.000					5.650		
OE RIVER 2			21.350	0.000					5.650		
OPERATING ENGINEER			24.700						5.650		
OPERATING ENGINEER			22.800						5.650		
OPERATING ENGINEER			22.000						5.650		
OPERATING ENGINEER			20.000						5.650		
OPERATING ENGINEER			19.400						5.000		
OPERATING ENGINEER			18.530						5.650		
OPERATING ENGINEER			17.100						5.650		
OPERATING ENGINEER	0&C 3	3	16.540	19.530) 1.5				5.650		
OPERATING ENGINEER	O&C 4	1	15.000	19.530) 1.5	1.5	2.0	4.300	5.650	0.000	0.860
OPERATING ENGINEER	0&C .	5	14.550	18.470) 1.5	1.5	2.0	3.750	5.000	0.000	0.700
PAINTER	BLD		21.290	22.290) 1.5	1.5	2.0	3.680	3.850	0.000	0.250
PAINTER	HWY		25.590	26.590) 1.5	1.5	2.0	3.680	3.850	0.000	0.250
PAINTER OVER 30FT	BLD		21.890	22.890) 1.5	1.5	2.0	3.080	3.650	0.000	0.250
PAINTER PWR EQMT	BLD		21.890						3.650		
PAINTER PWR EQMT	HWY		26.190						3.650		
PILEDRIVER	BLD		25.580						3.000		
PILEDRIVER	HWY		25.580						3.000		
PIPEFITTER	BLD		28.000						6.600		
PLASTERER	BLD		23.500						2.050		
PLUMBER	BLD		28.000						6.600		
ROOFER	BLD		22.180						3.250		
SHEETMETAL WORKER	ALL		26.470						3.620		
SPRINKLER FITTER	BLD		29.390 23.890						4.900		
STONE MASON TELECOM WORKER	BLD ALL		23.890						4.900 2.650		
TERRAZZO FINISHER	BLD		23.890	0.000					4.900		
TRUCK DRIVER		1	23.350	0.000					4.900 3.150		
TRUCK DRIVER			23.750	0.000					3.150		
TRUCK DRIVER			23.950	0.000					3.150		
TRUCK DRIVER			24.200	0.000					3.150		
TRUCK DRIVER			24.950) 1.5				3.150		
TRUCK DRIVER			19.000) 1.5				4.550		
TRUCK DRIVER			15.400) 1.5				4.550		
			-					-	-	-	

TRUCK DRIVER	0&C 3	15.900	0.000	1.5	1.5 2	2.0	3.750	4.550	0.000	0.000
TUCKPOINTER	BLD	23.890	25.390	1.5	1.5 2	2.0	4.250	4.900	0.000	0.425

Legend:

M-F>8 (Overtime is required for any hour greater than 8 worked each day, Monday through Friday. OSA (Overtime is required for every hour worked on Saturday) OSH (Overtime is required for every hour worked on Sunday and Holidays) H/W (Health & Welfare Insurance) Pensn (Pension) Vac (Vacation) Trng (Training)

Explanations

GALLATIN COUNTY

The following list is considered as those days for which holiday rates of wages for work performed apply: New Years Day, Memorial/Decoration Day, Fourth of July, Labor Day, Veterans Day, Thanksgiving Day, Christmas Day. Generally, any of these holidays which fall on a Sunday is celebrated on the following Monday. This then makes work performed on that Monday payable at the appropriate overtime rate for holiday pay. Common practice in a given local may alter certain days of celebration such as the day after Thanksgiving for Veterans Day. If in doubt, please check with IDOL.

Oil and chip resealing (O&C) means the application of road oils and liquid asphalt to coat an existing road surface, followed by application of aggregate chips or gravel to coated surface, and subsequent rolling of material to seal the surface.

EXPLANATION OF CLASSES

ASBESTOS - GENERAL - removal of asbestos material from any place in a building, including mechanical systems where those mechanical systems are to be removed. This includes the removal of asbestos materials from ductwork or pipes in a building when the building is to be demolished at the time or at some close future date.

ASBESTOS - MECHANICAL - removal of asbestos material from mechanical systems, such as pipes, ducts, and boilers, where the mechanical systems are to remain.

LABORER - OIL AND CHIP RESEALING ONLY

Hook and unhook chip box from aggregate truck; distribute material within chip box; perform flagging work related to oil and chip resealing; hand spray oil fluids; handle traffic control, including setting-up and maintaining barricades, drums, cones, delineators, signs and other such items, as well as laying-out and applying or removing temporary roadway markings used to control traffic in job site related to oil and chip resealing; and perform clean- up related to oil and chip resealing.

CERAMIC TILE FINISHER, MARBLE FINISHER, TERRAZZO FINISHER

Assisting, helping or supporting the tile, marble and terrazzo mechanic by performing their historic and traditional work assignments required to complete the proper installation of the work covered by said crafts. The term "Ceramic" is used for naming the classification only, and is in no a limitation of the product handled. Ceramic takes into consideration most hard tiles.

ELECTRONIC SYSTEMS TECHNICIAN

Installation, service and maintenance of low-voltage systems which utilizes the transmission and/or transference of voice, sound, vision, or digital for commercial, education, security and entertainment purposes for the following: TV monitoring and surveillance, background/foreground music, intercom and telephone interconnect, field programming, inventory control systems, microwave transmission, multi-media, multiplex, radio page, school, intercom and sound burglar alarms and low voltage master clock systems.

Excluded from this classification are energy management systems, life safety systems, supervisory controls and data acquisition systems not intrinsic with the above listed systems, fire alarm systems, nurse call systems and raceways exceeding fifteen feet in length.

TRUCK DRIVER - BUILDING, HEAVY AND HIGHWAY CONSTRUCTION Class 1. Drivers on 2 axle trucks hauling less than 9 ton. Air compressor and welding machines and brooms, including those pulled by separate units, truck driver helpers, warehouse employees, mechanic helpers, greasers and tiremen, pickup trucks when hauling materials, tools, or workers to and from and on-the-job site, and fork lifts up to 6,000 lb. capacity.

Class 2. Two or three axle trucks hauling more than 9 ton but hauling less than 16 ton. A-frame winch trucks, hydrolift trucks, vactor trucks or similar equipment when used for transportation purposes. Fork lifts over 6,000 lb. capacity, winch trucks, four axle combination units, and ticket writers.

Class 3. Two, three or four axle trucks hauling 16 ton or more. Drivers on water pulls, articulated dump trucks, mechanics and working forepersons, and dispatchers. Five axle or more combination units.

Class 4. Low Boy and Oil Distributors.

Class 5. Drivers who require special protective clothing while employed on hazardous waste work.

TRUCK DRIVER - O & C (Oil and Chip Resealing ONLY)

It involves driving of contractor or subcontractor owned, leased, or hired pickup, dump, service, or oil distributor trucks. Includes transporting materials and equipment (including, but not limited to oils, aggregate supplies, parts, machinery and tools) to or from the job site; distributing oil or liquid asphalt and aggregate; stock piling material; and maintaining trucks at job site related to oil and chip resealing.

Class 1. Distributors, liquid asphalt hauling and hauling of asphalt rubber-tired rollers.

Class 2. Stockpiling.

Class 3. Tandem hauling to job site.

OPERATING ENGINEERS - BUILDING, HEAVY AND HIGHWAY CONSTRUCTION

Class 1. APSCO or Equal Spreading Machine, Backhoe, Backfiller, Boom or Winch Cat, Bituminous Mixplane Machine, Blacksmith, Bituminous

Surfacing Machine, Bull-Dozer, Crane, Shovel, Dragline, Truck Crane, Pile Driver, Concrete Breaker, Concrete or PumpCrete Pumps, Dinky or Standard Locomotives, Well or Caisson Drills, Elevating Grader, Fork Lifts, Flexplane, Gradeall, Hi-Lift Hoists, Guy-Derricks, Hysters, Mechanic Motor Patrol, Mixers-21 cu. ft. or over, Push Cats, Pulls and Scrapers, Two Well Point Pumps, Pulverizer or Tiller, PugMill, Rubber-Tired Farm Type Tractor with Bulldozer/Blade/Auger or hi-lift over 1/2 yd., Jersey Spreader, Tract-Air used with Drill or Hi-Lift, Trenching or Ditching Machines, Wood Chipper w/Tractor, Self-Propelled Roller w/Blade, Equipment Greaser, Self-Propelled Bump Grinder on Concrete pavement, Boat Operator, Skid-Loaders, Tuggers, Lazer Screed, and Self-Propelled Chip Spreader (when others run conveyors).

Class 2. Any type tractor pulling any type roller or disc, Two Air Compressors (220 cu. ft. capacity or over), Two AirTract Drills, Air-Track Drill w/Compressor, Automatic Bins or Scales w/Compressor or Generator, Pipeline Boring Machine, Bulk Cement Plant w/Separate Compressor, Power Operated Bull Float, Hydra-Lift w/Single Motor, Straw Mulcher Blower w/Spout, Self-Propelled Roller/Compactor, Back-End man on Bituminous Surfacing Machine, oiler on milling machine.

Class 3. Air Compressor w/Valve driving piling, Boom or Winch Type Truck, Two Conveyors, Self-Propelled Concrete Saw, Form Grader, Truck Crane Oiler, Self-Propelled Vibrator, Rubber Tired Farm Type Tractor w/Blade/Bulldozer/Auger/hi-lift - 1/2 yd. or less, Elevator Operator, Man Lift (scissor lift) when lifting materials.

Class 4. Air-Track Drill (one), Belt Drag Machine, Power Broom, Mechanical Plasterer Applicator, Trac-Air, Air Compressor (220 cu. ft. or over) One, Air Compressor (under 220 cu. ft) four, Automatic Bin, Bulk Cement Plant w/Built-in Compressor running off same motor or electric motor, Fireman or Switchman, Self-Propelled Form Tamper, Light Plants (4), Welding Machines (4), Pumps (4), or Combination of four (4) Pumps, Light Plants, Welding Machines, Air-Compressors (under 220 cu. ft.), Mudjacks or Wood Chipper, Mixers - less than 21 cu. ft. Mortar Mixer w/Skip or Pump, Pipeline Tract Jack. One Operating Engineer may operate and maintain any combination of the following pieces of equipment, not to exceed four (4) which shall be within a reasonable distance, such combination may include any equipment in this classification: (Compressors, Light Plants, Generators, Welding Machines, Pumps or Conveyors), One Well- Point Pump, Two Motor Driven Heaters.

Class 5. One Air Compressor (under 220 cu. ft.), One Engine-Driven Conveyor, One Motor Driven Heater, One Light Plant, One Pump, One Welding Machine, One Ulmac or Equal Spreader, Oilers, and one Generator 10 kw or greater.

OPERATING ENGINEER - O & C (Oil and Chip Resealing ONLY). Includes the operation of all motorized heavy equipment used in oil and chip rsealing, including but not limited to operating self-propelled chip spreaders, and all types of rollers (both hard and rubber tired); and other duties pertaining to the operation or maintenance of heavy equipment relatd to oil and chip resealing.

Class 1. See Class 1 above for types of equipment operated. Class 2. See Class 2 above for types of equipment operated. Class 3. See Class 3 above for types of equipment operated. Class 4. See Class 4 above for types of equipment operated. Class 5. See Class 5 above for types of equipment operated.

OPERATING ENGINEER RIVER WORK 1 - operate the following machines when working on River Work and Levee Work on the Mississippi and Ohio Rivers, Lakes and Tributaries: Crane, Shovel, Drageline, Scrapers, Dredge, Derrick, Pile-Driver, Push Boat, all power boat operators, Mechanic, Engineman on Dredge, Leverman on Dredge, All Bituminous Spreader machines, Backhoe, Backfiller, Boom, or Winch Cat, Bituminous Mixplane Machine, Blacksmith, Bituminous Surfacing Machine, Bulldozer, Truck Cranes, Hydraulic Truck Mounted Boom/Crane, Concrete Finishing Machine, or Spreader Machine, Concrete Breaker, Concrete or Pumpcrete Machines, Concrete Plant Operator, All Off Road Material Hauling Equipment, Dinky or Standard Locomotives, Well Drill, Elevating Grader, Fork-Lifts, Flexplane, Gradeall, Hi-Lift, Power Handblade Tugger type Hoist, Hoist Two Drum (or over one), Guyderrick, Hyster, Motor Patrol, Mixers - 21 Cu. Ft. or over, Push Cat, Pulls, & Scrapers, Pumps-Two Well Points, Equipment Greaser, P & H Pulverizer or Pulverizer equal to Pugmill, Pugmill, Rubber-Tired farm type tractor w/Bulldozer/Blade/Auger or Hi-Lift over ½ yard, Skimmer Scoops, Seaman Tiller, Jersey Spreader, Tract-Air used with Drill or Hi-Lift, Trenching or Ditching Machine, Wood Chipper w/Tractor, self-propelled roller w/Blade, Concrete Pumps and Small Equipment Operators.

OPERATING ENGINEER RIVER 2 - when working on River Work and Levee Work on the Mississippi and Ohio Rivers, Lakes and Tributaries shall be employed as the Oiler or Fireman on Crane, Dragline, Shovel, Dredge, Truck Crane, Pile Driver, Gradeall, Dinky or Standard Locomotive, Guy Derrick, Trenching Machine or Ditching Machine 80 H.P. and over, All Terrain (cherry-picker) with over 40 ton Lifting Capacity, Deck Oiler and Deckhands.

Other Classifications of Work:

For definitions of classifications not otherwise set out, the Department generally has on file such definitions which are available. If a task to be performed is not subject to one of the classifications of pay set out, the Department will upon being contacted state which neighboring county has such a classification and provide such rate, such rate being deemed to exist by reference in this document. If no neighboring county rate applies to the task, the Department shall undertake a special determination, such special determination being then deemed to have existed under this determination. If a project requires these, or any classification not listed, please contact IDOL at 217/782/1710 for wage rates or clarifications.

LANDSCAPING

Landscaping work falls under the existing classifications for laborer, operating engineer and truck driver. The work performed by landscape plantsman and landscape laborer is covered by the existing classification of laborer. The work performed by landscape operators (regardless of equipment used or its size) is covered by the classifications of operating engineer. The work performed by landscape truck drivers (regardless of size of truck driven) is covered by the classifications of truck driver.

Saline County Prevailing Wage for April 2004

• Trade Name ====================================	TYP (FRMAN *M-F>8			-	Pensn =====	Vac	Trng =====
ASBESTOS ABT-GEN	ALL			19.950 1.5				4.700		0.500
ASBESTOS ABT-MEC	BLD		20.800	0.000 2.0	2.0	2.0	2.000	2.980	0.000	0.000
BOILERMAKER	BLD		27.000	29.500 1.5	1.5	2.0	4.650	8.950	0.000	0.210
BRICK MASON	BLD		23.890	25.390 1.5	1.5	2.0	4.250	4.900	0.000	0.425
CARPENTER	BLD		25.580	27.080 1.5	1.5	2.0	4.200	3.000	0.000	0.350
CARPENTER	HWY		25.580	27.080 1.5	1.5	2.0	4.200	3.000	0.000	0.350
CEMENT MASON	BLD		23.500	24.000 1.5	1.5	2.0	3.200	2.050	0.000	0.100
CEMENT MASON	HWY		23.350	24.350 1.5	1.5	2.0	3.200	3.250	0.000	0.200
CERAMIC TILE FNSHER	BLD		23.890	0.000 1.5	1.5			4.900	0.000	0.100
ELECTRICIAN	ALL			31.940 1.5	1.5				0.000	
ELECTRONIC SYS TECH	BLD			23.380 1.5				2.850		
FLOOR LAYER	BLD			25.570 1.5	1.5			3.000		
GLAZIER	BLD		21.610	0.000 1.5	1.5			3.400	0.000	
HT/FROST INSULATOR	BLD			26.050 1.5	1.5			5.710		0.140
IRON WORKER	ALL			24.750 1.5	1.5			5.550		
LABORER	ALL			19.050 1.5	1.5			4.250		
LABORER	BLD			19.950 1.5 19.900 1.5	1.5			4.700 4.650	0.000	0.400
LABORER LABORER	HWY O&C			19.900 1.5				4.650		
MACHINIST	BLD			34.980 2.0				3.600		
MARBLE FINISHERS	BLD		23.890	0.000 1.5				4.900		
MARBLE MASON	BLD			25.390 1.5	1.5			4.900		
MILLWRIGHT	BLD			27.080 1.5	1.5			3.000		
MILLWRIGHT	HWY			27.080 1.5	1.5			3.000		
OE RIVER 1		L	24.800	0.000 1.5				5.650		
OE RIVER 2			21.350	0.000 1.5	1.5			5.650		
OPERATING ENGINEER	ALL 1	L	24.700	25.700 1.5	1.5	2.0	4.300	5.650	0.000	0.860
OPERATING ENGINEER	ALL 2	2	22.800	25.700 1.5	1.5	2.0	4.300	5.650	0.000	0.860
OPERATING ENGINEER	ALL (3	22.050	25.700 1.5	1.5	2.0	4.300	5.650	0.000	0.860
OPERATING ENGINEER	ALL 4	1	20.000	25.700 1.5	1.5	2.0	4.300	5.650	0.000	0.860
OPERATING ENGINEER	ALL S			24.300 1.5	1.5					0.700
OPERATING ENGINEER	0&C 1			19.530 1.5	1.5			5.650		0.860
OPERATING ENGINEER	0&C 2			19.530 1.5	1.5			5.650		0.860
OPERATING ENGINEER				19.530 1.5	1.5			5.650		
OPERATING ENGINEER	0&C 4			19.530 1.5	1.5			5.650	0.000	0.860
OPERATING ENGINEER		C		18.470 1.5					0.000	0.700
PAINTER	BLD			22.290 1.5 26.590 1.5				3.850 3.850		
PAINTER PAINTER OVER 30FT	HWY BLD			22.890 1.5				3.650		
PAINTER PWR EQMT	BLD			22.890 1.5				3.650		
PAINTER PWR EQMT	HWY			27.190 1.5				3.650		
PILEDRIVER	BLD			27.080 1.5				3.000		
PILEDRIVER	HWY			27.080 1.5				3.000		
PIPEFITTER	BLD			30.250 1.5				6.600		
PLASTERER	BLD		23.500	24.000 1.5				2.050		
PLUMBER	BLD		28.000	30.250 1.5				6.600		
ROOFER	BLD		18.250	19.050 1.5	1.5	2.0	4.150	3.500	0.000	0.000
SHEETMETAL WORKER	ALL		26.470	27.720 1.5	1.5	2.0	4.950	3.620	1.580	0.060
SPRINKLER FITTER	BLD			30.890 1.5				4.900		
STONE MASON	BLD			25.390 1.5				4.900		
TELECOM WORKER	ALL			23.400 1.5				2.650		
TERRAZZO FINISHER	BLD		23.890					4.900		
TERRAZZO MASON	BLD			28.800 1.5				2.950		
TRUCK DRIVER			23.350					3.150		
TRUCK DRIVER			23.750					3.150		
TRUCK DRIVER			23.950					3.150		
TRUCK DRIVER			24.200					3.150		
TRUCK DRIVER	АЦЦ :	ر	24.950	0.000 1.5	⊥.:	2.0	J./JU	3.150	0.000	0.000

TRUCK DRIVER	0&C 1	19.000	0.000	1.5	1.5	2.0	3.750	4.550	0.000	0.000
TRUCK DRIVER	0&C 2	15.400	0.000	1.5	1.5	2.0	3.750	4.550	0.000	0.000
TRUCK DRIVER	0&C 3	15.900	0.000	1.5	1.5	2.0	3.750	4.550	0.000	0.000
TUCKPOINTER	BLD	23.890	25.390	1.5	1.5	2.0	4.250	4.900	0.000	0.425

Legend:

M-F>8 (Overtime is required for any hour greater than 8 worked each day, Monday through Friday. OSA (Overtime is required for every hour worked on Saturday) OSH (Overtime is required for every hour worked on Sunday and Holidays) H/W (Health & Welfare Insurance) Pensn (Pension) Vac (Vacation) Trng (Training)

Explanations

SALINE COUNTY

The following list is considered as those days for which holiday rates of wages for work performed apply: New Years Day, Memorial/Decoration Day, Fourth of July, Labor Day, Veterans Day, Thanksgiving Day, Christmas Day. Generally, any of these holidays which fall on a Sunday is celebrated on the following Monday. This then makes work performed on that Monday payable at the appropriate overtime rate for holiday pay. Common practice in a given local may alter certain days of celebration such as the day after Thanksgiving for Veterans Day. If in doubt, please check with IDOL.

Oil and chip resealing (O&C) means the application of road oils and liquid asphalt to coat an existing road surface, followed by application of aggregate chips or gravel to coated surface, and subsequent rolling of material to seal the surface.

EXPLANATION OF CLASSES

ASBESTOS - GENERAL - removal of asbestos material from any place in a building, including mechanical systems where those mechanical systems are to be removed. This includes the removal of asbestos materials from ductwork or pipes in a building when the building is to be demolished at the time or at some close future date.

ASBESTOS - MECHANICAL - removal of asbestos material from mechanical systems, such as pipes, ducts, and boilers, where the mechanical systems are to remain.

LABORER - OIL AND CHIP RESEALING ONLY

Hook and unhook chip box from aggregate truck; distribute material within chip box; perform flagging work related to oil and chip resealing; hand spray oil fluids; handle traffic control, including setting-up and maintaining barricades, drums, cones, delineators, signs and other such items, as well as laying-out and applying or removing temporary roadway markings used to control traffic in job site related to oil and chip resealing; and perform clean-up related to oil and chip resealing.

CERAMIC TILE FINISHER, MARBLE FINISHER, TERRAZZO FINISHER

Assisting, helping or supporting the tile, marble and terrazzo mechanic by performing their historic and traditional work assignments

required to complete the proper installation of the work covered by said crafts. The term "Ceramic" is used for naming the classification only, and is in no a limitation of the product handled. Ceramic takes into consideration most hard tiles.

ELECTRONIC SYSTEMS TECHNICIAN

Installation, service and maintenance of low-voltage systems which utilizes the transmission and/or transference of voice, sound, vision, or digital for commercial, education, security and entertainment purposes for the following: TV monitoring and surveillance, background/foreground music, intercom and telephone interconnect, field programming, inventory control systems, microwave transmission, multi-media, multiplex, radio page, school, intercom and sound burglar alarms and low voltage master clock systems.

Excluded from this classification are energy management systems, life safety systems, supervisory controls and data acquisition systems not intrinsic with the above listed systems, fire alarm systems, nurse call systems and raceways exceeding fifteen feet in length.

TRUCK DRIVER - BUILDING, HEAVY AND HIGHWAY CONSTRUCTION Class 1. Drivers on 2 axle trucks hauling less than 9 ton. Air compressor and welding machines and brooms, including those pulled by separate units, truck driver helpers, warehouse employees, mechanic helpers, greasers and tiremen, pickup trucks when hauling materials, tools, or workers to and from and on-the-job site, and fork lifts up to 6,000 lb. capacity.

Class 2. Two or three axle trucks hauling more than 9 ton but hauling less than 16 ton. A-frame winch trucks, hydrolift trucks, vactor trucks or similar equipment when used for transportation purposes. Fork lifts over 6,000 lb. capacity, winch trucks, four axle combination units, and ticket writers.

Class 3. Two, three or four axle trucks hauling 16 ton or more. Drivers on water pulls, articulated dump trucks, mechanics and working forepersons, and dispatchers. Five axle or more combination units.

Class 4. Low Boy and Oil Distributors.

Class 5. Drivers who require special protective clothing while employed on hazardous waste work.

TRUCK DRIVER - O & C (Oil and Chip Resealing ONLY)

It involves driving of contractor or subcontractor owned, leased, or hired pickup, dump, service, or oil distributor trucks. Includes transporting materials and equipment (including, but not limited to oils, aggregate supplies, parts, machinery and tools) to or from the job site; distributing oil or liquid asphalt and aggregate; stock piling material; and maintaining trucks at job site related to oil and chip resealing.

Class 1. Distributors, liquid asphalt hauling and hauling of asphalt rubber-tired rollers.

Class 2. Stockpiling.

Class 3. Tandem hauling to job site.

OPERATING ENGINEERS - BUILDING, HEAVY AND HIGHWAY CONSTRUCTION

Class 1. APSCO or Equal Spreading Machine, Backhoe, Backfiller, Boom or Winch Cat, Bituminous Mixplane Machine, Blacksmith, Bituminous Surfacing Machine, Bull-Dozer, Crane, Shovel, Dragline, Truck Crane, Pile Driver, Concrete Breaker, Concrete or PumpCrete Pumps, Dinky or Standard Locomotives, Well or Caisson Drills, Elevating Grader, Fork Lifts, Flexplane, Gradeall, Hi-Lift Hoists, Guy-Derricks, Hysters, Mechanic Motor Patrol, Mixers-21 cu. ft. or over, Push Cats, Pulls and Scrapers, Two Well Point Pumps, Pulverizer or Tiller, PugMill, Rubber-Tired Farm Type Tractor with Bulldozer/Blade/Auger or hi-lift over 1/2 yd., Jersey Spreader, Tract-Air used with Drill or Hi-Lift, Trenching or Ditching Machines, Wood Chipper w/Tractor, Self-Propelled Roller w/Blade, Equipment Greaser, Self-Propelled Bump Grinder on Concrete pavement, Boat Operator, Skid-Loaders, Tuggers, Lazer Screed, and Self-Propelled Chip Spreader (when others run conveyors).

Class 2. Any type tractor pulling any type roller or disc, Two Air Compressors (220 cu. ft. capacity or over), Two AirTract Drills, Air-Track Drill w/Compressor, Automatic Bins or Scales w/Compressor or Generator, Pipeline Boring Machine, Bulk Cement Plant w/Separate Compressor, Power Operated Bull Float, Hydra-Lift w/Single Motor, Straw Mulcher Blower w/Spout, Self-Propelled Roller/Compactor, Back-End man on Bituminous Surfacing Machine, oiler on milling machine.

Class 3. Air Compressor w/Valve driving piling, Boom or Winch Type Truck, Two Conveyors, Self-Propelled Concrete Saw, Form Grader, Truck Crane Oiler, Self-Propelled Vibrator, Rubber Tired Farm Type Tractor w/Blade/Bulldozer/Auger/hi-lift - 1/2 yd. or less, Elevator Operator, Man Lift (scissor lift) when lifting materials.

Class 4. Air-Track Drill (one), Belt Drag Machine, Power Broom, Mechanical Plasterer Applicator, Trac-Air, Air Compressor (220 cu. ft. or over) One, Air Compressor (under 220 cu. ft) four, Automatic Bin, Bulk Cement Plant w/Built-in Compressor running off same motor or electric motor, Fireman or Switchman, Self-Propelled Form Tamper, Light Plants (4), Welding Machines (4), Pumps (4), or Combination of four (4) Pumps, Light Plants, Welding Machines, Air-Compressors (under 220 cu. ft.), Mudjacks or Wood Chipper, Mixers - less than 21 cu. ft. Mortar Mixer w/Skip or Pump, Pipeline Tract Jack. One Operating Engineer may operate and maintain any combination of the following pieces of equipment, not to exceed four (4) which shall be within a reasonable distance, such combination may include any equipment in this classification: (Compressors, Light Plants, Generators, Welding Machines, Pumps or Conveyors), One Well- Point Pump, Two Motor Driven Heaters.

Class 5. One Air Compressor (under 220 cu. ft.), One Engine-Driven Conveyor, One Motor Driven Heater, One Light Plant, One Pump, One Welding Machine, One Ulmac or Equal Spreader, Oilers, and one Generator 10 kw or greater.

OPERATING ENGINEER - O & C (Oil and Chip Resealing ONLY). Includes the operation of all motorized heavy equipment used in oil and chip rsealing, including but not limited to operating self-propelled chip spreaders, and all types of rollers (both hard and rubber tired); and other duties pertaining to the operation or maintenance of heavy equipment relatd to oil and chip resealing.

Class 1. See Class 1 above for types of equipment operated. Class 2. See Class 2 above for types of equipment operated. Class 3. See Class 3 above for types of equipment operated. Class 4. See Class 4 above for types of equipment operated.

Class 5. See Class 5 above for types of equipment operated.

OPERATING ENGINEER RIVER WORK 1 - operate the following machines when working on River Work and Levee Work on the Mississippi and Ohio Rivers, Lakes and Tributaries: Crane, Shovel, Drageline, Scrapers, Dredge, Derrick, Pile-Driver, Push Boat, all power boat operators, Mechanic, Engineman on Dredge, Leverman on Dredge, All Bituminous Spreader machines, Backhoe, Backfiller, Boom, or Winch Cat, Bituminous Mixplane Machine, Blacksmith, Bituminous Surfacing Machine, Bulldozer, Truck Cranes, Hydraulic Truck Mounted Boom/Crane, Concrete Finishing Machine, or Spreader Machine, Concrete Breaker, Concrete or Pumpcrete Machines, Concrete Plant Operator, All Off Road Material Hauling Equipment, Dinky or Standard Locomotives, Well Drill, Elevating Grader, Fork-Lifts, Flexplane, Gradeall, Hi-Lift, Power Handblade Tugger type Hoist, Hoist Two Drum (or over one), Guyderrick, Hyster, Motor Patrol, Mixers - 21 Cu. Ft. or over, Push Cat, Pulls, & Scrapers, Pumps-Two Well Points, Equipment Greaser, P & H Pulverizer or Pulverizer equal to Pugmill, Pugmill, Rubber-Tired farm type tractor w/Bulldozer/Blade/Auger or Hi-Lift over ½ yard, Skimmer Scoops, Seaman Tiller, Jersey Spreader, Tract-Air used with Drill or Hi-Lift, Trenching or Ditching Machine, Wood Chipper w/Tractor, self-propelled roller w/Blade, Concrete Pumps and Small Equipment Operators.

OPERATING ENGINEER RIVER 2 - when working on River Work and Levee Work on the Mississippi and Ohio Rivers, Lakes and Tributaries shall be employed as the Oiler or Fireman on Crane, Dragline, Shovel, Dredge, Truck Crane, Pile Driver, Gradeall, Dinky or Standard Locomotive, Guy Derrick, Trenching Machine or Ditching Machine 80 H.P. and over, All Terrain (cherry-picker) with over 40 ton Lifting Capacity, Deck Oiler and Deckhands.

Other Classifications of Work:

For definitions of classifications not otherwise set out, the Department generally has on file such definitions which are available. If a task to be performed is not subject to one of the classifications of pay set out, the Department will upon being contacted state which neighboring county has such a classification and provide such rate, such rate being deemed to exist by reference in this document. If no neighboring county rate applies to the task, the Department shall undertake a special determination, such special determination being then deemed to have existed under this determination. If a project requires these, or any classification not listed, please contact IDOL at 618/993-7271 for wage rates or clarifications.

LANDSCAPING

Landscaping work falls under the existing classifications for laborer, operating engineer and truck driver. The work performed by landscape plantsman and landscape laborer is covered by the existing classification of laborer. The work performed by landscape operators (regardless of equipment used or its size) is covered by the classifications of operating engineer. The work performed by landscape truck drivers (regardless of size of truck driven) is covered by the classifications of truck driver.