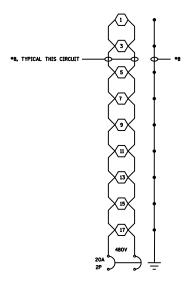
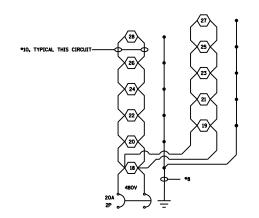


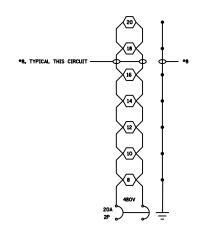
LIGHTING CKT 1 PROPOSED LIGHTING CONTROLLER NO. 1



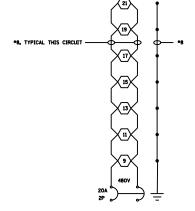
LIGHTING CKT 2 PROPOSED LIGHTING CONTROLLER NO. 1



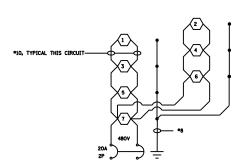
LIGHTING CKT 3
PROPOSED LIGHTING CONTROLLER NO. 1



LIGHTING CKT 1 PROPOSED LIGHTING CONTROLLER NO. 2



LIGHTING CKT 2 PROPOSED LIGHTING CONTROLLER NO. 2

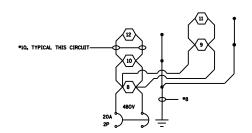


LIGHTING CKT 3
PROPOSED LIGHTING CONTROLLER NO. 2

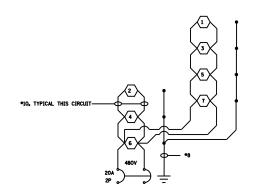
SCALE:

NOTES:

1. ALL NECESSARY REVISIONS TO THE WIRING SHOWN ON THIS SHEET SHALL BE MADE AT NO ADDITIONAL COST TO THE DEPARTMENT AND TO THE SATISFACTION OF THE ENGINEER.



LIGHTING CKT 1 PROPOSED LIGHTING CONTROLLER NO. 3



LIGHTING CKT 2 PROPOSED LIGHTING CONTROLLER NO. 3

FILE NAME =	USER NAME = laughlinrl	DESIGNED -	REVISED -		
c:\pw_work\PWIDOT\LAUGHLINRL\dms76543\[672C46-sht-details.dgn	DRAWN -	REVISED -	l	
	PLOT SCALE = 40.0000 '/ IN.	CHECKED -	REVISED -	l	
	PLOT DATE = Feb-05-2009 02:56:08PM	DATE -	REVISED -	1	

STATE	OF ILLINOIS
DEPARTMENT O	F TRANSPORTATION

LIGHTING CIRCUITS			F.A.P RTE.	SECTION	COUNTY	TOTAL SHEETS	SHEE			
						668	28L-1	SANGAMON	20	13
								CONTRACT	NO.	72C4
	SHEET NO.	OF	SHEETS	STA.	TO STA.		ILLINOIS FED. AID PROJECT			