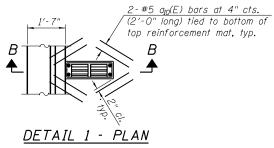
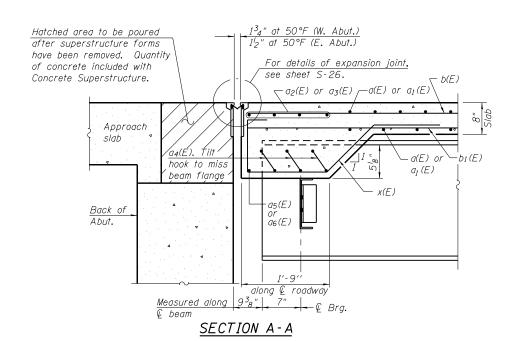



SECTION B-B

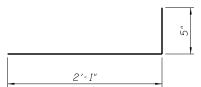


Note: Cut longitudinal reinforcement to clear drainage scuppers.

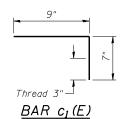


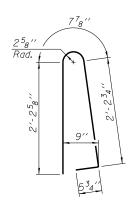


BAR 04(E)

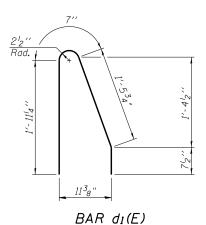


BAR ag(E)





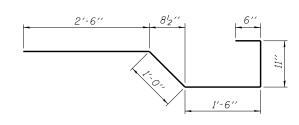
BAR d(E)



<u>SUPERSTRUCTURE</u> <u>BILL OF MATERIAL</u>

Bar	No.	Size	Length	Shape	
a(E)	842	#5	42'-10''		
a _I (E)	842	#5	53′-6′′		
a ₂ (E)	8	#5	46′-11′′		
a3(E)	8	#5	58′-7′′		
04(E)	84	#5	7′-6′′	ſ	
a5(E)	2	#5	55′-7′′		
a6(E)	2	#5	43'-5''		
a7(E)	483	#6	15′-9′′		
a ₈ (E)	479	#6	21'-5"		
a9(E)	578	#5	2'-6''		
a <u>ıo</u> (E)	48	#5	2'-0''		
b(E)	1232	#5	29'-2''		
b _I (E)	972	#5	27'-0''		
b2(E)	190	#6	53′-10′′		
c(E)	289	#5	13′-6′′		
c1(E)	576	#5	1'-4''		
d(E)	630	#5	5′-7′′	Λ	
$d_I(E)$	630	#5	4'-7'2"	<u> </u>	
O/(L)	030		' ' ' ' ' '	11)	
e(E)	28	#4	19'-7''		
e _I (E)	84	#4	19'-4''		
e ₂ (E)	64	#4	14'-5''		
e3(E)	56	#4	17'-6''		
e4(E)	12	#4	27'-7''		
e5(E)	4	#4	36′-6′′		
e ₆ (E)	8	#8	41'-11''		
e ₇ (E)	8	#8	14'-5''		
e ₈ (E)	4	#8	38′-1′′		
x(E)	150	#5	6′-5′′	7	
7-1-6:		0			
Reinforcement Bars, Epoxy Coated			Pound	212,240	
Concrete			Cu. Yds.	918.8	
Superstructure			cu. rus.	310.0	

Bars indicated thus 1 x 7 - #8 etc. indicates 1 line of bars with 7 lengths per line.



BAR x(E)



USER NAME =	DESIGNED	-	BAR	REVISED	
	CHECKED	-	AMK	REVISED	
PLOT SCALE =	DRAWN	-	BAR	REVISED	
PLOT DATE = 02/28/2014	CHECKED	-	AMK	REVISED	

STATE OF ILLINOIS
DEPARTMENT OF TRANSPORTATION

DECK DETAILS STRUCTURE NO. 022–0512		SECTION	COUNTY	TOTAL SHEETS	SHEET NO.
		652-A	DuPAGE	383	181
		CONTRACT NO. 60R06			
CHEET NO C.10 OF C.E3 CHEETC		T T	IID DDG FOX		