#### GENERAL NOTES

- Reinforcement bars designated (E) shall be epoxy coated.
- 2. Form liner textured surface shall be applied to the wingwalls, retaining walls and noise abatement walls. The finish shall consist of a rolled Ashlar Stone finish and shall have a minimum 0.75 in impression.
- The pattern produced on the exposed surfaces of the concrete wingwalls, retaining walls and the noise abatement walls shall be identical. The concrete stain applied to the surfaces of all of those items shall also be identical. The Contractor shall provide all necessary coordination and direction with its vendor manufacturing the noise abatement walls to assure the same concrete form liners and stain are used for them as those for the cast-in-place wingwalls and retaining walls.

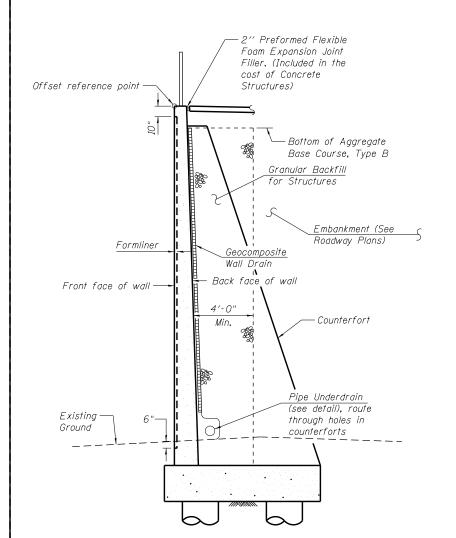
#### INDEX OF SHEETS

- SE-1 General Plan and Elevation
- SE-2 General Notes, Index of Sheets and Bill of Material
- SE-3 Detailed Plan and Elevation 1
- SE-4 Detailed Plan and Elevation 2
- SE-5 Detailed Plan and Elevation 3
- SE-6 Detailed Plan and Elevation 4
- SE-7 Detailed Plan and Elevation 5
- SE-8 Detailed Plan and Elevation 6
- SE-9 Miscellaneous Details
- SE-10 Soil Borings 1
- SE-11 Soil Borings 2
- SE-12 Soil Borings 3 SE-13 Soil Borings 4
- SE-14 Soil Borings 5
- SE-15 Soil Borings 6

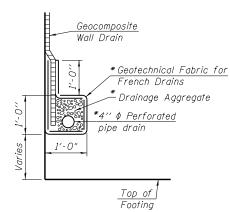
### TOTAL BILL OF MATERIALS

Item	Unit	Total
Structure Excavation	Cu. Yd.	2 <b>,</b> 125
Concrete Structures	Cu. Yd.	1,623.7
Form Liner Textured Surface	Sq. Ft.	10,706
Reinforcement Bars	Pound	366,130
Reinforcement Bars, Epoxy Coated	Pound	226,460
Bicycle Railing, Special	Foot	539
Parapet Railing, Special	Foot	533
Name Plates	Each	1
Drilled Shaft in Soil	Cu. Yd.	1,454
Drilled Shaft in Rock	Cu. Yd.	46
Geocomposite Wall Drain	Sq. Yd.	1,207
Granular Backfill for Structures	Cu. Yd.	1,807
Temporary Sheet Piling	Sq. Ft	8,806
Pipe Underdrains for Structures 4"	Foot	806
Staining Concrete Structures	Cu. Ft.	10,706

Note: Bill of Material shown for Retaining Wall quantities only. For Bridge Bill of Material, see Sheet S-6.

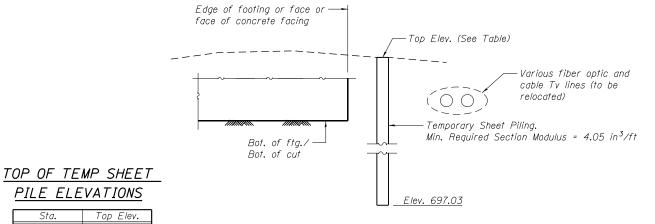


SECTION THRU RETAINING WALL



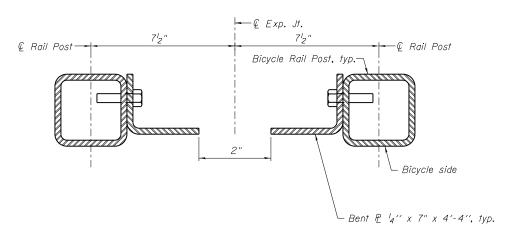
#### PIPE UNDERDRAIN DETAIL

\*Included in the cost of Pipe Underdrains for Structures.



## TEMPORARY SHEET PILING

(Looking East)



# SECTION THRU BICYCLE RAILING POSTS AT EXPANSION JOINTS

For additional dimensions and details, see Sheet S-23 of the bridge plans.



USER NAME =	DESIGNED -	KMP	REVISED
	CHECKED -	AMK	REVISED
PLOT SCALE =	DRAWN -	BAR	REVISED
PLOT DATE = 02/28/2014	CHECKED -	AMK	REVISED

STATE OF ILLINOIS **DEPARTMENT OF TRANSPORTATION** 

PILE ELEVATIONS

Top Elev.

712.90

711.60

Sta.

127+70.00

130+90.00

GENERAL NOTES, BILL OF MATERIALS, AND INDEX OF SHEETS	F.A RTI			
STRUCTURE NO. 022-W071	31			
31110C1011L 1VO. 022-VV071				

SECTION COUNTY 652-A DuPAGE 383 267 CONTRACT NO. 60R06