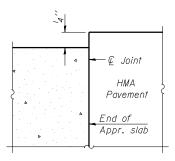


- ** Preformed flexible foam expansion joint filler according to Article 1051.09 of the Std. Specifications; full depth of slab, full length of wingwall. Typ. each wingwall.
- *** See Roadway plans for details and quantities.

Note

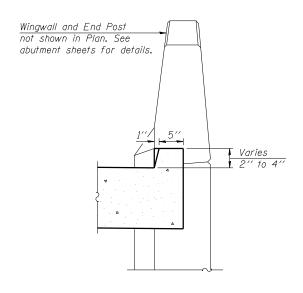
See sheet 39 of 113 for Sections C-C & D-D and View E-E. $a_6(E)$ thru $q_{10}(E)$ bar spacings measured along Q WBL. Bars indicated thus 15 x 2-#4 etc. indicates 15 lines of bars with 2 lengths per line.

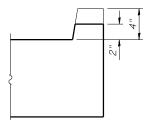
Order all bars full length. Cut bars in field to fit inlet boxes.



FLEXIBLE PAVEMENT

DETAIL A





<u>VIEW B-B</u>

VIEW F-F

(Sheet 1 of 2)



| USER NAME = has | | DESIGNED | - | SHL | 06/13 | REVISED | - | |
|--------------------------|------------|----------|---|---------|-------|---------|---|---|
| ESCA PROJECT NO. 1070.09 | | CHECKED | - | MTD | 08/13 | REVISED | - | |
| | | DRAWN | - | DWH/JPC | 08/13 | REVISED | _ | |
| PLOT DATE = 1/28/2014 | 1:07:36 PM | CHECKED | - | ELH | 10/13 | REVISED | - | |
| | | | | | | | | _ |

STATE OF ILLINOIS
DEPARTMENT OF TRANSPORTATION

| RIDGE | | | | | | DETAILS 26-0106 | – WB | |
|-------|-------|-----|----|----|-----|--------------------|------|--|
| | SHEET | NO. | 38 | OF | 113 | SHEETS | | |

F.A. I. RTE. SECTION COUNTY TOTAL SHEETS NO.

70 (26-3B-1, 3B-1(3))BR FAYETTE 277 I18

CONTRACT NO. 74175