

STANDARD BAR SPLICER ASSEMBLY

Minimum Lap Lengths						
Bar size to be spliced	Table 1	Table 2	Table 3	Table 4	Table 5	Table 6
3, 4	1'-5''	1'-11''	2'-1''	2'-4''	2'-7''	2'-11''
5	1'-9''	2'-5''	2'-7''	2'-11''	3'-3''	3'-8''
6	2'-1''	2'-11''	3'-1''	3′-6″	3'-10''	4'-5''
7	2'-9''	3'-10''	4'-2''	4'-8''	5'-2''	5'-10''
8	3'-8''	5'-1''	5′-5″	6'-2''	6′-9″	7'-8''
9	4'-7''	6′-5′′	6'-10''	7'-9''	8'-7''	9′-8′′

Table 1: Black bar, 0.8 Class C

Table 2: Black bar, Top bar lap, 0.8 Class C

Table 3: Epoxy bar, 0.8 Class C

Table 4: Epoxy bar, Top bar lap, 0.8 Class C

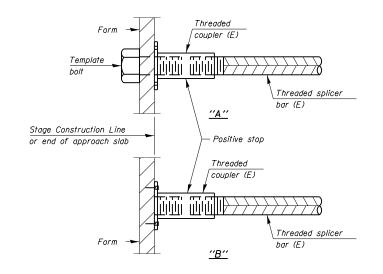
Table 5: Epoxy bar, Class C Table 6: Epoxy bar, Top bar top, Class C

1-27-12

Threaded splicer bar length = min. lap length + l_2'' + thread length

* Epoxy not required on Bar Splicer Assembly components used in conjunction with black bars.

Location	Bar	No. assemblies	Table for minimum		
Location	size	required	lap length		
Approach Footing	#5	320	3		
Approach Slab (Top)	#4	136	3		
Approach Slab (Bot.)	#5	248	3		

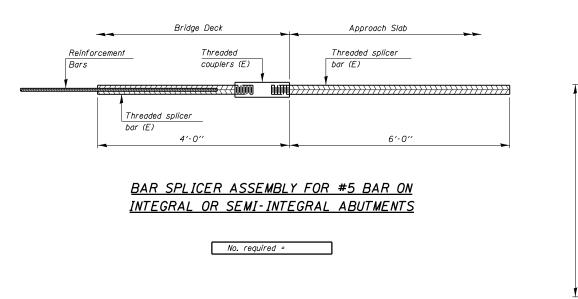


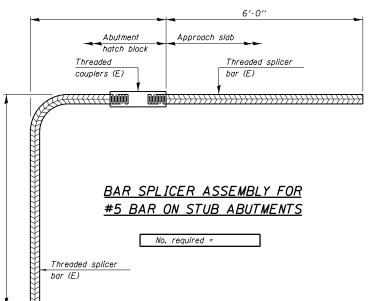
INSTALLATION AND SETTING METHODS

"A" : Set bar splicer assembly by means of a template bolt.

"B" : Set bar splicer assembly by nailing to wood forms or cementing to steel forms.

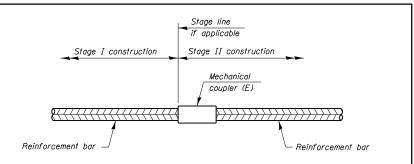
(E) : Indicates epoxy coating.





BSD-1

FILE NAME =	USER NAME = rollavr	DESIGNED -	REVISED -		BAR SPLICER ASSEMBLY AND MECHANICAL SPLICER DETAILS			F.A.I. RTF.	SECTION	COUNTY	TOTAL SHEET
c:\pw_work\pwidot\rollavr\d0278568\7827	i-shth.dgn	DRAWN -	REVISED -	STATE OF ILLINOIS				57/64	(41-3-1)RS-1;(41-8)RS-2	JEFFERSON	235 152
	PLOT SCALE = 30.0000 ' / in.	CHECKED -	REVISED -	DEPARTMENT OF TRANSPORTATION	SCALE: SHEET 7 OF 7 SHEETS STA. TO STA.				CONTRAC	T NO. 78276	
Default	PLOT DATE = 3/6/2014	DATE -	REVISED -					ILLINOIS FED. A	AID PROJECT		



STANDARD MECHANICAL SPLICER

Location	Bar size	No. assemblies required				

<u>NOTES</u>

Splicer bars shall be deformed with threaded ends and have a minimum 60 ksi yield strength.

All reinforcement shall be lapped and tied to the splicer bars. Bar splicer assemblies shall be epoxy coated according to the requirements for reinforcement bars. See Section 508 of the Standard Specifications. See approved list of bar splicer assemblies and mechanical splicers for alternatives.