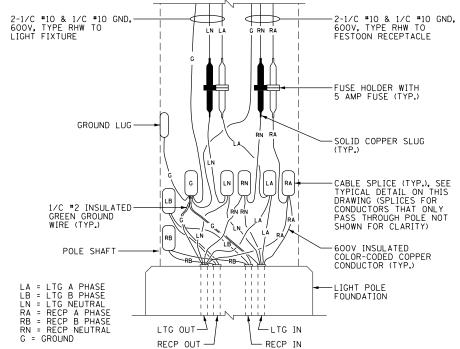
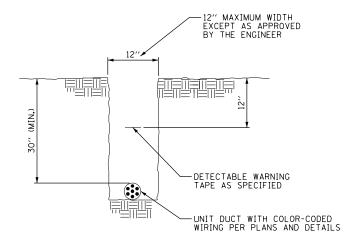


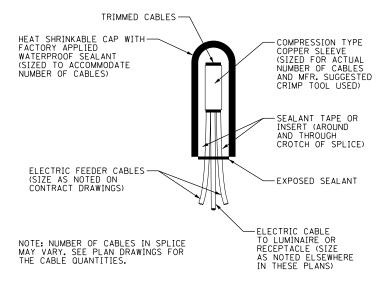
TYPICAL LIGHTING UNIT AND RECEPTACLE WIRING DIAGRAM N.T.S.



TYPICAL POLE BASE WIRING DETAIL



TYPICAL UNIT DUCT IN TRENCH DETAIL



TYPICAL SPLICE DETAIL N.T.S.

SCALE: NONE

FILE NAME =	USER NAME = Frank_Stallone	DESIGNED -	MAE	REVISED -
D160F05-SHT-E23.dgn		DRAWN -	WM	REVISED -
	PLOT SCALE = 2:0.0000000 ':' / in.	CHECKED -	DAD	REVISED -
SHT_PLAN	PLOT DATE = 3/14/2013	DATE -	03/13/13	REVISED -

STATE OF ILLINOIS						
DEPARTMENT OF TRANSPORTATION						

US 45 (LaGRANGE ROAD)						F.A.P RTE.	SECTION	COUNTY	TOTAL SHEETS	SHEET NO.			
ELECTRICAL WIRING DIAGRAMS & DETAILS					330	103R-3	соок	932	549				
						E-23		CONTRACT NO. 60F05		OF 05			
	SHEET	1	OF	1	SHEETS	STA.	TO	STA.	ILLINOIS FED. AID PROJECT				