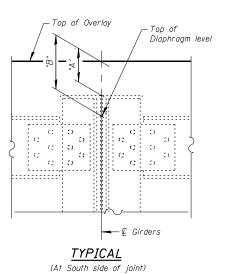
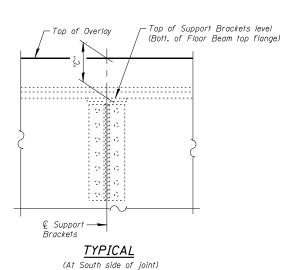
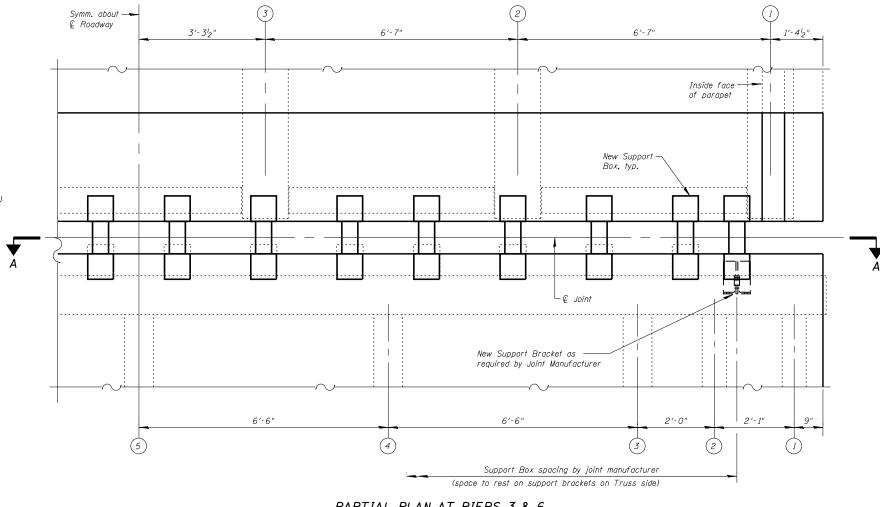
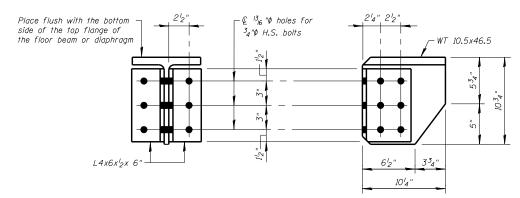
### TRUSS SIDE

THOSS SIDE				
Support	Dim. "C" at © Support			
Α	9³ <sub>16</sub> "			
В	9716"			
С	9 <sup>7</sup> 8"			
D	10 <sup>5</sup> 16 "			
Ε	10"16"			
F	11'16"			
G	11 <sup>1</sup> 2"			
Н	11 <sup>15</sup> 16 "			
	12 %"			









## NEW SUPPORT BRACKET DETAILS

(Cost included with Modular Expansion Joint 6")

Modular Expansion Joint shall be designed according to the latest ASTM Specifications for HS20 Loading with 30% Impact and for minimum movement of  $\pm 3$ " (Total of 6"). See Special Provisions for Modular Expansion Joint.

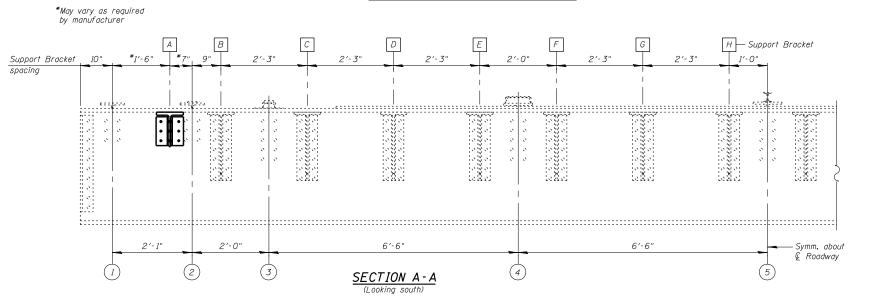
Joint shall be fabricated and installed according to the manufacturer's recommendations and as approved by the Engineer. Support brackets may be added as required by Modular Expansion Joint Fabricator. See New Support Bracket Details. Cost included with Modular Expansion Joint. Joint shall be fabricated to conform to the existing cross slopes. See Sht's, S3 & S4 for details. Match existing conditions.

Cost of all hardware and installation of steel bearing shim plates and additional reinforcement required to anchor the joint to the slab shall be included with "Modular Expansion Joint".

The Inorganic zinc rich primer / acrylic / acrylic paint system shall be used for shop and field painting of new structural steel except no top coat required in non-exposed areas. The color of the acrylic finish coat shall be Gray, Munsell No. 5B 7/1. See Special Provision for "Cleaning and Painting New Metal Structures".

Modular Expansion Joints shall be assembled in their final relative position with the ends in place for shop inspection and acceptance.

# PARTIAL PLAN AT PIERS 3 & 6



## BILL OF MATERIAL

DESCRIPTION	UNIT	TOTAL
Modular Expansion Joint 6"	Foot	36

CHRISTIAN-ROGE & ASSOCIATES, INC. ASSOCIATES, INC.

	USER NAME = IDOT	DESIGNED -		J.C.N./B.N.S./J.W.	REVISED	-
دا		CHECKED	-	B.N.S./J.W.	REVISED	-
	PLOT SCALE = 100.0000 ' / IN.	DRAWN	-	F.M.	REVISED	-
	PLOT DATE = 1/18/2013	DATE	-	JANUARY 16, 2013	REVISED	-
_						

STATE OF ILLINOIS **DEPARTMENT OF TRANSPORTATION** 

MODULAR	JOINT DETAILS STRUCTURE NO.		& 6-NORTHBOUND	F
	OTHOOTOHE NO.	033-0003		
	SHEET NO. S30 OF S	60 SHEETS		H

RTE. SECTION COUNTY SHEETS NO		ILL INOIS FED	. AI	D PROJECT		
RTE. SECTION COUNTY SHEETS NO	CONTRACT					OR62
	55	87B, D-BR-I		WILL	106	69
	F.A.I. RTE.	SECTION		COUNTY	TOTAL SHEETS	SHEE NO.