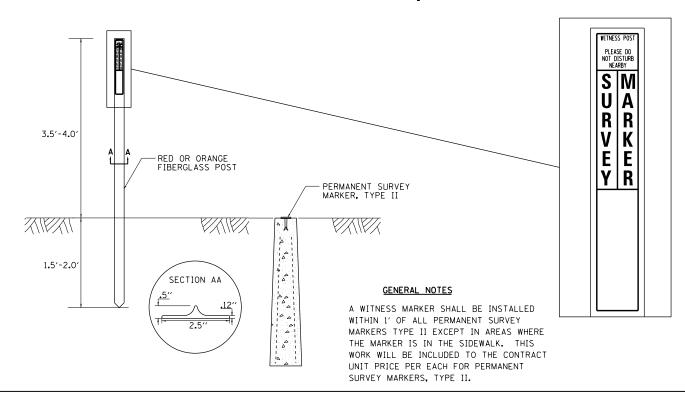
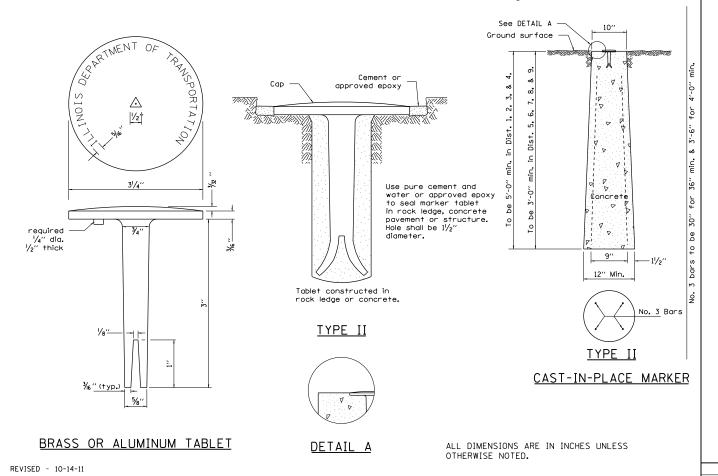
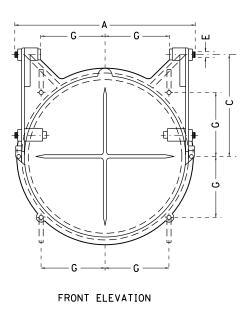
WITNESS MARKER FOR PERMANENT **SURVEY MARKERS, TYPE II**

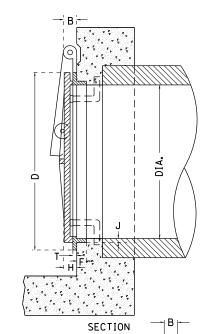


PERMANENT SURVEY MARKERS, TYPE II



AUTOMATIC FLAP GATE





IT IS INTENTED THAT THE AUTOMATIC FLAP GATES SHALL BE A COMMERCIAL PRODUCT PRODUCED BY A RELIABLE MANUFACTURER. THE GATE MAY BE MADE OF CAST IRON, CAST STEEL OR OTHER SUITABLE MATERIALS. THE DESIGN MAY DIFFER FROM THE DRAWING IF IT WILL WORK IN A SATISFACTORY, TROUBLE FREE MANNER AND WILL WITHSTAND THE WATER PRESSURE AT THE INSTALLATION LOCATION. THE GATE SHALL BE APPROVED BY THE ENGINEER.

THE SIZE OF AUTOMATIC FLAP GATES SHALL REFER TO THE DIAMETER OF THE OUTLET PIPE OR OPENING.

THIS WORK SHALL BE PAID FOR AT THE CONTRACT UNIT PRICE EACH FOR FLAP GATE OF THE SIZE SPECIFIED AND SHALL INCLUDE ALL MATERIALS AND COMPLETE INSTALLATION.

С

51

55 1/4

ALL DIMENSIONS ARE IN INCHES

Α

79

86

92 1/2

2 1/2

3 1/2

DIAM

72

78

SECTION SHOWING METHOD OF APPLICATION TO CORRUGATED METAL PIPE

1 1/8

73.2

G 3 % 4 3/₈ 10 3/4 12 3/4 7 1/8 1 1/8 12 14 3/4 $14 \frac{1}{2}$ 17 1/4 9 1/8 1 1/2 16 3/4 17 3/4 10 % 17 3/4 1 1/4 6 1/4 1 1/2 19 1/4 11 1/4 1 1/4 16 18 3/4 22 1/4 12 % 21 8 1/4 20 $24 \frac{3}{4}$ 14 1/8 23 3/4 21 25 1/4 14 1/8 $24 \frac{1}{4}$ 8 % 9 3/4 24 27 1/2 28 1/4 17 30 35 1/4 20 1/2 34 41 1/2 36 $2 \frac{1}{2}$ 40 1/8 14 % 16 5/8 42 47 1/2 29 3/4 47 53 1/2 2 3/4 19 1/16 2 1/4 48 2 1/2 34 54 54 60 ¾ 2 1/2 38 62 1/4 2 3/4 22 2 1/2 1 1/4 2 3/4 24 1/4 60 67 42 68 1/2 47 1 1/4 2 1/8 26 1/2 66 73 3/8 2 1/2 75

TABLE OF DIMENSIONS

D

REVISED - 10-14-11			F.A.U. RTE.	SEC1	TION	COUNTY	TOTAL	SHEET NO.
REVISED -	REGION 2 / DISTRICT 2 STANDARD			40BR		ROCK ISLAND	225	155
REVISED -					5 17			64341
REVISED -	SCALE: 40.0000 / 10 SHEET NO. OF SHEETS STA.	TO STA.	FED. RO	AD DIST. NO.	ILLINOIS FED. AI			

1 1/4

1 1/4

1 1/2

3 1/2

82

88 3/4

95 1/2

29

31 3/8

33 3/4