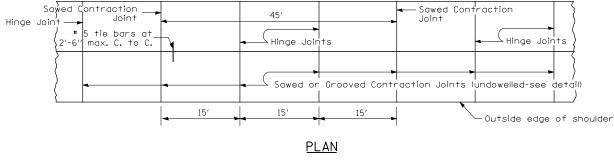
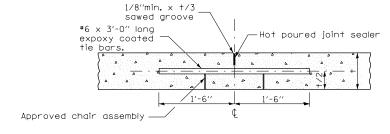


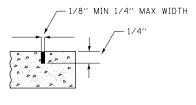
PLAN
EXISTING JOINTED PORTLAND CEMENT CONCRETE PAVEMENT



## TYPICAL P.C.C. PAVED SHOULDER ADJACENT TO JOINTED PAVEMENT

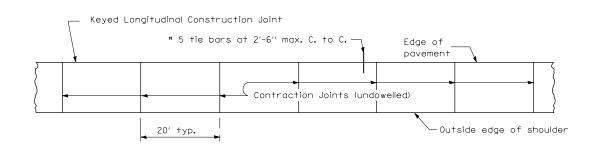


DETAIL OF HINGE JOINT



DETAIL OF
Sawed or Grooved
Contraction Joint
For

TYPICAL P.C.C. PAVED SHOULDER



## PLAN TYPICAL P.C.C. PAVED SHOULDER ADJACENT TO CONTINUOUSLY REINFORCED PAVEMENT

## GENERAL NOTE

#4 tie bars may be used when the pavement is less than 9" thick.

FILE NAME =	USER NAME = kedasar	DESIGNED -	REVISED -		DETA	AILS OF EXISTING JOINTED P.C.C. PAVEMENT(HINGE–JOINT)	F.A.I.	SECTION	COUNTY	TOTAL SHEET
c:\pw_work\pwidot\kedasar\d0329897\[	570980-sht-plans.dgn	DRAWN -	REVISED -	STATE OF ILLINOIS	AND ADJACENT P.C.C. SHOULDER			D5 PATCHING 2013-4	McLean	19 19
	PLOT SCALE = 40.0000 '/ in.	CHECKED -	REVISED -	DEPARTMENT OF TRANSPORTATION		AND ADJACENT P.C.C. SHOULDER			CONTRACT	NO. 70854
	PLOT DATE = 1/24/2013	DATE -	REVISED -		SCALE:	SHEET NO. 1 OF 1 SHEETS STA. TO STA.	ILLINOIS FED. AID PROJECT			