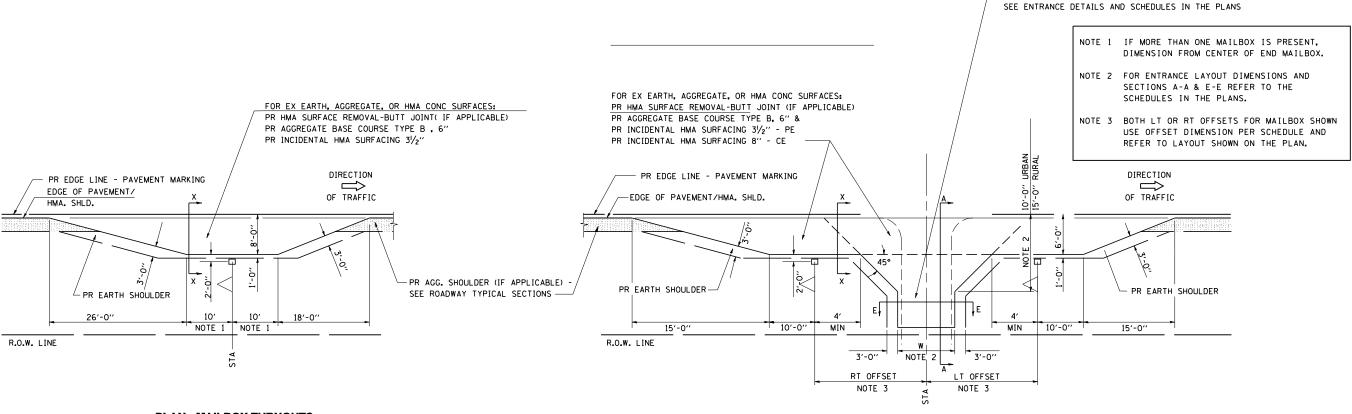
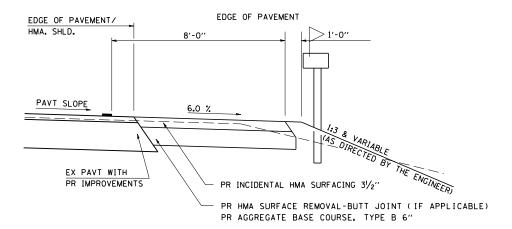
DETAILS OF MAILBOX TURNOUTS

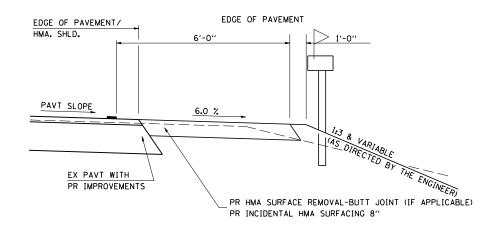


PLAN - MAILBOX TURNOUTS



SECTION X-X THRU MAILBOX TURNOUT ALSO APPLIES TO MAILBOX TURNOUTS COMBINED WITH EX EARTH, AGGREGATE, OR HMA PE & FE

PLAN - COMBINED MAILBOX TURNOUT WITH TRAILING OR LEADING ENTRANCE



MATCH EX SURFACE TYPE (AGGREGATE OR BETTER)

SECTION X-X THRU MAILBOX TURNOUT
COMBINED WITH EX EARTH, AGGREGATE, OR HMA CE

CEC	Cummins Engineering Corporation				
Civil and Structural Engineering					

	JOB = 2265.11	DESIGNED	-		REVISED	-	2/19/03	(JCN
7	FILE NAME = D672F74-sht-ent.dgn	DRAWN	-	CADD	REVISED	-	4/01/04	(JCN
1	PLOT SCALE = 20.0000 '/ IN.	CHECKED	-	JCN	REVISED	-	8/01/07	(JCN
_	PLOT DATE = 2/4/2013	DATE	-	FEBRUARY 23, 1999	REVISED	-		

STATE	OF	ILLINOIS
DEPARTMENT (DF 1	RANSPORTATION

DISTRICT 6 I	DETAILS	FOI	R RURA	L / URE	BAN ENTRANCE &	S. R
					R (3R - PROJECTS)	
SCALE:	SHEET NO.	OF	SHEETS	STA.	TO STA.	FE

S.B.I. RTE.		SECT	ION			COUNTY	TOTAL SHEETS	SHE
126		(110)	I-2			SANGAMON	93	55
						CONTRACT	NO.	72F 74
FED BO	TZIO OAC	NO	THE TWO IS	FFD	AID	PROJECT		