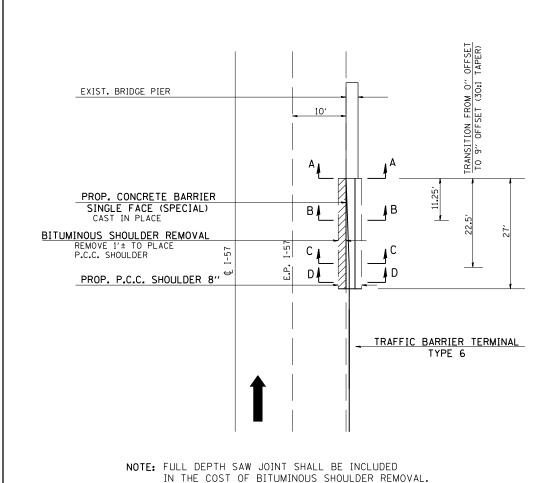
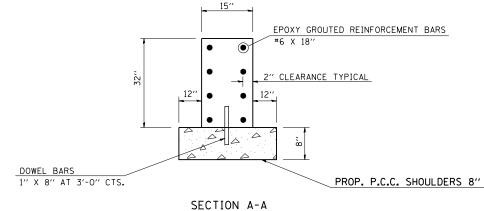
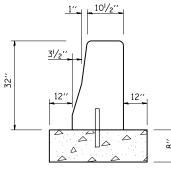
DETAIL: CONCRETE BARRIER SINGLE FACE, (SPECIAL)







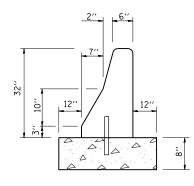
SECTION B-B

EXIST. PIER

. /

TO BE USED:

NB AND SB LANES S.N. 100-0044

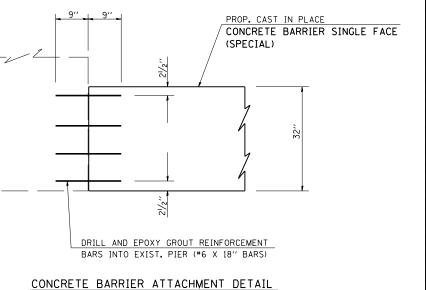


NOTE:

SECTION C-C SECTION D-D

> MATCH BARRIER SHAPE AND REINFORCEMENT AS SHOWN ON STANDARD 637001

FILE NAME =	USER NAME = \$USER\$	DESIGNED - JRD	REVISED -			F.A.I. SECTION COUNTY SHEET SHEET NO
\$FILEL\$		DRAWN - MSK	REVISED -	STATE OF ILLINOIS	DISTRICT DETAILS	57 (X1-6-2,X1-5,(X1-4-1BR-1))R-1 WILLIAMSON 202 113
	PLOT SCALE = \$SCALE\$	CHECKED - SLD	REVISED -	DEPARTMENT OF TRANSPORTATION		CONTRACT NO. 78334
	PLOT DATE = \$DATE\$	DATE - 02/01/2013	REVISED -		SCALE: N. T. S. SHEET NO. 1 OF 7 SHEETS STA. TO STA.	ILLINOIS FED. AID PROJECT



NO ABOVE GRADE PORTION OF THE APPROACH END OF THE CONCRETE BARRRIER OR ATTACHED GUARDRAIL SHALL BE WITHIN 10' OF THE EDGE OF PAVEMENT.

EPOXY GROUTED REINFORCEMENT BARS AND DOWEL BARS TO BE INCLUDED IN THE COST PER FOOT OF CONCRETE BARRIER SINGLE FACE, (SPECIAL)