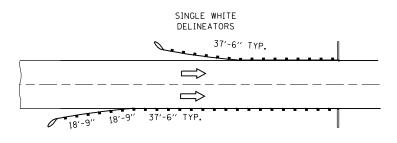
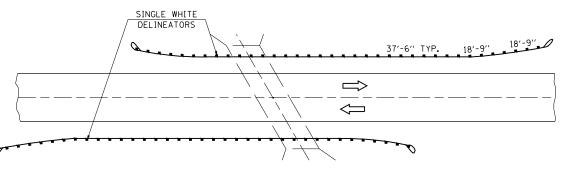
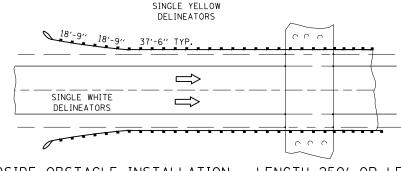
# TYPICAL GUARDRAIL DELINEATION



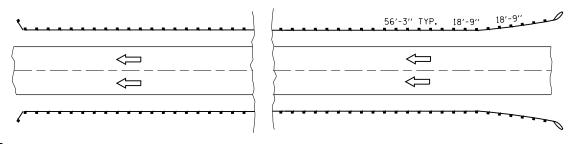
BRIDGE APPROACH INSTALLATION (TWO-WAY TRAFFIC)



ROADSIDE OBSTACLE INSTALLATION - LENGTH 250' OR LESS (TWO WAY TRAFFIC)

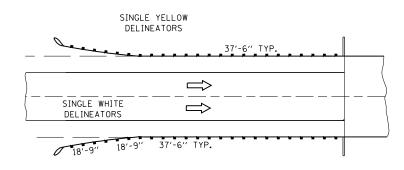


ROADSIDE OBSTACLE INSTALLATION - LENGTH 250' OR LESS (ONE WAY TRAFFIC)




EMBANKMENT OR ROADSIDE OBSTACLE INSTALLATION-LENGTH GREATER THAN 250'

(ONE-WAY TRAFFIC SHOWN DELINEATOR SPACING FOR TWO-TRAFFIC SIMILAR. DELINEATOR COLOR WILL BE THE SAME AS THE ADJACENT PAVEMENT EDGE MARKING)



### BRIDGE APPROACH INSTALLATION (ONE-WAY TRAFFIC)

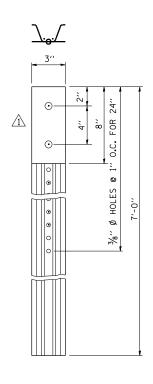


## GRAPHICS SHOWING SPACING OF GUARDRAIL DELINEATORS AT SOME COMMONLY USED BRIDGE APPROACHES

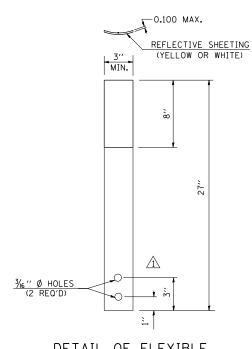
## GENERAL NOTES

- 1. THE UNIT PRICE OF DELINEATOR INCLUDES: COST(S) OF DELINEATOR FACE(S), POST, HARDWARE, AND INSTALLATION.
- 2. DELINEATOR FACE WILL BE ENCAPSULATED LENS REFLECTIVE SHEETING.
- 3. DELINEATORS ON STEEL POSTS
  - A. DELINEATOR FACE SHALL BE PLACED ON 0.06" SHEET ALUMINUM OR 14 GAGE GALVANIZED SHEET STEEL
  - B. DELINEATOR POSTS SHALL BE GALVANIZED STEEL U-SECTION POSTS (2.0 TO 2.5 LBS PER FT.). THE POSTS ARE TO BE FABRICATED BEFORE THE METAL IS GALVANIZED. RADIUS IN BENDS OF POST CROSS-SECTION NOT TO EXCEED 13/32 INCH FOR HOT ROLLED SECTION.
  - C. WHEN COVER OVER A DRAINAGE STRUCTURE IS LESS THAN THE NORMAL DELINEATOR POST DEPTH, THE DELINEATOR POSTS WILL BE FIELD CUT, DRILLED AND FASTENED TO THE BACK OF THE GUARDRAIL POSTS WITH (2) 1/4" LAG SCREWS.
- 4. DELINEATORS ON FLEXIBLE POSTS
  - A. DELINEATOR POSTS SHALL BE WHITE IN COLOR.
- B. THE DELINEATOR POSTS WILL BE SECURED TO METAL GUARDRAIL POSTS BY TWO HUCK RIVETS (PIN #C6LB-R6-7C; COLLAR #3LCW-2R6-6) OR EQUIVALENT. A 3/8" GALVANIZED FLANGED NUT WILL BE PLACED BETWEEN THE DELINEATOR POST AND GUARDRAIL POST ON EACH RIVET.

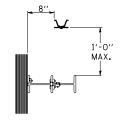
HOLES IN THE STEEL GUARDRAIL POSTS SHALL BE 1/4" DIAMETER AND MAY BE SHOP FABRICATED OR FIELD DRILLED.



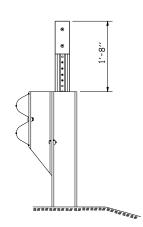
DETAIL OF A SINGLE WHITE OR SINGLE YELLOW DELINEATOR



DETAIL OF FLEXIBLE GUARDRAIL DELINEATOR



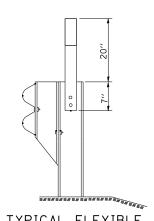
PLAN VIEW



TYPICAL STEEL POST GUARDRAIL DELINEATOR INSTALLATION



PLAN VIEW



TYPICAL FLEXIBLE GUARDRAIL DELINEATOR **INSTALLATION** 

57 (X1-6-2,X1-5,(X1-4-1BR-1))R-1 WILLIAMSON 202 116

COUNTY

CONTRACT NO. 78334

SECTION

|          | KE VISIONS |        |  |
|----------|------------|--------|--|
|          | DRAWN      | 5-17-  |  |
|          | REVISED    |        |  |
|          | RESIZED    | 05-06- |  |
| TD. 9-42 |            |        |  |

| STATE OF ILLINOIS<br>DEPARTMENT OF TRANSPORTATION | DISTRICT DETAIL | S |
|---|-----------------|---|
|   |                 |   |

SCALE: N. T. S. SHEET NO. 4 OF 7 SHEETS STA. TO STA.

#### FILE NAME \$FILEL\$

| = | USER NAME = \$USER\$   | DESIGNED - JRD    | REVISED - |
|---|------------------------|-------------------|-----------|
|   |                        | DRAWN - MSK       | REVISED - |
|   | PLOT SCALE = \$SCALE\$ | CHECKED - SLD     | REVISED - |
|   | PLOT DATE = \$DATE\$   | DATE - 02/01/2013 | REVISED - |