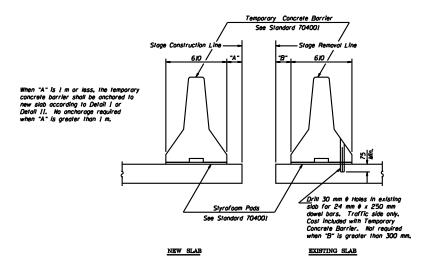
CONTRACT NO. 70513

MOUTE NO.	520104	co	pa T +	1914	48 .	SHEET NO.	o. <i>10</i>
FAI 55	•	MCLE	AN.	87	68	IOA SHEETS	ś
PED. ROAD DIST. NO. 7		ILL MOIS	PEG. AID PROJECT:				

• (57-4)RS-3 & I



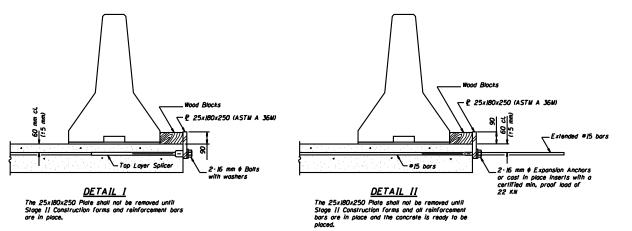
<u>NOTES</u>

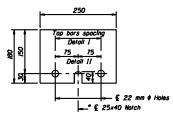
Detail 1 - With Bar Spileer or Couplers:
Connect one (I) 25x180x250 steel € to the
top layer of couplers with 2-16 mm ♦ bolts
screwed to coupler at approximate € of
each 3 m barrier panel.

Detail 11 - With Extended Reinforcement Bars:
Connect one (I) 25x180x250 steel € to the
concrete slob with 2-16 mm ♦ Expansion Anchors
or cast in place Inserts spaced between the
top layer of reinforcement at approximate € of
each 3 m barrier panel.

Cost of anchorage included with Temporary Concrete Barrier.
All dimensions are in millimeters (mm) except as noted.

SECTIONS THRU SLAB





P 25x180x250
* Required only with Detail []

DESIGNED	GAE	
CHECKED	JDA	
DRAWN	NO	
DRAWN		_
CHECKED	GAE	

TEMPORARY CONCRETE BARRIER F.A.I. 55 OVER BUSINESS U.S. 51 SECTION (57-4)RS-3 & I MCLEAN COUNTY SN 057-0024 (NB) SN 057-0025 (SB) STA. 37+474.206