

STANDARD BAR SPLICER ASSEMBLY

Minimum Lap Lengths							
Bar size to be spliced	Table 1 Table 2		Table 3	Table 4	Table 5		
3, 4	1'-5''	1'-11''	2'-1''	2'-4''	2'-3''		
5	1'-9''	2'-5''	2'-7''	2'-11''	2′-10′′		
6	2'-1''	2'-11''	3′-1′′	3′-6″	3'-4''		
7	2'-9''	3′-10′′	4'-2''	4′-8′′	4'-6''		
8	3′-8′′	5′-1′′	5′-5′′	6'-2''	5′-10′′		
9	4'-7''	6′-5′′	6′-10′′	7'-9''	7'-5''		

Table 1: Black bar, 0.8 Class C

Table 2: Black bar, Top bar lap, 0.8 Class C

Table 3: Epoxy bar, 0.8 Class C

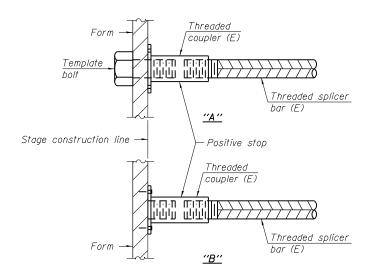
Table 4: Epoxy bar, Top bar lap, 0.8 Class C

Table 5: Epoxy bar, Top bar lap, Class B

Threaded splicer bar length = min. lap length + $l_2^{\prime\prime}$ + thread length

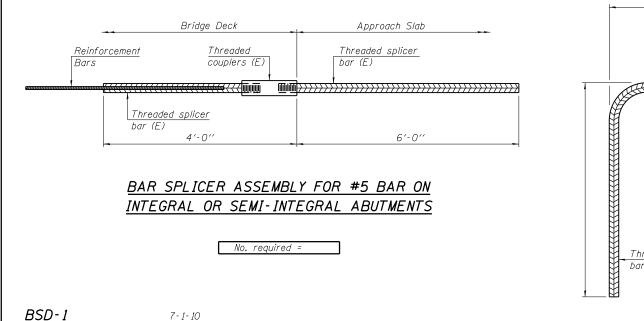
* Epoxy not required on Bar Splicer Assembly components used in conjunction with black bars.

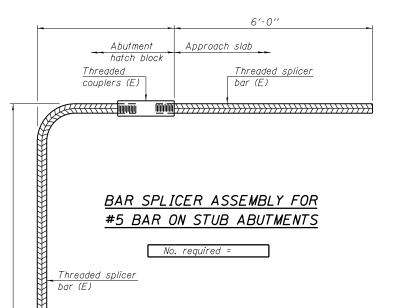
Location	Bar size	No. assemblies required	Table for minimum lap length Table 3		
096-0039	#5	8			



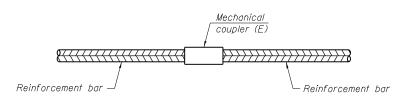
INSTALLATION AND SETTING METHODS

"A" : Set bar splicer assembly by means of a template bolt.
"B" : Set bar splicer assembly by nailing to wood forms or cementing to steel forms.
(E) : Indicates epoxy coating.





FILE NAME USER NAME = steffenmk DESIGNED - KLB REVISED BAR SPLICER ASSEMBLY AND M STATE OF ILLINOIS c:\pw_work\pwidot\steffenmk\d0270599 74536-sht-brdetails-0960039.don DRAWN KLB REVISED STRUCTURE N PLOT SCALE = 40.0000 '/ in. CHECKED MEA REVISED **DEPARTMENT OF TRANSPORTATION** SCALE: SHEET NO. 8 OF 9 SHEETS PLOT DATE = 1/25/2012 DATE 10/31/11 REVISED



STANDARD MECHANICAL SPLICER

Location	Bar size	No. assemblies required		
096-0039	#5	80		

<u>NOTES</u>

Splicer bars shall be deformed with threaded ends and have a minimum 60 ksi yield strength.

All reinforcement shall be lapped and tied to the splicer bars.

Bar splicer assemblies shall be epoxy coated according to the requirements for reinforcement bars. See Section 508 of the Standard Specifications. See special provision for Mechanical Splicers.

See approved list of bar splicer assemblies and mechanical splicers for alternatives.

MECHANICAL SPLICER DETAILS			F.A.I. RTE.	SECTION			COUNTY	TOTAL SHEETS	SHEET NO.		
NO. 096–0039		64	•		Wayne	22	21				
10.050-0035								CONTRACT	NO. 7	4536	
	STA.	TO S	TA.				ILLINOIS FED. AID PROJECT				