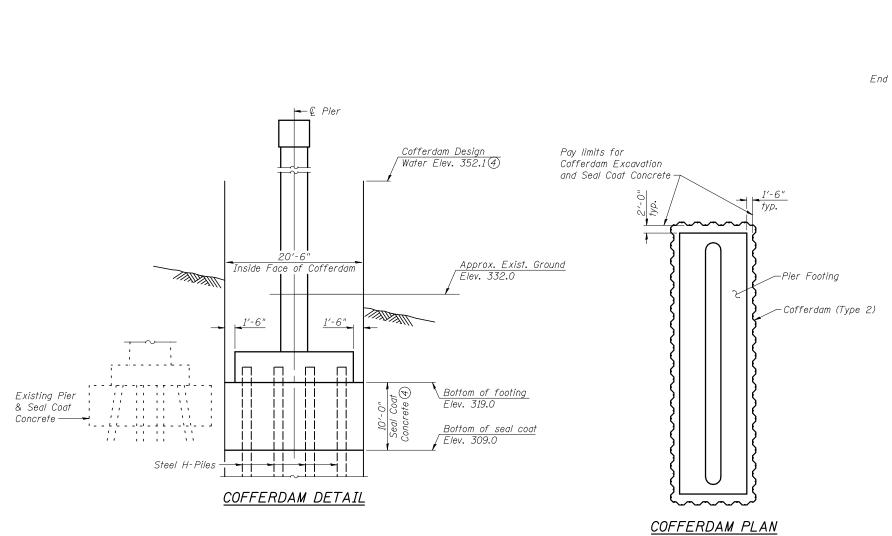
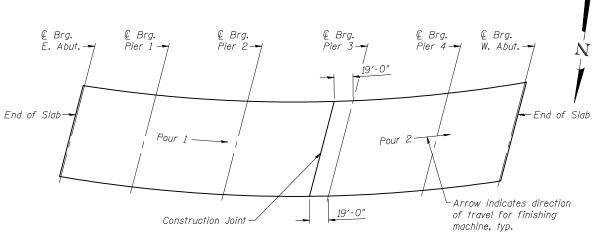


## STAGE II REMOVAL & TRAFFIC STAGING

(Looking West)



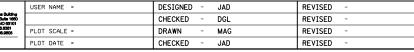


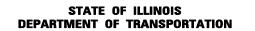
## DECK POURING SEQUENCE

- Measured radially, typ.
  See roadway plans for quantity of Temporary Concrete Barrier and related traffic control.
- 3 When the deck pour is stopped for the day at the transverse bonded construction joint in the deck pouring sequence as shown, the next pour shall not be made until both of the following are met:
  - 1) At least 72 hours shall have elapsed from the end of the previous pour.
- 2) The concrete strength shall have attained a minimum flexural strength of 650 psi or a minimum compressive strength of 3500 psi.
- 4 Seal coat thickness design is based on the Cofferdam Design Water Elevation shown. Cofferdam design details and proposed changes in seal coat thickness shall be submitted to the Engineer for approval with the cofferdam design. See Special Provisions.









CONSTRUCTION DETAILS STRUCTURE NO. 039-0076 (W.B.)	F.A.P. RTE.	SECTION
	331	(12-1)B-1
0111001011L NO. 003-0070 (11.D.)		
CUEET NO. 4 OF E3 CUEETC		

F.A.P. RTE.	SECTION	COUNTY	TOTAL SHEETS	SHEET NO.
331	(12-1)B-1	JACKSON	200	116
CONTRACT NO. 78056				
TILL INDIS FED. AID PROJECT				