

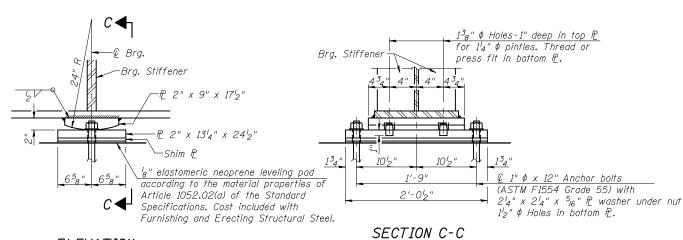
BEARING ASSEMBLY ®

SIDE RETAINER (9)

TYPE I ELASTOMERIC EXP. BRG. (PIER 2)

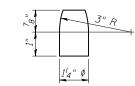
BEARING SHIM PLATES

	Girder 1W	Girder 2W	Girder 3W	Girder 4W	Girder 5W	Girder 6W
Pier 2	-	-	-	-	1,"	-



ELEVATION

FIXED BEARING
(PIER 1, 3, & 4)



<u>PINTLE</u>

Notes:

- (1) Anchor bolts shall be ASTM F1554 all-thread or an Engineer-approved alternate material of the grades and diameters specified. The corresponding specified grade of AASHTO M314 anchor bolts may be used in lieu of ASTM F1554.
- Anchor bolts at fixed bearings may be either cast in place or installed in holes drilled after the supported member is in place.
- 3 Anchor bolts for side retainers may be cast in place or installed in holes drilled before or after members are in place.
- (4) Drilled and set anchor bolts shall be installed according to Article 521.06 of the Standard Specifications.
- (5) Side retainers and other steel members required for the elastomeric bearing assembly shall be included in the cost of Elastomeric Bearing Assembly, Type I.
- 6 The structural steel plates of the Bearing Assembly shall conform to the requirements of AASHTO M 270 Grade 50W.
- Two 'g" adjusting shims shall be provided for each bearing in addition to all other plates or shims and placed as shown on bearing details.
- (8) Shim plates shall not be placed under Bearing Assembly.
 (9) Equivalent rolled angle with stiffeners will be allowed in lieu of welded plates.
- (10) The anchor bolt sizes and grades shown constitute a calculated seismic structural fuse. Substitution of higher diameter and/or grade anchor bolts will not be allowed.

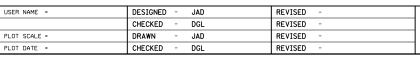
BILL OF MATERIAL


Item	Unit	Total
Elastomeric Bearing Assembly Type I	Each	6
Anchor Bolts, 1"	Each	36
Anchor Bolts, 1 ¹ 2"	Each	12

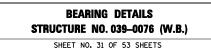












F.A.P. SECTION COUNTY TOTAL SHEETS NO. 331 (12-1)B-1 JACKSON 200 143

CONTRACT NO. 78056