IDOT LETTING: APRIL 27, 2018

SA031 TOTAL SHEETS = 11

CONSTRUCTION PLANS - ISSUED MARCH 2, 2018

PHASE 1- RECONSTRUCT MAIN PCC APRON

SALEM-LECKRONE AIRPORT SALEM, MARION COUNTY, ILLINOIS

IDA PROJECT NO. SLO-4581 SBG PROJECT NO. 3-17-SBGP-120/133/139

SCOPE OF WORK:

THIS PROJECT CONSIST OF RECONSTRUCTION OF A PORTION OF THE MAIN PCC AIRCRAFT APRON, INCLUDING REMOVAL OF AN ABANDONED UNDERGROUND FUEL STORAGE TANK. THIS PROJECT INCLUDES PAVEMENT REMOVAL, TANK REMOVAL, CONSTRUCTION OF NEW PCC PAVEMENT, PAVEMENT MARKING AND ASSOCIATED ITEMS.




LOCATION MAP

NOTICE TO CONTRACTORS AND BIDDERS

THESE CONSTRUCTION PLANS RELY UPON THE SPECIAL PROVISIONS AND THE SPECIFICATIONS TO PROVIDE FOR A COMPLETE DESCRIPTION OF THE WORK AND CONSTRUCTION REQUIREMENTS. THE PLANS SHALL ONLY BE USED IN COMBINATION WITH ALL CONTRACT DOCUMENTS.







Salem-Leckrone Airport

SALEM AIRPORT AUTHORITY
1100 Airport Rd.
Salem, IL 62881
Telephone: 618.548.2411

3-2-18
Date

	SUMMARY OF QUANTI	SUMMARY OF QUANTITIES		
ITEM NO.	DESCRIPTION	UNIT	TOTAL QUANTITY	AS-BUILT QUANTITY
AR150510	ENGINEER'S FIELD OFFICE	L.S.	1	
AR150520	MOBILIZATION	L.S.	1	
AR150540	HAUL ROUTE	L.S.	1	
AR152480	SHOULDER ADJUSTMENT	S.Y.	350	
AR209510	CRUSHED AGGREGATE BASE COURSE	TON	900	
AR401911	REMOVE & REPLACE BIT. SURFACE	S.Y.	391	
AR501506	6" PCC PAVEMENT	S.Y.	3,830	
AR501530	PCC TEST BATCH	EACH	1	
AR501900	REMOVE PCC PAVEMENT	S.Y.	3,830	
AR510510	TIE DOWN	EACH	15	
AR620520	PAVEMENT MARKING-WATERBORNE	S.F.	155	
AR620525	PAVEMENT MARKING-BLACK BORDER	S.F.	92	
AR800554	REMOVE UNDERGROUND FUEL TANK	L.S.	1	
AR800555	CONTAMINATED SOIL REMOVAL	C.Y.	50	

INDEX TO SHEETS				
Sheet Number	Sheet Title			
1	COVER SHEET			
2	SUMMARY OF QUANTITIES AND INDEX TO SHEETS			
3	SCOPE OF WORK			
4	PROPOSED SAFETY PLAN			
5	CONSTRUCTION SAFETY DETAILS AND NOTES			
6	PROPOSED TYPICAL CROSS SECTIONS			
7	PROPOSED CONSTRUCTION PLAN			
8	PROPOSED JOINTING PLAN			
9	PROPOSED STAKING PLAN			
10	PROPOSED JOINT DETAILS			
11	PROPOSED MARKING PLAN			

GENERAL NOTES:

QUANTITIES
PAYMENT WILL BE MADE UNDER THE ITEM NUMBERS, DESCRIPTIONS AND UNITS NOTED IN THE ABOVE
TABLE IN ACCORDANCE WITH THE BASIS OF PAYMENT FOR EACH RESPECTIVE WORK ITEM COMPLETED
AND ACCEPTED BY THE ENGINEER.

CERITIFIED PAYROLLS
THE RESIDENT ENGINEER/TECHNICIAN CANNOT FORWARD CONSTRUCTION REPORTS TO THE ILLINOIS DIVISION OF AERONAUTICS FOR PROCESSING UNTIL ALL CERTIFIED PAYROLLS FOR THE PERIOD HAVE

MATERIAL CERTIFICATIONS
MATERIALS TO BE INCORPORATED INTO THE PROJECT CANNOT BE USED WITHOUT PRIOR APPROVAL.
ALL MATERIALS TO BE USED IN THE PROJECT MUST BE SUBMITTED TO THE RESIDENT ENGINEER FOR APPROVAL. USE OF MATERIALS WITHOUT PRIOR APPROVAL AND ULTIMATELY DETERMINED TO BE UNACCEPTABLE BY THE ILLINOIS DIVISION OF AERONAUTICS ARE SUBJECT TO REMOVAL AND/OR NON-PAYMENT.



Offices Nationwide

Hanson Professional Services Inc. 1525 S. 6th Street Springfield, IL 62568 phone: 217-788-2450 fax: 217-788-2503

Illinois Licensed Professional Service Corporation #184-001084

Salem-Leckrone Airport

SALEM AIRPORT AUTHORITY 1100 AIRPORT RD. SALEM, IL 62881



PHASE 1 -RECONSTRUCT MAIN PCC APRON

IDA No: SLO-4581 SBG Project No: 3-17-SBGP-120/133/139 Contract No. SA031

NO. DATE DESCRIFT.....

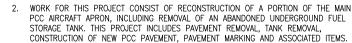
DES DWN REV ISSUE: MARCH 2, 2018

PROJECT NO: 17A0017D CAD FILE: G-002-FLP.DWG DESIGN BY: JRH 02/02/2018 DRAWN BY: JRH 02/02/2018

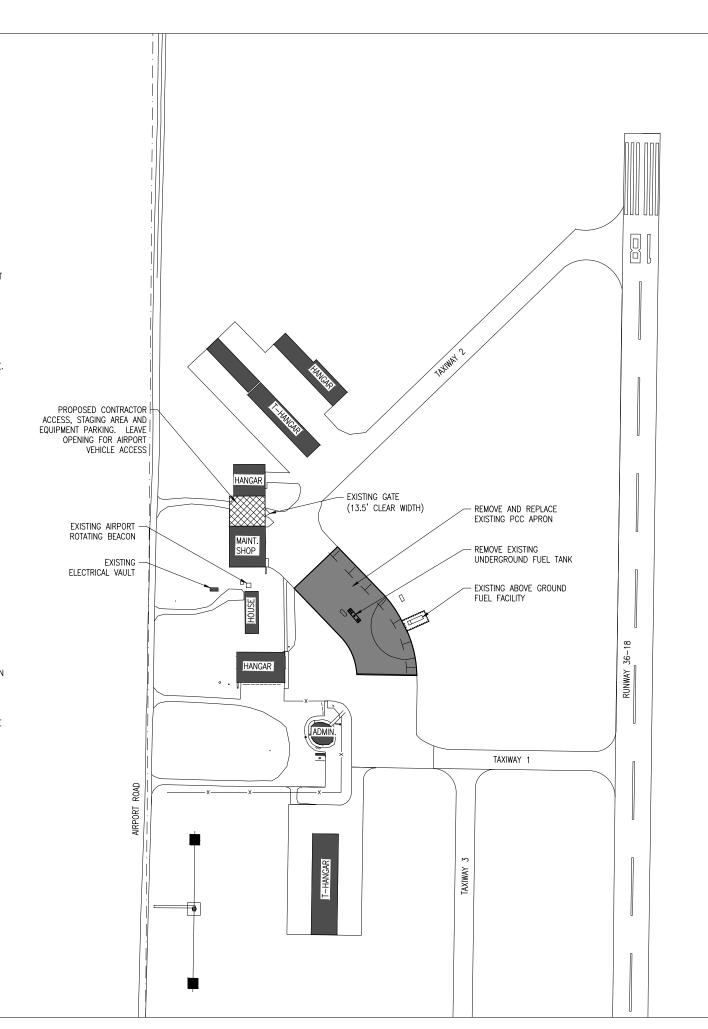
REVIEWED BY: BSS 03/02/2018

SHEET TITLE

SUMMARY OF **QUANTITIES AND** INDEX TO SHEETS



- THE CONTRACTOR SHALL FURNISH ALL LABOR, MATERIAL, EQUIPMENT, AND TRANSPORTATION NECESSARY TO CONSTRUCT ALL ELEMENTS OF THE PROJECT AS DESCRIBED IN THE CONSTRUCTION PLANS AND SPECIFICATIONS.
- 4. THE RULES, REGULATIONS, AND SPECIFICATIONS ENUMERATED HEREIN SHALL BE CONSIDERED AS MINIMUM REQUIREMENTS. THEY SHALL NOT PROHIBIT THE CONTRACTOR FROM FURNISHING AND INSTALLING HIGHER GRADES OF MATERIAL THAN ARE SPECIFIED HERFIN
- THE CONTRACTOR IS NOT PERMITTED TO USE THE AIRPORT ENTRANCE DRIVE AND AUTO PARKING LOT ADJACENT TO THE ADMINISTRATION BUILDING FOR MATERIAL AND EQUIPMENT HAULING OR STORAGE.
- 6. IT SHALL BE THE RESPONSIBILITY OF THE CONTRACTOR TO PROTECT, PRESERVE AND REPAIR THE EXISTING AIRFIELD AND ROADWAY PAVEMENTS AT ALL TIMES. THE CONTRACTOR SHALL REPAIR ANY DAMAGE TO EXISTING ELECTRICAL, DRAINAGE, AND PAVEMENT STRUCTURES AT NO ADDITIONAL COST TO THE CONTRACT.
- 7. NO EQUIPMENT SHALL BE PERMITTED TO CROSS OR USE ANY EXISTING AIRPORT PAVEMENT OUTSIDE THE CONSTRUCTION LIMITS, GENERAL PROJECT AREA OR HAUL ROUTE.
- 8. CONTRACTOR IS REQUIRED TO PROVIDE THEIR OWN RESTROOM FACILITIES.
- 9. UNLESS OTHERWISE NOTED, ALL DISTURBED AREAS OUTSIDE OF THE PROPOSED CONSTRUCTION LIMITS SHALL BE GRADED, SEEDED AND/OR HYDROMULCH SEEDED IN ACCORDANCE WITH ITEM 901 AT NO ADDITIONAL COST TO THE CONTRACT.
- ALL WASTE MATERIAL SHALL BE HAULED FROM THE AIRPORT AND PROPERLY DISPOSED OF UNLESS OTHERWISE SPECIFIED HEREIN.
- 11. THE CONTRACTOR SHALL BE RESPONSIBLE FOR OBTAINING PERMITS FOR HAULING ON PUBLIC ROADS, AS APPLICABLE. THE CONTRACTOR SHALL BE RESPONSIBLE FOR CORRECTING ANY DAMAGES TO ANY PAVEMENTS (PUBLIC OR PRIVATE) CAUSED BY HIS/HER CONSTRUCTION EQUIPMENT OR PERSONNEL.
- 12. THE OWNER SHALL HAVE THE RIGHT OF FIRST REFUSAL FOR ALL SALVAGEABLE MATERIAL REMOVED ON THE PROJECT.
- 13. THE CONTRACTOR SHALL COORDINATE WITH THE RESIDENT ENGINEER/TECHNICIAN SO THEY MAY DEVELOP ONE SET OF REDLINED AS-BUILT RECORD DRAWINGS AT THE COMPLETION OF THE PROJECT.
- 14. THE CONSTRUCTION LIMITS SHALL BE RESTRICTED TO AREAS THAT ARE ABSOLUTELY NECESSARY TO DISTURB TO COMPLETE THE REQUIRED WORK ITEMS. LIMITS SHALL BE COORDINATED WITH THE RESIDENT ENGINEER/TECHNICIAN PRIOR TO BEGINNING ANY WORK.
- 15. CONTRACTOR SHALL RESTORE TO ORIGINAL CONDITION ALL GRASS, STONE, OR PAVEMENT DISTURBED BY CONTRACTOR'S CONSTRUCTION OPERATIONS, STAGING, AND CONSTRUCTION ACCESS ROUTES. DISTURBED AREAS TO BE REPAIRED, GRADED, AND MULCHED SEEDED IN ACCORDANCE WITH ITEMS 901 AND 908, UNLESS OTHERWISE NOTED. STAGING AREA AND SITE ACCESS RESTORATION SHALL BE INCLUDED IN THE COST OF THE HAUL ROUTE.
- 16. THE PROJECT PAY ITEMS ARE INTENDED TO BE INCLUSIVE OF ALL WORK TO BE PERFORMED AS SHOWN IN THESE PLANS. ALL INCIDENTAL WORK REQUIRED TO COMPLETE THE PROJECT TO THE SATISFACTION OF THE RESIDENT ENGINEER/TECHNICIAN IS TO BE INCLUDED IN THE COSTS OF PERFORMING THESE ITEMS.
- 17. APPROXIMATE LOCATIONS OF UNDERGROUND UTILITIES ARE SHOWN THROUGHOUT THESE PLANS. THE CONTRACTOR SHALL DETERMINE EXACT LOCATIONS AND PROTECT THESE UTILITIES DURING CONSTRUCTION. ANY UTILITIES DAMAGED DURING CONSTRUCTION SHALL BE REPAIRED AT THE CONTRACTOR'S EXPENSE. CONTRACTOR SHALL COORDINATE WITH THE PROPER PERSONS FOR THE PURPOSE OF LOCATING AND PROTECTING EXISTING UNDERGROUND UTILITIES.
- 18. THE CONTRACTOR MUST AT ALL TIMES MAINTAIN PROPER DRAINAGE FOR ALL AREAS AFFECTED BY HIS WORK.
- 19. NO CONSTRUCTION EQUIPMENT GREATER THAN 25' TALL WILL BE PERMITTED ON THE PROJECT. HOWEVER OTHER EQUIPMENT TALLER THAN 25' MAY BE PERMITTED WITH THE APPROVAL OF THE AIRPORT MANAGER AND AIRSPACE APPROVAL BY THE FAA.





Offices Nationwide

-(N)-

100' 200'

LEGEND

- x- EXISTING FENCE

— — — AIRPORT PROPERTY LINE

HALF SIZE SCALE: 1"= 400'

EXISTING IMPROVEMENTS

PROPOSED IMPROVEMENTS

PROPOSED CONTRACTOR

EXISTING BUILDINGS

STAGING AREA

FULL SIZE SCALE: 1"= 200"

Hanson Professional Services Inc. 1525 S. 6th Street Springfield, IL 62568 phone: 217-788-2450 fax: 217-788-2503

Illinois Licensed Professional Service Corporation #184-001084

Salem-Leckrone Airport

SALEM AIRPORT AUTHORITY 1100 AIRPORT RD. SALEM, IL 62881



PHASE 1 -RECONSTRUCT MAIN PCC APRON

IDA No: SLO-4581 SBG Project No: 3-17-SBGP-120/133/139 Contract No. SA031

NO.	DATE	DESCRIPTION			
NO.	DATE	DES	DWN	REV	
SSUE:	MARCH	2, 201	8		
PROJECT NO: 17A0017D					
CAD FIL	E: G-00	3-SOV	V.DWG	}	

DESIGN BY: JRH 02/02/2018

DRAWN BY: JRH 02/02/2018

REVIEWED BY: BSS 03/02/2018

SHEET TITLE

SCOPE OF WORK

UTILITY NOTE

THE LOCATION, SIZE, AND TYPE OF MATERIAL OF EXISTING UNDERGROUND AND/OR ABOVEGROUND UTILITIES INDICATED ON THE PLANS ARE NOT REPRESENTED AS BEING ACCURATE, SUFFICIENT OR COMPLETE. NEITHER THE OWNER NOR THE ENGINEER ASSUMES ANY RESPONSIBILITY WHATSOEVER IN RESPECT TO THE ACCURACY, COMPLETENESS, OR SUFFICIENCY OF THE INFORMATION. THERE IS NO GUARANTEE, EITHER EXPRESSED OR IMPLIED, THAT THE LOCATIONS, SIZE AND TYPE OF MATERIAL OF EXISTING UNDERGROUND UTILITIES INDICATED ARE REPRESENTATIVE OF THOSE TO BE ENCOUNTERED IN THE CONSTRUCTION. IT SHALL BE THE CONTRACTOR'S RESPONSIBILITY TO DETERMINE THE ACTUAL LOCATION OF ALL SUCH FACILITIES, INCLUDING SERVICE CONNECTIONS TO UNDERGROUND UTILITIES PRIOR TO CONSTRUCTION, THE CONTRACTOR SHALL NOTIFY THE UTILITY COMPANIES OF HIS OPERATIONAL PLANS AND SHALL OBTAIN FROM THE RESPECTIVE UTILITY COMPANIES DETAILED INFORMATION AND ASSISTANCE RELATIVE TO THE LOCATION OF THEIR FACILITIES AND THE WORKING SCHEDULE OF THE COMPANIES FOR REMOVAL OR ADJUSTMENT WHERE REQUIRED. IN THE EVENT AN UNEXPECTED UTILITY INTERFERENCE IS ENCOUNTERED DURING CONSTRUCTION, THE CONTRACTOR SHALL IMMEDIATELY NOTIFY THE UTILITY COMPANY OF JURISDICTION. THE OWNER'S REPRESENTATIVE AND/OR THE RESIDENT ENGINEER SHALL ALSO BE IMMEDIATELY NOTIFIED. ANY DAMAGE TO SUCH MAINS AND SERVICES SHALL BE RESTORED TO SERVICE AT ONCE AND PAID FOR BY THE CONTRACTOR AT NO ADDITIONAL COST TO THE CONTRACT. ALL UTILITY CABLES AND LINES SHALL BE LOCATED BY THE RESPECTIVE UTILITY. CONTACT JULIE (JOINT UTILITY LOCATION INFORMATION FOR EXCAVATORS) FOR UTILITY INFORMATION, PHONE: 1-800-892-0123. CONTACT THE FAA (FEDERAL AVIATION ADMINISTRATION) FOR ASSISTANCE IN LOCATING FAA CABLES AND UTILITIES. LOCATION OF FAA POWER, CONTROL, AND COMMUNICATION CABLES SHALL BE COORDINATED WITH AND/OR LOCATED BY THE FAA. ALSO CONTACT AIRPORT DIRECTOR/MANAGER AND AIRPORT PERSONNEL FOR ASSISTANCE IN LOCATING UNDERGROUND AIRPORT CABLES AND/OR UTILITIES. ALSO COORDINATE WORK WITH ALL ABOVEGROUND UTILITIES.

J.U.L.I.E. INFORMATION

COUNTY	MARION
CITY	SALEM
TOWNSHIP	SALEM
SECTION NO	T.2N. – R.2E.
ADDRESS	SALEM-LECKRONE AIRPORT
	1100 AIRPORT ROAD
	CALEM II 60001

SAFETY PLAN NOTES

- 1. BARRICADES SHALL BE IN PLACE PRIOR TO BEGINNING CONSTRUCTION
- 2. THE CONTRACTOR MAY NOT WORK IN BOTH PHASES AT THE SAME TIME WITH THE EXCEPTION OF PAVEMENT MARKING WORK AND THE JOINT WIDENING & SEALING WORK. THE INITIAL JOINT SAW-CUT SHALL BE DONE SEPARATELY WITH EACH PHASE. THE PHASE 1 CONCRETE SHALL REACH SPECIFIED STRENGTH TO OPEN PAVEMENT TO AIRCRAFT TRAFFIC PRIOR TO BEGINNING PHASE 2 WORK, FOLLOWING THE FINAL CONCRETE POUR IN EACH PHASE, IF NO WORK ITEMS ARE IN PROGRESS DURING THE CONCRETE CURING PERIOD, THE CONTRACT TIME WILL BE TEMPORARILY STOPPED UNTIL THE CONCRETE REACHES SPECIFIED STRENGTH AND WORK RESUMES.
- 3. THE CONTRACTOR MAY PROPOSE ALTERNATE PHASE LIMITS FOR THE PROJECT, HOWEVER THE ABOVE GROUND FUEL FACILITY SHALL REMAIN ACCESSIBLE AT ALL TIMES DURING CONSTRUCTION.
- THE CONTRACTOR SHALL BE AWARE THERE IS A SEPARATE PROJECT IN THE AREA OF THE AIRPORT PARKING LOT AND ENTRANCE ROADS THAT MAY BE OCCURRING AT THE SAME TIME AS THIS CONTRACT. COORDINATION BETWEEN THE CONTRACTS IS MANDATORY. NO TIME EXTENSIONS OR CHANGE ORDERS WILL BE PROCESSED DUE TO LACK OF COORDINATION BETWEEN CONTRACTS POTENTIAL DELAYS OR CONFLICTS SHALL BE IMMEDIATELY BROUGHT TO THE ATTENTION OF THE RESIDENT ENGINEER/TECHNICIAN.
- FLAGPERSONS AND/OR ESCORTS MAY BE NECESSARY TO ENSURE PROPER CONTROL OF CONSTRUCTION VEHICLE TRAFFIC ACROSS ACTIVE AIRFIELD PAVEMENTS. PAVEMENTS ARE TO BE KEPT FREE OF DEBRIS AT ALL TIMES. COSTS TO MAINTAIN ACTIVE/CLEAN PAVEMENTS SHALL BE INCLUDED IN ITEM AR150540
- 6. AT ALL TIMES, THE CONTRACTOR'S OPERATIONS SHALL BE SUCH AS TO MINIMIZE DISRUPTION TO
- 7. AT THE COMPLETION OF ALL WORK AREA CONSTRUCTION, THE HAUL ROUTE AND CONSTRUCTION EQUIPMENT PARKING AREA SHALL BE RESTORED TO PRE-CONSTRUCTION CONDITIONS PER THE
- 8. THE COSTS FOR PROVISION, PLACEMENT, MAINTENANCE AND REMOVAL OF BARRICADES ON THE AIRFIELD AND ALL ASSOCIATED INCIDENTALS SHALL BE PAID FOR UNDER ITEM AR150520 MOBILIZATION.
- THE COSTS FOR CONSTRUCTION/MAINTENANCE OF HAUL ROUTE AND EQUIPMENT STAGING AREA, TEMPORARY SIGNAGE AND ALL ASSOCIATED INCIDENTALS SHALL BE PAID FOR UNDER ITEM AR150540 HAUL ROUTE

	CRITICAL POINT DATA					
DESCRIPTION	LATITUDE	LONGITUDE	GROUND ELEV.	EQUIP. HEIGHT	EQUIP. ELEV.	
CRITICAL POINT 1	N038*38'47.06"	W088*58'00.79"	569.0'	25'	594.0'	
CRITICAL POINT 2	N038*38'46.02"	W088*57'58.88"	568.0'	25'	593.0'	
CRITICAL POINT 3	N038*38'43.38"	W088*57'56.77"	569.0'	25'	594.0'	
CRITICAL POINT 4	N038*38'44.45"	W088*57'57.14"	568.0'	25'	593.0'	

SAFETY PLAN COMPLIANCE DOCUMENT

PRIOR TO THE ISSUANCE OF A CONSTRUCTION NOTICE-TO-PROCEED (NTP). THE CONTRACTOR SHALL BE RESPONSIBLE FOR PREPARING AND SUBMITTING A SAFETY PLAN COMPLIANCE DOCUMENT IN ACCORDANCE WITH FAA ADVISORY CIRCULAR 150/5370-2G, PARAGRAPH 2.4.2, OR EQUIVALENT SECTION IN SUBSEQUENT/CURRENT ISSUE. THE AIRPORT DIRECTOR SHALL APPROVE THIS DOCUMENT AND SUBMIT TO THE DIVISION OF AERONAUTICS FOR APPROVAL PRIOR TO THE NTP ISSUANCE.

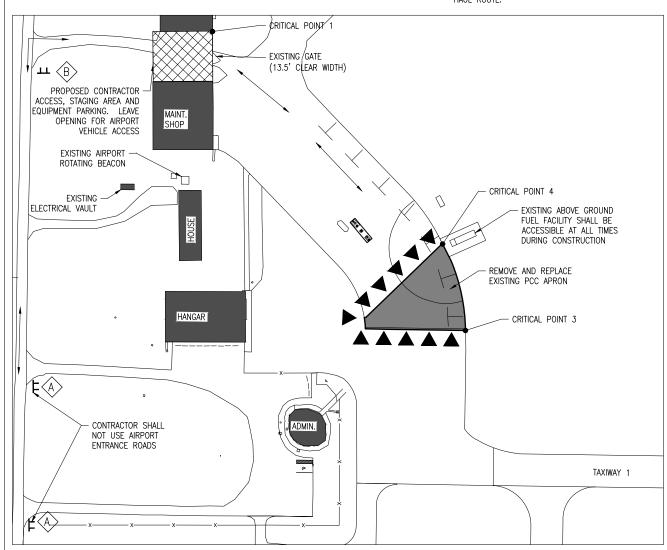


HALF SIZE SCALE: 1"= 120 FULL SIZE SCALE: 1"= 60

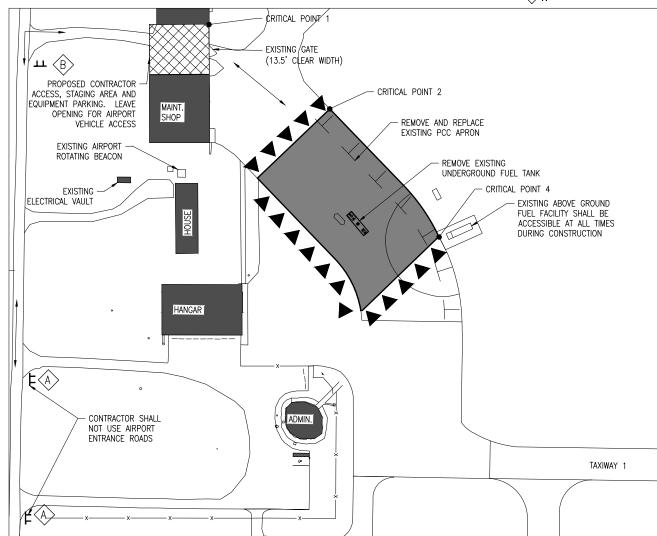
LEGEND

TEXISTING IMPROVEMENTS EXISTING BUILDINGS PROPOSED IMPROVEMENTS PROPOSED CONTRACTOR STAGING AREA EXISTING FENCE

PROPOSED HAUL ROUTE PROPOSED BARRICADES ⟨A⟩ TT CONSTRUCTION SIGN PHASE 1 -



PHASE 1



PHASE 2

Offices Nationwide

Hanson Professional Services Inc. 1525 S. 6th Street Springfield, IL 62568 fax: 217-788-2503

Illinois Licensed Professional Service Corporation #184-001084

Salem-Leckrone Airport

SALEM AIRPORT AUTHORITY SALEM, IL 62881



RECONSTRUCT MAIN PCC APRON

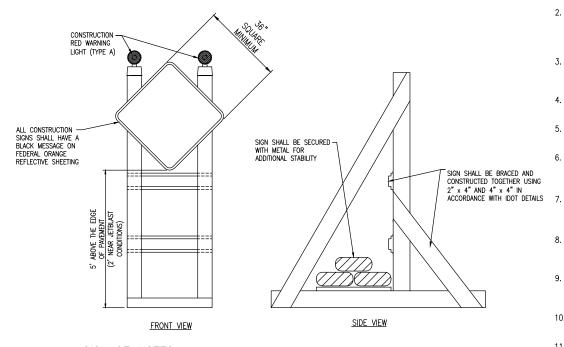
IDA No: SLO-4581 SBG Project No: 3-17-SBGP-120/133/139 Contract No. SA031

NO.	DATE	DES	CRIPT	ION	
INO.	אלוב	DES	DWN	REV	
SSUE:	MARCH	MARCH 2, 2018			
PROJEC	OJECT NO: 17A0017D				
CAD FIL	E: C-004	1-SFY.	DWG		
DESIGN BY: JRH 02/02/2018					

SHEET TITLE

PROPOSED SAFETY PLAN

DRAWN BY: JRH 02/02/2018 REVIEWED BY: BSS 03/02/2018



SIGNAGE NOTES

- ALL CONSTRUCTION SIGNS AND TRAFFIC CONTROL DEVICES SHALL CONFORM TO THE MANUAL ON UNIFORM TRAFFIC CONTROL DEVICES INCLUDING THE ILLINOIS SUPPLEMENT (LATEST EDITION) AND THE FAA ADVISORY CIRCULARS (LATEST EDITION) UNLESS NOTED OTHERWISE. THE FAA OR MORE STRINGENT SPECIFICATIONS SHALL GOVERN.
- 2. UNLESS OTHERWISE SPECIFIED, CONSTRUCTION SIGNS SHALL BE MOUNTED ON PORTABLE OR NON-PORTABLE SUPPORTS. A PORTABLE SUPPORT IS DEFINED AS A TYPICAL SIGN STANDARD AS SHOWN ON THIS SHEET, OR A SMALL LIGHT WEIGHT TRAILER. A NON-PORTABLE SUPPORT IS DEFINED AS DRIVEN METAL OR WOOD POST. ALL SIGNS, REGARDLESS OF THE TYPE OF SUPPORTS USED, SHALL BE MOUNTED SUCH THAT THE MESSAGE ON THE SIGN IS LEVEL IN THE HORIZONTAL PLANE AFTER PLACEMENT. THE COST OF CONSTRUCTION WARNING LIGHTS SHALL BE INCLUDED IN THE COST OF THE CONSTRUCTION SIGNS.
- CONSTRUCTION RED WARNING LIGHT: THESE ARE PORTABLE, LENS DIRECTED, ENCLOSED LIGHTS. THE COLOR OF THE LIGHT EMITTED SHALL BE RED. THEY ARE TO BE USED IN A LOW INTENSITY FLASHING MODE (TYPE A).
- 4. THE LIGHTING SHALL BE MAINTAINED IN OPERATION DURING THE HOURS OF DARKNESS BETWEEN 1/2 HOUR AFTER SUNSET AND 1/2 HOUR BEFORE SUNRISE AND WHEN CONDITIONS EXIST WHICH TEND TO OBSCURE VISION.
- COST FOR PROVIDING, PLACING, MAINTAINING, AND REMOVING SIGNS SHALL BE INCLUDED IN ITEM AR150540 HAUL ROUTE.

NO CONSTRUCTION TRAFFIC TRAFFIC W20-3 48" x 48" W20-3 48" x 48" B

CONSTRUCTION SIGNS
NOT TO SCALE

BARRICADE NOTES

- 1. CLOSED AIRFIELD PHASING AREAS, OPEN TRENCHES, AND STOCKPILED MATERIALS AT THE CONSTRUCTION SITE SHALL BE PROMINENTLY MARKED WITH LIGHTED BARRICADES WITH STEADY BURNING OR FLASHING RED LIGHTS AS SPECIFIED IN 150/5370-2, "OPERATIONAL SAFETY ON AIRPORT DURING CONSTRUCTION, LATEST EDITION. LIGHTED BARRICADES MUST BE NO TALLER THAN 18" (EXCLUSIVE OF SUPPLEMENTARY LIGHTS AND FLAGS) ON THE TAXIWAYS AND COMPLY WITH ADVISORY CIRCULAR 150/5370-2, LATEST EDITION. CONTRACTOR SHALL NIGHT CHECK BARRICADES DAILY FOR PROPER OPERATION.
- BARRICADES SHALL BE SPACED END TO END THE WIDTH OF THE PAVEMENT IN 4' INCREMENTS. BARRICADES ARE TO BE SET BACK 66' FROM THE ACTIVE TAXIWAY CENTERLINE OR AS SHOWN ON THE PLANS.
- CONSTRUCTION RED WARNING LIGHT: THESE ARE PORTABLE, LENS DIRECTED, ENCLOSED LIGHTS. THE COLOR OF THE LIGHT EMITTED SHALL BE RED. THEY MAY BE USED IN EITHER A STEADY BURN (TYPE C) OR LOW INTENSITY FLASHING MODE (TYPE A) UNLESS NOTED OTHERWISE.
- 4. THE LIGHTING SHALL BE MAINTAINED IN OPERATION DURING THE HOURS OF DARKNESS BETWEEN 1/2 HOUR BEFORE SUNSET AND 1/2 HOUR AFTER SUNRISE AND WHEN CONDITIONS EXIST WHICH TEND TO OBSCURE VISION.
- 5. BARRICADES SHALL BE SECURED TO THE GROUND BY APPROVED METHODS TO PREVENT MOVEMENT BY PROP WASH, JET BLAST OR OTHER WIND CURRENTS.
- 6. THE ONLY COLOR COMBINATION ON BARRICADES IS ORANGE AND WHITE. THE ORANGE STRIPES SHALL BE ENCAPSULATED LENS REFLECTIVE SHEETING. THE WHITE STRIPES SHALL BE EITHER ENCAPSULATED OR ENCLOSED LENS REFLECTIVE SHEETING AND MUST BE IN ACCEPTABLE CONDITION.
- COST FOR PROVIDING, PLACING, MAINTAINING, AND REMOVING BARRICADES SHALL BE INCLUDED IN ITEM AR150520 MOBILIZATION.

SAFETY NOTES

- FOLLOWING ARE THE CONSTRUCTION SAFETY PROCEDURES THAT THE CONTRACTOR SHALL FOLLOW THROUGHOUT THIS PROJECT.
 ADDITIONAL REQUIREMENTS ARE SHOWN ON THE SAFETY AND PHASING NOTES AND DETAILS SHEET.
- ALL PROVISIONS OF THE LATEST EDITION OF FAA ADVISORY CIRCULAR AC 150/5370-2 (CURRENT EDITION), "OPERATIONAL
 SAFETY ON AIRPORTS DURING CONSTRUCTION", APPLY TO THIS CONTRACT, EXCEPT AS MODIFIED BY THIS SAFETY PLAN, OR AS
 MODIFIED BY THE OWNER THROUGH THE RESIDENT ENGINEER AT THE PRECONSTRUCTION CONFERENCE, OR DURING THE COURSE
 OF THE CONTRACT.
- THE CONTRACTORS SHALL MINIMIZE DISRUPTION OF STANDARD OPERATING PROCEDURES FOR AERONAUTICAL ACTIVITY BY REMAINING WITHIN THE PRESCRIBED STAGING, CONSTRUCTION, AND PHASING AREAS PRESENTED ON THE PROJECT SAFETY AND PHASING PLANS.
- 4. NO UNAUTHORIZED PERSONNEL SHALL ENTER ANY AREA OF THE AIRPORT THAT COULD POTENTIALLY BE HAZARDOUS. THE AIRPORT MANAGER RESERVES THE RIGHT TO SUSPEND OPERATIONS IN ORDER TO MAINTAIN SAFETY AT THE AIRPORT.
- 5. CONTRACTOR EQUIPMENT, VEHICLES, AND PROJECT MATERIALS SHALL BE STORED AT THE STAGING AREA SHOWN ON THE PLAN VIEW, EXCEPT AS OTHERWISE PROVIDED FOR AT THE PRECONSTRUCTION CONFERENCE.
- 6. ALL CONSTRUCTION EQUIPMENT OPERATING IN THE PRESCRIBED CONSTRUCTION AREA IS REQUIRED TO DISPLAY A CHECKERBOARD FLAG PROPERLY LOCATED OR A ROTATING BEACON (STROBE) AS SPECIFIED IN AC 150/5210-5, "PAINTING, MARKING, AND LIGHTING OF VEHICLES USED ON AN AIRPORT" LATEST EDITION.
- 7. NO CONSTRUCTION MATERIAL STOCKPILES SHALL BE LOCATED WITHIN 250' OF ANY ACTIVE RUNWAY, WITHIN 93' OF ANY OTHER ACTIVE AIRPORT OPERATIONS AREA, OR PENETRATE A PART 77 IMAGINARY SURFACE (PROVIDED BY THE RESIDENT ENGINEER) EXTENDING OUT AND UPWARDS FROM ALL SIDES OF AN ACTIVE RUNWAY.
- 8. NO OPEN TRENCHES WITHIN 250' OF AN ACTIVE RUNWAY CENTERLINE OR WITHIN 93' OF ANY AIRPORT OPERATIONS AREA WILL BE PERMITTED UNLESS PROPERLY MARKED. OTHER TRENCHES SHALL BE MAINTAINED SAFE, I.E., BARRICADED OR COVERED WITH STEEL PLATES IN ALL OTHER AREAS.
- OPEN TRENCHES, EXCAVATIONS, AND STOCKPILED MATERIALS AT THE CONSTRUCTION SITE SHOULD BE PROMINENTLY MARKED WITH ORANGE FLAGS AND LIGHTED WITH FLASHING YELLOW LIGHTS DURING HOURS OF RESTRICTED VISIBILITY AND/OR DARKNESS
- 10. THE MAXIMUM ANTICIPATED HEIGHT OF THE CONSTRUCTION EQUIPMENT WILL BE 25 FEET, WHICH IS EXPECTED TO BE A CONCRETE TRUCK, DUMP TRUCK, OR BACKHOE.
- 11. NO OPEN FLAME WELDING OR TORCH CUTTING OPERATION IS PERMITTED UNLESS ADEQUATE FIRE AND SAFETY PRECAUTIONS ARE PROVIDED AND HAVE BEEN APPROVED BY THE AIRPORT MANAGER NO FLARE POTS ARE ALLOWED ON THE PROJECT.
- 12. SOIL, DEBRIS, AND LOOSE MATERIAL DROPPED OR TRUCKED ONTO AIRPORT ROADS, TAXIWAYS, AND SOD SURFACES, OR WHICH CAN BE BLOWN ONTO SUCH SURFACES, SHALL BE IMMEDIATELY SWEPT, PICKED UP AND REMOVED, OR PLACED INTO CLOSED CONTAINERS. ANY DAMAGE TO AIRPORT PROPERTY SHALL BE REPAIRED IMMEDIATELY AT NO COST TO THE OWNER.
- 13. EACH CONTRACTOR SHALL BE RESPONSIBLE FOR LOCATING AND MAINTAINING AIRPORT LIGHTING AND NAVIGATIONAL ELECTRICAL SYSTEMS DURING CONSTRUCTION. A CONTACT PERSON AND TELEPHONE NUMBER FOR 24 HOUR EMERGENCY IMMEDIATE REPAIR SHALL BE SUBMITTED TO THE AIRPORT MANAGER AND RESIDENT ENGINEER. HAUL ROUTES CROSSING PAVEMENT, DRAINAGE, MISCELLANEOUS. STRUCTURES AND/OR AIRFIELD CABLES SHALL BE PROTECTED FROM DAMAGE.
- 14. ALL AIRCRAFT AND AIRPORT OPERATIONS HAVE THE RIGHT-OF-WAY. CONTRACTOR TO YIELD TO VEHICLES AND REMAIN CLEAR AT ALL TIMES.
- 15. CONTRACTOR SHALL PLACE, SECURE, AND MAINTAIN LIGHTED BARRICADES AND CLOSURE CROSSES WHEN A RUNWAY/TAXIWAY/APRON IS CLOSED OR AS REQUIRED BY THE PLANS AND DESIGNATED BY THE RESIDENT ENGINEER/TECHNICIAN.
- 16. CONTRACTOR SHALL MARK HAZARDOUS AREA WITH STEADY-BURNING OR FLASHING RED LIGHTS DURING PERIODS OF LOW VISIBILITY AS REQUIRED.
- 17. THE CONTRACTOR SHALL PERIODICALLY PERFORM ONSITE INSPECTIONS THROUGHOUT THE DURATION OF THE PROJECT WITH THE IMMEDIATE REMEDY OF ANY DIFFERENCES, WHETHER CAUSED BY NEGLIGENCE, OVERSIGHT, OR PROJECT SCOPE CHANGE.
- 18. CONTRACTOR SHALL MOVE MAINTENANCE OF TRAFFIC COMPONENTS AT THE WRITTEN DIRECTION OF THE RESIDENT ENGINEER/TECHNICIAN AT NO ADDITIONAL COST.
- 19. CONTRACTOR SHALL NOT REMOVE THE BARRICADES WITHOUT THE APPROVAL BY THE RESIDENT ENGINEER/TECHNICIAN.
- 20. CONTRACTOR SHALL MAINTAIN FLASHERS, SIGNS AND/OR BARRICADES AS REQUIRED BY THE PLANS, CITY OR COUNTY REGULATIONS OR CONTRACTOR ACTIVITIES. CONTRACTOR SHALL OBTAIN ANY AND ALL REQUIRED LOCAL PERMITS UNLESS SPECIFIED OTHERWISE.
- 21. THE CONTRACTOR SHALL UTILIZE WATER AND/OR CHEMICALS APPROVED BY THE RESIDENT ENGINEER AS NECESSARY TO CONTROL DUST.
- 22. NO CONSTRUCTION VEHICLES SHALL BE DRIVEN ACROSS ANY ACTIVE RUNWAY, INCLUDING TURF RUNWAYS. CONSTRUCTION EQUIPMENT OR CONSTRUCTION ACTIVITY WILL NOT BE PERMITTED WITHIN 250' OF ANY ACTIVE RUNWAY CENTERLINE OR WITHIN 93' OF ANY OTHER ACTIVE AIRPORT TAXIWAY OR APRON. HOWEVER, CONSTRUCTION MAY BE PERMITTED IN THESE AREAS IF THE CONTRACTOR HAS GAINED APPROVAL FROM THE AIRPORT MANAGER AT LEAST 7 DAYS IN ADVANCE OF THE SCHEDULED CONSTRUCTION PERIOD AND THE OPERATIONAL AREA IS CLOSED TO TRAFFIC AND PROPER NOTAMS ARE ISSUED BY THE AIRPORT MANAGER TO THE APPROPRIATE FLIGHT SERVICE STATION.
- 23. UNLESS SPECIFIED OTHERWISE, COST FOR THE ABOVE IS TO BE CONSIDERED INCIDENTAL TO THE PROJECT. SEPARATE PAYMENT SHALL NOT BE MADE.



Offices Nationwide

Hanson Professional Services Inc. 1525 S. 6th Street Springfield, IL 62568 phone: 217-788-2450 fax: 217-788-2503

Illinois Licensed Professional Service Corporation #184-001084

Salem-Leckrone Airport

SALEM AIRPORT AUTHORITY 1100 AIRPORT RD. SALEM. IL 62881



PHASE 1 -RECONSTRUCT MAIN PCC APRON

IDA No: SLO-4581 SBG Project No: 3-17-SBGP-120/133/139

Contract No. SA031

NO. DATE DESCRIPTION
DES DWN REV
ISSUE: MARCH 2, 2018
PROJECT NO: 1740047D

PROJECT NO: 17A0017D

CAD FILE: C-501-SFY.DWG

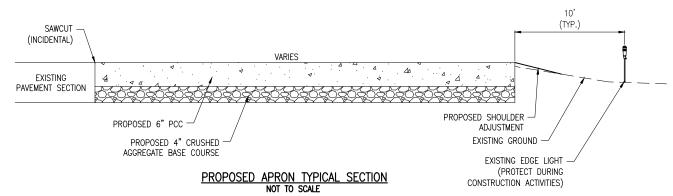
DESIGN BY: JRH 02/02/2018

DRAWN BY: JRH 02/02/2018

REVIEWED BY: BSS 03/02/2018

SHEET TITLE

CONSTRUCTION SAFETY DETAILS AND NOTES IN ACCORDANCE WITH ITEM 208.



PROPOSED UNDERGROUND FUEL TANK REMOVAL

REMOVE UNDERGROUND FUEL STORAGE TANK NOTES

- 1. THE EXISTING 10,000 GALLON UNDERGROUND FUEL STORAGE TANK SHALL BE REMOVED AND DISPOSED OF OFF THE AIRPORT SITE, IN A LEGAL MANNER. IF THE UNDERGROUND FUEL TANK RESTS ON A CONCRETE PAD, THEN THAT CONCRETE PAD WILL BE LEFT IN PLACE. THE UNDERGROUND TANK SHALL BE REMOVED AND DISPOSED OF IN ACCORDANCE WITH ALL CURRENT LOCAL, STATE, AND FEDERAL LAWS, RULES, REGULATIONS AND CODES, INCLUDING BUT NOT LIMITED TO: SECTION 175.830, REMOVAL OF USTs, OF THE ILLINOIS ADMINISTRATIVE CODE, TITLE 41, CHAPTER I, PART 175.
- IF NECESSARY, THE CONTRACTOR WILL SAW THE ADJACENT BITUMINOUS OR CONCRETE PAVEMENT TO INSURE PROPER SEPARATION OF
 THE CONCRETE PAVEMENT (TO BE REMOVED) FROM THE ADJACENT PAVEMENT. ANY DISPLACEMENT OF THE ADJACENT PAVEMENT WILL BE
 REPAIRED AT THE CONTRACTOR'S OWN EXPENSE.
- IT WILL BE THE CONTRACTOR'S RESPONSIBILITY TO OBTAIN ALL PERTINENT PERMITS REQUIRED FOR THE REMOVAL, HAULING AND DISPOSAL OF THE STORAGE TANK.
- 4. THE STATE FIRE MARSHAL'S OFFICE WILL BE CONTACTED PRIOR TO REMOVAL OF THE TANK, AND THE TANK SHALL NOT BE REMOVED FROM THE SITE WITHOUT PRIOR APPROVAL FROM THE STATE FIRE MARSHAL'S OFFICE.
- THE CONTRACTOR SHALL FURNISH MATERIAL TO FILL IN THE VOID LEFT FROM THE REMOVAL OF THE UNDERGROUND FUEL STORAGE
 TANK. THE MATERIAL PLACED IN THE HOLE WILL BE PLACED IN MAXIMUM 12" LIFTS AND EACH LIFT WILL BE COMPACTED TO PREVENT
 FITTIFIED SETTIFMENT
- 6. THE REMOVAL AND DISPOSAL OF THE UNDERGROUND TANK, ASSOCIATED EQUIPMENT, PIPING AND ELECTRICAL; BACKFILLING OF THE VOIDS MADE FROM THE REMOVAL WILL BE PAID FOR UNDER:

 ITEM AR800554, REMOVE UNDERGROUND FUEL TANK, PER LUMP SUM.
- 7. CONTRACTOR SHALL FIELD VERIFY EXISTING CONDITIONS.
- 3. ABANDONED CONDUIT FOR THE PREVIOUSLY REMOVED FUEL SYSTEM EQUIPMENT AND/OR OTHER EQUIPMENT ASSOCIATED WITH THE FUEL STORAGE TANK SHALL BE REMOVED.
- 9. CONTRACTOR SHALL COORDINATE WORK AND ANY POWER OUTAGES WITH THE AIRPORT MANAGER AND/OR THE AIRPORT REPRESENTATIVE.

 ANY SHUTDOWN OF EXISTING SYSTEMS SHALL BE SCHEDULED WITH AND APPROVED BY THE AIRPORT MANAGER AND/OR THE AIRPORT REPRESENTATIVE PRIOR TO SHUTDOWN. ONCE SHUT DOWN, THE CIRCUITS SHALL BE LABELED AS SUCH TO PREVENT ACCIDENTAL ENERGIZING OF THE RESPECTIVE CIRCUITS. ALL PERSONNEL SHALL FOLLOW U.S. DEPARTMENT OF LABOR OCCUPATIONAL SAFETY & HEALTH ADMINISTRATION (OSHA) 29 CFR PART 1910 OCCUPATIONAL SAFETY AND HEALTH STANDARDS FOR ELECTRICAL SAFETY AND LOCKOUT/TAGOUT PROCEDURES, INCLUDING, BUT NOT LIMITED TO, 29 CFR SECTION 1910.147 THE CONTROL OF HAZARDOUS ENERGY (LOCKOUT/TAGOUT).
- 10. CONTRACTOR SHALL COMPLY WITH THE APPLICABLE REQUIREMENTS OF NFPA 70E STANDARD FOR ELECTRICAL SAFETY IN THE WORKPLACE.
- 11. THE AIRPORT DID MAINTAIN A MONITORING SYSTEM FOR THE UNDERGROUND FUEL TANK, AND THERE HAVE BEEN NO PRIOR INDICATIONS OF ANY LEAKS OR RELATED ISSUES WITH THE TANK. NO PRELIMINARY SOIL TESTING HAS BEEN PERFORMED IN THIS AREA. THE CONTRACTOR SHALL BE RESPONSIBLE FOR ANY SOIL TESTING AND ANALYSIS. A PAY ITEM FOR CONTAMINATED SOIL REMOVAL HAS BEEN INCLUDED WITH A SMALL ESTIMATED QUANTITY IN THE EVENT SUCH CONDITIONS ARE ENCOUNTERED. ANY CONTAMINATED SOIL REMOVED FROM THE PROJECT SITE MAY BE PLACED AT A LOCATION ON AIRPORT PROPERTY TO BE DETERMINED AS NEEDED.

HANSON Engineering | Planning | Allied Services

Offices Nationwide www.hanson-inc.co

Hanson Professional Services Inc. 1525 S. 6th Street Springfield, IL 62568 phone: 217-788-2450 fax: 217-788-2503

Illinois Licensed Professional Service Corporation #184-001084

Salem-Leckrone Airport

SALEM AIRPORT AUTHORITY 1100 AIRPORT RD. SALEM. IL 62881



PHASE 1 -RECONSTRUCT MAIN PCC APRON

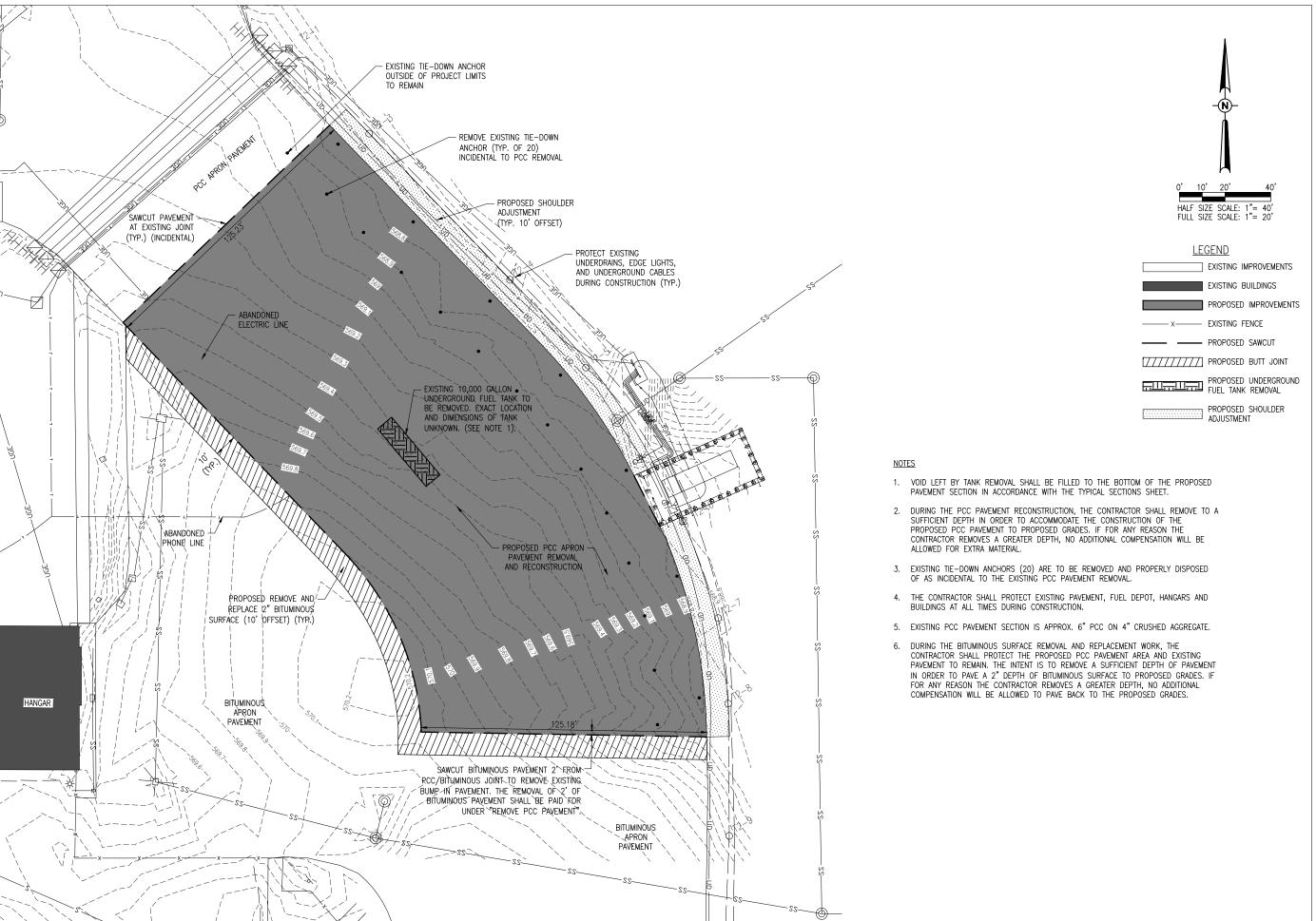
IDA No: SLO-4581 SBG Project No: 3-17-SBGP-120/133/139 Contract No. SA031

NO. DATE DESCRIPTION
DES DWN REV
ISSUE: MARCH 2, 2018
PROJECT NO: 17A0017D

CAD FILE: C-302-TYP.DWG
DESIGN BY: JRH 02/02/2018
DRAWN BY: JRH 02/02/2018
REVIEWED BY: BSS 03/02/2018

SHEET TITLE

PROPOSED TYPICAL CROSS SECTIONS





Offices Nationwide

Hanson Professional Services Inc. 1525 S. 6th Street Springfield, IL 62568 phone: 217-788-2450 fax: 217-788-2503

Illinois Licensed Professional Service Corporation #184-001084

Salem-Leckrone Airport

SALEM AIRPORT AUTHORITY 1100 AIRPORT RD. SALEM. IL 62881



PHASE 1 -RECONSTRUCT MAIN PCC APRON

IDA No: SLO-4581 SBG Project No: 3-17-SBGP-120/133/139 Contract No. SA031

NO.	DATE	DESCRIPTION		
NO.		DES	DWN	REV
SSUE:	MARCH	2, 201	18	
PROJEC	CT NO: 1	7A001	7D	
CAD FIL	F: C 14	1 (())	ו טאיכ	

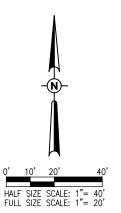
SHEET TITLE

DESIGN BY: JRH 02/02/2018
DRAWN BY: JRH 02/02/2018

REVIEWED BY: BSS 03/02/2018

PROPOSED CONSTRUCTION PLAN





LEGEND

EXISTING IMPROVEMENTS PROPOSED IMPROVEMENTS — EXISTING FENCE TYPE A-MODIFIED, ISOLATION ---- TYPE B, CONTRACTION JOINT ---- TYPE C, CONTRACTION JOINT · · · · · · · · · TYPE D, CONTRACTION JOINT

> PROPOSED TIE DOWN ANCHOR PROPOSED REINFORCED PANEL

- E --- TYPE E, CONSTRUCTION JOINT

IDA No: SLO-4581

PHASE 1 -

PCC APRON

Offices Nationwide

1525 S. 6th Street Springfield, IL 62568 fax: 217-788-2503

Illinois Licensed

SALEM, IL 62881

#184-001084

Hanson Professional Services Inc.

Professional Service Corporation

Salem-Leckrone Airport

EXP 11/30/19

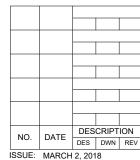
062-057281

SALEM AIRPORT AUTHORITY

SBG Project No: 3-17-SBGP-120/133/139

RECONSTRUCT MAIN

Contract No. SA031



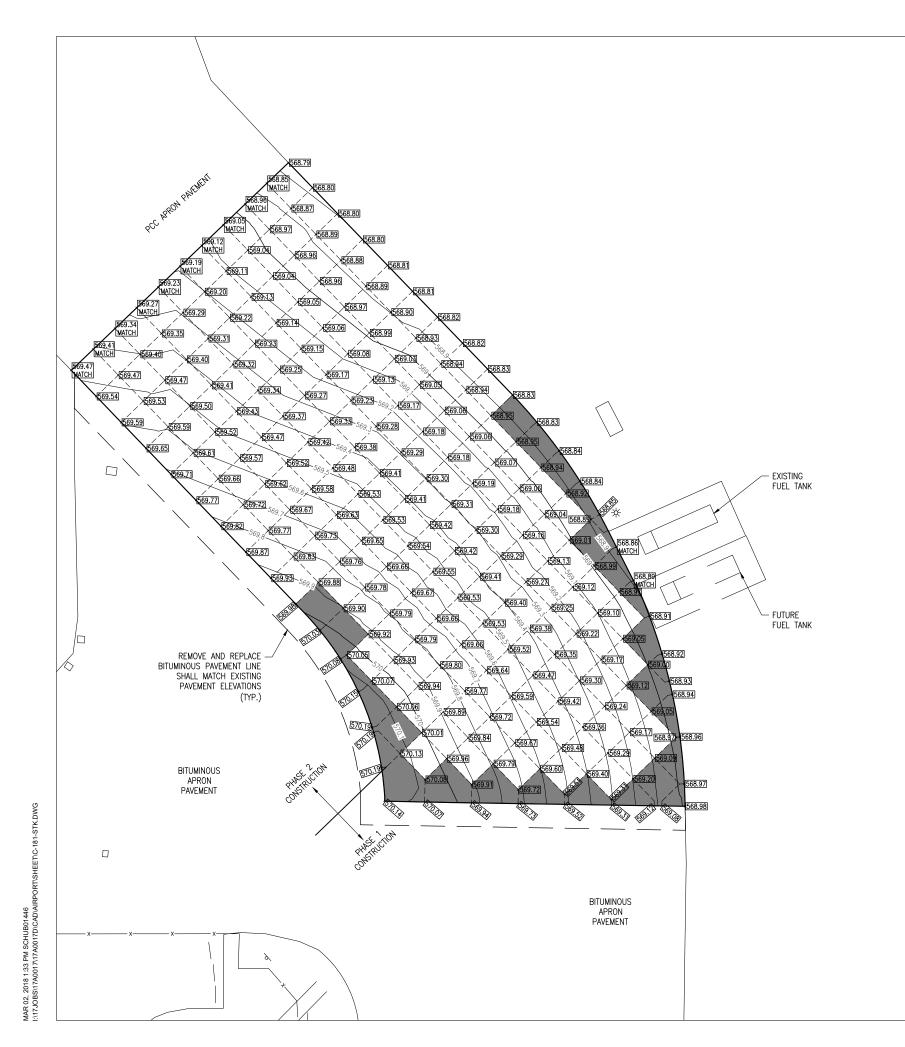
PROJECT NO: 17A0017D CAD FILE: C-161-JNT.DWG

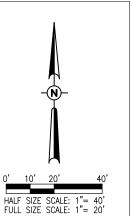
DESIGN BY: JRH 02/02/2018 DRAWN BY: JRH 02/02/2018 REVIEWED BY: BSS 03/02/2018

SHEET TITLE


PROPOSED JOINTING PLAN

- 1. ALL JOINT EDGES SHALL BE SAWCUT TO PRODUCE THE 1/4" CHAMFER.
- 2. ALL LONGITUDINAL AND TRANSVERSE CONTRACTION JOINTS SHALL BE SAWED.
- 3. ALL DOWEL BARS SHALL BE SECURELY HELD IN PLACE BY MEANS OF A DOWEL BAR ASSEMBLY WHICH WILL ENSURE THAT THEY WILL REMAIN PARALLEL TO THE SURFACE OF THE PAVEMENT AND TO THE CENTERLINES OF THE PAVEMENT LANES. THE DOWEL BAR ASSEMBLIES SHALL BE APPROVED BY THE RESIDENT ENGINEER/TECHNICIAN PRIOR TO INSTALLATION.
- 4. DOWEL BARS FOR 6 IN. THICK PAVEMENT SHALL BE 3/4 IN. DIAMETER, 18 IN. LONG AT 12 IN. SPACING.
- 5. ALL TIE BARS SHALL BE HELD IN PLACE BY SUPPORT PINS OR OTHER METHODS TO PREVENT SHIFTING DURING AND AFTER CONCRETE PLACEMENT. SUPPORT PINS SHALL BE OF SUFFICIENT LENGTH TO PENETRATE AT LEAST 6" INTO THE SUBGRADE.
- 6. ALL TIE BARS SHALL BE PLACED AT A POINT NOT LESS THAN 6" OR MORE THAN 15" FROM A TRANSVERSE OR EXPANSION
- 7. DOWELS IN TRANSVERSE CONTRACTION AND LONGITUDINAL CONSTRUCTION JOINTS SHALL BE COATED WITH A RUSTPROOFING COMPOUND AND HALF THE LENGTH GREASED WITH A HEAVY GREASE.
- 8. ALLOWABLE TOLERANCES FOR GROOVE DEPTH WILL BE $\pm 1/8$ " FOR CONSTRUCTION JOINTS AND $\pm 1/4$ " FOR CONTRACTION
- 9. THE CONTRACTOR IS REQUIRED TO DRILL AND EPOXY THE PROPOSED DOWELS IN ACCORDANCE WITH THE DETAILS AND SPECIFICATIONS. THE EPOXY MATERIAL MUST BE APPROVED BY THE DIVISION OF AERONAUTICS PRIOR TO USE.
- 10. THE COST OF ALL DOWEL BARS, TIE-BARS, SAWING AND SEALING SHALL BE INCLUDED IN THE COST OF THE PCC PAVEMENT.
- 11. WHEN CONSTRUCTING "FILL-IN" PAVEMENT LANES THE CONTRACTOR SHALL USE BELTING OR OTHER PROTECTIVE MATERIAL FOR THE PAVING MACHINE TO TRAVEL ON AND WILL PROTECT THE TRANSVERSE JOINTS.
- 12. JOINT SEALANT SHALL BE AS SPECIFIED IN THE SPECIAL PROVISIONS, ITEM 605.
- 13. CURING COMPOUND SHALL BE AS SPECIFIED IN THE SPECIAL PROVISIONS, ITEM 501, SECTION 501-2.9, AND SHALL BE APPROVED PRIOR TO THE PAVING OPERATION BY THE RESIDENT ENGINEER/TECHNICIAN.
- 14. ALL NON-ALIGNED EDGES WILL BE SAWED FULL DEPTH.





LEGEND





Offices Nationwide

Hanson Professional Services Inc. 1525 S. 6th Street Springfield, IL 62568 phone: 217-788-2450 fax: 217-788-2503

Illinois Licensed Professional Service Corporation #184-001084

Salem-Leckrone Airport

SALEM AIRPORT AUTHORITY 1100 AIRPORT RD. SALEM, IL 62881



PHASE 1 -RECONSTRUCT MAIN PCC APRON

IDA No: SLO-4581 SBG Project No: 3-17-SBGP-120/133/139 Contract No. SA031

NO. DATE

DESCRIPTION
DES DWN REV

ISSUE: MARCH 2, 2018
PROJECT NO: 17A0017D

CAD FILE: C-181-STK.DWG

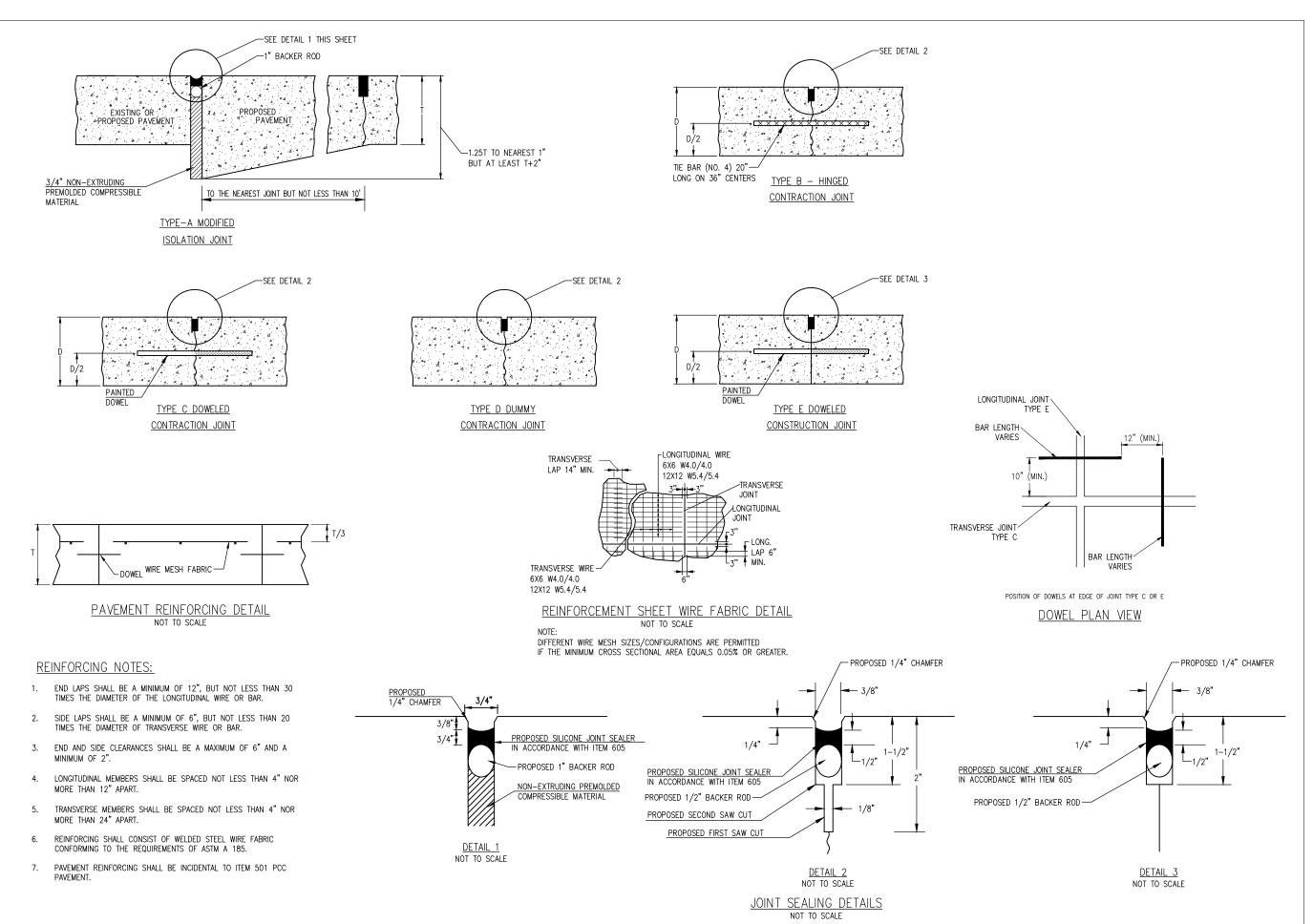
DESIGN BY: JRH 02/02/2018

DRAWN BY: JRH 02/02/2018

REVIEWED BY: BSS 03/02/2018

SHEET TITLE

PROPOSED STAKING PLAN



HANSON Engineering | Planning | Alfed Services

Offices Nationwide

Hanson Professional Services Inc. 1525 S. 6th Street Springfield, IL 62568 phone: 217-788-2450 fax: 217-788-2503

Illinois Licensed Professional Service Corporation #184-001084

Salem-Leckrone Airport

SALEM AIRPORT AUTHORITY 1100 AIRPORT RD. SALEM. IL 62881



PHASE 1 -RECONSTRUCT MAIN PCC APRON

IDA No: SLO-4581 SBG Project No: 3-17-SBGP-120/133/139 Contract No. SA031

PROJECT NO: 17A0017D

CAD FILE: C-561-JNT.DWG

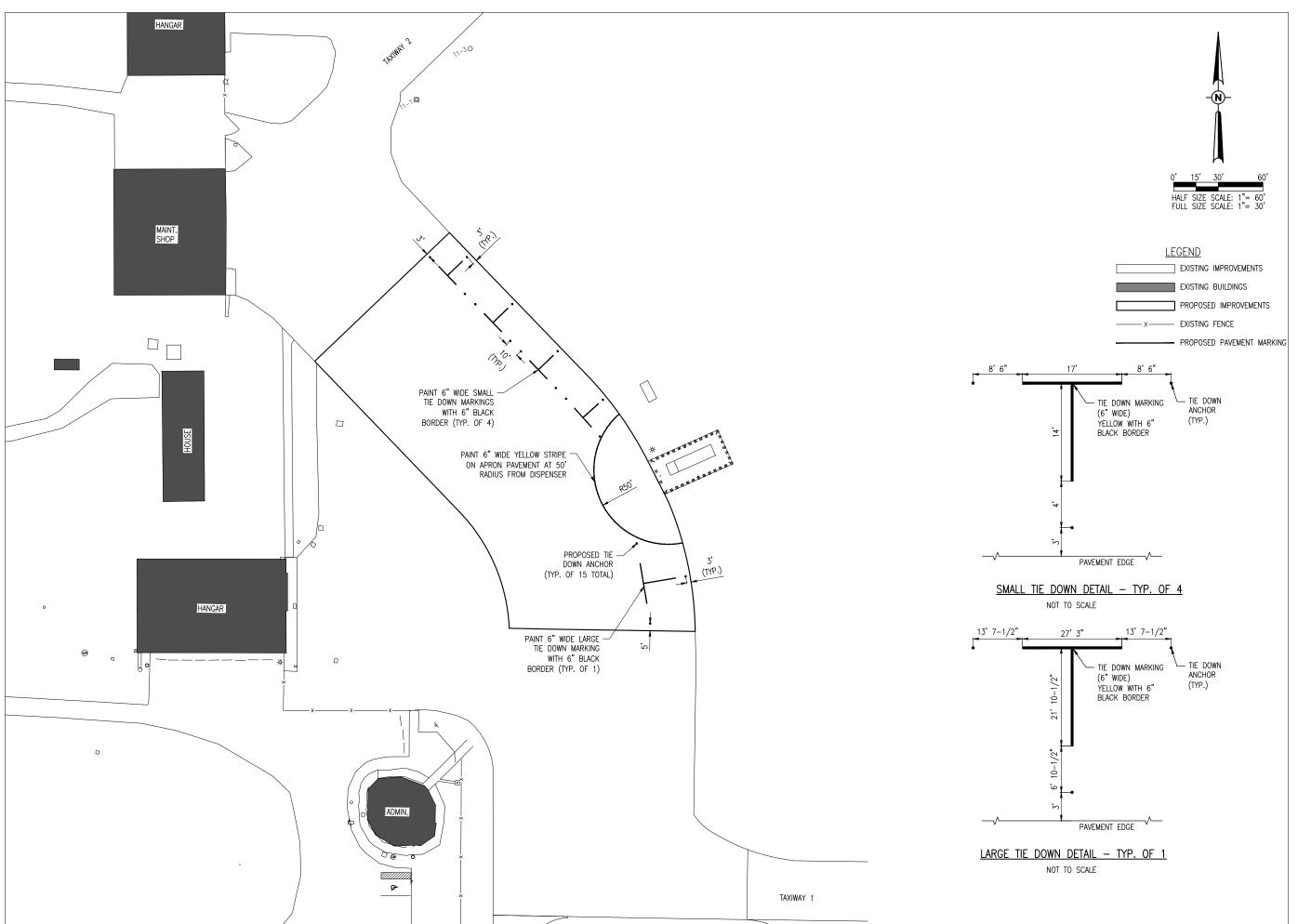
DESIGN BY: JRH 02/02/2018

DRAWN BY: JRH 02/02/2018

REVIEWED BY: BSS 03/02/2018

SHEET TITLE

PROPOSED JOINT DETAILS






Offices Nationwide

Hanson Professional Services Inc. 1525 S. 6th Street Springfield, IL 62568 phone: 217-788-2450 fax: 217-788-2503

Illinois Licensed Professional Service Corporation #184-001084


Salem-Leckrone Airport

SALEM AIRPORT AUTHORITY 1100 AIRPORT RD. SALEM, IL 62881



PHASE 1 -RECONSTRUCT MAIN PCC APRON

IDA No: SLO-4581 SBG Project No: 3-17-SBGP-120/133/139 Contract No. SA031



PROPOSED MARKING PLAN

SHEET TITLE