March 28, 2017

SUBJECT: Monmouth Municipal Airport

Monmouth, Illinois Warren County

Illinois Project Number: C66-4186

SBG Project Number: 3-17-SBGP-120/133

Contract No. MO005

Item No. 05A, April 28, 2017 Letting

Addendum A

#### NOTICE TO PROSPECTIVE BIDDERS

Attached is an addendum to the plans or proposal. This addendum involves revised and/or added material.

#### **Reason for Addendum:**

Adjustment made to fence alignment/tie-in at Southeast corner of property.

#### To All Plan Holders:

### Plan Revisions:

Plan Sheet 1 of 10. Coversheet

- Noted Plan Sheets revised by Addendum and Addendum Date.

#### Plan Sheet 2 of 10. Summary of Quantities and Index to Sheets

Adjusted quantity for pay item AR162506 to reflect fencing change.

#### Plan Sheet 7 of 10. Proposed Fence Plan-East

 Revised fencing at Southeast corner of property to chamfer behind existing sign instead of tying into.

#### Plan Sheet 9 of 10. Fence Details and Notes

- Marked out Fence to Pedestal Detail

#### Notice to Bidders, Specifications, Proposal, Contract and Contract Bond Revisions:

- Replace Schedule of Prices with revised Schedule of Prices.

Prime contractors must utilize the enclosed material when preparing their bid and must include any Schedule of Prices changes in their bidding proposal.

Bidders using computer-generated bids are cautioned to reflect any and all Schedule of Prices changes, if involved, into their computer programs.

Questions on this addendum may be directed to Robert Waller of Hanson Professional Services Inc. at 217.747.9237.

**IDOT LETTING: APRIL 28, 2017** 

MO005 TOTAL SHEETS = 10

# CONSTRUCTION PLANS - FEBRUARY 24, 2017 INSTALL PERIMETER SECURITY FENCE

CITY OF MONMOUTH
MONMOUTH MUNICIPAL AIRPORT (C66)
MONMOUTH, WARREN COUNTY, ILLINOIS

**IDA PROJECT NO. C66-4186** 

**SBG PROJECT NO. 3-17-SBGP-120 AND 3-17-SBGP-133** 

#### **SCOPE OF WORK**

THIS WORK SHALL CONSIST OF REMOVAL OF SELECTED LENGTHS OF 4-FT CLASS E AND CLASS C FENCE AND GATES, AND REPLACEMENT OF THE FENCE WITH 6-FT CLASS E FENCE AND GATES. ASSOCIATED WORK INCLUDES PAVEMENT REMOVAL, LANDSCAPE RESTORATION, AND INCIDENTAL CLEARING OF VEGETATION.

MONMOUTH MUNICIPAL -AIRPORT

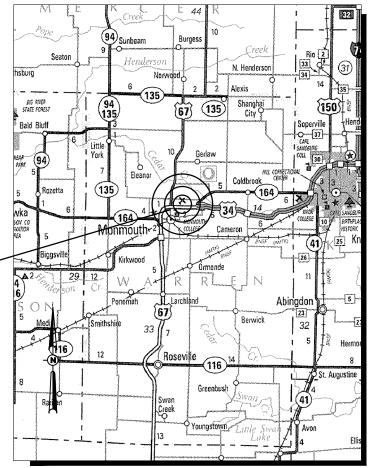
#### **PLANS PREPARED BY:**



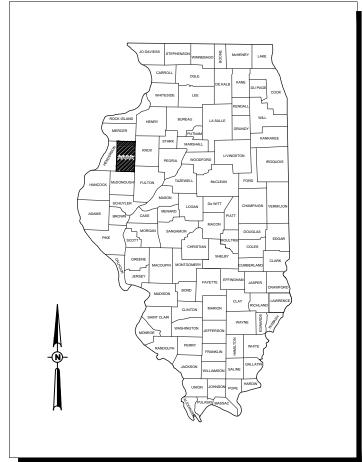
HANSON PROFESSIONAL SERVICES INC. 1525 South Sixth Street Springfield, Illinois 62703-2886 Telephone: 217.788.2450 Fax: 217.788.2503

#### NOTICE TO CONTRACTORS AND BIDDERS

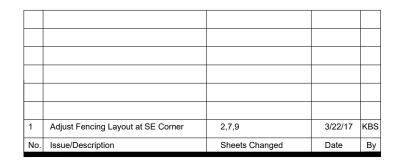
THESE CONSTRUCTION PLANS RELY UPON THE SPECIAL PROVISIONS AND THE SPECIFICATIONS TO PROVIDE FOR A COMPLETE DESCRIPTION OF THE WORK AND CONSTRUCTION REQUIREMENTS. THE PLANS SHALL ONLY BE USED IN COMBINATION WITH ALL CONTRACT DOCUMENTS.







**LOCATION MAP** 



HANSON PROFESSIONAL SERVICES INC. 1525 South Sixth Street Springfield, Illinois 62703-2886 Telephone: 217.788.2450 Fax: 217.788.2503

2/24

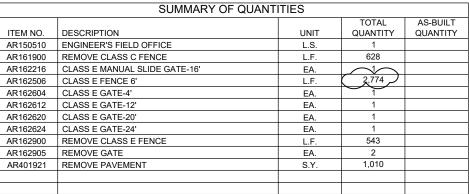
Robert A. Waller, P.E.
Project Manager/Project Engineer



2/24/17



\usercomman \usercomman \usercomman \\ \usercomman \usercomman \usercomman \usercomman \\ \usercomman \\ \usercomman \usercomman \\ \userc





# **CERITIFIED PAYROLLS**

THE RESIDENT ENGINEER/RESIDENT TECHNICIAN CANNOT FORWARD CONSTRUCTION REPORTS TO THE ILLINOIS DIVISION OF AERONAUTICS FOR PROCESSING UNTIL ALL CERTIFIED PAYROLLS FOR THE PERIOD HAVE BEEN RECEIVED.

## MATERIAL CERTIFICATIONS

MATERIAL <u>CANNOT</u> BE INSTALLED UNTIL <u>ALL</u> THE MATERIAL CERTIFICATIONS FOR THAT ITEM HAVE BEEN RECEIVED, REVIEWED AND APPROVED BY THE RESIDENT ENGINEER/RESIDENT TECHNICIAN. <u>MATERIALS</u> INSTALLED WITHOUT APPROVAL ARE SUBJECT TO REMOVAL AND REPLACEMENT AT THE CONTRACTOR'S

BASIS OF PAYMENT
PAYMENT WILL BE MADE UNDER THE ITEM NUMBERS, DESCRIPTIONS AND UNITS NOTED IN THE ABOVE TABLE IN ACCORDANCE WITH THE BASIS OF PAYMENT FOR EACH RESPECTIVE WORK ITEM NOTED IN THE STANDARD SPECIFICATIONS AND SPECIAL PROVISIONS, COMPLETED AND ACCEPTED BY THE

SHEET NUMBER	SHEET TITLE
1	COVER SHEET
2	SUMMARY OF QUANTITIES AND INDEX TO SHEETS
3	PROPOSED SAFETY PLAN
4	PROPOSED SAFETY PLAN NOTES
5	PROPOSED DEMOLITION PLAN
6	PROPOSED FENCE PLAN-WEST
7	PROPOSED FENCE PLAN-EAST
8	PROPOSED FENCE PLAN-NORTH
9	FENCE DETAILS AND NOTES
10	FENCE DETAILS AND NOTES



Offices Nationwide

Hanson Professional Services Inc. 1525 S. 6th Street Springfield, IL 62703 phone: 217-788-2450 fax: 217-788-2503

Illinois Licensed Professional Service Corporation #184-001084

Monmouth Municipal Airport 1320 North 11th Street Monmouth, IL 61462

INSTALL PERIMETER SECURITY FENCE

IDA No.: C66-4186

SBG No.:

3-17-SBGP-120 AND 3-17-SBGP-133

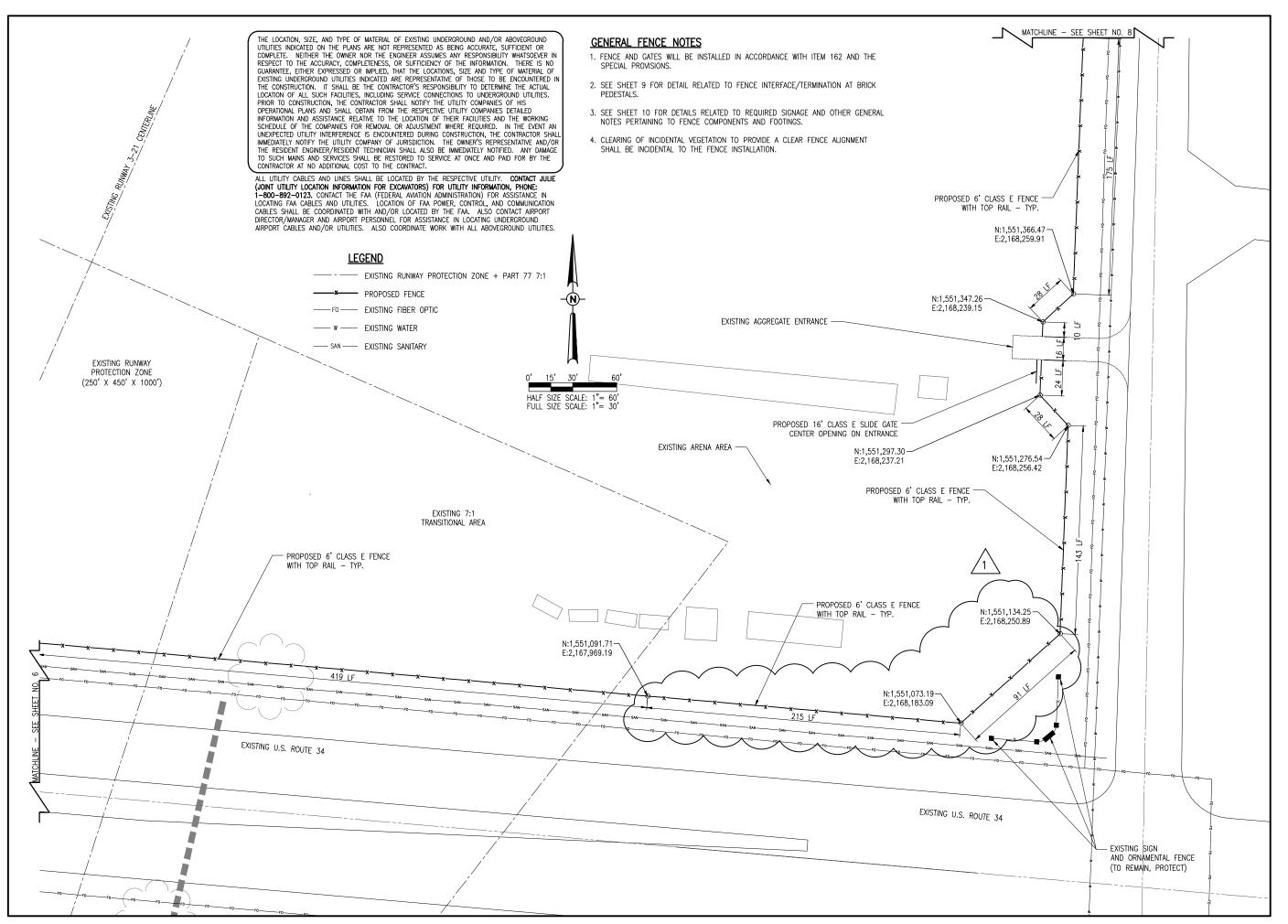
Contract No. MO005

				-	
1	03/22/17	SE FENCE ADJ.			
		RAW	KBS	KBS	
NO.	DATE	DESCRIPTION			
NO.		DES	DWN	REV	
SSUE: FEBRUARY 24, 2017					
PROJECT NO: 08A0019D					
CAD FILE: G-002-FLP.DWG					
DESIGN BY: RAW 01/31/17					
DRAWN BY: RAW 01/31/17					

SUMMARY OF QUANTITIES AND INDEX TO SHEETS

REVIEWED BY: KBS 02/20/17

SHEET TITLE





Offices Nationwide www.hanson-inc.com

Hanson Professional Services Inc. 1525 S. 6th Street Springfield, IL 62703 phone: 217-788-2450 fax: 217-788-2503

Illinois Licensed Professional Service Corporation #184-001084

Monmouth Municipal Airport 1320 North 11th Street Monmouth, IL 61462

**INSTALL PERIMETER** SECURITY FENCE

IDA No.: C66-4186

SBG No.: 3-17-SBGP-120 AND 3-17-SBGP-133

Contract No. MO005



PROJECT NO: 08A0019D

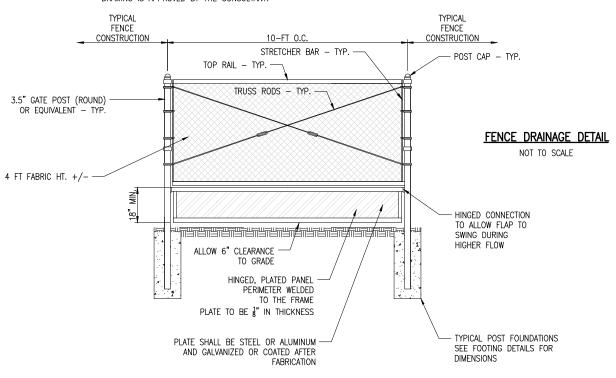
CAD FILE: C-100-FEN-2017.DWG DESIGN BY: RAW 01/31/17 DRAWN BY: RAW 01/31/17 REVIEWED BY: KBS 02/20/17

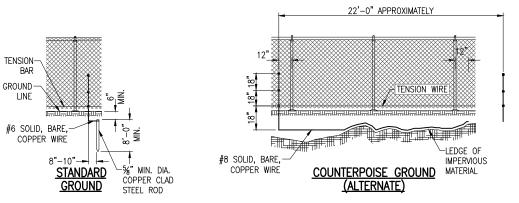
SHEET TITLE

PROPOSED FENCE PLAN-EAST

#### FENCE DRAINAGE GENERAL NOTES

- DRAINAGE FLAP SHALL BE CONSTRUCTED TO CONFORM WITH THE APPROXIMATE CONTOUR OF THE EXISTING SWALE, AND SHALL BE CENTERED ON THE SWALE SO THAT THE STRUCTURE STRADDLES THE FLOW-LINE. FIELD VERIFY PRIOR TO SUBMITTAL OF SHOP DRAWINGS FOR APPROVAL. SHAPE MAY BE IRREGULAR.
- 2. PROVIDE A CLEARANCE FROM FLAP BOTTOM TO SWALE FINISH GRADE OF 6-INCHES.
- 3. FLAP SHALL SWING FREELY AND SHALL BE GREASED OR LUBRICATED AS NECESSARY TO FACILITATE FREE SWINGING MOVEMENT.
- 4. FENCE DRAINAGE FLAP FABRICATION SHALL BE INCIDENTAL TO THE INSTALLATION OF THE CLASS E FENCE AND NO ADDITIONAL COMPENSATION WILL BE ALLOWED.
- NO FABRICATION OF THE FLAP AND ASSOCIATED FENCE FEATURES SHALL OCCUR UNTIL A SHOP DRAWING IS APPROVED BY THE CONSULTANT.





#### PROTECTIVE ELECTRICAL GROUND

#### **GENERAL NOTE:**

CONTINUOUS FENCE SHALL BE GROUNDED AT INTERVALS NOT EXCEEDING 500 FT IN URBAN AREAS AND 1,000 FT IN RURAL AREAS. THERE SHALL BE A GROUND WITHIN 100 FT OF GATES IN EACH SECTION OF THE FENCE ADJACENT TO THE GATE. FENCE UNDER A POWER LINE SHALL BE GROUNDED BY THREE GROUNDS; ONE DIRECTLY UNDER THE CROSSING AND ONE ON EACH SIDE 25 FT TO 50 FT AWAY. A SINGLE GROUND SHALL BE LOCATED DIRECTLY UNDER EACH TELEPHONE WIRE OR CABLE CROSSING. THE COUNTERPOISE GROUND SHALL BE USED ONLY WHERE IT IS IMPOSSIBLE TO DRIVE A GROUND FORD. THE GROUND WIRE SHALL BE CONNECTED TO THE FABRIC AND TENSION WIRE WITH UL LISTED GROUNDING CONNECTORS OF CAST BRONZE BODY AND BRONZE OR STAINLESS STEEL BOLTS AND WASHERS. GROUNDING CONNECTORS SHALL BE SIZED AND SUITABLE FOR THE RESPECTIVE APPLICATION. CONNECTIONS TO GROUND RODS SHALL BE WITH UL LISTED GROUNDING CONNECTORS SUITABLE FOR EXOTHERMIC WELD TYPE CONNECTORS, CADWELD BY ERICO PRODUCTS, INC., DIRECT BURIAL IN EARTH OR SOLON, OHIO, (PHONE 1-800-248-9353), THERMOWELD BY CONTINENTAL INDUSTRIES, INC., TULSA, OKLAHOMA (PHONE 918-663-1440) OR ULTRAWELD BY HARGER, GRAYSLAKE, ILLINOIS (PHONE 1-800-842-7437). EXOTHERMIC WELD CONNECTIONS SHALL BE INSTALLED IN CONFORMANCE WITH THE RESPECTIVE MANUFACTURER'S DIRECTIONS USING MOLDS SUITABLE FOR EACH RESPECTIVE APPLICATION. GROUND RODS SHALL BE 5/8-IN. DIAMETER BY 8 FT LONG (MINIMUM), UL-LISTED, COPPER-CLAD. THE GROUND WIRE USED TO BOND THE FENCE FABRIC AND TENSION WIRE TO THE GROUND ROD SHALL BE #6 AWG BARE SOLID COPPER CONDUCTOR.



Offices Nationwide

Hanson Professional Services Inc. 1525 S. 6th Street Springfield, IL 62703 phone: 217-788-2450 fax: 217-788-2503

Illinois Licensed Professional Service Corporation #184-001084


Monmouth Municipal Airport 1320 North 11th Street Monmouth, IL 61462

INSTALL PERIMETER SECURITY FENCE

IDA No.: C66-4186

SBG No.: 3-17-SBGP-120 AND 3-17-SBGP-133

Contract No. MO005



PROJECT NO: 08A0019D

CAD FILE: C-501-FEN.DWG
DESIGN BY: RAW 01/31/17
DRAWN BY: RAW 01/31/17

SHEET TITLE

NOTES

FENCE DETAILS AND

REVIEWED BY: KBS 02/20/17

STATE JOB #-

# ILLINOIS DEPARTMENT OF TRANSPORTATION ECMS002 DTGECM03 ECMR003 PAGE SCHEDULE OF PRICES

CONTRACT NUMBER - MO005

RUN DATE - 03/24/17 RUN TIME - 225100

COUNTY NAME CODE	DIST	AIRPORT NAME	FED PROJECT	ILL PROJECT
WARREN 187	04	MONMOUTH MUNICIPAL	3-17-SBGP-120/133	C6-6 -4186

ITEM		UNIT OF	1	UNIT PRI	CF I	TOTAL PRICE	F T
NUMBER	PAY ITEM DESCRIPTION	MEASURE	QUANTITY	DOLLARS	CENTS	DOLLARS	CTS
AR150510	ENGINEER'S FIELD OFFICE	L.S.	1.000 X				
AR161900	REMOVE CLASS C FENCE	L.F.	628.000 X		=		
AR162216	CLASS E MANUAL SLIDE GATE-16'	EACH	1.000 X		=		
AR162506	CLASS E FENCE 6'	L.F.	2,774.000 X		=		
AR162604	CLASS E GATE-4'	EACH	1.000 X		=		
AR162612	CLASS E GATE-12'	EACH	1.000 X		=		
AR162620	CLASS E GATE-20'	EACH	1.000 X		=		
AR162624	CLASS E GATE-24'	EACH	1.000 X		=======================================		
AR162900	REMOVE CLASS E FENCE	L.F.	543.000 X		=		
AR162905	REMOVE GATE	EACH	2.000 X		=		
AR401921	REMOVE PAVEMENT	S.Y.	1,010.000 X		=		
I	<u> </u>				.		11

TOTAL		
TOTAL	Ψ	
	1	I

NOTE:

\*\*\* PLEASE TURN PAGE FOR IMPORTANT NOTES \*\*\*

2

MONMOUTH MUNICIPAL WARREN

# ILLINOIS DEPARTMENT OF TRANSPORTATION ECMS002 DTGECM03 ECMR003 PAGE SCHEDULE OF PRICES CONTRACT NUMBER - MO005

RUN DATE - 03/24/17 RUN TIME - 225100

#### NOTE:

- 1. EACH PAY ITEM SHOULD HAVE A UNIT PRICE AND A TOTAL PRICE.
- 2. THE UNIT PRICE SHALL GOVERN IF NO TOTAL PRICE IS SHOWN OR IF THERE IS A DISCREPANCY BETWEEN THE PRODUCT OF THE UNIT PRICE MULTIPLIED BY THE QUANTITY.
- 3. IF A UNIT PRICE IS OMITTED, THE TOTAL PRICE WILL BE DIVIDED BY THE QUANTITY IN ORDER TO ESTABLISH A UNIT PRICE.
- 4. A BID MAY BE DECLARED UNACCEPTABLE IF NEITHER A UNIT PRICE NOR A TOTAL PRICE IS SHOWN.