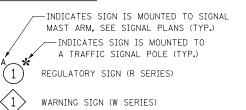
SYMBOL LEGEND

MA



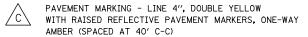


1 SPECIAL/OTHER SIGNS

PAVEMENT MARKING LEGEND (SEE NOTE 4)

A PAVEMENT MARKING - LINE 4", SOLID WHITE

B PAVEMENT MARKING - LINE 4", WHITE SKIP-DASH (10' LINE - 30' SPACE) WITH RAISED REFLECTIVE PAVEMENT MARKERS, ONE-WAY CRYSTAL (SPACED AT 80' C-C)

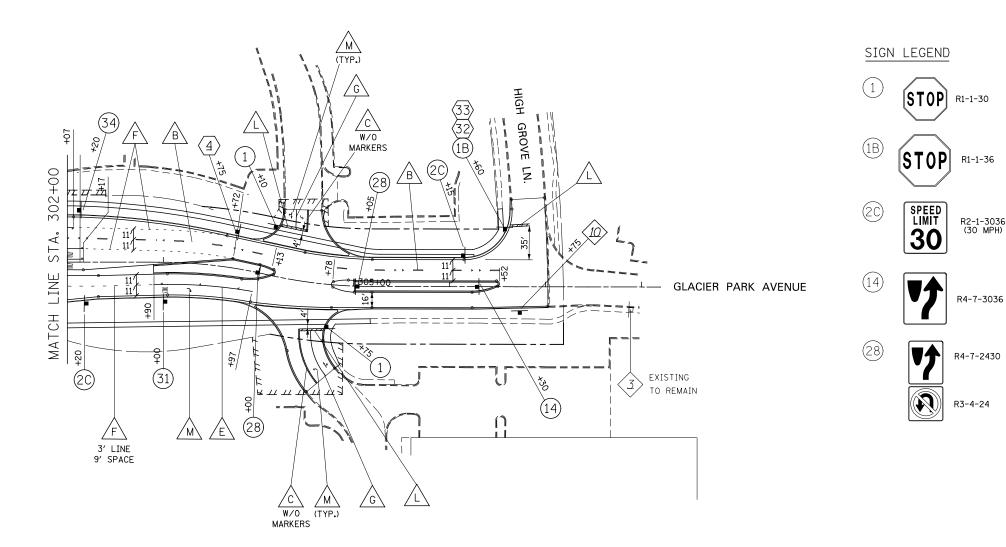


- D PAVEMENT MARKING LINE 4", DOUBLE YELLOW WITH RAISED REFLECTIVE PAVEMENT MARKERS, TWO-WAY AMBER (SPACED AT 40' C-C)
- PAVEMENT MARKING LINE 6", SOLID WHITE WITH RAISED REFLECTIVE PAVEMENT MARKERS, ONE-WAY CRYSTAL (SPACED AT 40' C-C)

F	PAVEMENT MARKING - LINE 6", WHITE DOTTED (2' LINE - 6' SPACE, UNLESS OTHERWISE NOTED)	1.	l
G	PAVEMENT MARKING - LINE 6", SOLID WHITE	2.	
H	PAVEMENT MARKING - LINE 6", SOLID WHITE WITH 12" SOLID WHITE DIAGONALS AT 45°, SPACED AT 2'	3.	
I	PAVEMENT MARKING - LINE 8", SOLID WHITE	4.	ł
Ĺ	PAVEMENT MARKING - LINE 12", SOLID WHITE		
<u> </u>	PAVEMENT MARKING - LINE 12", SOLID YELLOW		

L PAVEMENT MARKING - LINE 24", SOLID WHITE

M PAVEMENT MARKING - LETTERS & SYMBOLS



	DESIGNED PJO	REVISED -		
	DRAWN KES	REVISED -	STATE OF ILLINOIS	PAVEMENT MARKING AND SIGNING -
	CHECKED JCM	REVISED -	DEPARTMENT OF TRANSPORTATION	
	DATE 12/14/2012	REVISED -		SCALE: AS SHOWN SHEET NO. 14 OF 21 SHEETS

NOTES

PAVEMENT MARKINGS AND RAISED REFLECTIVE PAVEMENT MARKERS SHALL BE PLACED IN ACCORDANCE WITH IDOT DISTRICT 1 DETAILS TC-11 AND TC-13.

SIGN LOCATIONS MAY VARY BASED ON FIELD CONDITIONS.

ALL POST-MOUNTED SIGNS SHALL BE MOUNTED ON TELESCOPING POLES IN ACCORDANCE WITH HIGHWAY STANDARD 728001 UNLESS OTHERWISE NOTED.

ALL PERMANENT PAVEMENT MARKING ON PCC PAVEMENT SHALL BE POLYUREA PAVEMENT MARKING, TYPE I AND ON HMA PAVEMENT SHALL BE THERMOPLASTIC PAVEMENT MARKING OF THE TYPE SPECIFIED IN THE PAVEMENT MARKING LEGEND.

