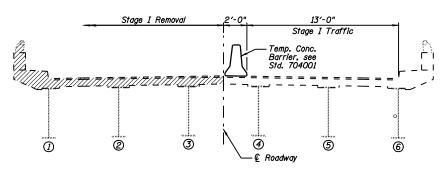
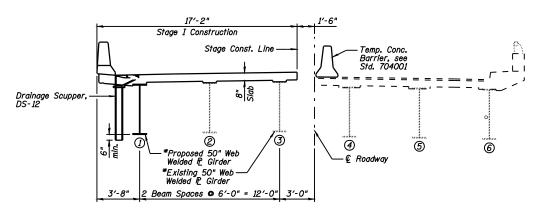
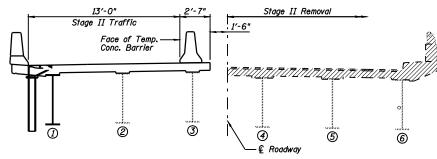
STATE OF ILLINOIS DEPARTMENT OF TRANSPORTATION



STAGE I REMOVAL (Looking North)

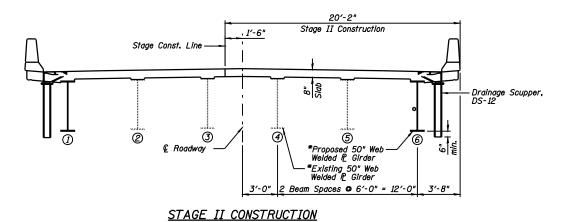


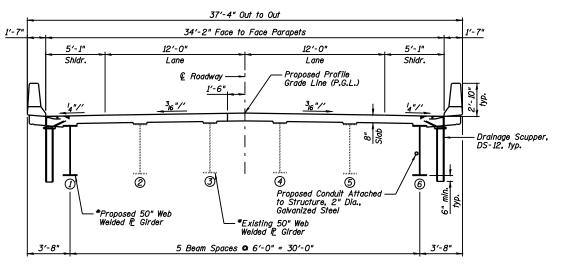
STAGE I CONSTRUCTION (**○ ②** Looking North)



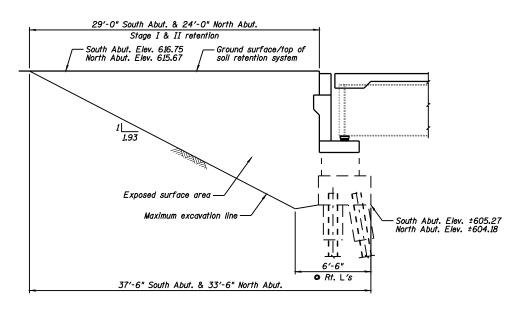
STAGE II REMOVAL

(**○ £** Looking North)





CROSS SECTION (**○ ©** Looking North)



TEMPORARY SOIL RETENTION SYSTEM

NOTES:

- Cantilever sheet piling design does not appear feasible and additional members or other retention systems may be necessary. The Contractor shall submit a temporary soil retention system design including plan details and calculations for review and acceptance by the Engineer.

 2.) All dimensions are along roadway unless otherwise noted.

BILL OF MATERIAL

Item	Unit	Total	
Temporary Soil Retention System	Sa. Ft.	335	

NOTES:

- **Composite in positive moment region only.
 Hatched area indicates Removal of Existing Concrete Deck. Removal of existing bituminous wearing surface and removal of bridge handrall shall be included with Removal of Existing Concrete Deck.
 See Sheet B4 for Temporary Concrete Barrier (Standard 704001). See roadway plans for quantities.

STAGE CONSTRUCTION STRUCTURE NO. 084-0028

HEET NO. B3	F.A.I. RTE.	SECTION			COUNTY	TOTAL SHEETS	SHEET NO.
	55	(84-3HB-6)BR			SANGAMON	90	37
44 SHEETS		SN 084-0028			CONTRACT	NO. 72	A64
	FED. R	DAD DIST. NO. 6	ILLINOIS	FED. AI	D PROJECT		

03/05/09

DESIGNED JML

CHECKED MSW

DRAWN DJM

CHECKED MGO/MSW