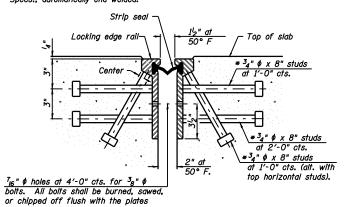
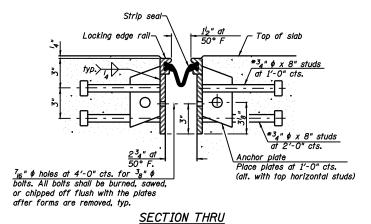
# STATE OF ILLINOIS DEPARTMENT OF TRANSPORTATION

\* Granular or solid flux filled headed studs conforming to Article 1006.32 of the Std. Specs., automatically end welded.





WELDED RAIL JOINT

#### Note:

The strip seal shall be made continuous and shall have a minimum thickness of 4". The configuration of the strip seal shall match the configuration of the Locking Edge Rails. Open or "webbed" strip seal gland configurations are not permitted. The gland shall be sized for a maximum rated movement of 4 inches.

The height and thickness of the Locking Edge Rails shown are minimum dimensions. The actual configuration of the Locking Edge Rails and matching strip seal may vary from manufacturer to manufacturer. Flanged edge rails will not be allowed. Locking Edge Rails may be spliced at slope discontinuities and stage construction joints.

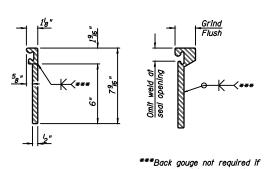
and stage construction joints.

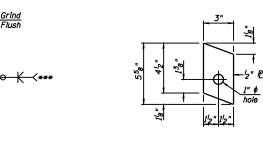
The manufacturer's recommended installation methods shall be followed.

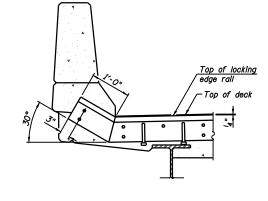
The joint opening and deck dimensions detailed on the superstructure are based on a rolled rail expansion joint. If the Contractor elects to use the welded rail expansion joint, the opening and deck dimensions shall be modified according to the dimensions detailed on this sheet. Required modifications shall be made at no additional cost to the State.

All steel components shall be galvanized after fabrication according to Article 520.03 of the Standard Specifications.

### <u>SECTION THRU</u> ROLLED RAIL JOINT







ROLLED EXTRUDED RAIL WELDE

WELDED RAIL

is verified by mock-up.

LOCKING EDGE

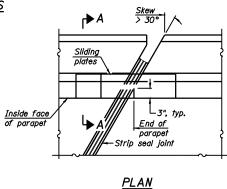
RAIL SPLICE

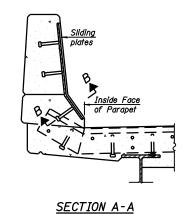
The inside of the locking edge rall groove shall be free of weld

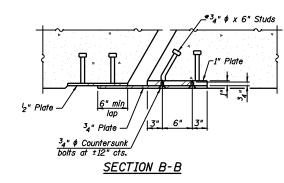
## ANCHOR P

TYPICAL END TREATMENTS

### LOCKING EDGE RAILS







BILL	0F	MA7	[ERIA	٩
------	----	-----	-------	---

Item	Unit	Total
Preformed Joint Strip Seal	Foot	70

POINT BLOCK DETAILS

DESIGNED JML

CHECKED MSW

DRAWN DJM

CHECKED MGO/MSW

EJ-SSJ

10-1-08

SHEET NO. B20

 STRUCTURE NO. 084-0028

 F.A.I. RTE.
 SECTION
 COUNTY
 TOTAL SHEET NO.

 55
 (84-3HB-6)BR
 SANGAMON
 90
 54

 SN 084-0028
 CONTRACT NO. 72A64

FED. ROAD DIST. NO. 6 ILLINOIS FED. AID PROJECT

PREFORMED JOINT STRIP SEAL

FARNSWORTH GROUP, INC.

03/05/09