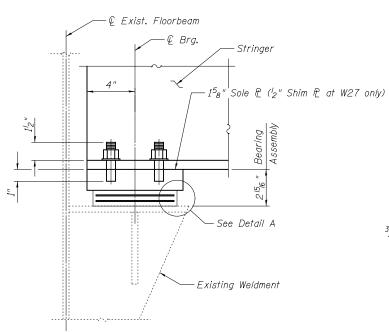


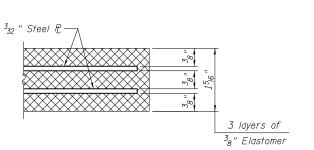
## REMOVAL AND INSTALLATION OF STRINGER EXPANSION BEARING

Elastomeric Bearing Assembly Type I (35 Required)

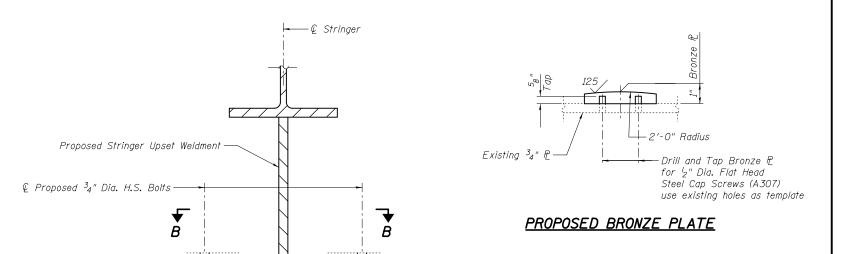


# SECTION A-A

Note: Shim plates shall not be placed under bearing assembly.



### DETAIL A



Reuse Existing

Retainer Æ's typ.

Proposed Bronze № 1"x6"x10"

### REMOVAL AND INSTALLATION OF BRONZE PLATES

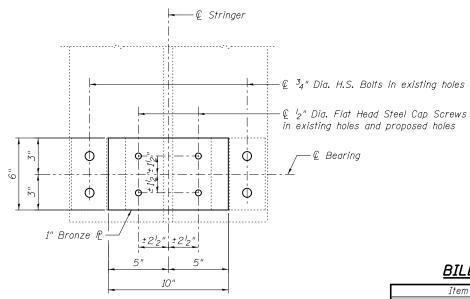
(6 Required)

SECTION B-B

Stringer upset weldment not shown for clarity,

Existing P

© Proposed 12" Tap Screws



#### BILL OF MATERIAL

Item	Unit	Total	
Elastomeric Bearing Assembly Type I	Each	35	

#### Notes:

Bronze plates shall conform to ASTM B22. Cost of bronze plate and tap screw are included with the cost for Furnishing and Erecting Structural Steel.

For removal of existing expansion bearing and bronze plate, see Special Provision "Removal of Existing Filled Grid Deck".

USER NAME =	DESIGNED	-	YSS	REVISED
	CHECKED	-	ZJB	REVISED
PLOT SCALE =	DRAWN	-	PRC	REVISED
PLOT DATE = 03/20/2014	CHECKED	-	YSS	REVISED

STATE OF ILLINOIS
DEPARTMENT OF TRANSPORTATION

 			DETAILS – 7 SSISSIPPI RIVER
SHEET NO.	. S23 OF	S138 SHEE	rs

F.A.P. RTE.	SECTION	COUNTY	TOTAL SHEETS	SHEET NO.
799	1BR, DRS-2	ST. CLAIR	156	41
		CONTRACT	NO. 7	6B03
	TILINOIS EED A	ID PROJECT		