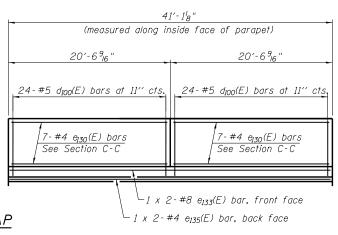
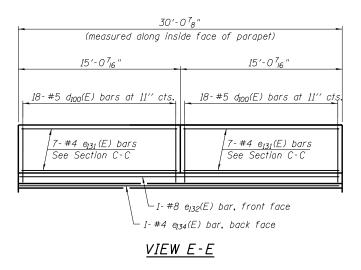


Notes: See sheet SR34 of SR41 for Sections B-B and C-C. $a_{130}(E)$ thru $a_{133}(E)$ bar spacings measured perpendicular along span. For parapet joint details see sheet SR13 of SR41

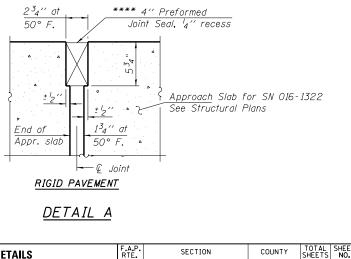
For parapet joint details, see sheet SRI3 of SR41. Bars indicated thus 1×2 -#4 etc. indicates 1 line of bars with 2 lengths per line.



<u>VIEW D-D</u>



**** Cost included with Concrete Superstructure.



CH SLAB DETAILS	RTE	SECTION	COUNTY	SHEETS	NO.
). 016–1323	0383	0303-474HB-R	СООК	368	275
			CONTRACT	NO. 6	OF63
SR41 SHEETS		ILLINOIS FED.	AID PROJECT		